TIP OVERVIEW

What is the TIP and what projects are included?

The Transportation Improvement Program (TIP) is a list of surface transportation projects, programs and investment priorities in the nine-county San Francisco Bay Area over a four year period. As the federally-designated Metropolitan Planning Organization (MPO) for the nine-county San Francisco Bay Area, Metropolitan Transportation Commission (MTC) is required by California Department of Transportation (Caltrans) to prepare and adopt a regional TIP at least once every two years.

The TIP can be found online at: www.mtc.ca.gov/our-work/fund-invest/transportation-improvement-program

Projects Included in the TIP

The TIP includes all surface transportation projects that are federally funded, require a federal action, or are considered regionally significant for air quality conformity purposes. The majority of projects in the TIP are federally-funded, although some local or state-funded projects may also be included, particularly those that are large in scale or impact travel patterns over a relatively large geographic area, such as a new lane on a state highway. Given its federal focus, many locally or state-funded projects are not included in the TIP, such as pavement preservation projects, transit operations, planning efforts, and minor sidewalk or intersection improvements.

Role of the TIP

The TIP represents the projects that Bay Area jurisdictions, transit agencies, and other public entities intend to construct or implement in the near-term. Each project in the TIP must include details on project location and scope, as well as a comprehensive accounting of the amount and sources of funds that have been expended, are committed, or estimated to be reasonably available for the project.

The TIP also serves as an implementation tool of the long-range transportation plan. A project cannot receive federal funds or other federal project-related approvals unless the project is included in the TIP. As a result, inclusion in the TIP is a critical factor of any major project, if using federal funds or otherwise requiring federal actions.

Federal Requirements for the TIP

- Cover a period of at least 4 years.
- Updated at least once every 4 years (Caltrans requires an update every 2 years).
- Include all transportation projects with federal funds, requiring federal action, or regionally significant for air quality conformity purposes.
- Projects must be consistent with the region's long-range transportation plan.
- Financially constrained by year (funds committed to projects cannot exceed the funds estimated to be available).
- Financial plan that demonstrates that programmed projects can be implemented.
- Accompanied by an evaluation and finding of air quality conformity.
- Provide public involvement and opportunity to comment prior to TIP approval.

TRANSPORTATION PLANNING AND PROGRAMMING

Where does the TIP fit in the planning process?

As the near-term listing of federal projects and programs that stem from the long-range transportation plan, all projects included (also referred to as "programmed") in the TIP must be consistent with, and work to implement the vision of the regional plan.

Plan Bay Area

Plan Bay Area is the comprehensive regional plan for the nine-county Bay Area, coordinating both land use and transportation investments from 2013 through 2040. The plan is a federal requirement for all metropolitan areas, and also serves as the state-mandated Regional Transportation Plan (RTP) and Sustainable Community Strategy (SCS) for the Bay Area.

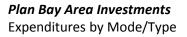
The current plan is available online at: http://planbayarea.org/the-plan/adopted-plan-bay-area-2013.html. Hard copies of the plan can also be viewed at MTC's offices at 375 Beale St., San Francisco.

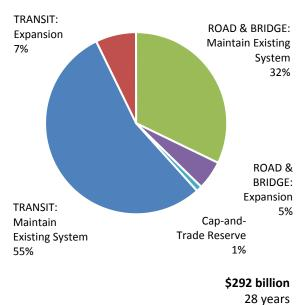
The development of the next plan, Plan Bay Area 2040, is currently underway. Information about the plan update can be found online at: http://planbayarea.org/plan-bay-area.html. The 2017 TIP will also be updated along with Plan Bay Area 2040 adoption, to ensure consistency with the new plan.

TIP in Context

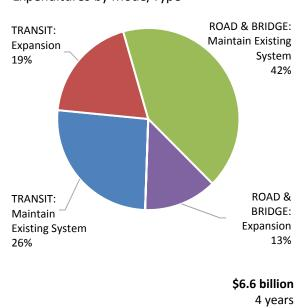
Although the TIP and long-range transportation plan are related, there is an important distinction that complicates any side-by-side comparison between the two documents. While Plan Bay Area includes the universe of federal, state and local revenues reasonably available to implement the transportation projects, program, and strategies over the 28 years of the plan, the TIP is much more focused on the near-term projects with federal funding. As a result, the TIP tends to be heavily weighted toward large capital projects, such as transit and highway expansions, that are more likely to require federal funds. The vast majority of funds that go to operate, maintain, and manage the region's existing transportation system, a top priority of Plan Bay Area, are not typically captured in the TIP. An illustration of this distinction is provided on the following page.

Plan and TIP Investments by Mode/Type





Draft 2017 TIP InvestmentsExpenditures by Mode/Type



Projects from Idea to Implementation

Before projects are ever identified in the long-range plan or the TIP they have gone through several iterations of review and refinement. Ideas for projects first emerge through planning efforts at the jurisdictional, transit operator, and regional levels. Some of the primary sources for projects are the county congestion management programs, countywide transportation plans, transit operator short-range transit plans or similar transit capital and service planning efforts, and the state highway planning process conducted by Caltrans. These local and sub-regional planning efforts are then merged at a regional level through the long-range transportation plan.

When the project scope, schedule, and budget are developed, the project may then be proposed for funding. Project sponsors (the agencies designated to implement the projects) are responsible for applying for the funds, initiating requests for TIP programming, and carrying their projects to completion. In the Bay Area, the implementing agencies include public transit operators, Caltrans, MTC, the Bay Area Air Quality Management District, the Congestion Management Agencies (CMAs), the nine Bay Area counties, several joint power authorities, and the individual cities within each county.

Below is an illustration of how the TIP fits into the overall planning and programming process, from the time a transportation project is first conceived to its ultimate construction or implementation.

Idea to Implementation Flowchart



*Plan Bay Area and Countywide Transportation Plans

Congestion Management Process

In addition to preparing a long-range plan, MTC is required under federal regulations to address congestion management for the Bay Area through a process that provides for effective management and operation of new and existing facilities. The Congestion Management Process (CMP) is based on collaboration among transportation partners and stakeholders, specifically focused on congestion management strategies for key corridors. These strategies include public transit, carpool and vanpool programs, transportation demand management, and operational strategies to maximize the use of existing facilities. The current CMP is provided as Appendix A-67.

As part of the TIP development process, project sponsors must identify whether a project is capacity increasing for single occupant vehicles (SOVs). The project sponsor and CMAs review these projects and confirm that they are consistent with all regional and local plans and processes. Appendix A-71 identifies the projects included in 2017 TIP that have been identified as capacity increasing for SOVs.

Air Quality Conformity

The TIP and long-range plan must also demonstrate transportation conformity. Transportation conformity is required under the Clean Air Act (Section 176(c) and 42 U.S.C. 7506(c)) to ensure that federally funded or approved highway and transit activities are consistent with, or conform to, the purpose of the state air quality implementation plan (SIP). Conformity to the purpose of the SIP means that transportation activities will not cause or contribute to new air quality violations, worsen existing violations, or delay timely attainment of the relevant national ambient air quality standards (NAAQS) or any interim milestones. The Environmental Protection Agency (EPA) transportation conformity rule (40 CFR Parts 51 and 93) establishes the criteria and procedures for determining whether metropolitan transportation plans, TIPs, and federally supported highway and transit projects conform to the SIP. Transportation conformity applies to designated nonattainment and maintenance areas for transportation-related criteria pollutants: ozone, PM2.5, PM10, carbon monoxide, and nitrogen dioxide.

Using the latest planning assumptions, MTC conducted a new air quality conformity analysis for the 2017 TIP. The conformity determination was made under the motor vehicles emissions

M 7 Draft 2017 TIP S1- 4 June 17, 2016

budget contained in the 2001 1-Hour Ozone Attainment Plan for the ozone precursors and the 2004 Carbon Monoxide Maintenance Plan. Conformity for the 2006 24-hour PM2.5 standard was demonstrated by conducting an interim conformity test. The Transportation Control Measures (TCMs) A through E in the approved 2001 Ozone Attainment Plan have been fully implemented. All information on the timely implementation of TCMs in the Conformity Report is still current. A copy of the analysis is included as Appendix A-4, and is available for public review online at http://mtc.ca.gov/our-work/fund-invest/transportation-improvement-program and at MTC's offices at 375 Beale St., San Francisco.

Federal Statewide Transportation Improvement Program

Just as each metropolitan region is required to develop a TIP, each state is required to develop a Federal Statewide Transportation Improvement Program (FSTIP) pursuant to federal regulations. The FSTIP includes all projects with federal funds, those that require a federal action and regionally significant transportation projects throughout the state. In California, regional TIPs are included in the FSTIP without modification once approved by the relevant Metropolitan Planning Organization (MTC, in the case of the Bay Area) and after the Federal Highway Administration (FHWA), the Federal Transit Administration (FTA), and Federal Environmental Protection Agency (EPA) make their required findings of financial constraint and air quality conformity. Projects must be in the FSTIP before funding authorities, such as FTA, FHWA, or the California Department of Transportation (Caltrans), can "obligate" funds (i.e., commit funds to contract) and therefore, before sponsors can actually spend any of these monies. Once adopted by MTC, the 2017 TIP will be submitted to Caltrans for incorporation into the FSTIP.

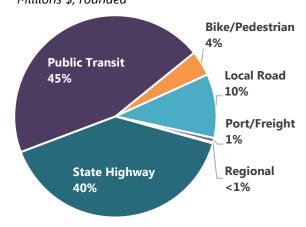
DRAFT 2017 TIP: FEATURES AND HIGHLIGHTS

What investments are included in the 2017 TIP?

The 2017 TIP for the nine-county San Francisco Bay Area includes more than 700 transportation projects¹ with more than \$6.6 billion in committed federal, state, and local funding for federal fiscal years 2016-17 through 2019-20. The cumulative project cost for these projects, including funds spent in prior years as well as funding planned for future years, totals over \$44.6 billion.

2017 TIP Investments

2017-2020, \$6.6 billion *Millions \$, rounded*

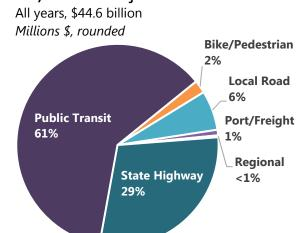


2017 TIP Investments by County

Millions \$, rounded

| County | 2017-2020 Programmed Investments | Total Project Costs ² |
|---------------|--|-------------------------------------|
| Alameda | 479 | 4,331 |
| Contra Costa | 324 | 2,148 |
| Marin | 219 | 1,383 |
| Napa | 32 | 248 |
| San Francisco | 1,635 | 13,039 |
| San Mateo | 639 | 2,716 |
| Santa Clara | 514 | 10,023 |
| Solano | 66 | 1,402 |
| Sonoma | 77 | 926 |
| Multi-County | 2,623 | 8,423 |
| Total | 6,607 | 44,638 |

2017 TIP Total Project Costs



¹ In addition to individual project listings, the TIP also incudes grouped listings or lump-sum entries for certain program categories, such as state highway maintenance, that summarize project and funding information for several additional projects.

Draft 2017 TIP

S1- 6 June 17, 2016

² The 2017 TIP covers four years of committed funding for 2017 through 2020. In addition, the TIP is required to identify the total project cost for each project, including funding spent in years prior to 2017 as well as funding planned for the years after 2020.

New Projects

The majority of projects in the Draft 2017 TIP have been rolled over from the previous 2015 TIP. However, a relatively small number of projects were added during the development of the 2017 TIP. The list of projects new to the TIP is available as Appendix A-60.

Archived Projects

Once projects no longer have funding programmed in the TIP, either because they have been completed or because the funds have been directed to another project, they are archived from the TIP. Federal regulations require that the TIP identify the major projects that were implemented from the previous TIP. Appendix A-61 lists all projects that were present in the 2015 TIP that have been archived in revisions to the 2015 TIP or are being archived as part of the 2017 TIP development. This list does not include the projects that are in the Draft 2017 TIP for illustrative purposes (projects with no funding within the four active years of the TIP) or projects that have been deleted (either as a project cancellation or through redirecting the funds to different projects or phases).

After the adoption of the 2015 TIP, and including projects archived as part of the Draft 2017 TIP, \$9 billion dollars in federal, state, regional, and local funding was archived on a total of 424 projects. Additional information about the funding for archived projects is provided below.

Funding Breakdown of Archived Projects, by Fund Type

| Fund Type | Total Fund (all year | _ | Funding from 2015 TIP Period (FY 2015 - FY 2018) | | |
|-----------|--------------------------------|------|--|------|--|
| | \$, in millions | % | \$, in millions | % | |
| Federal | \$2,526 | 28% | \$241 | 17% | |
| State | \$3,534 | 39% | \$995 | 71% | |
| Regional | \$788 | 9% | \$5 | 0% | |
| Local | \$2,199 | 24% | \$160 | 11% | |
| Total | \$9,047 | 100% | \$1,401 | 100% | |

Funding Distribution of Archived Projects, by Travel Mode

| Mode | Projects | | Total Fund (all years | _ | Funding from 2015 TIP Period (FY 2015 - FY 2018) | | |
|-------------------|----------|------|--------------------------|------|---|------|--|
| | # | % | \$, in millions | % | \$, in millions | % | |
| Bike/Pedestrian | 110 | 26% | \$319 | 4% | \$20 | 1% | |
| Local Road | 103 | 24% | \$897 | 10% | \$158 | 11% | |
| Port/Freight Rail | 2 | 0% | \$38 | 0% | \$0 | 0% | |
| Regional | 7 | 2% | \$42 | 0% | \$6 | 0% | |
| State Highway | 56 | 13% | \$4,463 | 49% | \$1,014 | 72% | |
| Public Transit | 146 | 34% | \$3,289 | 36% | \$203 | 14% | |
| Total | 424 | 100% | \$9,047 | 100% | \$1,401 | 100% | |

The largest capital projects, in terms of total project costs, that have been archived are listed in the table below. The full list of archived projects is available as Appendix A-61.

Top 10 Largest Archived Projects (\$ in millions)

| Rank | County | Project Sponsor | Project Name | Total Funding (all years) |
|------|--------------|--------------------|--|---------------------------|
| 1 | Santa Clara | BART | Warm Springs Extension | \$890 |
| 2 | San Mateo | Caltrans | SR 1 Devils Slide Bypass | \$512 |
| 3 | Alameda | BART | Oakland Airport Connector | \$484 |
| 4 | Contra Costa | CCTA | SR 4 East Widening from Somersville to SR 160 | \$385 |
| 5 | Various | BART | Transbay Tube Seismic Retrofit | \$276 |
| 6 | San Mateo | Caltrans | US 101 Auxiliary Lanes - 3rd to Millbrae | \$188 |
| 7 | Alameda | ACTC | I-580 (TriValley) Corridor - EB HOV Lanes | \$179 |
| 8 | Various | Caltrain | Caltrain Grade Separation Program | \$147 |
| 9 | Alameda | ACTC | I-580 (TriValley) Corridor - WB HOV & Connectors | \$137 |
| 10 | Santa Clara | VTA | Santa Clara/Alum Rock Transit Improvement/BRT | \$115 |

Grouped Listings

Federal regulations allow projects that are exempt from air quality conformity analysis (project types listed under 40 CFR 93.126 and 127, Tables 2 & 3) to be grouped together as single project listings in the TIP (23 CFR 450.216 and 450.324). Examples of some of the project types that can be grouped in the TIP include: certain transit programs, pavement resurfacing projects, safety projects, and bridge rehabilitation projects.

The process for adding or revising a grouped (lump sum) listing, the State Managed Grouped Project Listings Process, is developed by the California Federal Programming Group (CFPG), California Department of Transportation (Caltrans), Federal Highway Administration (FHWA) and Federal Transit Administration (FTA). MTC's grouped listings in the Draft 2017 TIP follow and adhere to the provisions of the State-Managed Grouped Project Listings Process.

The back-up lists for grouped listings in the Draft 2017 TIP are included in Appendix A-62 and can also be accessed on the MTC's TIP website: www.mtc.ca.gov/our-work/fund-invest/tip/tip-grouped-listings.

ADA projects

Consistent with federal requirements, the Draft 2017 TIP identifies projects implementing the Americans with Disabilities Act (ADA) required paratransit and key station plans. The ADA requires that public transportation services and facilities, including trains and rail stations, be accessible to persons with disabilities. Rail system operators are allowed to designate certain stations as key stations and to make these readily accessible to and useable by individuals with disabilities, including individuals who use wheelchairs. Most of the projects adopted in the key station plans have been implemented. Appendix A-63 lists some of the ongoing ADA implementation transit projects.

S1-8

Draft 2017 TIP Schedule

The development of the Draft 2017 TIP began in November 2015 and is scheduled for final federal approval in December 2016. The public outreach schedule for the Draft 2017 is as follows:

June 24, 2016: Beginning of public review period for Draft 2017 TIP and Draft Air

Quality Conformity Analysis of the Plan and 2017 TIP

July 13, 2016: Public hearing scheduled during MTC Programming and Allocations

Committee meeting

July 28, 2016: End of public review and comment of Draft 2017 TIP and Draft Air

Quality Conformity Analysis of the Plan and 2017 TIP

September 14, 2016: MTC Programming and Allocations Committee scheduled review of

2017 TIP and Air Quality Conformity Analysis of the Plan and 2017 TIP

and referral to Commission

September 28, 2016: Commission scheduled approval of 2017 TIP and Air Quality

Conformity Analysis of the Plan and 2017 TIP

December 14, 2016: 2017 TIP Approval by FHWA and FTA (anticipated date)

After the public comment period, MTC's responses to significant comments will be compiled and included as an appendix to the 2017 TIP (Appendix A-74).

S1-9

2017 TIP At-a-Glance

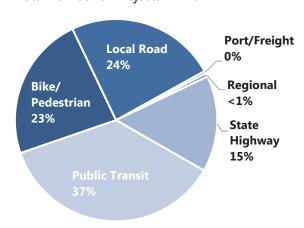
TIP-at-a-Glance provides a graphical summary of the number of projects, TIP funding and total project costs by mode, purpose and fund type for the entire region and each of the nine counties within the region.

Regional Distribution of Funds by Mode (Millions \$, rounded)

| Mode | # - £ D | uni nata | TIP Period Funding | | | | | | Total Ducinet Cost | |
|--------------------|---------------|----------|--------------------|----------|----------|----------|--------------------|------|--------------------|------|
| | # of Projects | | FY 16/17 | FY 17/18 | FY 18/19 | FY 19/20 | TIP Period Funding | | Total Project Cost | |
| Bicycle/Pedestrian | 166 | 23% | \$170 | \$58 | \$36 | \$3 | \$267 | 4% | \$926 | 2% |
| Local Road | 172 | 24% | \$224 | \$179 | \$67 | \$206 | \$676 | 10% | \$2,824 | 6% |
| Port/Freight Rail | 3 | <1% | \$5 | \$7 | \$17 | \$17 | \$46 | 1% | \$396 | 1% |
| Regional | 4 | 1% | \$11 | \$0 | \$0 | \$0 | \$11 | 0% | \$134 | 0% |
| State Highway | 110 | 15% | \$858 | \$719 | \$482 | \$581 | \$2,641 | 40% | \$12,993 | 29% |
| Transit | 261 | 36% | \$1,325 | \$907 | \$717 | \$18 | \$2,967 | 45% | \$27,366 | 61% |
| Total | 716 | 100% | \$2,593 | \$1,870 | \$1,319 | \$825 | \$6,607 | 100% | \$44,638 | 100% |

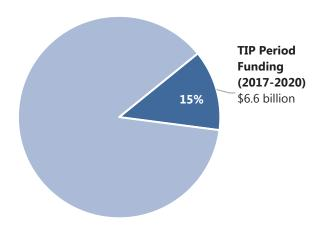
Share of Projects by Mode

Total number of Projects = 716



TIP Period Funding as Share of Total Project Costs

Total Project Costs = \$44.6 billion

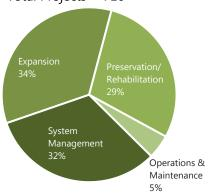


Regional Distribution of Funds by Purpose (Millions \$, rounded)

| Purpose | # of Projects | | TIP Period Funding | | | | | | Total Ducinet Cont | |
|-----------------------------|---------------|------|--------------------|----------|----------|----------|--------------------|------|--------------------|------|
| | | | FY 16/17 | FY 17/18 | FY 18/19 | FY 19/20 | TIP Period Funding | | Total Project Cost | |
| Expansion | 246 | 34% | \$1347 | \$463 | \$548 | \$262 | \$2,620 | 40% | \$26,720 | 60% |
| Preservation/Rehabilitation | 206 | 29% | \$731 | \$1073 | \$631 | \$468 | \$2,904 | 44% | \$13,421 | 30% |
| Operations & Maintenance | 32 | 4% | \$77 | \$0 | \$0 | \$0 | \$77 | 1% | \$675 | 2% |
| System Management | 22 | 32% | \$437 | \$334 | \$140 | \$95 | \$1,007 | 15% | \$3,822 | 9% |
| Total | 716 | 100% | \$2,593 | \$1,870 | \$1,319 | \$825 | \$6,607 | 100% | \$44,638 | 100% |

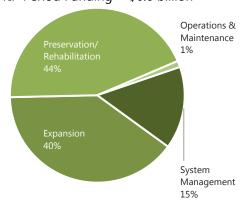
Share of Projects by Purpose

Total Projects = 716

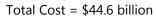


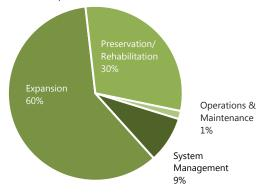
TIP Period Funding by Purpose

TIP Period Funding = \$6.6 billion



Total Project Cost by Purpose





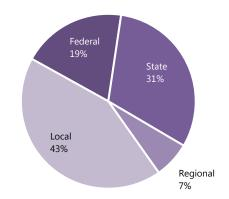
S1- 11 June 17, 2016

Regional Distribution of Funding by Source (Millions \$, rounded)

| | | | · | | | | | | | | |
|----------|----------|----------------------------------|----------|----------|--------------------|------|--------------------|------|--|--|--|
| | | TIP Period Funding (in \$1,000s) | | | | | | | | | |
| Type | FY 16/17 | FY 17/18 | FY 18/19 | FY 19/20 | TIP Period Funding | | Total Project Cost | | | | |
| Federal | \$698 | \$345 | \$105 | \$128 | \$1,276 | 19% | \$9,219 | 21% | | | |
| State | \$559 | \$715 | \$380 | \$400 | \$2,054 | 31% | \$7,238 | 16% | | | |
| Regional | \$231 | \$82 | \$67 | \$66 | \$445 | 7% | \$2,166 | 5% | | | |
| Local | \$1,105 | \$728 | \$768 | \$231 | \$2,832 | 43% | \$26,015 | 58% | | | |
| Total | \$2,593 | \$1,870 | \$1,319 | \$825 | \$6,607 | 100% | \$44,638 | 100% | | | |

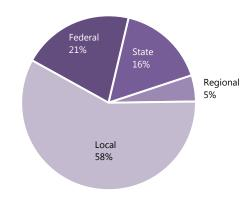
TIP Period Funding by Source

TIP Period Funding = \$6.6 billion



Total Project Cost Funding by Source

Total Project Cost = \$44.6 billion



Distribution of Funding by Mode for Counties and Regional Projects (Millions \$, rounded)

| | Bicycle/ | | Port/ | | State | Public | Total TIP |
|-----------------------|------------|------------|--------------|----------|---------|---------|----------------|
| County | Pedestrian | Local Road | Freight Rail | Regional | Highway | Transit | Period Funding |
| Alameda | \$49 | \$89 | \$46 | | \$224 | \$70 | \$479 |
| Contra Costa | \$36 | \$48 | | <\$1 | \$189 | \$52 | \$324 |
| Marin | \$49 | \$18 | | | \$124 | \$28 | \$220 |
| Napa | \$9 | \$22 | | | \$1 | <\$1 | \$32 |
| San Francisco | \$32 | \$150 | | | \$147 | \$1,305 | \$1,635 |
| San Mateo | \$47 | \$18 | | | \$134 | \$440 | \$639 |
| Santa Clara | \$31 | \$46 | | | \$31 | \$405 | \$514 |
| Solano | \$6 | \$51 | | | \$4 | \$5 | \$66 |
| Sonoma | \$4 | \$38 | | | \$10 | \$24 | \$77 |
| Regional | \$3 | \$196 | | \$10 | \$1,777 | \$637 | \$2,623 |
| Total Bay Area | \$267 | \$676 | \$46 | \$11 | \$2,641 | \$2,967 | \$6,607 |

Distribution of Funding by Purpose for Counties and Regional Projects (Millions \$, rounded)

| | | Maintenance/ | | System | Total TIP Period |
|-----------------------|-----------|----------------|------------|------------|------------------|
| County | Expansion | Rehabilitation | Operations | Management | Funding |
| Alameda | \$309 | \$48 | \$0 | \$121 | \$479 |
| Contra Costa | \$261 | \$22 | \$0 | \$41 | \$324 |
| Marin | \$30 | \$137 | \$0 | \$53 | \$220 |
| Napa | \$14 | \$3 | \$0 | \$15 | \$32 |
| San Francisco | \$1,352 | \$226 | | \$56 | \$1,635 |
| Santa Clara | \$89 | \$482 | | \$68 | \$639 |
| San Mateo | \$457 | \$11 | | \$46 | \$514 |
| Solano | \$53 | \$1 | \$1 | \$10 | \$66 |
| Sonoma | \$41 | \$15 | \$0 | \$20 | \$77 |
| Regional | \$13 | \$1,958 | \$75 | \$576 | \$2,623 |
| Total Bay Area | \$2,620 | \$2,904 | \$77 | \$1,007 | \$6,607 |

S1- 13 June 17, 2016

Distribution of Funding by Source for Individual Counties and Regional Projects (Millions \$, rounded)

| | | | | | Total TIP |
|-----------------------|---------|---------|----------|---------|----------------|
| County | Federal | State | Regional | Local | Period Funding |
| Alameda | \$57 | \$42 | \$67 | \$314 | \$479 |
| Contra Costa | \$78 | \$20 | \$23 | \$203 | \$324 |
| Marin | \$136 | \$3 | \$21 | \$60 | \$220 |
| Napa | \$11 | \$12 | | \$9 | \$32 |
| San Francisco | \$282 | \$106 | \$9 | \$1,238 | \$1,635 |
| San Mateo | \$48 | \$450 | | \$140 | \$639 |
| Santa Clara | \$264 | \$5 | | \$245 | \$514 |
| Solano | \$35 | \$24 | | \$7 | \$66 |
| Sonoma | \$58 | \$1 | | \$18 | \$77 |
| Regional | \$307 | \$1,391 | \$326 | \$598 | \$2,623 |
| Total Bay Area | \$1,276 | \$2,054 | \$445 | \$2,832 | \$6,607 |

DRAFT 2017 TIP: INVESTMENT DECISIONS

What is the overall investment focus of the Draft 2017TIP?

Transportation investments in the long-range plan and TIP are categorized into two primary categories for evaluation: maintenance and management of the existing transportation network and system expansion.

Investment Decisions

The current long-range transportation plan prioritizes the maintenance and management of the existing transportation system, by dedicating 87% of its projected \$292 billion in transportation revenues towards the existing network of transit, bridges, highways, and local streets and roads. That leaves roughly 13% of the plan's expenditures for projects that address expansion for transit, highways, local streets and roads, bridges, complete streets, as well as cap-and-trade reserve funds.

By comparison, 61% of the funds programmed in the Draft 2017 TIP (\$4.0 billion) are dedicated to maintenance and management of the existing system, with 39% (\$2.6 billion) programmed for system expansion projects.

In comparing these investments side-by-side, it is important to keep in mind that while the plan includes the universe of revenues reasonably expected to be available to implement its planned transportation projects, programs, and strategies, the TIP is much more focused on projects with federal funding. As a result, the TIP ends up being more heavily weighted toward large capital projects, such as transit and highway expansions that are more likely to require federal funds. The vast majority of funds that go to operate, maintain, and manage the region's existing transportation system, a top priority of the long-range plan, are not typically captured in the projects programmed in the TIP.

A brief discussion of the three primary investment categories from Plan Bay Area and the more specific near-term funding strategies in the Draft 2017 TIP follows. The detailed investment plan from Plan Bay Area can be found in Appendix A-59. Additional information on the financial constraint of the Draft 2017 TIP is provided on page 33 of this section and in Appendix A-72.

Maintenance and Management of the Existing System

This investment category includes rehabilitation and replacement of transit vehicles and facilities as well as the upkeep of freeways and local roadways. Also included is management of the system through system operations programs.

• *Major investments*: Some of the most significant projects that the region is currently undertaking to ensure adequate maintenance and effective management of existing transportation systems are: regional toll bridge retrofit/rehabilitation programs, the BART railcar replacement program, US 101 Doyle Drive replacement, and transit preventative

Draft 2017 TIP

S1- 15 June 17, 2016

maintenance for Santa Clara Valley Transportation Authority (VTA). For the full list of major projects in the TIP (projects with total costs over \$200 million), including grouped listings, see the lists and map on pages 19 through 23 of this section.

• Local Streets and Roads: Approximately \$230 million, or 3%, of the Draft 2017 TIP is programmed on the preservation and rehabilitation of local streets and roads. Much of the revenue for streets and roads rehabilitation comes from gas tax subventions, which are typically not programmed in the TIP. The investment level for streets and roads in the Draft 2017 TIP, in combination with the non-federal revenues for the local streets and roads outside of the TIP, is expected to preserve pavement in the same "fair" condition as it is currently.

In terms of federal funding, local streets and roads preservation is eligible for Surface Transportation Block Grant Program (STP) funding through the One Bay Area Grant (OBAG) program. In the first cycle of OBAG funding (OBAG 1), which covers FY 2012-13 through FY 2016-17, 26% of the available funds were committed to local streets and roads rehabilitation projects. A significant number of additional local streets and roads preservation projects are likely to be funded through the second round of OBAG (OBAG 2) which is currently underway; these funds will be programmed into the 2017 TIP as projects are selected and approved.

As part of OBAG, jurisdictions are required to have complete streets policies in place either through a board resolution or a general plan that complies with the California Complete Streets Act of 2008 to ensure that the needs of non-motorists are considered during project development. For more information on the OBAG program, see Appendices A-15 and A-16, or online at http://www.mtc.ca.gov/our-work/invest-protect/focused-growth/one-bay-area-grants.

• Transit Capital Maintenance: To address transit capital maintenance needs, Plan Bay Area investments will fund all bus, rail car and ferry vehicle replacements and 76% of other high-priority investment needs, such as rehabilitation of tracks, bridges and train control systems. An assessment of projected needs and revenues for MTC's Transit Capital Priorities (TCP) Program demonstrates that if programming for transit capital replacement and rehabilitation projects, including projects funded through the Core Capacity Challenge Grant Program, is constrained to match projected Federal Transit Administration formula funds from FY 2014-15 through FY 2029-30, needs in the middle of this period starting in FY2017-2018 will exceed revenues, when expenditures on major vehicle replacement projects for BART, Caltrain, and SFMTA, and other Core Capacity projects peak. In anticipation of these peak needs and to smooth out cash flow during this 16-year period, the Commission has already established an approach of creating reserves in years when revenues exceed high-priority needs to help address the shortfalls in years when peak needs exceed revenues. The Commission will also explore financing strategies to use future transit capital revenues to help meet near-term needs if

Draft 2017 TIP

S1- 16 June 17, 2016

necessary. In addition, the Commission has directed additional STP funds to supplement FTA formula programs to support future major fleet replacements, fixed-guideway rehabilitation and other high-scoring capital needs and to support implementation of Transit Sustainability Project (TSP) projects. The funding plans for the TCP and Core Capacity programs anticipate that future STP or other regional funds will continue to be used to support transit capital replacement and rehabilitation projects.

Currently, more than \$1.1 billion, or 17%, is programmed for transit capital maintenance in the Draft 2017 TIP. This amount is anticipated to increase significantly as additional transit as specific programs and financing strategies are adopted by the Commission and amended into the TIP.

• System Management: Plan Bay Area includes various strategies to effectively manage and utilize the region's existing transportation infrastructure, leading to higher productivity, and improved accessibility and safety. During the four year Draft 2017 TIP period, the region has programmed \$1 billion, or 16%, to such projects, including: safety and security projects for Bay Area transit operators and roadways; regional operations programs such as the 511 program, Transit Performance Initiative, regional rideshare, transportation marketing; freeway operations including the Freeway Performance Initiative, incident management, regional signal timing and technical assistance; Priority Conservation Areas; planning efforts; Complete Streets and streetscape projects; and Safe Routes to Schools.

Roughly \$166 million of OBAG 1 STP/CMAQ funds are programmed in the Draft 2017 TIP to support these activities. Additional system management investments are anticipated to be incorporated into the TIP through OBAG 2, as projects are selected and adopted by the Commission. Additionally, the Draft 2017 TIP includes funding for specialized and community based programs including Lifeline Transportation Program projects.

Transit, Bridge, Highway and Roadway Expansion

This investment category targets investments to strategically expand transportation facilities. These investments include high occupancy/toll lanes, highway and rail expansions, transit oriented development policies, goods movement, and rapid bus routes/express bus service.

Major investments: Major strategic expansion projects with the highest levels of programming in the Draft 2017 TIP period include BART extension from Warm Springs to Berryessa, Central Subway in San Francisco, Transbay Terminal in San Francisco / Caltrain Downtown Extension – Phases 1 and 2, eBART – East Contra Costa BART Extension, and Sonoma Marin Area Rail Corridor (SMART). For the full list of projects in the 2017 TIP with total project costs over \$200 million, including grouped listings, see the lists and map on pages 19 through 23 of this section.

S1- 17 June 17, 2016

Most major transit expansions in the TIP are part of MTC Resolution No. 3434, "Regional Transit Expansion Program," which represents the region's consensus agreement on Bay Area transit expansion (see Appendix A-9).

TIP Investment Analysis

As a part of the development of the TIP, MTC completes an analysis of TIP investments specifically focused on the Bay Area's disadvantaged populations. The Draft 2017 TIP Investment Analysis is included as Appendix A-2.

The results of the analysis suggest that according to several indices, the TIP invests greater public funding to the benefit of low-income and minority communities than their proportionate share of the region's population or trip-making as a whole. A couple exceptions worth noting is the share of transit investments by trips for passengers living in low-income households and the difference between minorities and non-minorities in terms of benefits per transit rider.

- The share of transit investments by trips for passengers in low-income households (45%) falls short of the share of transit trips by passengers living in low-income households (53%).
- Similarly, there is a discrepancy between benefits per transit riders, with minority transit riders receiving 89% of the benefits received by non-minority transit riders. There was also a smaller discrepancy in the per capita transit benefits (96% of the benefits, or 4% disbenefit), but the relatively minor difference does not appear to demonstrate a systemic disbenefit to minority populations.

As described in the analysis, these discrepancies related to transit investments are likely due to the absence of approximately \$2 billion in transit formula funding from the Draft 2017 TIP. The programming of these funds into the 2017 TIP, which is anticipated to occur in the near future, is expected to alleviate these imbalances in TIP investments, if not completely eliminate any disparity. Further, an understanding of the balance of investments serving low-income and minority communities will be added to the FTA formula fund programming process.

Projects in the 2017 TIP Over \$200 Million

(\$ in millions)

| TIP ID | County | Original TIP | Sponsor | Project Name | Mapping Label (Page S1-23) | Total Project Cost (all years) | Project Cost within 2017 TIP Period |
|-----------|------------------|-----------------|----------|--|-------------------------------------|---|---|
| BRT030001 | Santa Clara | 2003 | VTA | BART - Berryessa to San Jose Extension | 1 | \$3,962 | \$19 |
| SCL110005 | Santa Clara | 2011 | VTA | BART - Warm Springs to Berryessa Extension | 2 | \$2,522 | \$374 |
| SF-010015 | San Francisco | 2001 | ТВЈРА | Transbay Term/Caltrain Downtown Ext - Ph.1 | 3 | \$2,259 | \$360 |
| REG090037 | Regional | 2009 | BART | BART: Railcar Procurement Program | A | \$2,028 | \$508 |
| SF-991030 | San Francisco | 1999 | SFCTA | US 101 Doyle Drive Replacement | 4 | \$1,987 | \$85 |
| SF-050002 | San Francisco | 2005 | TBJPA | Transbay Terminal/Caltrain Downtown Ext: Ph. 2 | 5 | \$,1925 | \$562 |
| SF-010028 | San Mateo | 2001 | Caltrain | Caltrain Electrification | 6 | \$1,612 | \$426 |
| SF-010037 | San Francisco | 2001 | SFMTA | SF Muni Third St LRT Phase 2 - New Central Subway | 7 | \$,1578 | \$186 |
| SF-070029 | San Francisco | 2007 | TBJPA | Transbay Transit Center - TIFIA Loan Debt Service | В | \$,1075 | \$20 |
| REG130002 | Regional | 2013 | MTC | Toll Bridge Rehabilitation Program | 8 | \$892 | \$260 |
| SOL070020 | Solano | 2007 | STA | I-80/I-680/SR 12 Interchange Project | 9 | \$718 | \$0 |
| REG050020 | Regional | 2005 | BART | BART Car Exchange (Preventive Maintenance) | С | \$674 | \$0 |
| SCL990046 | Santa Clara | 1999 | VTA | VTA: Preventive Maintenance | D | \$596 | \$0 |
| SON090002 | | 2009 | SMART | Sonoma Marin Area Rail Corridor | 10 | \$579 | \$0 |
| SCL090019 | Santa Clara | 2009 | San Jose | San Jose International Airport People Mover | 11 | \$508 | \$2 |
| CC-050025 | Contra Costa | 2005 | BART | E-BART - East Contra Costa Rail Extension | 12 | \$460 | \$0 |
| SCL110002 | Santa Clara | 2011 | VTA | Santa Clara County - US 101 Express Lanes | 13 | \$431 | \$2 |
| SON070004 | Sonoma | 2007 | SCTA | US 101 Marin/Sonoma Narrows (Sonoma) | 14 | 14\$374 | \$1 |
| CC-010023 | Contra Costa | 2001 | CCTA | I-680/SR 4 I/C Reconstruction - Phases1, 2, 4 & 5 | 15 | \$369 | \$4 |
| MRN050034 | | 2005 | TAM | US 101 HOV Lanes - Marin- Sonoma Narrows (Marin) | 16 | \$353 | \$0 |
| SF-110006 | San Francisco | 2011 | SF DPW | Hunters Pt Shipyard and Candlestick Pt Local Roads | 17 | \$338 | \$5 |
| REG090003 | Regional | 2009 | MTC | Freeway Performance Initiative (FPI) | E | \$333 | \$20 |

Projects in the 2017 TIP Over \$200 Million (continued)

(\$ in millions)

| TIP ID | County | Original TIP | Sponsor | Project Name | Mapping Label (Page S1-23) | Total Project Cost (all years) | Project Cost within 2017 TIP Period |
|-----------|------------------|-----------------|--------------------|---|-------------------------------------|---|---|
| ALA170009 | Alameda | 2017 | ACTC | Widen I-680 NB and SB for EL from SR-84 to Alcosta | 18 | \$322 | \$2 |
| SCL050009 | Santa Clara | 2005 | VTA | Capitol Expressway LRT Extension- Phase II | 19 | \$294 | \$0 |
| ALA110046 | Alameda | 2011 | Oakland | Oakland Army Base Infrastructure Improvements | 20 | \$289 | \$46 |
| MRN970016 | Marin | 1997 | GGBHTD | Golden Gate Bridge Seismic Retrofit, Ph: 1-3A | 21 | \$273 | \$4 |
| SF-130006 | San Francisco | 2013 | SF DPW | Southeast Waterfront Transportation Improvements | F | \$253 | \$100 |
| SF-070027 | San Francisco | 2007 | SFCTA | Yerba Buena Island (YBI) Ramp Improvements | 22 | \$239 | \$59 |
| ALA090027 | Alameda | 2009 | Port of Oakland | Port of Oakland: Roads, Rails and Tech (GoPort!) | 23 | \$237 | \$28 |
| SOL110001 | Solano | 2011 | MTC | I-80 Express Lanes - Fairfield & Vacaville Ph I&II | 24 | \$237 | \$2 |
| SCL110009 | Santa Clara | 2011 | VTA | El Camino Real Bus Rapid Transit | 25 | \$234 | \$0 |
| REG110030 | Regional | 2011 | Caltrain | Caltrain Positive Train Control System | G | \$231 | \$0 |
| CC-130048 | Contra Costa | 2013 | BART | BART Station Modernization Program | Н | \$222 | \$0 |
| ALA170010 | Alameda | 2017 | ACTC | I-880 NB HOV/HOT: North of Hacienda to Hegenberger | 26 | \$221 | \$2 |
| ALA150001 | Alameda | 2015 | ACTC | Route 84 widening, Pigeon Pass to I-680 | 27 | \$220 | \$4 |
| BRT030004 | Regional | 2003 | BART | BART Train Control Renovation | I | \$220 | \$0 |
| SF-990022 | San Francisco | 1999 | SFMTA | SFMTA: ADA Paratransit operating support | J | \$217 | \$0 |
| SCL050001 | Santa Clara | 2005 | VTA | VTA: Standard & Small Bus Replacement | K | \$211 | \$0 |
| SF-130001 | San Francisco | 2013 | SF DPW | SF- Better Market Street Transportation Elements | 28 | \$206 | \$2 |

S1- 20

Grouped Listings in the 2017 TIP Over \$200 Million (\$ in millions)

| TIP ID | County | Original TIP | Sponsor | Project Name | Total Project Cost (all years) | Project Cost within 2017 TIP Period |
|-----------|----------|-----------------|----------|--|--------------------------------------|---|
| VAR170006 | Regional | 2017 | Caltrans | GL: Pavement Resurf./Rehab - SHOPP Roadway Presv. | \$510 | \$510 |
| VAR170012 | Regional | 2017 | Caltrans | GL: Bridge Rehab/Recon Local Hwy Bridge Program | \$423 | \$174 |
| VAR170007 | Regional | 2017 | Caltrans | GL: Safety Imprv SHOPP Collision Reduction | \$342 | \$342 |
| VAR170010 | Regional | 2017 | Caltrans | GL: Bridge Rehab and Reconstruction - SHOPP | \$276 | \$276 |

Projects in the 2017 TIP with Costs Greater than \$200 Million

1 BART - Berryessa to San Jose Extension Santa Clara County \$3.96 billion

2 BART - Warm Springs to Berryessa **Extension**

Santa Clara County

\$2.52 billion

3 Transbay Terminal/Caltrain Downtown Extension, Phase 1

San Francisco County

\$2.26 billion

4 US-101 Doyle Drive Replacement

San Francisco County

\$1.99 billion

5 Transbay Terminal/Caltrain Downtown Extension, Phase 2

San Francisco County

\$1.93 billion

6 Caltrain Electrification

Multiple Counties

\$1.61 billion

7 SF Muni Third St LRT Phase 2 -**Central Subway**

San Francisco County

\$1.58 billion

8 Toll Bridge Rehabilitation Program

Multiple Counties

\$892 million

I-80/I-680/SR-12 Interchange Project

Solano County

\$718 million

10 Sonoma Marin Area Rail Corridor

Sonoma/Marin Counties

\$ 579 million

11 San Jose International Airport

People Mover

Santa Clara County

\$508 million

12 E-BART - East Contra Costa County

Rail Extension

Contra Costa County

\$460 million

13 US 101 Express Lanes in Santa Clara County

Santa Clara County

\$431 million

US-101 Marin-Sonoma Narrows (Sonoma)

Sonoma County

\$374 million

I-680/SR-4 Interchange Reconstruction -Phases 1, 2, 4 & 5

Contra Costa County

\$369 million

US-101 Marin-Sonoma Narrows (Marin)

Marin County

\$353 million

Hunters Point Shipyard and Candlestick

Point Local Roads

San Francisco County

\$338 million

Widen I-680 Northbound and Southbound

for Express Lanes

Alameda County

\$322 million

19 Capitol Expressway LRT Extension, Phase 2

Santa Clara County

\$294 million

Oakland Army Base Infrastructure

Improvements Alameda County

\$289 million

21 Golden Gate Bridge Seismic Retrofit,

Phases 1-3A

Marin/San Francisco Counties

\$273 million

22 Yerba Buena Island (YBI) Ramp

Improvements

San Francisco County

\$239 million

Port of Oakland: Roads, Rails and Tech

(Go Port!)

Alameda County

\$237 million

24 I-80 Express Lanes in Fairfield & Vacaville,

Phases 1 & 2

Solano County

\$237 million

25 El Camino Real Bus Rapid Transit

Santa Clara County

\$234 million

26 I-880 Northbound HOV/Express Lane

Alameda County

\$221 million

27 SR-4 East Widening from Pigeon Pass

to I-680

Alameda County

\$220 million

RED Road Project **BLUE** Transit Project

28 SF- Better Market Street Transportation

San Francisco County

\$206 million

NOT MAPPED

A BART Railcar Procurement Program** **Multiple Counties**

\$2.03 billion

B Transbay Transit Center-TIFIA Loan Debt

Service**

San Francisco County

\$1.08 billion

C BART Car Exchange (Preventive

Maintenance)**

Multiple Counties

\$674 million

D VTA:Preventive Maintenance**

Santa Clara County

\$596 million

Freeway Performance Initiative (FPI)**

Multiple Counties

\$333 million

Southeast Waterfront Transportation

Improvements**

San Francisco County

\$253 million **G** Caltrain Positive Train Control System**

Multiple Counties

\$231 million

H BART Station Modernization Program**

Contra Costa County

\$222 million

BART Train Control Renovation**

Multiple Counties

\$220 million

J SFMTA ADA Paratransit Operating

Support**

San Francisco County

\$217 million

VTA: Standard and Small Bus

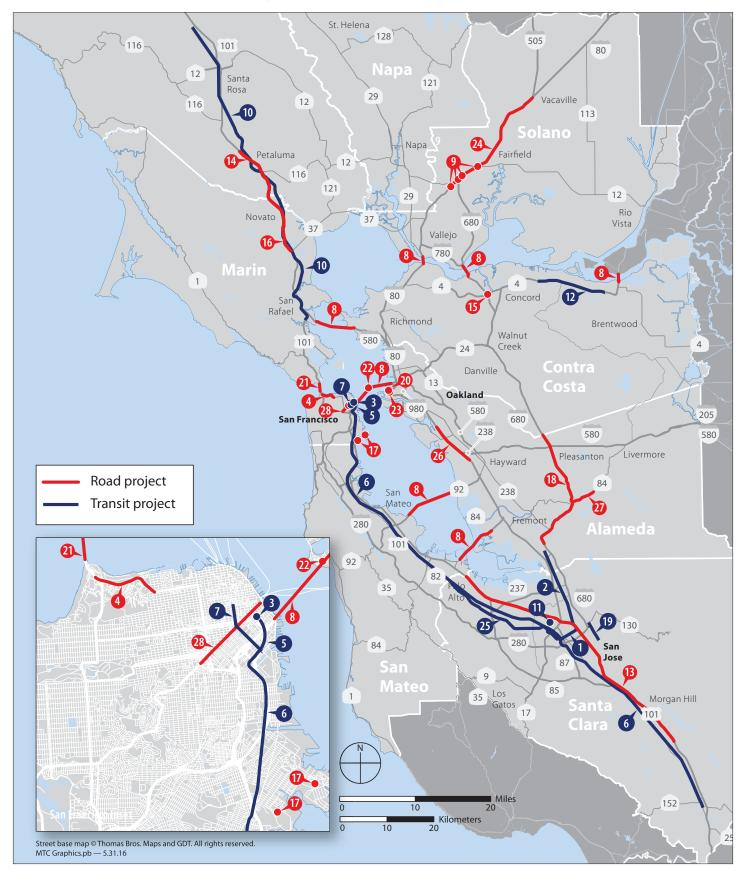
Replacement**

Santa Clara County

\$211 million

Project not mapped

Projects in the 2017 TIP with Costs Greater than \$200 Million



PROJECT SELECTION AND PROGRAMMING

How are TIP projects selected and programmed?

Project Selection Processes

The process by which a project is selected for federal, state, and regional funding depends on the type of project and the specific fund source being sought. Below is a list of some of MTC's major program-specific processes and resolutions. The full listing of project selection and programming resolutions are available as appendices to this document (Appendices A-14 through A-54) and are also available at on the MTC website at http://mtc.ca.gov/our-work/fund-invest/transportation-improvement-program.

- Coordinated Public Transit-Human Services Transportation Plan, Resolution No. 4085
- Regional Transit Expansion Program, Resolution No. 3434
- 2016 Regional Transportation Improvement Program (RTIP), Resolution No. 4208
- One Bay Area Grant 2 (OBAG 2), Resolution No. 4202
- Active Transportation Program (ATP), Regional Program, Cycle 2, Resolution No. 4172
- Transit Capital Priorities (TCP) for FY2015-16 (FTA Sections 5307, 5337, and 5339),
 Resolution No. 4212
- Lifeline Transportation Program, FY2014 through FY2016, Resolution No. 4179
- Enhanced Mobility for Seniors and Individuals with Disabilities Program for FY2012-13 and FY2013-14 (Section 5310), Resolution No. 4168
- FTA Rural Formula for FY2015-16 and FY2016-17 (Section 5311), Resolution No. 4216
- Transit Core Capacity Challenge Grant for FY2014-15 through FY2029-30, Resolution No. 4123

TIP Programming

Once selected for funding, a project is eligible for inclusion in the TIP. As a result, the TIP is a compilation of projects that have typically already been reviewed and acted upon by MTC and sponsoring agencies. Many projects in the TIP have been carried forward from previous iterations of the TIP, reflecting project selection or programming actions by the Commission from prior years.

In addition to the projects selected and programmed by MTC, the TIP also includes Toll Bridge projects and regionally significant local projects approved and funded by transportation agency partners and/or referenda. Examples here include the voter approved toll increase in the Bay Area, Regional Measure 2, and county sales tax measures.

The constrained TIP also includes available State funds, including Proposition 1B and State Transportation Improvement Program (STIP) funds, utilizing the latest fund estimates, and funding actions by the State.

Projects selected for these regional and State funds are typically selected for funding and then amended into the TIP by MTC.

Fund Management

Federal regulations stipulate that federal funds must be programmed in the TIP up to the apportionment level for that fiscal year for that fund source. The funds must be programmed within the fiscal year in which the funds are to be obligated/transferred by the Federal Highway Administration (FHWA), obligated by the Federal Transit Administration (FTA), or awarded in a FTA grant. This improves the overall management of federal Obligation Authority (OA) within the region and ensures that OA is available for projects that are programmed in a particular fiscal year.

As a result, MTC requires that projects selected for federal funding demonstrate the ability to use the funds within the established federal, state and regional funding deadlines. This criterion is used by MTC for selecting projects for funding and for placement of funding in a particular year of the TIP.

TIP Period

The TIP covers a four-year period. For the 2017 TIP, the period is Federal Fiscal Years 2016-17 through 2019-20. Previously expended funds (shown as 'prior') and funds estimated to be available in future years and are included for informational purposes and to display total project cost. All projects included in the TIP must show the total project cost escalated to the year of expenditure. Projects may be revised as cost estimates are refined and they proceed through the environmental process.

Expedited Project Selection Process

Federal regulations allow for the movement of projects within the period of the TIP and FSTIP subject to procedures agreed to by partnering agencies, including the State and transit operators within the region (23 CFR Part 450.330). MTC developed such a process, in consultation with the region's transportation partners, to permit the movement of projects in the first four years of the TIP:

- All movements must be consistent with the Regional Transportation Plan (RTP), must not
 adversely affect the expeditious implementation of Transportation Control Measures
 (TCMs), must comply with the provisions of Title VI, must not negatively impact the
 planned delivery of other projects in the regional programs, and must not affect the
 conformity finding of the TIP.
- For regional Surface Transportation Block Grant Program (STP), Congestion Mitigation and Air Quality Improvement (CMAQ) funds, and other funds administered by the Federal Highways Administration (FHWA), MTC has developed a project funding delivery policy through extensive consultations with its regional transportation partners including the Bay Area transit operators, Congestion Management Agencies (CMA's), counties,

M T Draft 2017 TIP S1- 25 June 17, 2016

FHWA, FTA and Caltrans. The Regional Project Funding Delivery Policy (MTC Resolution No. 3606, revised) details how project-funding deadlines and fund management requirements are enforced and how projects may be moved within the time period of the adopted TIP. The policy satisfies the requirement of the expedited project selection procedures as stated in CFR 450.330. The project funding delivery policy is also embedded in the TIP revision procedures, adopted along with the 2017 TIP. Although a TIP revision is not required at the time a project is moved, a revision may be processed following each federal fiscal year to reconcile the TIP for financial constraint purposes.

- For projects within the State Transportation Improvement Program (STIP) and Active Transportation Program (ATP), MTC will move projects subject to amendment or allocation approval by the California Transportation Commission (CTC). Caltrans may move projects in the State Minor Program, Highway Maintenance (HM) Program, and State Highway Operation Protection Program (SHOPP) document within the TIP/FSTIP period without revising the TIP, with notification to MTC.
- Caltrans Division of Local Assistance has implemented a project selection process for the
 Local Highway Bridge Program (LHBP), Highway Safety Improvement Program (HSIP),
 and other State-administered Local Assistance programs to produce the TIP listing of
 projects. This process was developed in cooperation with the implementing agencies,
 FHWA, the MPOs, Local Highway Bridge Advisory Committee, and HSIP Advisory
 Committee. Caltrans, MTC and the transit operators agree that the Caltrans Division of
 Local Assistance may move projects within the LHBP, HSIP, and other State-administered
 Local Assistance programs within the TIP/FSTIP period without revising the TIP, with
 notification to MTC.
- For FTA administered funds, projects may be moved within the period of the TIP/FSTIP at the request of the agency, as long as funding is available and the change does not negatively impact the delivery or availability of funds for other projects ready for obligation.
- Implementing agencies wishing to advance projects using their own local funds until
 federal funds are available may request Advance Construction Authorization (ACA) from
 Caltrans, or pre-award authority from FTA to proceed with the project using local funds
 until OA and apportionment becomes available. In accordance with the Regional Project
 Funding Delivery Policy (MTC Resolution No, 3606), projects using ACA or FTA Grant
 Award Authority for FHWA-administered funds have priority for federal obligations when
 the availability of Obligation Authority is limited.

aft 2017 TIP S1- 26 June 17, 2016

PROJECT DELIVERY

What happens after a project is programmed in the TIP?

After a project is programmed in the TIP, the project sponsor may proceed with delivering the project. An important component of project delivery is obligating, or drawing down, the funds that are programmed in the project's TIP listing.

Annual Listing of Obligated Projects

Detailed information about project delivery is available through the annual listing of obligated projects, a federal requirement that MTC publishes each year. The listing shows all federal funds that were obligated on projects in the previous fiscal year.

Fund obligations are a measure of progress in terms of project implementation or construction. However, projects for which funds have been obligated are not necessarily initiated or completed in that program year. In addition, the amount of the obligation will

Project Obligation

When a project sponsor is ready to start spending money on a project or project phase, a request is sent from Caltrans to the Federal Department of Transportation requesting verification that the programmed funds are available for reimbursement. This verification of fund availability "obligates" the funds for use as soon as expenditures occur.

For Federal Transit Administration (FTA) projects, obligation occurs when the FTA grant is awarded.

not necessarily equal the total cost of that project or project phase. The total cost could also include matching funds, multiple phases, or could come in over or under budget. Negative obligations are also possible when unused funds are credited back after obligation.

The annual listing also is intended to increase the awareness of government spending on transportation projects to the public. The annual listing may be viewed at: http://mtc.ca.gov/our-work/fund-invest/federal-funding/project-delivery or at MTC's offices at 375 Beale St., San Francisco. The list for the previous federal fiscal year is also included in Appendix A-57.

FHWA Funding Project Delivery

To further facilitate project delivery and ensure all federal funds in the region are meeting federal and state regulations and deadlines, MTC has established funding deadlines for certain FHWA-administered funding, including STP and CMAQ funds. The region's Project Funding-Delivery Policy (MTC Resolution No. 3606, revised) establishes a standard policy for enforcing project funding deadlines and project substitutions for FHWA-administered funds. Projects selected to receive federal funds must have a demonstrated ability to use the funds within the established regional, state and federal funding deadlines. This criterion will be used for selecting projects for funding, and for placement of funding in a particular year of the TIP.

Recipients of FHWA-administered funding will also need to identify a staff position that serves as the single point of contact for the implementation of all FHWA-administered funds within

that agency. The person in this position must have sufficient knowledge and expertise in the federal-aid delivery process to coordinate issues and questions that may arise from project inception to project close-out. The agency is required to confirm the contact information for this position at the time of programming of funds in the federal TIP. This person will be expected to work closely with FHWA, Caltrans, MTC and the respective CMA on all issues related to federal funding for all FHWA-funded projects implemented by the recipient.

Project sponsors that continue to miss delivery milestones and funding deadlines for any federal funds are required to prepare and update a delivery status report on all projects with FHWA-administered funds they manage, and participate if requested in a consultation meeting with the county CMA, MTC and Caltrans prior to MTC approving future programming or including any funding revisions for the agency in the federal TIP. The purpose of the status report and consultation is to ensure the local public agency has the resources and technical capacity to deliver FHWA federal-aid projects, is fully aware of the required delivery deadlines, and has developed a delivery timeline that takes into consideration the requirements and lead-time of the federal-aid process within available resources.

MTC staff actively monitors and reports the obligation status of projects to the Bay Area Partnership. The Partnership working groups will monitor project delivery issues as they arise and make recommendations as necessary. Specific provisions of the Regional Project Funding-Delivery Policy are contained within MTC Resolution No. 3606, which is included as Appendix A-55.

PUBLIC & INTERAGENCY INVOLVEMENT

How are the public, project sponsors, stakeholders, and partner agencies involved in the TIP?

MTC is committed to a public involvement process that is transparent, proactive and provides comprehensive information, timely public notice, full public access to key decisions, and opportunities for continuing involvement. Because all projects included in the TIP are consistent with the region's long-range transportation plan, MTC's extensive public outreach for development of the plan is reflected in the TIP as well. Additionally, the process for updating and revising the TIP is directed by procedures contained in the MTC Public Participation Plan (PPP). The PPP is available at http://www.mtc.ca.gov/get_involved/participation_plan.htm, and is included in Appendix A-5.

Outreach Efforts

For the TIP update process, the PPP stipulates that the draft TIP must be released for a 30 day public review and comment period. As part of the public review process, the draft document is made available for review online, and at MTC's offices at 375 Beale St., San Francisco, in the seventh floor reception area, available at major libraries throughout the Bay Area upon request, and submitted for intergovernmental review via the Association of Bay Area Government's Regional Clearinghouse, which notices all local agencies in the Bay Area and receives their comments. Notices are also sent to an extensive list of interested parties including transportation agencies, other state, federal and tribal agencies and other transportation interests. During the public comment period, a public hearing is held on the draft TIP and air quality conformity determination at a standing committee meeting.

After the public comment period, MTC's responses to significant comments are compiled and included as an appendix to the final draft TIP. The final draft TIP is then presented to a standing committee of the Commission and forwarded to the full Commission for adoption. Once adopted, the TIP is sent to the Caltrans Office of Federal Programs for inclusion into the California Federal Statewide Transportation Improvement Program (FSTIP) or Statewide TIP, and later forwarded to FHWA and the FTA for final federal approval.

Additional public outreach for the TIP are described below.

• MTC publishes a Guide to the San Francisco Bay Area's TIP, which is targeted to the public. The objective of the guide is to better explain what the TIP is in the context of a larger planning and project development and funding process. Since the first edition in 2011, the guide has been posted on the MTC website and distributed to the public at various workshops including the public hearings and other events. MTC also distributes the guide to state, local and federal resource agencies and Tribal Nations as part of our consultation on the development of the TIP. The guide is included as Appendix A-3 and

Draft 2017 TIP

S1- 29 June 17, 2016

is available on MTC's website at: http://mtc.ca.gov/our-work/fund-invest/transportation-improvement-program.

As part of the development of the current plan, MTC, together with the Association of Bay Area Governments, hosted several agency and public scoping meetings. At these scoping meetings, the development of the 2017 TIP was presented and connections with the plan were highlighted. Similarly, for the plan update that is currently underway, MTC presented information on the 2015 TIP and the 2017 TIP development process at numerous public open houses in 2015 and 2016. Outreach materials specific to the TIP included maps of the largest TIP projects in each county, county spending by various project types, an overview to how the TIP fits into the overall transportation planning process, and information about the 2017 TIP development schedule.

FTA Requirements

Federal transit law and joint FHWA/FTA planning regulations governing the metropolitan planning process require a locality to include the public and solicit comment when the locality develops its metropolitan long-range transportation plan and its metropolitan TIP. FTA has determined that when a recipient follows the procedures of the public involvement process outlined in the FHWA/FTA planning regulations, the recipient satisfies the public participation requirements associated with development of the Program of Projects (POP) that recipients of Section 5307 funds must meet. The TIP and the PPP satisfy the public participation requirements for the POP. Public notices of public involvement activities and times established for public review and comment on the TIP state that they satisfy the POP requirements of the Section 5307 Program.

Consistent with Federal requirements, the Draft 2017 TIP identifies projects implementing the Americans with Disabilities Act (ADA) required paratransit and key station plans. The ADA requires that public transportation services and facilities, including trains and rail stations, be accessible to persons with disabilities. Federal regulations allow each rail system operator to designate certain stations as key stations and to make these readily accessible to and usable by individuals with disabilities, including individuals who use wheelchairs. Most of the projects adopted in the key station plans have been implemented. Appendix A-63 lists some of the ongoing ADA implementation transit projects.

Interagency Consultation Process

MTC consults extensively with Caltrans, county Congestion Management Agencies (CMAs), transit agencies, local jurisdictions, Tribal Nations and other partner agencies affected by transportation decisions, in the preparation of the region's long-range transportation plan, and in developing the priorities and programs during each TIP period.

This interagency consultation process includes:

Project sponsors include Caltrans, local jurisdictions, county CMAs, and transit operators.
 These agencies review and consult with MTC on each of their respective projects in the

Draft 2017 TIP S1- 30 June 17, 2016

TIP. Furthermore, through the Bay Area Partnership, these agencies are involved every step of the way in the establishment of MTC programs and the selection of project criteria and delivery of transportation projects contained in the TIP.

- Central to developing the TIP is MTC's process for deciding how to invest discretionary federal dollars, meaning those funds that can be used on a variety of transportation needs, be they local streets, bus replacements, rail extensions, a new freeway interchange or bicycle and pedestrian facilities. To develop a plan for spending funds for the federal Surface Transportation Program (STP) and Congestion Mitigation and Air Quality Improvement Program (CMAQ), MTC works closely with local partner agencies and its citizen-based Policy Advisory Council to develop regional priorities. The priorities stem from the long-range plan, Plan Bay Area.
- MTC and other regional agency staff meet periodically with the Tribal Nations in the region to consult with them on the development of the regional long-range transportation plan and related programming processes. For the development of the next plan, Plan Bay Area 2040, a Tribal Summit was held on June 13, 2016 to discuss respective MTC and tribal roles in the development of transportation plans and programs in the Bay Area. The 'Guide to the TIP' was distributed at the Summit.
- Air Quality consultations on air quality issues occur through the Air Quality Conformity Task Force (including the Bay Area Air Quality Management District as well as representatives of the Environmental Protection Agency, California Air Resources Board, Federal Highway Administration and Federal Transit Administration and state and local transportation agencies) which reviews updates to the TIP and its air quality conformity analysis.
- Notices on the draft TIP updates are mailed out along with instructions on how to access and comment on the TIP. The mailing roster targets agencies involved in the preparation of the region's long-range plan, including Tribal Nations. Additionally, state agencies and local agencies are consulted through the Inter-Governmental Review process (Association of Bay Area Government's Area-wide Clearinghouse).
- MTC's compliance with the California Environmental Quality Act (CEQA) for the regional long-range transportation plan also serves as the framework to consult, as appropriate, with federal, state and local resource agencies responsible for land use management, natural resources, environmental protections, conservation, and historic preservation.

017 TIP S1- 31 June 17, 2016

TIP REVISIONS

What happens after the TIP is adopted?

Revising the TIP

Once a TIP is adopted, revisions are made on a frequent and routine basis to accommodate changes to project scopes and funding. Revisions to the TIP may occur as amendments, administrative modifications, or technical corrections. Each type of revision follows a different set of implementation procedures. Administrative modifications and amendments are defined in federal regulations, specifically Title 23, CFR part 450.104. The Federal Highway Administration (FHWA), Federal Transit Administration (FTA), and California Department of Transportation (Caltrans) have developed amendment and administrative modification procedures for the TIP. These procedures are posted online at: http://mtc.ca.gov/our-work/fund-invest/tip/tip-revisions-and-amendments, in the MTC TIP Revision Process and Procedures document included in Appendix A-65, and by the MTC Public Participation Plan located in Appendix A-5.

MTC staff also has the authority to make technical corrections to the TIP, and the Executive Director and/or a Deputy Director has signature authority to approve administrative modifications for the TIP and Federal Statewide Transportation Improvement Program (FSTIP) under delegated authority by the California Department of Transportation (Caltrans) and to forward TIP amendments once approved by the Commission to the appropriate state and federal agencies for review and approval.

MTC processes TIP revisions when the circumstances prompting the change are compelling, and the change will not adversely affect air quality conformity or financial constraint findings of the TIP. All changes must be consistent with the regional transportation plan.

TIP Update

A TIP update is a complete update of the existing TIP to reflect new or revised transportation investment strategies and priorities. Given the dynamic nature of the TIP, with frequent project additions and amendments throughout the year, the TIP update process largely consists of moving projects already programmed in the existing TIP into the next four year period, redemonstrating the program is constrained to estimated revenues, and re-demonstrating air quality conformity.

Federal regulations require that the TIP be updated at least once every four years. MTC may update the TIP more frequently, however, these updates are limited to special circumstances, such as aligning the update cycle with State processes or to reflect an amendment to the regional long-range plan. Caltrans requires all MPOs in the state to update their TIPs concurrently every two years.

FINANCIAL CONSTRAINT

The TIP must be financially constrained, meaning that the amount of funding programmed must not exceed the amount of funding estimated to be reasonably available. Financial constraint must demonstrated by program and by year for the four active years of the TIP.

As an air quality non-attainment area, MTC may only program projects with committed funds in the first two years of the TIP. Reasonably available revenues (funds that are not yet committed to the project but are estimated to be available during the four years of the TIP) may be programmed to projects in the third and fourth years of the TIP.

Fiscal Constraint of the Draft 2017 TIP

MTC has taken into consideration the transportation funding revenues expected to be available during the four years of the Draft 2017 TIP (FY 2016-17 though FY 2019-20) and has found the programming of the 2017 TIP to be financially constrained by program and by year. For a full accounting of all funds included in the Draft 2017 TIP, please refer to the Draft 2017 TIP Fiscal Constraint Appendix A-72.

MTC re-demonstrates fiscal constraint with every amendment to the TIP. In addition, MTC continuously monitors developments in funding programs and funding needs of transportation projects, as reflected by the TIP project listing. Any significant changes are reviewed by MTC and its transportation partners; and, if needed, MTC will take appropriate actions, such as a TIP revision, to maintain the financial constraint of the TIP.

System Preservation, Operations and Maintenance Costs

In addition to the funds programmed to the projects in the TIP, fiscal constraint requirements also encompass the estimated costs of preserving, maintaining, and operating the region's transportation system as a whole. The bulk of these funds are not captured by the projects programmed in the TIP, which tend to be large, federally-funded capital projects. The framework of both MTC's current long-range plan and the Draft 2017 TIP meet this requirement.

Below are key programs in the TIP which address system preservation, operation, and maintenance of the transportation system:

State Highways: The State Highway Operation and Protection Program (SHOPP) is a program of projects administered by Caltrans to manage, preserve, and improve the existing State highway system. Caltrans develops a ten-year SHOPP plan that identifies the needs for rehabilitation and reconstruction of all state highways and bridges over a ten-year period. SHOPP projects fall into six major categories: Collision Reduction, Bridge Preservation, Roadway Preservation, Roadside Preservation, Mobility Improvement, and Major Disaster Restoration. Projects are approved for inclusion in the SHOPP on a statewide competitive basis, initiated by the Caltrans District Offices, with safety projects as the highest priority.

Draft 2017 TIP

S1- 33 June 17, 2016

- Local Streets and Roads: Preservation costs for San Francisco Bay Area local roadway infrastructure (pavement, non-pavement and locally-owned bridges) are determined using a process that incorporates pavement management programs and analysis completed by jurisdictions. The information on local street and road needs feeds into the Regional Transportation Plan needs assessment and is a basis for making funds available for streets and roads preservation projects, which are programmed in the TIP. Refer to Appendix A-68 for more detailed information and Streets and Roads needs and analysis.
- Transit Operations and Rehabilitation: The TIP includes Financial Capacity Assessments for public transit agencies in the region, which assess the financial state of the transit operators in the region and initiatives being undertaken to maintain the existing capital plan and service operations. The assessments are included in Section 2 of the TIP document. Also, under the Transit Performance Initiative (TPI), MTC created an incentive program to reward transit agencies that achieve ridership increases and productivity improvements, and has allocated funds to projects in the TIP on the basis of performance, thereby encouraging greater efficiencies and better service to the public.

S1- 34 June 17, 2016

FUND SOURCES PROGRAMMED IN THE TIP

What are the primary federal, state and local fund sources included in the TIP?

The TIP includes transportation funding from a wide variety of sources. The following is a description and availability of the primary fund sources within the four years of the Draft 2017 TIP. All dollar amounts are shown in thousands.

Federal Transit Administration (FTA) Programs

• Section 5307 Urbanized Area Formula: FTA Section 5307 funds are distributed to urbanized areas by FTA based on population and service factors for the five large urbanized areas of San Francisco-Oakland, San Jose, Concord, Antioch, and Santa Rosa, and population factors for the seven small urbanized areas of Vallejo, Fairfield, Vacaville, Napa, Livermore, Gilroy-Morgan Hill, and Petaluma. MTC prioritizes these funds for transit capital replacement projects such as revenue vehicles and fixed guideway; however, some funds are also used for transit operations, system enhancements and job access and reverse commute projects. MTC adopted a preliminary Section 5307 program of projects for FY2015-16 in January 2016, and anticipates completing the next programming cycle later in 2016. MTC anticipates that the next cycle will include FY2016-17 through FY2019-20 to align with the term of FAST Act authorization.

| FTA 5307 | FY 2016-17 | FY 2017-18 | FY 2018-19 | FY 2019-20 | Totals |
|-------------|------------|------------|------------|------------|---------|
| Revenues | 215,403 | 219,807 | 224,344 | 228,976 | 888,530 |
| Programming | 78,132 | 23,831 | | | 101,963 |
| Balance | 137,271 | 195,976 | 224,334 | 228,976 | 786,567 |

- 5309 Bus and Bus Facilities: FTA Section 5309 Bus funds are used to fund bus and bus facility replacement, rehabilitation, expansion and enhancement projects. The program was replaced with the new Section 5339 Bus and Bus Facilities formula program by MAP-21 starting in FY2012-13 (see below). Several projects in the TIP include Section 5309 Bus funds programmed in previous years. The FTA Section 5309 Bus program funds were usually awarded by FTA directly to transit operators and other agencies through FTA's State of Good Repair, Bus Livability and other competitive, discretionary programs. The funds were also distributed by Congress through discretionary earmarks.
- 5309 Capital Investment Grants: The FTA Capital Investment Grants program is a nationally competitive program and is used to fund new and expanded fixed guideway systems including bus rapid transit systems. This program includes the New Starts, Small Starts and Core Capacity funding programs.

Draft 2017 TIP

| FTA 5309 CIG | FY 2016-17 | FY 2017-18 | FY 2018-19 | FY 2019-20 | Totals |
|--------------|------------|------------|------------|------------|---------|
| Revenues | 250,000 | 97,415 | 35,669 | | 383,084 |
| Programming | 250,000 | 97,415 | 35,669 | | 383,084 |
| Balance | | | | | |

• Section 5310 Enhanced Mobility of Seniors and Individuals with Disabilities: FTA Section 5310 funds are available to states or local government authorities, private non-profit organizations, or operators of public transportation for capital and operating projects that serve the special needs of transit-dependent populations beyond traditional public transportation services and Americans with Disabilities Act (ADA) complementary paratransit services. Within California, Caltrans is the designated recipient for the urbanized area (UA) and rural funds in the MTC region. However, under MAP-21, Caltrans has delegated program development for the large UA funds to MTC. MTC is responsible for the region's large UA project scoring and selection as well as ensuring all projects are derived from the region's Coordinated Public Transit – Human Services Transportation Plan ("Coordinated Plan"). The Bay Area's Coordinated Plan was adopted in March 2013, with an update anticipated to be adopted in early 2017.

| FTA 5310 | FY 2016-17 | FY 2017-18 | FY 2018-19 | FY 2019-20 | Totals |
|-------------|------------|------------|------------|------------|--------|
| Revenues | 4,752 | 4,852 | 4,955 | 5,060 | 19,619 |
| Programming | | | | | |
| Balance | 4,752 | 4,852 | 4,955 | 5,060 | 19,619 |

• Section 5311 Rural Area Program: FTA Section 5311 funds are available to transit operators that provide transportation services in rural areas. MTC develops the funding priorities for the Bay Area in conjunction with Caltrans who is the designated recipient and administers the funds. MTC programs the Bay Area's regional apportionment to transit operators according to each operator's rural area population and rural area route miles. Recipients are required to prioritize the replacement of capital equipment, with top priority for capital assets needed to maintain existing transit services. Recipients may use funds for operations if they document that the funds are not needed to maintain or replace capital equipment. Currently, funds are programmed through FY 2015-16.

| FTA 5311 | FY 2016-17 | FY 2017-18 | FY 2018-19 | FY 2019-20 | Totals |
|-------------|------------|------------|------------|------------|--------|
| Revenues | 1,551 | 1,588 | 1,626 | 1,664 | 6,428 |
| Programming | | | | | |
| Balance | 1,551 | 1,588 | 1,626 | 1,664 | 6,428 |

• Section 5316 Job Access and Reverse Commute Program (JARC): FTA Section 5316 funds were available for job access projects designed to transport welfare recipients and other eligible low income individuals to and from jobs and other trips related to employment. MAP-21 eliminated Section 5316 as a separate program and combined its function and

S1- 36 June 17, 2016

funds with the Section 5307 program (see above). Several projects in the TIP include Section 5316 funds programmed in previous years.

- Section 5317 New Freedom Program: FTA Section 5317 was created by SAFETEA to provide formula funding for new public transportation services and public transportation alternatives beyond those required by ADA to assist persons with disabilities. MAP-21 eliminated Section 5317 as a separate program and combined its function and funds with the Section 5310 program (see above). Several projects in the TIP include Section 5317 funds programmed in previous years.
- Section 5337 State of Good Repair Program: FTA Section 5337 is a funding program created by MAP-21 to replace the Section 5309 Fixed Guideway Modernization program (see above). Eligible uses of the funds include the replacement and rehabilitation of fixed guideway assets including railcars, ferry vessels, buses operating in HOV lanes, and related infrastructure. Projects are limited to replacement and rehabilitation, or capital projects required to maintain public transportation systems in a state of good repair. The funds are distributed by FTA to the four large urbanized areas of San Francisco-Oakland, San Jose, Concord and Antioch based on service factors. MTC programs the Section 5337 funds using the same criteria and schedule as the FTA Section 5307 funds (see above).

| FTA 5337 | FY 2016-17 | FY 2017-18 | FY 2018-19 | FY 2019-20 | Totals |
|-------------|------------|------------|------------|------------|---------|
| Revenues | 199,825 | 203,276 | 206,776 | 210,337 | 820,213 |
| Programming | 25,310 | 2,512 | | | 27,822 |
| Balance | 174,515 | 200,764 | 206,776 | 210,337 | 820,213 |

• Section 5339 Bus and Bus Facilities Program: FTA Section 5339 is a formula funding program created by MAP-21 to replace the Section 5309 Bus and Bus Facilities discretionary program (see above). Eligible uses of the funds are similar: bus and bus facility replacement, rehabilitation, expansion and enhancement projects. The funds are distributed to the 12 Bay Area urbanized areas by FTA based on population and service factors. MTC programs the Section 5339 funds using the same criteria and schedule as the FTA Section 5307 funds (see above).

| FTA 5339 | FY 2016-17 | FY 2017-18 | FY 2018-19 | FY 2019-20 | Totals |
|-------------|------------|------------|------------|------------|--------|
| Revenues | 12,274 | 12,531 | 12,797 | 13,068 | 50,670 |
| Programming | 2,566 | | | | 2,556 |
| Balance | 9,707 | 12,531 | 12,797 | 13,068 | 48,104 |

Federal Highway Administration (FHWA) Programs

• Surface Transportation Block Grant Program (STP): Federal transportation legislation authorizes the State of California to distribute regional Surface Transportation Block

S1- 37 June 17, 2016

Grant Program (STP) funds to areas within the State based on urbanized population shares. MTC pools the STP funds coming to the San Francisco Bay Area with CMAQ funds to develop a comprehensive and multi-modal program. MTC, in cooperation with its transportation partners, developed a variety of regional and local programs through the STP/CMAQ funded One Bay Area Grant (OBAG) program. In general, the STP funds support the Local Streets and Road rehabilitation program, the transit priorities and regional operations programs, planning activities, bicycle and pedestrian projects, and Transportation for Livable Communities. Programming is based on apportionments provided by Caltrans and the Federal Highway Administration (FHWA). Anticipated STP apportionments for FY 2016-17 are programmed as part of OBAG 1; apportionments for FY 2017-18 through FY2021-22 will be programmed through the OBAG 2 programming cycle.

| STP | FY 2016-17 | FY 2017-18 | FY 2018-19 | FY 2019-20 | Totals |
|-------------|------------|------------|------------|------------|---------|
| Revenues | 92,345 | 93,047 | 99,634 | 103,774 | 391,800 |
| Programming | 67,396 | 75,812 | | | 143,208 |
| Balance | 24,949 | 20,235 | 99,634 | 103,774 | 248,593 |

Congestion Mitigation and Air Quality Improvement Program (CMAQ): Federal transportation legislation authorizes the State of California to spend Congestion Mitigation and Air Quality Improvement Program (CMAQ) funds in air basins that are not in compliance with federal air quality standards. California distributes CMAQ funds to the metropolitan planning organizations (MPOs) based on population and the severity of non-attainment of air quality standards in a particular air basin using various weighting factors. MTC pools the CMAQ funds coming to the San Francisco Bay Area with STP funds to develop a comprehensive multi-modal program, known as OBAG (see above). The CMAQ portion of OBAG funds projects and programs that address air quality such as transit programs, regional operations, Transportation for Livable Communities, bicycle and pedestrian projects, Safe Routes to School, the Climate Initiatives program, Freeway Performance Initiative program, and Clipper (SM) (universal fare card). The amounts available for programming were provided by Caltrans and the Federal Highway Administration (FHWA). CMAQ apportionments for the TIP period are shown below. Anticipated CMAO apportionments for FY 2016-17 are programmed as part of OBAG 1; apportionments for FY 2017-18 through FY2021-22 will be programmed through the OBAG 2 programming cycle.

| CMAQ | FY 2016-17 | FY 2017-18 | FY 2018-19 | FY 2019-20 | Totals |
|-------------|------------|------------|------------|------------|---------|
| Revenues | 75,710 | 77,174 | 78,610 | 80,232 | 311,726 |
| Programming | 74,528 | 17,070 | | | 91,598 |
| Balance | 1,182 | 60,104 | 78,610 | 80,232 | 220,128 |

S1- 38 June 17, 2016

- Transportation Alternatives Program (TAP): In 2013, the State Legislature combined
 multiple federal and state bicycle and pedestrian fund programs, including the federal
 Transportation Alternatives Program (TAP), into a single program. The state's Active
 Transportation Program (ATP) is described under the State, Regional, and Local
 programs, below.
- National Highway Freight Program (NHFP): Introduced in 2015 with the FAST Act, the NHFP is a formula program supporting the efficient movement of freight on the National Highway Freight Network. Implementation of this new program is still under development; funds will be programmed into the TIP after project selection has been completed.
- Highway Bridge Program: Eliminated as a stand-alone federal program under MAP-21, Caltrans has continued to implement the local highway bridge program using other federal funds. The intent of the program is to replace or rehabilitate public highway bridges that are structurally deficient or functionally obsolete. Caltrans manages the statewide program, evaluating candidate projects for eligibility requirements, and including the successful candidate projects in the financially constrained program lists that are forwarded to MPOs for inclusion into the TIP. HBP funded projects are often programmed into the TIP as a single group listing, rather than individual projects.
- *Highway Safety Improvement Program (HSIP):* The purpose of HSIP is to achieve a significant reduction in fatalities and serious injuries on public roads. Caltrans manages the state's allocation of these federal funds, using crash reduction factors to identify candidate projects for funding. HSIP funded projects are often programmed into the TIP as a single group listing, rather than individual projects.

Federal Discretionary Programs

- Fostering Advancements in Shipping and Transportation for the Long-term Achievement of National Efficiencies (FASTLANE): Introduced in the FAST Act as a new federal discretionary funding program, to fund critical freight and highway projects across the country. The implementation of the first round of this grant program is currently underway; funds will be programmed into the TIP after project selection has been completed.
- Transportation Infrastructure Finance and Innovation Act (TIFIA): The TIFIA program provides federal credit assistance in financing surface transportation projects of regional and national significance. Projects must cost at least \$50 million or 33.3% of a state's annual appropriation of federal-aid funds, whichever is less; Intelligent Traffic System (ITS) projects have a lower project cost requirement of \$15 million. Federal credit assistance under TIFIA in the form of secured loans, loan guarantees, or standby lines of credit provides more flexibility in repayment terms and potentially more favorable interest rates than private capital market alternatives.

017 TIP S1- 39 June 17, 2016

- Transportation Investment Generating Economic Recovery (TIGER): TIGER grants are
 awarded on a competitive basis for projects that will have a significant impact on the
 Nation, a metropolitan area, or a region. Since the TIGER program was first created in
 2009, \$4.6 billion has been awarded for capital investments in surface transportation
 infrastructure over seven rounds of competitive grants. TIGER funds will be programmed
 into the TIP after they have been awarded.
- *Earmarks:* Earmarks are the provision of funds through Congressional action, either legislation or appropriations, to specific projects. In 2011, Congress eliminated earmarks from use. However, many earmarks remain programmed in the TIP (either in the four active years of the TIP or in prior years) on active and ongoing projects. In addition, the Consolidated Appropriations Act, 2016 included a provision that enables States to repurpose unobligated balances on earmarks that are more than ten years old. MTC will amend the TIP as necessary to reflect programming changes that may be required by the implementation of this provision.

State, Regional, and Local Programs

Not all state and local funds must be programmed in the TIP. However, if these funds are used to match federal dollars described above, or if they are attached to projects that require federal approval or other formal federal action, or if the project funded is considered to be regionally significant, they must be included in the TIP. State and local fund sources include the following:

• State Transportation Improvement Program (STIP): The California Transportation Commission (CTC) is required to biennially adopt a State Transportation Improvement Program (STIP). The STIP is a comprehensive listing of all major projects to be funded from specified state funding programs and certain federal funds that flow directly to the state. As a result, many of the projects that are included in the STIP must eventually be included in the regional TIPs and the FSTIP as well. The STIP is funded in large part by the state excise tax on gasoline.

Regional Transportation Improvement Program (RTIP): The bulk (75%) of the STIP consists of spending programs developed at the regional level throughout California, called the Regional Transportation Improvement Programs (RTIP). The RTIP is a five-year capital improvement program of transportation projects on and off the State Highway System, funded with revenues from the State Highway Account (SHA), federal funds, and other funding sources.

Working from a CTC Fund Estimate based on population and road miles, MTC submits the Bay Area's RTIP every two years. The amount available for programming and the actual programmed amount in the 2017 TIP reflect the County Share balances and programming targets of the 2016 STIP Fund Estimate, and funding

S1- 40 June 17, 2016

committed to the region as adopted by the CTC on May 19, 2016. The next STIP cycle will be in 2018.

Interregional Transportation Improvement Program (ITIP): The remaining element of the STIP (25%) is known as the Interregional Transportation Improvement Program (ITIP). The ITIP is intended to address transportation infrastructure needs that cross metropolitan boundaries and link the state's transportation system, such as intercity rail and interregional highways. The ITIP is a five-year capital improvement program of transportation projects on and off the state highway system, funded with revenues from the SHA, federal funds, and other funding sources. The amount available for programming and the actual programmed amount in the 2017 TIP reflect the funding committed to the region adopted by the CTC on May 19, 2016. The next STIP cycle will be in 2018.

| STIP | FY 2016-17 | FY 2017-18 | FY 2018-19 | FY 2019-20 | Totals |
|-------------|------------|------------|------------|------------|---------|
| Revenues | 50,957 | 56,934 | 20,244 | 21,643 | 149,778 |
| Programming | 50,957 | 56,934 | 20,244 | 21,643 | 149,778 |
| Balance | | | | | |

- State Highway Operation and Protection Program (SHOPP): The purpose of the SHOPP is to adequately maintain and operate the state highway system. In accordance with Government Code Section 14526.5 and Streets and Highways Code Section 164.6, the SHOPP is a four-year program of projects with the purpose of collision reduction, bridge preservation, roadway preservation, roadside preservation, mobility, or facilities related to the state highway system. SHOPP is funded through the SHA, federal funding, and other sources. The most recent programming, the 2016 SHOPP, covers the four-year period from fiscal years 2016-17 through 2019-20. Similar to the RTIP, the SHOPP is updated every two years. The amount available for programming and the actual programmed amount in the 2017 TIP reflect the SHOPP funding available to the region as approved by the CTC.
- Active Transportation Program (ATP): The State Legislature created the Active Transportation program (ATP) in 2013 to combine multiple federal and state bicycle and pedestrian fund sources and programs into a consolidated state program. ATP includes federal funding sources such as the Transportation Alternatives Program (TAP), and state funding such as the Bicycle Transportation Account (BTA) and Safe Routes to Schools (SR2S). The CTC has adopted the first two cycles of ATP projects, and the project selection process for the third cycle is currently underway. Once adopted by the CTC, MTC will program the third cycle of ATP, for years 2019-20 and 2020-2021 into the 2017 TIP.

S1- 41 June 17, 2016

| ATP | FY 2016-17 | FY 2017-18 | FY 2018-19 | FY 2019-20 | Totals |
|-------------|------------|------------|------------|------------|--------|
| Revenues | 33,473 | 11,746 | 27,909 | 10,329 | 83,457 |
| Programming | 33,743 | 11,746 | 27,909 | | 73,128 |
| Balance | | | | 10,329 | 10,329 |

- Proposition 1B Bond Funds: Approved by voters in 2006, the program includes nearly \$20 billion in investments statewide through the Corridor Mobility Improvement Account (CMIA), Trade Corridors Improvement Fund (TCIF), Public Transportation Modernization, Improvement, and Service Enhancement Account (PTMISEA), and other programs.
- Transportation Development Act (TDA) & State Transit Assistance (STA) funds: TDA revenues are derived from a state sales tax of one-quarter of one percent on all retail sales in each county, used to finance transit operations, and bus and rail projects as well as special paratransit services for disabled passengers, and bicycle and pedestrian projects. STA funds are generated from the state sales tax on diesel fuel. These funds can be used for both transit capital and operating projects and are distributed 50% to the Population-Based program and 50% to the Revenue-Based program.
- Regional Measure 1 (RM 1), Regional Measure 2 (RM 2), and other bridge toll funds: Bridge Toll funding is funding generated from tolls collected on the seven state-owned toll bridges in the bay area. The Bay Area Toll Authority (BATA) administers and allocates base toll revenues from the seven state-owned bridges to Caltrans for the day-to-day operations, maintenance and administration of these bridges, as well as their capital improvement and rehabilitation. BATA also serves as a pass-through agency for Regional Measure 2 (RM2) bridge toll funds to specific voter-approved projects to relieve traffic congestion in bridge corridors, earthquake retrofit of state-owned toll bridges and other traffic mitigation projects related to retrofit work. Other bridge toll funding programs include Regional Measure 1 (RM1) and AB1171 projects to relieve traffic congestion in bridge corridors; AB 664 Net Bridge Toll Revenues, which MTC's policy is to use to match federally funded transit capital projects that relieve congestion on the San Francisco-Oakland Bay, San Mateo-Hayward and Dumbarton bridges; and Two Percent Bridge Toll revenues, which are derived from the transit element of RM1 and fund specific ferry and non-ferry capital projects.

| Bridge Tolls | FY 2016-17 | FY 2017-18 | FY 2018-19 | FY 2019-20 | Totals |
|--------------------|------------|------------|------------|------------|--------|
| Revenues | 706 | 709 | 713 | 717 | 2,845 |
| TIP Programming | 157 | 79 | 67 | 51 | 353 |
| Committed to | | | | | |
| Maintenance, | 549 | 630 | 646 | 666 | 2,491 |
| debt service, etc. | | | | | |
| Balance | | | | | |

• Proceeds from county half-cent transportation sales taxes, and sales taxes for transit: Includes 1/2¢ Sales Tax for transit and other highway improvements in Alameda, San Francisco, Contra Costa, Marin, Napa, Santa Clara, San Mateo, and Sonoma Counties. It does not include pending sales tax measure. Other local funding also includes Garvee Bond financing by local agencies, gas tax subventions, and Transportation Development Act (TDA) Articles 4 and 8 (1/4-cent sales tax) for transit operating assistance and capital projects. Programming of local funding takes place at the discretion of local collecting agencies.

| Other Local | FY 2016-17 | FY 2017-18 | FY 2018-19 | FY 2019-20 | Totals |
|-------------|------------|------------|------------|------------|--------|
| Revenues | 4,829 | 4,962 | 5,114 | 5,245 | 20,150 |
| Programming | 1,105 | 728 | 768 | 231 | 2,832 |
| Balance | 3,723 | 4,233 | 4,347 | 5,014 | 17,317 |

Innovative Financing

- Advance Construction: Advance Construction (AC) is a financial management tool used to
 advance projects to meet program goals and project delivery schedules using nonfederal funds while remaining eligible for federal funding at a later date. Once federal
 funding becomes available AC projects may be converted in whole or in part to normal
 federal funding. The previously expended funds are then replenished by federal
 reimbursements.
- Toll Credits: Section 120(j) of Title 23 allows states to use certain toll revenue expenditures as a credit toward the non-federal matching share of programs authorized by Title 23 (except for the emergency relief programs) and for transit programs authorized by Chapter 53 of Title 49, referred as transportation development credits. Toll credits are not additional funds, but may be used in lieu of the non-federal match, bringing federal participation in a project to 100 percent of the project cost. The TIP must remain fiscally constrained when using toll credits in lieu of the non-federal match. Tracking of toll credits is performed through MTC's Fund Management System (FMS). State and Regional toll credits policies and procedures are included in Appendix A-53 and Appendix A-54.

S1- 43 June 17, 2016

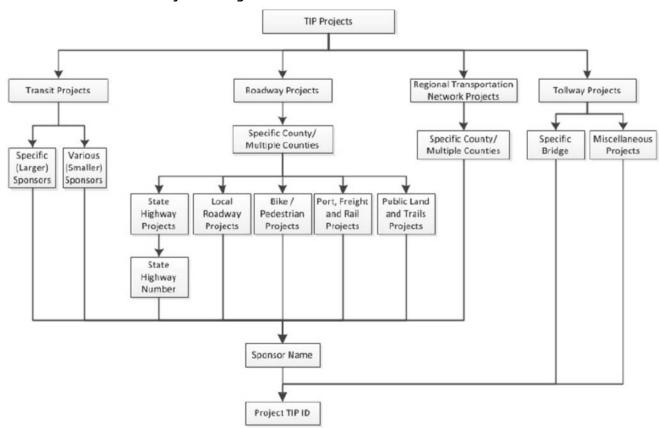
HOW TO READ THE PROJECT LISTINGS

How do I find information on specific TIP projects?

Organization

Project listings provide a detailed description for each individual project listed in the TIP. The projects are organized into four sections, transit projects, roadway projects, regional transportation projects (region-wide projects and initiatives), and tollway projects. Transit projects are listed alphabetically by operator. Roadway projects are sorted first by county and then by general project type (state highway, local roadway, bicycle and pedestrian, port, freight and rail, and public lands and trails), and listed alphabetically by project sponsor. Regional transportation projects are sorted by county and then listed by TIP ID number. Projects being implemented on toll facilities are sorted by the specific toll bridge that they affect and then by TIP ID.

Sort Order for Detailed Project Listings



Another way to locate the page number for a specific project is through the indices located at the end of Volume 1, Section 3. The indices are organized by County and sorted by TIP ID.

Single Line Project Listing Reports

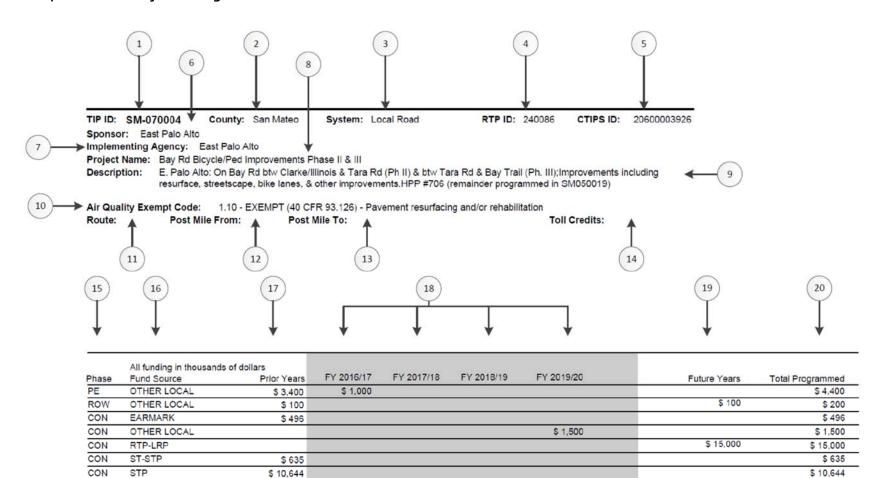
To view high level project information and aggregated funding information about each project, single line project listings and reports are included as Appendix A-70. The listings are divided by county with projects within each county sorted by project sponsor, transportation system, project purpose, and then TIP ID. The following four single line project listing reports have been included as Appendix A-70.

- 1. Single Line Project Listing by County
- 2. Single Line Project Funding Report Funding by Phase
- 3. Single Line Project Funding Report Funding by Authority
- 4. Single Line Project Funding Report Funding by Funding by Fiscal Year

Key to Detailed Project Listings

Project listings contain detailed information about the scope, location, funding and schedule. Below is a sample project listing and corresponding key.

Sample Detailed Project Listing



CON

XGEN

Total Programmed Funding:

\$ 654

\$ 1,000

\$ 15,929

\$ 15,100

\$ 654

\$ 33,529

\$ 1,500

Key to Detailed Project Listing

| Proj | ect Information | |
|------|----------------------------|--|
| # | Data Label | Definition |
| 1 | TIP ID | A unique number used to identify projects in the TIP. The first three characters indicate the location where the project is being implemented and refers to either a specific county, various counties, or the entire region. The next two digits indicate the version of the TIP where the project was first shown (i.e. for projects added during the 2015 TIP, these digits are 15). The final four digits indicate the order in which the project first appeared in the TIP. |
| 2 | County | The county in which the project is located. Projects may also be located in "Various" counties or they may be "Regional" projects. |
| 3 | System | The transportation system for which the project improvement is attributed: public transit, local streets and roads, State Highway System or Interstate System, Port and Freight Rail Facilities, Public Lands and Trails, Toll Bridges and Express Lanes (Tollway), and Regional projects. |
| 4 | RTP ID | The RTP ID refers to the unique parent project as described in MTC's regional long-range plan. |
| 5 | CTIPS ID | A unique number used to identify projects in the California Transportation Improvement Program System (CTIPS). |
| 6 | Sponsor | The agency in charge of administering a project. |
| 7 | Implementing Agency | The agency administering or implementing a project in partnership with the Sponsor. |
| 8 | Project Name | The name or title of the project. |
| 9 | Project Description | A brief description of the project location and the scope of work being implemented. |
| 10 | Air Quality Exempt Code | The Air Quality Exemption status per federal Environmental Protection Agency (EPA). A list of Air Quality Exempt Codes may be found in Appendix A-64. |
| 11 | Route | The State Highway System (SHS) or State Route (SR) number, if applicable. |
| 12 | Post Mile From | The beginning limit of a project's location on the State Highway System or on a State Route (if applicable). |
| 13 | Post Mile To | The terminating limit of a project's location on the State Highway System or on a State Route (if applicable). |

Key to Detailed Project Listing (continued)

| 14 | Toll Credits | The amount of Toll Credits being used on the project. More information on the use of toll credits may be found in Appendix A-53 and Appendix A-54. |
|----|--------------------------------|--|
| Fu | nding Information | Please note that the years indicated in the funding information section of the project listing are shown as Federal Fiscal years. The Federal Fiscal Year (FY) in the TIP is from October 1 to September 30 of the following calendar year. |
| 15 | Phase | The stage of the project for which the specified funds have been programmed. Phases include: environmental (ENV), design engineering (PSE), preliminary engineering (PE), right of way acquisition (ROW), Caltrans support for right of way (ROW-CT/ROW-SUP), construction (CON), and Caltrans support for construction (CON-CT/CON-CE). |
| 16 | Fund Source | The program, law, or other source from which the specified funds originated. A list of all fund codes currently in use, including the associated funding sources, may be found in Appendix A-58. |
| 17 | Prior Years | Funding programmed in years prior to the current TIP. These funds are shown for information only. Amounts shown are in \$1,000s. |
| 18 | The Four Years of the 2015 TIP | Funding programmed in years covered by the current TIP. Amounts shown are in \$1,000s. |
| 19 | Future Years | Funding programmed in years after the current TIP. These funds are shown for information only. Amounts shown are in \$1,000s. |
| 20 | Total Programmed | The rows of the funding information table are calculated to show the total amount of funding from a given source programmed in a given phase. The columns are calculated to show the total amount of funding for all phases from all fund sources for a given year. The bottom right corner is calculated to show the total amount of funds programmed for a project inclusive of all fund sources, years, and phases. |

THE TIP ONLINE

How to find up-to-date information about TIP projects

How to View the TIP Online

In addition to being printed as a stand-alone document, the TIP is also posted online at: mtc.ca.gov/our-work/fund-invest/transportation-improvement-program. This allows project sponsors and the general public to see what transportation projects are planned in their area and in the entire Bay Area. To view the TIP online, the user will need a computer with Internet access capabilities or the user can visit any public library in the Bay Area and ask to use their Internet accessible computer.

Up-to-date Information

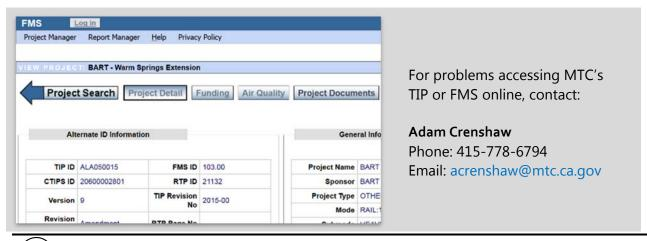
Individual project listings are also maintained in a publicly available database online. This database reflects the current version of each project, including any approved revisions (such as scope or funding changes). MTC's web-based Fund Management System (FMS) is located at: mtc.ca.gov/our-work/fund-invest/fund-management-system.

For specific or detailed information on individual projects, the particular project sponsor or lead implementing agency should be contacted directly.

View Project Locations in the TIP Interactively

Many projects in the TIP have been mapped to provide a geographic visualization of the project. However, not all projects can easily be mapped. Projects that are not tied to a specific location, such as transit operations and maintenance projects, planning projects and studies, cannot be mapped. To view project maps, visit the FMS application at: fms.mtc.ca.gov/fms/home.ds.

Once at the FMS homepage screen, select "Project Search," and click on the "Search" button. This will bring up a complete list of projects in the current TIP. Projects that can be mapped interactively display a red compass button in the left-most column of the listing under the "Map It" header. If the project is mapped, it can be viewed by clicking on the project's red compass button.



Contacts for Questions about the TIP

For questions on the TIP, you may contact:

Adam Crenshaw - OR - MTC Public Information Phone: 415-778-6794 Phone: 415-778-6757 Email: acrenshaw@mtc.ca.gov Email: info@mtc.ca.gov

For detailed information on individual projects, the particular project sponsor or lead implementing agency should be contacted directly.

General information on the transportation financing process can be found in the MTC publication, A Guide to the San Francisco Bay Area's Transportation Improvement Program, or TIP, updated for the Draft 2017 TIP. The guide is posted on MTC's website at http://mtc.ca.gov/our-work/fund-invest/transportation-improvement-program. Printed copies are available the MTC offices also be viewed at MTC's offices at 375 Beale St., San Francisco, in the seventh floor reception area may be ordered via e-mail library@mtc.ca.gov or telephone (415) 778-5236.

Draft 2017 TIP S1- 50 May 26, 2016

Transit Financial Capacity Assessment

2017 TIP Financial Capacity Assessment Regional Summary

Background

In the San Francisco Bay Area, there are over 20 public transit agencies consisting of bus, ferry boat, light rail, heavy rail, and paratransit service providers. The seven largest transit agencies represent 92 percent of the total transit operating costs in the Bay Area and carry 95 percent of the passenger trips. The table below provides a snapshot of operating and service statistics for Bay Area transit operators

| Table 1. San Francisco Bay Area Transit Provider Statistics* (1,000s) | | | | | | | | | |
|---|------------------------------|----------------------------|----------------------------|----------------------|--|--|--|--|--|
| Operator | Service Characteristics | Annual Operating Budget | Annual Revenue Hours | Annual Passengers | | | | | |
| AC Transit | Motor Bus | \$335,448 | 1,970 | 55,986 | | | | | |
| BART | Heavy Rail | \$578,422 | 1,932 | 131,957 | | | | | |
| Caltrain | Heavy Rail | \$119,403 | 190 | 17,029 | | | | | |
| GGBHTD | Bus and Ferry | \$109,356 | 650 | 9,689 | | | | | |
| SamTrans | Motor Bus | \$117,001 | 465 | 13,098 | | | | | |
| SFMTA | Bus, Cable Car, Light Rail | \$715,303 | 3,470 | 230,027 | | | | | |
| VTA | Motor Bus and Light Rail | \$340,597 | 1,808 | 44,540 | | | | | |
| Small Operators | Motor Bus, Ferry, Heavy Rail | \$209,542 | 2,030 | 24,835 | | | | | |
| Total | | \$2,525,072 | 12,515 | 527,161 | | | | | |

^{*}FY 2013-14 data taken from the 2015 Statistical Summary of Bay Area Transit Operators

The Bay Area economy has recovered from the downturn that began in Fiscal Year 2007-08 and the region's transit systems have been adding service in order to meet public demand. The region exceeded pre-recession service levels in FY 2014-15 and while transit operators continue to add passengers and service hours, they are cautious about expanding operations too quickly given limited revenue from state and Federal sources, the susceptibility of sales tax revenues to economic swings, and an increasing needs for capital maintenance investments.

During the constrained financial environment from FY 2009 to FY 2011, transit agencies carefully examined their service and opportunities to reduce costs and improve productivity, where possible. In 2010, MTC launched its Transit Sustainability Project (TSP), a two year, comprehensive effort to address long term sustainability of the region's transit system. The TSP goals are to improve the transit operators' financial condition, improve service to the customers and attract new riders to the transit system. In May 2012, MTC approved the TSP recommendations, including performance measures and targets, an initiative program that includes investment and incentive

strategies for improving transit service, and additional customer-focused service, institutional, and paratransit recommendations. The seven largest operators in the region will be required to meet TSP performance goals related to cost control by FY 2018, and maintain performance standards on an annual basis.

Projections – Transit Operating and Capital

As part of the San Francisco Bay Area's long range transportation plan—Plan Bay Area 2040—development effort, MTC estimated the total cost to operate and maintain existing transit services over the 24-year plan period (FY 2016-17 through FY 2039-40). While Plan Bay Area 2040 is still in development and is not expected to be adopted until 2017, much of the work associated with projecting the costs and available revenues for transit operations and capital maintenance has been completed and vetted through stakeholders and appropriate Committees. The costs and revenues provided in this Financial Capacity Assessment are the most up to date and appropriate for use.

Over the next 24 years, operating and capital replacement costs for Bay Area transit providers are projected to total \$169 billion. This includes \$122 billion in operating costs plus \$47 billion for capital replacement. With existing dedicated revenues plus discretionary revenues that will likely be directed towards transit by Plan Bay Area 2040, MTC estimates that the region will be able to fully address the operating needs for transit at current service levels as well as fund 100 percent of vehicle replacements and most other essential transit capital rehabilitation and maintenance needs over the Plan period.

The projections developed for Plan Bay Area 2040 are appropriate for a long-range planning effort; however, they rely on fixed assumptions about economic factors and funding streams and do not take into account recent variations in revenue, and strategies undertaken to balance budgets in the short term. For the years covered by the 2017 TIP, MTC updated revenue projections to account for recent growth to ensure that estimates of costs and revenues reflected existing short-range budgets and strategies for ensuring the transit operators' ability to operate and maintain their systems over the period covered by the TIP.

To demonstrate the financial capacity of the Bay Area transit operators to provide on-going service at existing levels, MTC has provided annual information on operating costs and estimated revenues for each of the region's seven largest operators, and consolidated information for the region's small operators, who combined, make up approximately seven percent of total operating costs in the region.

Based on the Plan Bay Area projections, the table below shows the consolidated rehabilitation and maintenance needs of the region's transit operators in the table below for key project categories (vehicle replacement and fixed guideway rehabilitation/replacement).

Table 2. S.F. Bay Area Transit Capital Core Rehab/Replacement Needs (1,000 YOE\$)

| Category | FY 2016-17 | | FY 2017-18 | | FY 2018-19 | | FY 2019-20 | | 4-Year Total | |
|----------------------|------------|-----------|------------|-----------|------------|-----------|------------|---------|--------------|-----------|
| Vehicles | \$ | 637,152 | \$ | 1,121,555 | \$ | 968,943 | \$ | 789,500 | \$ | 3,517,150 |
| Guideway Elements | \$ | 405,184 | \$ | 107,988 | \$ | 98,570 | \$ | 62,850 | \$ | 674,591 |
| Total | \$ | 1,042,336 | \$ | 1,229,543 | \$ | 1,067,513 | \$ | 852,350 | \$ | 4,191,741 |

MTC estimates that approximately \$4.2 billion in transit capital maintenance needs exist within the 2017 TIP period. This figure includes the replacement and modernization of train control systems for several of the Bay Area's rail operators. A projection of capital revenue summarized in the Table 3 below, shows that there is approximately \$4.1 billion available over the same time period. This summary does not include un-programmed regional discretionary funds that will be committed through Plan Bay Area 2040 to capital rehabilitation and or expansion projects, federal grant (non-formula), or funds from local revenue measures slated for the 2016 ballot. Of the total available, nearly half comes from non-Federal sources. The amounts included in the "Other" category consist primarily of surplus operating funding made available for capital purposes. It should be noted that a significant portion of the capital investment need identified in the previous 2015 TIP has been satisfied by a large regional investment in the Bay Area Rapid Transit (BART) car replacements; for which the region has been setting aside funds for the past several years in order to prepare for this major investment.

Also provided within the individual operator assessments is a summary of each of the seven large operators' individual capital maintenance needs for core assets, and a consolidated summary of the capital maintenance needs for the region's smaller operators.

| Assessment | Transit Capital Maintenance Revenues | | | | | | | | | | | |
|---------------|--------------------------------------|---------|----|-----------|----|-----------|----|-----------|--------------|--|--|--|
| Fund Source | | 2017 | | 2018 | | 2019 | | 2020 | 4-Year Total | | | |
| Federal (FTA) | \$ | 526,365 | \$ | 504,920 | \$ | 582,006 | \$ | 752,292 | \$2,365,582 | | | |
| Bridge Toll | \$ | 45,054 | \$ | 191,869 | \$ | 30,222 | \$ | 32,843 | \$ 299,989 | | | |
| Local Sources | \$ | 117,518 | \$ | 145,485 | \$ | 140,706 | \$ | 143,331 | \$ 547,041 | | | |
| Other | \$ | 81,133 | \$ | 233,061 | \$ | 295,723 | \$ | 304,806 | \$ 914,723 | | | |
| Total Revenue | \$ | 770,071 | \$ | 1,075,335 | \$ | 1,048,657 | \$ | 1,233,272 | \$4,127,335 | | | |

Conclusion

Attachment A lists the major transit capital projects included in the 2017 TIP. There are approximately \$1.7 billion in planned transit capital projects over the four year period. Of the total, about 36 percent of the funding is assumed to come from Federal sources. Many operators have already assumed local match requirements within their projected operating expenses.

Based on the information summarized above and detailed in the following assessments, the San Francisco Bay Area transit agencies have the financial capacity to operate transit service and meet capital match requirements over the period covered by the 2017 TIP.

Regional Summary Attachment A 2017 TIP Transit Capital Projects

(Note that most FTA formula funds have not yet been programmed for FY 2017 – FY 2020)

| | - | Total Project | |
|----------|--|------------------|-----------------|
| Sponsor | Project Name | Cost | Total TIP Cost |
| AC | | • | |
| Transit | AC Transit: East Bay Bus Rapid Transit | \$181,251,242 | \$2,000,000 |
| BART | BART Metro Priority Track Elements | \$8,500,057 | \$5,041,000 |
| | BART: Railcar Procurement Program | \$2,028,072,421 | \$508,371,000 |
| | BART/MUNI Direct Connection Platform | \$3,000,000 | \$3,000,000 |
| | Concord Yard Wheel Truing Facility | \$14,000,000 | \$13,071,640 |
| | Daly City BART Station Intermodal Improvements | \$1,100,000 | \$550,000 |
| | Downtown Berkeley BART Plaza/Transit Area | | |
| | Improvements | \$12,963,039 | \$8,016,000 |
| | eBART Railroad Avenue Station | \$13,400,000 | \$11,900,000 |
| | Walnut Creek BART TOD Access Improvements | \$9,150,000 | \$9,150,000 |
| Caltrain | Caltrain Electrification | \$1,612,000,000 | \$425,727,108 |
| | Caltrain South Terminal Phase II and III | \$15,500,000 | \$14,000,000 |
| GGBHTD | ACIS Radio Communications System | \$21,600,048 | \$935,885 |
| | GGBHTD Ferry Major Components Rehab | \$3,375,000 | \$3,375,000 |
| | Larkspur Ferry Terminal Parking Garage | \$4,000,000 | \$500,000 |
| | MS Sonoma Ferry Boat Refurbishment | \$20,665,042 | \$12,333,739 |
| SFMTA | 19th Ave. & Parkmerced M-Line Realignment | \$80,940,000 | \$2,000,000 |
| | Additional Light Rail Vehicles to Expand Muni Rail | \$136,470,000 | \$2,000,000 |
| | Geneva Harney BRT Infrastructure: Eastern Segment | \$98,115,000 | \$3,000,000 |
| | Geneva Harney BRT Infrastructure: Central Segment | \$43,000,000 | \$8,785,000 |
| | Historic Streetcar Extension to Fort Mason | \$68,530,000 | \$342,912 |
| | Light Rail Vehicle Overhaul Program | \$67,531,300 | \$6,037,401 |
| | SF Muni Third St LRT Phase 2 - New Central Subway | \$1,578,000,000 | \$185,669,294 |
| | SFMTA - Replacement of 40' Motor Coaches | \$87,340,719 | \$29,788,693 |
| | SFMTA Replacement of 60' Motor Coaches | \$122,017,424 | \$29,788,693 |
| | SFMTA: Muni Forward Capital Implementation | , , | , , |
| | Program | \$172,360,000 | \$5,754,000 |
| | Transit Center in Hunters Point | \$22,000,000 | \$2,000,000 |
| | Van Ness Avenue Bus Rapid Transit | \$195,000,000 | \$39,790,213 |
| VTA | BART - Berryessa to San Jose Extension | \$3,962,300,000 | \$18,672,000 |
| | BART - Warm Springs to Berryessa Extension | \$2,521,899,512 | \$373,776,177 |
| | LRT Extension to Vasona Junction | \$176,000,000 | \$1,000,000 |
| | Montague Expy Ped Bridge at Milpitas BART | \$12,747,143 | \$3,127,251 |
| | VTA: Stevens Creek Bus Rapid Transit | \$161,506,653 | \$7,200,000 |
| Total | ' | \$13,454,334,600 | \$1,736,703,006 |

Note: Includes rehabilitation/maintenance and expansion projects



2017 TIP S2 - 5 June 17, 2016

Alameda Contra Costa Transit District (AC Transit)

Operator Background & Budget

The Alameda-Contra Costa Transit District, the third-largest public bus system in California, operates a fleet of 639 vehicles on 122 local and 34 transbay routes that serve 13 East Bay cities and adjacent unincorporated areas in Alameda and Contra Costa counties. The routes connect with nine other public and private bus systems, 21 Bay Area Rapid Transit stations, six Amtrak stations, three ferry terminals, and Oakland International Airport.

East Bay Paratransit Consortium provides ADA paratransit service in the East Bay. The consortium has entered into a contract with a broker to provide the necessary paratransit services. Operating costs are split between AC Transit and BART.

AC Transit's multi-year budget projections show that operating costs generally increase at the level of inflation. Negotiated labor agreements and compensation changes implemented for non-union and contracted employees several years ago have helped to control operating costs.

In 2016, AC Transit completed a Comprehensive Operations Analysis (COA) intended to maximize the efficiency and effectiveness of their transit system. The COA included a review of all transit services within a given area, assessment of route performance and current and future demand, and recommendations on how to better link trips.

AC Transit's budget projections also show that revenues are keeping pace with expenses. Farebox revenue and sales tax-based receipts show continued growth since their recovery in 2011 and are projected to grow at a modest but steady rate. Ridership numbers have reached the levels that existed prior to cuts in service in March 2010.

In 2014, Alameda County voters passed Measure BB, which renewed and augmented the existing county-wide sales tax. The measure is expected to provide over \$1 billion in revenue for transit operations over the duration of the measure. While most of the revenue is intended for service expansion, 15% of the total annual revenue for mass transit purposes is intended to assist with balancing the budget for existing operations.

Assessment

Operating

AC Transit anticipates a cumulative balanced budget over the period of the 2017 TIP. A summary of the operating financial capacity assessment is provided in the table below. The local matching



2017 TIP S2 - 6 June 17, 2016

funds from non-federal or state sources that are required for projects listed in the 2017 TIP have been accounted for within AC Transit's operating costs.

TIP Financial Capacity Assessment –Transit Operations & Maintenance AC Transit (1,000s, YOE\$)

| (1,000s, FOE\$) | Year 1 | Year 2 | Year 3 | Year 4 | 4-YEAR |
|---|-----------|-----------|-----------|-----------|-------------|
| CATEGORIES | FY 16-17 | FY 17-18 | FY 18-19 | FY 19-20 | TOTAL |
| Costs | 20 27 | | 10 10 | 25 20 | |
| Existing System | 366,557 | 377,486 | 386,454 | 397,524 | 1,528,022 |
| Planned Committed Projects | 24,294 | 25,059 | 28,136 | 29,473 | 106,962 |
| Total Operational Needs | \$390,851 | \$402,545 | \$414,590 | \$426,997 | \$1,634,984 |
| | | | | | |
| Revenue | | | | | |
| Fares | 59,139 | 61,209 | 63,351 | 65,568 | 249,267 |
| Non-Fare Revenue | 132,856 | 136,773 | 140,815 | 144,985 | 555,429 |
| County Sales Tax | 64,070 | 66,312 | 68,633 | 71,035 | 270,050 |
| Bridge Tolls | 12,541 | 12,862 | 13,191 | 13,529 | 52,124 |
| TDA | 59,855 | 61,328 | 62,837 | 64,383 | 248,403 |
| AB 1107 | 39,773 | 40,791 | 41,836 | 42,907 | 165,307 |
| STA | 28,648 | 31,022 | 33,429 | 35,869 | 128,968 |
| Cap and Trade (LCTOP) | 3,157 | 3,157 | 3,157 | 3,157 | 12,627 |
| Federal Transit Grants | 4,092 | 4,187 | 11,262 | 4,357 | 23,898 |
| Total Revenue | \$404,130 | \$417,640 | \$438,510 | \$445,790 | \$1,706,070 |
| | | | - | | |
| Balance available for Carryover, Transit Capital Investment, Additional Service, or Local Match Needs | \$13,279 | \$15,095 | \$23,920 | \$18,793 | \$71,087 |

2017 TIP S2 - 7 June 17, 2016

Capital

AC Transit's projected core capital maintenance needs for the period covered by the TIP is provided in the table below. It is projected that there is sufficient funding available through the Federal program, in combination with local and state sources, to maintain the system in the existing state of repair over the TIP period.

TIP Financial Capacity Assessment -- Transit Capital Needs AC Transit (1,000s, YOE\$)

| Operator | Category | FY 2016-17 | | FY 2017-18 | | FY 2018-19 | | FY 2019-20 | |
|------------|----------|------------|--------|------------|--------|------------|-------|------------|-------|
| AC Transit | Vehicles | \$ | 71,947 | \$ | 36,477 | \$ | 2,861 | \$ | 4,542 |
| AC Transit | | | | | | | | | |
| Total | | \$ | 71,947 | \$ | 36,477 | \$ | 2,861 | \$ | 4,542 |

Bay Area Rapid Transit District (BART)

Operator Background & Budget

BART operates rail service on four Transbay routes and one route in the East Bay. The system operates 681 rail cars on 108 miles of track and 45 stations. The West Dublin/Pleasanton infill station opened in February 2011, and the Oakland Airport Connector—an automated guideway system that links the Oakland Coliseum BART station with one of the region's international airports—opened in 2014. Ridership is one of the key measures of BART's success. Between FY2004 and FY2015, BART's ridership has grown by approximately 30%, and passenger counts have gone from 307,000 to over 400,000 on an average weekday. BART's latest SRTP was adopted in September 2014.

BART estimates that operating costs will grow at an average rate of about 3% per year over the TIP period. Fare revenue is expected to grow at an average rate of approximately 3% over the TIP period due to a combination of growth in passengers and planned biennial fare increases to keep pace with inflation.

BART has implemented a number of strategies to meet the goals of its 2003 Financial Stability Policy, including implementing small regular fare increases tied to CPI and surcharges tied to capital needs, increasing revenue from other sources such as parking and advertising, and maintaining a reserve of at least 5% of total annual operating expenses. BART also shifts a significant portion of its annual operating revenue to its capital budget, in anticipation of upcoming large maintenance and replacement needs.

Assessment

Operating

BART projects sufficient revenues to cover operating expenses over each year of the 2017 TIP period. According to BART's operating budget projections and their most recent Short Range Transit Plan, approximately \$500 million in revenues is projected to be made available for capital replacement and debt service. A summary of the operating financial capacity assessment is provided in the table on the next page.

TIP Fiscal Capacity Analysis –Transit Operations & Maintenance BART (1,000s, YOE\$)

| CATECODIES | Year 1 | Year 2 | Year 3 | Year 4 | 4-YEAR | | | | | |
|-------------------------------|-----------|-----------|-----------|-----------|-------------|--|--|--|--|--|
| CATEGORIES | FY 16-17 | FY 17-18 | FY 18-19 | FY 19-20 | TOTAL | | | | | |
| Costs | | | | | | | | | | |
| Existing System | 890,495 | 910,977 | 950,867 | 981,238 | 3,733,577 | | | | | |
| Planned Committed Projects | 0 | 13,817 | 14,434 | 14,718 | 42,969 | | | | | |
| Total Operational Needs | \$890,495 | \$924,794 | \$965,301 | \$995,956 | \$3,776,546 | | | | | |

| Revenue | | | | | |
|------------------------|-----------|-----------|-----------|-----------|-------------|
| Fares | 505,119 | 525,821 | 547,032 | 569,984 | 2,147,956 |
| Non-Fare Revenue | 100,015 | 103,157 | 104,746 | 108,461 | 416,379 |
| County Sales Tax | 0 | 0 | 0 | 0 | 0 |
| Bridge Tolls | 0 | 0 | 0 | 0 | 0 |
| TDA | 0 | 0 | 0 | 0 | 0 |
| AB 1107 | 251,964 | 259,523 | 267,309 | 275,328 | 1,054,124 |
| STA | 24,207 | 27,058 | 29,944 | 32,868 | 114,077 |
| Cap and Trade (LCTOP) | 7,252 | 7,252 | 7,252 | 7,252 | 29,008 |
| Federal Transit Grants | 1,938 | 1,983 | 9,018 | 2,063 | 15,002 |
| Total Revenue | \$890,495 | \$924,794 | \$965,301 | \$995,956 | \$3,776,546 |

| Balance available for | | | | | |
|----------------------------|-----|-----|-----|-----|-----|
| Carryover, Transit Capital | | | | | |
| Investment, Additional | \$0 | \$0 | \$0 | \$0 | \$0 |
| Service, or Local Match | | | | | |
| Needs | | | | | |

Capital

BART's capital program in the 2017 TIP consists primarily of contribution towards the rail-car replacement program and the eBART, and Warm Spring extension projects. BART's projected core capital maintenance needs for the period covered by the TIP are provided in the table below. It is projected that there is sufficient funding available through the Federal program, in combination with local and state sources, to maintain the system in its current state of repair.



TIP Financial Capacity Assessment -- Transit Capital Needs BART

(1,000s, YOE\$)

| Operator | Category | FY 201 | L6-17 | FY 201 | .7- 1 8 | FY 2018-19 | | FY 2019 | 9-20 |
|------------|----------|--------|---------|--------|----------------|------------|---------|---------|---------|
| | Guideway | | | | | | | | |
| BART | Elements | \$ | 234,693 | \$ | 43,241 | \$ | 35,942 | \$ | 2,918 |
| | Vehicles | \$ | 171,083 | \$ | 482,918 | \$ | 429,630 | \$ | 458,896 |
| BART Total | | \$ | 405,775 | \$ | 526,159 | \$ | 465,573 | \$ | 461,814 |

Peninsula Corridor Joint Powers Board (Caltrain)

Operator Background & Budget

The Peninsula Corridor Joint Powers Board (JPB) — consisting of representatives from San Francisco, San Mateo, and Santa Clara counties — operates Caltrain, which provides commuter rail service between San Francisco and San Jose with additional service to Gilroy in southern Santa Clara County. Under contract with TransitAmerica Services Inc., the system currently operates 123 heavy rail vehicles and 29 locomotives. Caltrain also provides 28 feeder shuttles to transport passengers to and from its stations.

Ridership on Caltrain is at a historic level and fare revenues account for over 50% of Caltrain's operating revenue. Existing revenues are sufficient to meet projected operating expenses over the four year period of the TIP, however, some balancing of costs and revenues will be required to avoid single-year deficits. Caltrain does not have a dedicated source of operating revenue similar to most operators that receive sales-tax based revenue and subsidies. The agency relies on JPB member contributions to fund a significant portion of their operating costs.

A possible long term revenue solution for Caltrain is a future sales tax measure in Santa Clara County that would provide a new source of funding. An initiative is expected to be on the ballot in November, 2016.

In addition to finding new revenue solutions, a key strategy for improving Caltrain's efficiency and gaining additional passengers is to modernize the system. Electrification of the system between San Francisco and San Jose will improve Caltrain's limited capacity to run additional trains and carry more passengers, thereby improving fare revenue. On March 28, 2012, MTC approved an agreement and established a funding framework among MTC, the California High Speed Rail Authority, the JPB, the SFCTA, the SMCTA, VTA, the City of San Jose, the City and County of San Francisco, and the TJPA, for a High Speed Rail Early Investment Strategy that includes electrification. Electrification is expected to be completed by 2020.

Assessment

Operating

A summary of the operating financial capacity assessment is provided in the table below. Operational needs are growing at an average rate of 2.8% over the years contained in the TIP. Projected revenues are expected to increase by approximately 1.7% annually over the same time



period. Based on these figures, Caltrain anticipates a cumulative operating surplus of \$1 million over the period of the TIP.

TIP Fiscal Capacity Analysis –Transit Operations Caltrain/Peninsula Corridor JPB (1,000s, YOE\$)

| CATEGORIES | Year 1 | Year 2 | Year 3 | Year 4 | 4-YEAR |
|----------------------------|-----------|-----------|-----------|-----------|-----------|
| CATEGORIES | FY 16-17 | FY 17-18 | FY 18-19 | FY 19-20 | TOTAL |
| Costs | | | | | |
| Existing System | 146,910 | 152,894 | 158,237 | 163,777 | 621,819 |
| Planned Committed Projects | 0 | 0 | 0 | 0 | 0 |
| Total Operational Needs | \$146,910 | \$152,894 | \$158,237 | \$163,777 | \$621,819 |

| Revenue | | | | | |
|-----------------------------|-----------|-----------|-----------|-----------|-----------|
| Fares | 92,458 | 95,269 | 111,917 | 115,463 | 415,107 |
| Non-Fare Revenue | 45,209 | 46,418 | 47,803 | 34,532 | 173,961 |
| County Sales Tax | 0 | 0 | 0 | 0 | 0 |
| Bridge Tolls | 0 | 0 | 0 | 0 | 0 |
| TDA | 0 | 0 | 0 | 0 | 0 |
| AB 1107 | 0 | 0 | 0 | 0 | 0 |
| STA | 6,036 | 6,573 | 6,088 | 4,287 | 22,985 |
| Cap and Trade (LCTOP) | 1,784 | 1,784 | 1,784 | 1,784 | 7,135 |
| Federal Transit Grants | 899 | 916 | 933 | 952 | 3,700 |
| Prior Year Savings/Reserves | 526 | | | | |
| Total Revenue | \$146,911 | \$150,960 | \$168,524 | \$157,019 | \$622,888 |

| Balance available for | | | | | |
|----------------------------|-----|-----------|----------|-----------|---------|
| Carryover, Transit Capital | | | | | |
| Investment, Additional | \$0 | (\$1,934) | \$10,287 | (\$6,758) | \$1,069 |
| Service, or Local Match | | | | | |
| Needs | | | | | |

Capital

Caltrain's projected core capital maintenance needs for the period covered by the TIP is provided in the table below. It is projected that there is sufficient funding available through the Federal program, in combination with local and state sources, to maintain the system in its current state of repair.



TIP Financial Capacity Assessment -- Transit Capital Needs Caltrain/Peninsula Corridor JPB

(1,000s, YOE\$)

| Operator | Category | FY 2016 | 5-17 | FY 20 | 17-18 | FY 201 | 8-19 | FY 2019 | -20 |
|----------|----------|---------|---------|-------|--------|--------|--------|---------|---------|
| | Guideway | | | | | | | | |
| Caltrain | Elements | \$ | 117,341 | \$ | 19,887 | \$ | 19,768 | \$ | 17,073 |
| | Vehicles | \$ | 84,467 | \$ | 53,755 | \$ | 47,632 | \$ | 208,652 |
| Caltrain | | | | | | | | | |
| Total | | \$ | 201,809 | \$ | 73,642 | \$ | 67,400 | \$ | 225,725 |

Golden Gate Bridge Highway and Transit District (GGBHTD)

Operator Background & Budget

The Golden Gate Bridge, Highway and Transportation District (GGBHTD) is a special district of the State of California that operates and maintains the Golden Gate Bridge and provides transit service between and within Marin, Sonoma and San Francisco Counties. GGBHTD operates two primary transit services: Golden Gate Transit and Golden Gate Ferry. Currently, their fleet of transit vehicles consists of seven ferry boats and 176 buses. Golden Gate Transit bus services include regional and local routes; regional routes are controlled and operated by GGBHTD, and local routes are operated by GGBHTD under contract with Marin Transit. GGBHTD sets fare policy and service levels for regional service, and Marin Transit sets fare policy and determines service levels for all service that begins and ends within Marin County.

Golden Gate Transit has sufficient revenues to meet operating needs within the four years included in the 2017 TIP. Operating costs are projected to grow at approximately 2% annually, and fares are projected to increase by 4% annually over the same time period. Golden Gate Transit continues to receive toll-revenue subsidies in order to meet operating expenses. Historically, approximately 40% of the annual cost of operating Golden Gate Transit was subsidized by tolls collected on the Golden Gate Bridge.

GGBHTD has developed three strategic plans aimed at ensuring the near- and long-term sustainability of each operating division. The Strategic Vision for Golden Gate Transit Regional Bus Service was developed in late 2013 and includes a plan for more effectively using available resources, expanding service where warranted, restructuring or eliminating inefficient service, and retaining and attracting new riders in both existing and emerging travel markets.

Assessment

Operating

A summary of the operating financial capacity assessment for Golden Gate is provided in the table below. Golden Gate anticipates balanced budget for each year included in the 2017 TIP.



2017 TIP S2 - 15 June 17, 2016

TIP Fiscal Capacity Analysis –Transit Operations GGBHTD (1,000s, YOE\$)

| CATEGORIES | Year 1 | Year 2 | Year 3 | Year 4 | 4-YEAR | |
|-------------------------------|-----------|-----------|-----------|-----------|-----------|--|
| CATEGORIES | FY 16-17 | FY 17-18 | FY 18-19 | FY 19-20 | TOTAL | |
| Costs | | | | | | |
| Existing System | 115,087 | 118,050 | 121,092 | 124,216 | 478,444 | |
| Planned Committed Projects | 4,735 | 4,839 | 4,946 | 5,054 | 19,574 | |
| Total Operational Needs | \$119,822 | \$122,889 | \$126,037 | \$129,270 | \$498,018 | |
| | | | | | | |
| Revenue | | | | | | |
| Fares | 38,534 | 40,460 | 42,483 | 44,608 | 166,085 | |
| Non-Fare Revenue | 14,909 | 15,288 | 15,678 | 16,077 | 61,952 | |
| County Sales Tax | 0 | 0 | 0 | 0 | 0 | |
| D. C. L | 20 455 | 27 667 | 27 425 | 26 546 | 440 500 | |

| | | _ | _ | | _ |
|------------------------|-----------|-----------|-----------|-----------|-----------|
| County Sales Tax | 0 | 0 | 0 | 0 | 0 |
| Bridge Tolls | 38,155 | 37,667 | 37,135 | 36,546 | 149,502 |
| TDA | 18,642 | 19,130 | 19,633 | 20,150 | 77,555 |
| AB 1107 | 0 | 0 | 0 | 0 | 0 |
| STA | 7,239 | 7,974 | 8,718 | 9,472 | 33,403 |
| Cap and Trade (LCTOP) | 1,183 | 1,183 | 1,183 | 1,183 | 4,733 |
| Federal Transit Grants | 1,159 | 1,186 | 1,208 | 1,234 | 4,788 |
| Total Revenue | \$119,822 | \$122,889 | \$126,037 | \$129,270 | \$498,018 |
| | | | | | |
| 5 1 11 6 | | | | | |

| Balance available for | | | | | |
|----------------------------|-----|-----|-----|-----|-----|
| Carryover, Transit Capital | | | | | |
| Investment, Additional | \$0 | \$0 | \$0 | \$0 | \$0 |
| Service, or Local Match | | | | | |
| Needs | | | | | |

Capital

Beyond vehicle replacement, Bus Division capital projects include rehabilitation, refurbishment, and replacement of facilities, equipment, and technologies. The Ferry Division has programmed capital projects including refurbishment of vessels, planned replacement of propulsion systems, berth and channel dredging, security system upgrades and enhancements, and the continuation of the Gangways and Piers project. The Gangways and Piers project includes the replacement of floats and ramps and is intended to rehabilitate the ferry terminals to ensure customer (and maintenance) accessibility. Golden Gate's projected core capital maintenance needs for the period covered by the TIP is provided in the table below. It is projected that there is sufficient

funding available through the Federal program, in combination with local and state sources, to maintain the system in its current state of repair.

TIP Financial Capacity Assessment -- Transit Capital Needs GGBHTD (1,000s, YOE\$)

| Operator | Category | FY 201 | 6-17 | FY 20 | 17-18 | FY 202 | L8-19 | FY 20 | 19-20 |
|----------|----------|--------|--------|-------|--------|--------|-------|-------|-------|
| | Guideway | | | | | | | | |
| GGBHTD | Elements | \$ | 8,185 | \$ | 304 | \$ | 304 | \$ | 304 |
| | Vehicles | \$ | 21,073 | \$ | 50,565 | \$ | 1,702 | \$ | 2,272 |
| GGBHTD | | | | | | | | | |
| Total | | \$ | 21,073 | \$ | 50,565 | \$ | 1,702 | \$ | 2,272 |

San Francisco Municipal Transit Agency (SFMTA)

Operator Background & Budget

San Francisco Municipal Transportation Agency (SFMTA) operates 77 transit lines over an approximately 47-square-mile service area. The SFMTA currently runs transit service 24 hours a day, seven days a week, providing over 700,000 transit trips each weekday on its fleet of cable cars, streetcars, motor coaches, trolley coaches, and light rail vehicles, and carried an estimated 234 million passengers in FY 2015. SFMTA carries approximately 44% of the total passenger transit trips within the region.

SFMTA's Muni Forward operations plan has as its objectives to improve customer service, communications, and transit performance on its fixed route service. In January 2015, SFMTA's Board of Directors approved a three percent increase in transit service in FY 2015 and a seven percent increase in FY 2016. An additional two percent service increase is proposed for FY 2017 or FY 2018. This significant increase in service results in an operations budget that is expected to top \$1 billion annually, over the 2017 TIP period.

To support operations the City of San Francisco contributes close to \$500 million of general fund, parking, and development fee revenues. Farebox revenues provide for approximately 20% of SFMTA's annual operating budget. San Francisco is also contemplating an initiative for the November 2016 ballot that could raise over \$7 billion over the course of the measure. A significant portion of the revenue generated from the measure would be used for transit operating and capital needs.

Assessment

Operating

SFMTA projects sufficient revenues to cover operating expenses over each year of the 2017 TIP period. Approximately \$82 million in revenue is projected to be made available for capital expenditures. A summary of the operating financial capacity assessment is provided in the table below.

Year 1

TIP Fiscal Capacity Analysis –Transit Operations & Maintenance San Francisco MTA (1,000s, YOE\$)

Year 2

Year 3

Year 4

4-YEAR

| CATEGORIES FY 16-1 Costs Existing System Planned Committed Projects Total Operational Needs Revenue Fares 206, Non-Fare | | FY 17-18 1,009,537 | FY 18-19 1,033,204 | FY 19-20 1,057,445 | TOTAL 4,106,616 |
|---|-----|--------------------|-----------------------|-----------------------|--------------------|
| Existing System Planned Committed Projects Total Operational Needs Revenue Fares 206, | | | 1,033,204 | 1,057,445 | 4,106,616 |
| System Planned Committed Projects Total Operational Needs Revenue Fares 206, | | | 1,033,204 | 1,057,445 | 4,106,616 |
| Planned Committed Projects Total Operational Needs Revenue Fares 206, | | | 1,033,204 | 1,037,443 | +,100,010 |
| Committed Projects Total Operational \$1,006, Needs Revenue Fares 206, Non-Fare | 0 | a | | | |
| Projects Total Operational \$1,006, Needs Revenue Fares 206, Non-Fare | 0 | a | | | |
| Total Operational \$1,006, Needs Revenue Fares 206, Non-Fare | | | 0 | 0 | 0 |
| Operational \$1,006, Needs Revenue Fares 206, Non-Fare | | | | | |
| Revenue Fares 206, | | | | | |
| Revenue Fares 206, | 430 | \$1,009,537 | \$1,033,204 | \$1,057,445 | \$4,106,616 |
| Fares 206, | | | | | |
| Fares 206, | | | | | |
| Non-Fare | | | | | |
| Non-Fare | 696 | 212,380 | 218,221 | 224,222 | 861,519 |
| 6/10 | 613 | 653,297 | 668,395 | 683,854 | 2,646,159 |
| Revenue | 013 | 055,297 | 000,393 | 065,654 | 2,040,139 |
| County Sales | 440 | 8,603 | 8,769 | 8,938 | 34,749 |
| Tax Pridge Tells | 600 | 2 600 | 2 600 | 2 600 | 10 750 |
| | 688 | 2,688 | 2,688 | 2,688 | 10,750 |
| | 250 | 52,355 | 54,549 | 56,835 | 213,989 |
| | 773 | 40,791 | 41,836 | 42,907 | 165,307 |
| STA 40, | 875 | 45,022 | 49,223 | 53,480 | 188,599 |
| Cap and Trade (LCTOP) | 213 | 13,213 | 13,213 | 13,213 | 52,854 |
| Federal Transit Grants 3, | | 3,972 | 4,044 | 4,134 | 16,034 |
| Total Revenue \$1,006, | 883 | | | | |

| Needs |
|-------|
|-------|

Capital

SFMTA's capital program in the 2017 TIP is focused on strategic expansions of its light rail service and bus rapid transit routes as well as capital asset rehabilitation and replacement project. SFMTA's projected core capital maintenance needs for the period covered by the TIP is provided in the table below. It is projected that there is sufficient funding available through the Federal program, in combination with local and state sources, to maintain the system in its current state of repair.

TIP Financial Capacity Assessment -- Transit Capital Needs San Francisco MTA

(1,000s, YOE\$)

| Operator | Category | FY 2016 | FY 2016-17 | | FY 2017-18 | | FY 2018-19 | | FY 2019-20 | |
|----------|----------|---------|------------|----|------------|----|------------|----|------------|--|
| | Guideway | | | | | | | | | |
| SFMTA | Elements | \$ | 34,026 | \$ | 34,026 | \$ | 34,026 | \$ | 34,026 | |
| | Vehicles | \$ | 133,266 | \$ | 152,036 | \$ | 387,107 | \$ | 32,935 | |
| SFMTA | | | | | | | | | | |
| Total | | \$ | 167,292 | \$ | 186,062 | \$ | 421,133 | \$ | 66,961 | |

San Mateo County Transit District (SamTrans)

Operator Background & Budget

SamTrans operates fixed-route bus service and contracts with MV Transit for operation of some routes. SamTrans has a total fleet of 305 buses, providing more than 13.5 million annual trips in San Mateo County in FY2015. SamTrans also owns a fleet of 90 demand-response vehicles that provide SamTrans' ADA-compliant paratransit service.

SamTrans is one of the three members of the JPB and additionally is the managing agency for Caltrain. The other two member agencies are the City and County of San Francisco and the Santa Clara Valley Transportation Authority. SamTrans is also responsible for the operation of Caltrain and the three agencies together are responsible for funding its operations.

Since 2003, SamTrans has committed to fund a portion of the capital and operating costs associated with the extension of BART service into San Mateo County.

As seen in the table below, SamTrans' budget is balanced in the four years covered by the TIP; however, the agency has acknowledged a structural deficit that could impact service in the future should revenue sources dip as a result of an economy, or should costs grow in excess of the 2% assumed in their financial forecast. Samtrans' 2015-19 Strategic Plan – provides a blueprint for the District that shapes the agency's direction for the next five years. The Strategic Plan includes initiatives to implement cost saving and service improvements.. Stated goals of the Plan include the investment of resources where they will have the maximum benefit to customers and to increase efficiency and effectiveness of SamTrans service.

Assessment

Operating

SamTrans projects a balanced budget over each year of the 2017 TIP period. A summary of the operating financial capacity assessment is provided in the table below. The local matching funds from non-federal or state sources that are required for projects listed in the 2017 TIP have been accounted for within SamTrans' operating costs.

TIP Fiscal Capacity Analysis –Transit Operations SamTrans (1,000s, YOE\$)

| CATEGORIES | Year 1 | Year 2 | Year 3 | Year 4 | 4-YEAR |
|--|-----------------|-----------|-----------------|-----------|-----------|
| CATEGORIES | FY 16-17 | FY 17-18 | FY 18-19 | FY 19-20 | TOTAL |
| Costs | | | | | |
| Existing System | 156,294 | 161,195 | 166,278 | 169,301 | 653,068 |
| Planned Committed Projects | 0 | 0 | 0 | 0 | 0 |
| Total Operational Needs | \$156,294 | \$161,195 | \$166,278 | \$169,301 | \$653,068 |
| Revenue | | | | | |
| | 20 000 | 21,596 | 22 445 | 24,914 | 90,943 |
| Fares Non-Fare Revenue | 20,988 7,526 | 7,601 | 23,445 7,677 | 7,754 | 30,558 |
| | 83,000 | 85,075 | 87,202 | 89,382 | 344,659 |
| County Sales Tax | 306 | 306 | 306 | 306 | - |
| Bridge Tolls | | | | | 1,224 |
| TDA | 39,411 | 40,526 | 41,673 | 42,852 | 164,462 |
| AB 1107 | | | _ | | 10.252 |
| STA | 4,066 | 4,560 | 5,060 | 5,567 | 19,253 |
| Cap & Trade (LCTOP) | 1,300 | 1,300 | 1,300 | 1,300 | 5,200 |
| Federal Transit Grants | 1,032 | 1,056 | 1,075 | 1,099 | 4,263 |
| Total Revenue | \$157,629 | \$162,020 | \$167,738 | \$173,174 | \$660,561 |
| Balance available for | | | | | |
| Carryover, Transit Capital Investment, Additional Service, or Local Match Needs | \$1,334 | \$825 | \$1,461 | \$3,873 | \$7,493 |

Capital

Funding for SamTrans' bus and ADA-related capital replacement projects is from federal sources included in the TIP. The balance of SamTrans' capital program (for matching funds and for locally funded projects) is available from county sales-tax generations and reserves. SamTrans' projected core capital maintenance needs for the period covered by the TIP is provided in the table below. It is projected that there is sufficient funding available through the Federal program, in combination with local and state sources, to maintain the system in its current state of repair.

TIP Financial Capacity Assessment -- Transit Capital Needs SamTrans (1,000s, YOE\$)

| Operator | Category | FY 2016-17 | | FY 2017-18 | | FY 2018-19 | | FY 2019 | -20 |
|-----------|----------|------------|--------|------------|--------|------------|-------|---------|-------|
| Sam Trans | Vehicles | \$ | 43,445 | \$ | 10,069 | \$ | 8,676 | \$ | 8,676 |
| Sam Trans | | | | | | | | | |
| Total | | \$ | 43,445 | \$ | 10,069 | \$ | 8,676 | \$ | 8,676 |

Santa Clara Valley Transportation Authority (VTA)

Operator Background & Budget

VTA operates 495 motor bus coaches and 99 light rail vehicles on 80 routes throughout an urbanized area of 326 square miles. 18 core bus routes, including two Bus Rapid Transit routes, form the backbone of the system. 19 local bus routes and 18 Community Bus feed into the rest of the transit system; VTA's shuttle routes connect light rail and Caltrain stations with industrial areas and San José State University. 18 Express bus routes offer weekday commuter service. VTA operates three light-rail transit lines that total 42 miles in length, serving 62 stations. Together, these services served about 44 million passengers in FY2015.

Although VTA bus and light-rail services are accessible to individuals with disabilities, a separate ADA paratransit service provides over 720,000 trips each year for people in the county who cannot use conventional transit.

VTA is a member of the Peninsula Corridor Joint Powers Board. VTA also contracts with the Altamont Commuter Express (ACE) for service. Each provides commuter rail service to Santa Clara County from adjacent counties, and shuttle vans from their stations to destinations within Santa Clara County. VTA belongs to the Highway 17 Express and Dumbarton Express consortium that provide express bus service into Santa Clara County from other adjacent counties.

In 2000, Santa Clara County voters approved Measure A, a thirty-year sales tax to fund transit operations and capital expansion. In 2008 Santa Clara County voters also approved an additional 1/8th cent sales tax to support operation of the BART extension. Another ½ cent county-wide measure is planned for the 2016 ballot. If successful, the initiative could raise over \$11 billion over the course of the measure. A significant portion of the revenue would be devoted to VTA's transit operations and capital needs.

VTA has sufficient revenues to meet operating needs within the four years included in the 2015 TIP. Operating costs are projected to grow at an average of about three percent per year over the four year period. Fare revenues are also projected to grow at about seven percent per year on average.

Assessment

Operating

VTA projects sufficient revenues to cover operating expenses over each year of the 2017 TIP period. Approximately \$141 million in revenues is projected to be made available for capital



expenditures. A summary of the operating financial capacity assessment is provided in the table below.

TIP Fiscal Capacity Analysis –Transit Operations & Maintenance Santa Clara VTA (1,000s, YOE\$)

| CATEGORIES | Year 1 | Year 2 | Year 3 | Year 4 | 4-YEAR |
|-------------------------------|-----------|-----------|-----------|-----------|-------------|
| CATEGORIES | FY 16-17 | FY 17-18 | FY 18-19 | FY 19-20 | TOTAL |
| Costs | | | | | |
| Existing System | 423,647 | 440,027 | 458,295 | 479,012 | 1,800,980 |
| Planned Committed Projects | 0 | 0 | 0 | 0 | 0 |
| Total Operational Needs | \$423,647 | \$440,027 | \$458,295 | \$479,012 | \$1,800,980 |

| Revenue | Revenue | | | | | | | | |
|------------------------|-----------|-----------|-----------|-----------|-------------|--|--|--|--|
| Fares | 41,599 | 50,344 | 52,139 | 56,476 | 200,558 | | | | |
| Non-Fare Revenue | 19,352 | 10,428 | 10,241 | 10,241 | 50,262 | | | | |
| County Sales Tax | 272,103 | 283,063 | 291,527 | 299,711 | 1,146,404 | | | | |
| Bridge Tolls | 0 | 0 | 0 | 0 | 0 | | | | |
| TDA | 105,846 | 109,519 | 113,320 | 117,252 | 445,937 | | | | |
| AB 1107 | 0 | 0 | 0 | 0 | 0 | | | | |
| STA | 14,854 | 16,361 | 17,887 | 19,434 | 68,536 | | | | |
| Transfers | 0 | 0 | 0 | 0 | 0 | | | | |
| Cap and Trade (LCTOP) | 3,983 | 3,983 | 3,983 | 3,983 | 15,931 | | | | |
| Federal Transit Grants | 3,448 | 3,528 | 3,592 | 3,671 | 14,239 | | | | |
| Total Revenue | \$461,185 | \$477,226 | \$492,688 | \$510,769 | \$1,941,868 | | | | |

| Balance available for | | | | | |
|----------------------------|----------|----------|----------|----------|-----------|
| Carryover, Transit Capital | | | | | |
| Investment, Additional | \$37,539 | \$37,199 | \$34,393 | \$31,757 | \$140,887 |
| Service, or Local Match | | | | | |
| Needs | | | | | |

Capital

VTA's projected core capital maintenance needs for the period covered by the TIP is provided in the table below. It is projected that there is sufficient funding available through the Federal program, in combination with local and state sources, to maintain the system in the existing state of repair over the TIP period.



TIP Financial Capacity Assessment -- Transit Capital Needs Santa Clara VTA

(1,000s, YOE\$)

| Operator | Category | FY 20 | FY 2016-17 | | FY 2017-18 | | 018-19 | FY 2019-20 | | |
|-----------|----------|-------|------------|----|------------|----|--------|------------|--------|--|
| | Guideway | | | | | | | | | |
| VTA | Elements | \$ | 8,529 | \$ | 8,529 | \$ | 8,529 | \$ | 8,529 | |
| | Vehicles | \$ | 35,618 | \$ | 198,893 | \$ | 48,360 | \$ | 35,618 | |
| VTA Total | | \$ | 44,147 | \$ | 207,422 | \$ | 56,889 | \$ | 44,147 | |

San Francisco Bay Area Small Operators

Collectively, the San Francisco Bay Area's 17 smaller transit operators account for only eight percent of the total transit operating costs in the region and only about four percent of fixed route transit passengers in the region.

Assessment

Operating

The financial capacity assessment for the seventeen San Francisco Bay Area small operators, combined, is shown in the table below. In total, the small operators have sufficient funds to operate at existing service levels over the period of the 2017 TIP.

2015 TIP Fiscal Capacity Analysis – Transit Operations & Maintenance San Francisco Bay Area Small Operators (1,000s, YOE\$)

| CATEGORIES | Year 1 | Year 2 | Year 3 | Year 4 | 4-YEAR |
|--------------------------------|-----------|-----------|-----------|-----------|-------------|
| CATEGORIES | FY 16-17 | FY 17-18 | FY 18-19 | FY 19-20 | TOTAL |
| Costs | | | | | |
| Existing System | 253,298 | 260,407 | 265,936 | 271,620 | 1,051,262 |
| Planned Committed Projects | 22,878 | 30,750 | 34,147 | 35,461 | 123,237 |
| Total Operational Needs | \$276,177 | \$291,157 | \$300,083 | \$307,081 | \$1,174,499 |

| Revenue | | | | | |
|------------------------|-----------|-----------|-----------|-----------|-------------|
| Fares | 54,464 | 57,000 | 59,607 | 61,210 | 232,282 |
| Non-Fare Revenue | 31,928 | 33,806 | 35,381 | 35,998 | 137,113 |
| County Sales Tax | 66,966 | 69,246 | 70,173 | 71,804 | 278,190 |
| Bridge Tolls | 6,883 | 7,546 | 7,903 | 7,903 | 30,234 |
| TDA | 100,547 | 102,464 | 104,419 | 106,414 | 413,844 |
| AB 1107 | 0 | 0 | 0 | 0 | 0 |
| STA | 13,519 | 14,464 | 16,455 | 19,779 | 64,217 |
| Transfers | 7,014 | 7,168 | 7,326 | 7,487 | 28,995 |
| Cap and Trade (LCTOP) | 1,461 | 1,461 | 1,461 | 1,461 | 5,844 |
| Federal Transit Grants | 5,149 | 5,272 | 5,388 | 5,488 | 21,297 |
| Total Revenue | \$280,917 | \$291,259 | \$300,787 | \$310,057 | \$1,183,020 |

| Balance available for | | | | | |
|----------------------------|---------|-------|-------|---------|---------|
| Carryover, Transit Capital | | | | | |
| Investment, Additional | \$4,741 | \$102 | \$703 | \$2,976 | \$8,521 |
| Service, or Local Match | | | | | |
| Needs | | | | | |

Capital

The capital maintenance needs for the combined San Francisco Bay Area small operators is shown in the table below. It is projected that there is sufficient funding available through the Federal program, in combination with local and state sources, to maintain the system in the existing state of repair over the TIP period.

TIP Financial Capacity Assessment -- Transit Capital Needs San Francisco Bay Area Small Operators (1,000s, YOE\$)

| Operator | Category | FY 2016-17 | | FY 2017-18 | | FY 2018-19 | | FY 2019-20 | |
|------------------------|-----------|------------|---------|------------|---------|------------|--------|------------|---------|
| | Guideway | | | | | | | | |
| Small Operators | Elements* | \$ | 2,409 | \$ | 2,000 | \$ | 0 | \$ | 0 |
| | Vehicles | \$ | 247,336 | \$ | 136,842 | \$ | 42,974 | \$ | 37,909 |
| Small Operators | | | | | | | | | |
| Total | | \$ | 249,745 | \$ | 138,843 | \$ | 42,975 | \$ | 270,327 |

 $^{^\}star$ Guideway element needs are attributable to the Water Emergency Transportation Authority (WETA)

County Summaries

Alameda County

Overview

Alameda County is the second-largest county in the nine-county Bay Area, with a population of over 1.5 million. Alameda County is at the heart of the Bay Area and transportation is a high priority for its residents. The extensive network of roads, rails, buses, trails and pathways carry roughly a million commute trips daily to, from, within and through the county, supporting economic growth in the Bay Area, California and beyond.

Roads and highways

A significant part of the regional and local transportation system, Alameda County roadways move people and goods within the county and beyond and support multiple transportation modes.

- Currently, six of the Bay Area's top ten most-congested freeway segments are in Alameda County and average freeway delays are growing.
- The congestion in Alameda County is compounded by the large amount of vehicle, rail and freight travel through Alameda County between the origins and destinations of San Joaquin, Contra Costa, Santa Clara, San Francisco and San Mateo counties.
- Implementation of intelligent transportation systems, express lanes, metered lanes and other technology is needed to provide traffic relief.
- The majority of Alameda County's 3,988 road miles are minor arterials and local roads that provide access to housing, jobs, education and transit through multimodal improvements.

Transit

Transit plays a critical role in Alameda County and includes rail, bus, ferry and shuttle service provided by public and private operators.

- Approximately 100 million riders are boarding transit annually in Alameda County.
- Of BART's 46 stations, 22 of them are in Alameda County and approximately 34 percent of all BART boardings originate in Alameda County.

Goods movement

Alameda County serves as a gateway for goods movement to and from the county, Bay Area, Northern California and beyond.

 The Port of Oakland is the fifth largest port in the nation and handles 90 percent of Bay Area trade, by weight.

- Oakland International Airport and two major Class I railroads support international and domestic trade.
- The Bay Area's trucking distribution system is highly concentrated in Alameda County, which has an extensive network of interstate freeways and arterial roads.

Alameda County TIP Projects

The Alameda County projects in the 2017 TIP are targeted to improve the quality and efficiency of the transportation system by addressing the county's diverse transportation needs as identified in the current Regional Transportation Plan, the Alameda Countywide Transportation Plan, Countywide Bicycle and Pedestrian Plan and recent planning efforts resulting in first-time countywide plans for Transit, Multimodal Arterial and Goods Movement.

Highway and major arterial investments are targeted throughout the county to address identified expansion, operational and safety needs. In the more densely populated northern part of the county, various improvements are identified for the I-880 and I-80 corridors, including the I-880 North Safety Improvements and the 7th Street Grade Separations projects. In eastern Alameda County, highway projects include express lane improvements in the I-680 and I-580 corridors and I-580/I-680 interchange improvements. In southern Alameda County, improvements include the Route 262 cross connector between I-680 and I-880.

To increase the use of alternative modes, funding is also directed towards various transit, bicycle and pedestrian and multi-modal improvements on arterials and local roads throughout the county. These projects include Bus Rapid Transit (BRT), and transit- and Priority Development Area (PDA)-supportive projects such as the East Bay Greenway and accessibility improvements at BART stations. Additionally, a large investment in transit rehabilitation and capital is primarily directed towards the Alameda-Contra Costa Transit District (AC Transit) and the Bay Area Rapid Transit District (BART).

The funding for the Alameda County TIP projects comes from a variety of local, regional, state, and federal sources, resulting from local, regional and statewide partnerships to develop strategic funding packages, establish legislation and prioritize transportation investments to advance project delivery. As a result, record-level investments are improving Alameda County's transportation system, including the 2014 Measure BB, which will provide \$8 billion in transportation improvements over the next 30 years.

[Narrative summary provided by the Alameda County Transportation Commission]

aft 2017 TIP \$3 - 2 June 17, 2016

Contra Costa County

Overview

While the Bay Area has more than doubled in population since 1950, Contra Costa County has grown even faster, more than tripling in population between 1950 and 2010. ABAG now estimates that Contra Costa has a population of about 1,038,711 people with about 344,922 jobs. Contra Costa is forecast to add 289,410 residents between 2010 and 2040, a 28 percent increase. Job growth in Contra Costa is expected to be even more substantial, adding 122,470 new jobs, a 36 percent increase.

The Contra Costa Transportation Authority (CCTA) serves as the Congestion Management Agency (CMA) for the county. As the CMA, CCTA prepares a Congestion Management Program and updates it biennially, prepares a recommended list of projects for funding through the State Transportation Improvement Program (STIP), and works with other CMAs and regional and State agencies to address transportation and growth issues in the region and the State. CCTA also manages Measure J, the 2004 half-cent sales tax that succeeded 1988's Measure C, which first established Contra Costa's transportation improvement and growth management program. Measure J, which began on April 1, 2009, extends the sales tax for another 25 years.

THE VISION FOR CONTRA COSTA

As part of the development of its 2016 Countywide Comprehensive Transportation Plan, or CTP, CCTA refined its vision for the future of the transportation system in Contra Costa:

Strive to preserve and enhance the quality of life of local communities by promoting a healthy environment and strong economy to benefit all people and areas of Contra Costa, through (1) a balanced, safe, and efficient transportation network, (2) cooperative planning, and (3) growth management. The transportation network should integrate all modes of transportation to meet the diverse needs of Contra Costa.

To achieve this vision, CCTA has identified five goals and 31 strategies to help carry them out:

- Support the efficient and reliable movement of people and goods using all available travel modes;
- Manage growth to sustain Contra Costa's economy, preserve its environment and support its communities;

- Expand safe, convenient and affordable alternatives to the single-occupant vehicle;
- Maintain the transportation system; and
- Continue to invest wisely to maximize the benefits of available funding.

Achieving the vision and goals will require finding the right balance among the different, and sometimes competing, needs of Contra Costa's residents and businesses, including:

- Improving the regional system of roads, transit, trails and pathways while ensuring that the existing system is well maintained;
- Balancing the needs of through-traffic with the access needs and quality of life of adjoining neighborhoods and business areas;
- Recognizing the differing needs and situations of Contra Costa's subareas while developing a workable approach to countywide and regional initiatives;
- Recognizing that increased highway capacity will in the future come more from operational and technological improvements and not from widening roadways; and
- Supporting and encouraging the use of transit, carpools, bicycling and walking often within limited rights-of-way.

Finding this balance will require cooperation among the jurisdictions of Contra Costa and the support of residents and the business community.

CONTRA COSTA TIP PROJECTS

The projects in the proposed TIP support the goals CCTA has adopted especially the first and third goals:

- Support the efficient and reliable movement of people and goods using all available travel modes
- Expand safe, convenient and affordable alternatives to the single-occupant vehicle

Support efficient and reliable Movement on Highways and Arterial Roads. Probably the highest-profile Contra Costa County project in the TIP focused on enhancing vehicular movement is the I-680/SR4 Interchange Improvement project. The project will reduce congestion and improve operations along SR4 and 680 in the vicinity of the interchange. The 2017 TIP also includes additional improvements to State Route 4, including a new interchange at Balfour Road and a new Integrated Corridor Management Project focusing on operational improvements. In addition, the 2017 TIP includes the HOV lane completion project on southbound I-680 through the SR 24 interchange. When completed, the project will result in a continuous carpool lane from the Benicia-Martinez Bridge to the Alameda County line.

Draft 2017 TIP S3 - 4 June 17, 2016

Numerous arterial and interchange improvement projects are also planned to relieve congestion and improve circulation on city streets. In West County, these projects include improvements to the I-80/San Pablo Dam Road interchange in San Pablo and I-80/Central Avenue in Richmond. In Central County, they include a Kirker Pass Truck Climbing Lane. East County projects include the widening of Brentwood Boulevard in Brentwood and Main Street Realignment in Oakley. In Southwest County, projects include improvements to Bollinger Canyon Road in San Ramon.

Expand safe, convenient and affordable alternatives to the single-occupant vehicle. The TIP includes a large number of projects that support the transit system. The Eastern Contra Costa BART Extension, or eBART, when completed, will provide connecting transit service from Antioch west to the existing Pittsburg/Bay Point BART station. Other improvements include the construction of park-and-ride facilities and transit stations, including work at the Martinez and Hercules Intermodal Stations, Transit Oriented Developments at Walnut Creek and Richmond Transit Village and park-and-ride lots serving the Tri Delta system. The HOV improvements mentioned above will also support this goal.

The 2017 TIP also programs funding for a number of pedestrian and bicycle projects that will close gaps and improve pedestrian and bicyclist safety in Contra Costa. These include projects such as streetscape improvements near the BART stations in El Cerrito and Concord, the Detroit Avenue Bicycle and Pedestrian Improvements in Concord, the Moraga Way Pedestrian Pathway in Orinda, Transit Station Access Improvements for the new eBART station in Pittsburg, Transit Village streetscape improvements along Nevin Avenue in Richmond, and bicycle/pedestrian improvements on Golf Club Road in Pleasant Hill and San Pablo Avenue in San Pablo.

[Narrative summary provided by the Contra Costa Transportation Authority]

Draft 2017 TIP S3 - 5 June 17, 2016

This page intentionally left blank

Marin County

Marin County TIP Projects

Although Marin is usually thought of as a suburban residential and recreational area, ranching and dairy farming are major features of the rural areas of West Marin. Industry in the county includes movie and video production, computer software, communications equipment, bioengineering, financial services, printing, and the manufacture of plastic products, ceramics, candles, and cheese.

Marin County is linked to San Francisco by the Golden Gate Bridge and to the East Bay by the Richmond-San Rafael Bridge. It is bordered on the north and northeast by Sonoma County and on the west by the Pacific Ocean. Marin is the slowest growing county in the region in terms of population. Marin currently has approximately 260,000 residents. Marin residents prefer to retain the county's small town atmosphere and have established strong policies against development outside the urban corridor. Over 90 percent of the growth anticipated in Marin County will occur within the urban corridor, along Highway 101.

To address Marin County's most immediate transportation needs, residents, elected officials and planners agreed, after extensive public meetings, that local funding was indispensable. As a result, Measure A, a ½ cent transportation sales tax, was approved on November 2, 2004, generating approximately \$25 million annually for 20 years. Marin residents also voted to pass Measure B on November 2, 2010 to increase the annual vehicle registration fee by \$10 to help fund transportation improvements, generating approximately \$2.2 million annually. In addition to the sales tax and vehicle registration fee measures, Marin County has aggressively tapped into other regional, state, and federal funds to achieve the county's transportation goals.

Local matching funds will also help Marin County develop and implement plans to provide a variety of quality multi-modal transportation options for Marin residents, including improved bicycle and pedestrian access, senior mobility, and enhanced transit services.

Other notable projects of regional significance in Marin County include:

Marin Sonoma Narrows (MSN) – The overall project scope includes upgrading US-101 from expressway to freeway, extending approximately 16 miles of high occupancy vehicle (HOV) lanes from SR-37 in Novato, Marin County to north of Corona Road Overcrossing in Petaluma, Sonoma County; constructing new interchanges, frontage roads and pedestrian/bicycle facilities; and installing traffic

operation system (TOS) improvements such as traffic monitoring stations and ramp metering on mainline and ramps. The environmental document for this project was approved in October 2009. Construction of the first contract of Phase 1 started in July 2011 and was completed in November 2012. The Construction of three additional contracts began in fall 2012. Two of these three contracts were completed in November 2013 and December 2014, respectively. The remaining construction contract (MSN B1 Phase 1) that started in 2012 is substantially complete and is being prepared for close-out. The completion of these construction contracts will extend northbound HOV lane on US-101 from SR 37 to 1.4 miles south of Redwood Landfill Interchange, extend southbound HOV lane to Rowland Boulevard on-ramp, provide full service interchange at Redwood landfill and extend Redwood frontage road to Olampali State Park as well as provides Class I bike path through Olampali State Park. The MSN B3 (Hwy 101 San Antonio Bridge Replacement) and L1A (Mitigation and Soundwall) contracts have recently begun construction in spring 2016. The MSN B6 project (San Antonio Road Bridge), with Marin County as the project sponsor and administered by the Transportation Authority of Marin (TAM), entered the environmental revalidation and preliminary design phase in December 2014. No other future MSN contracts are anticipated to be initiated until future funds are identified.

- Central Marin Ferry Connection (CMFC) Multi-use Pathway Project Located in the City of Larkspur, this recently completed project provides a new Class 1 facility following the County's North-South Greenway, which is generally located within the Sonoma Marin Area Rail Transit (SMART) District's right-of-way. The project intends to further promote non-motorized commute alternatives and enhance recreational travel while providing safe, direct and convenient pedestrian/bicycle access between local transit facilities, schools, business centers and residential communities. The path directly connects the recently completed Cal Park Hill Multi-Use Pathway with an existing east/west multi-use path along Sir Francis Drake Boulevard.
- North/South Greenway Gap Closure Project (CMFC Phase II) This project is the second phase of an overall effort to close a gap in the non-motorized transportation network crossing multiple jurisdictional boundaries in central Marin. The proposed multi-use path will connect the existing paths at the intersection of Old Redwood Highway and Wornum Drive with the recently-opened bridge crossing Sir Francis Drake that leads to the Cal Park Hill multi-use path. The path alignment will be studied during the preliminary engineering and environmental documentation phase.

Draft 2017 TIP S3 - 8 June 17, 2016

- Sonoma-Marin Area Rail Transit (SMART) Rail and Pathway Project In 2008, voters in Marin and Sonoma Counties passed Measure Q to collect a one-quarter percent sales tax for the construction and operation of the SMART District commuter rail and non-motorized pathway project in both counties. Construction began on Phase 1 of the project in 2012 and the start of revenue rail service is scheduled to begin in FY 2017. As of December 2013, the scope of the SMART Phase 1 project extends 43-miles from Downtown San Rafael Station north to the Sonoma County Airport Station, with eleven segments of the pathway within those boundaries. Elements of the project include civil track reconstruction, bridges, crossings, signals and positive train control systems, maintenance facilities, stations, pathway segments, and rail car construction. A subsequent extension was funded from Downtown San Rafael to Larkspur Ferry Terminal. Revenue service for this extension is scheduled to begin in FY 2018.
- Richmond-San Rafael Bridge Improvements The Bay Area Toll Authority (BATA) is working diligently on a \$74 million project to improve access to Eastbound 580 across the Richmond-San Rafael Bridge. Additionally, the project will add a multi-use path to the upper deck providing bicycle and pedestrian access between Marin and Contra Cost Counties. As a part of this portion of the work, the Main Street on-ramp will be reconfigured in Marin and a retaining wall will be reconstructed in Richmond. The upper deck multi-use path will feature a 10-foot wide barrier-separated path from Main Street to Marine Street along the north part of I-580. The path will provide access to an additional path to be constructed to Point Molate. Improvements will be made along Francisco Boulevard East in Marin and along Sir Francis Drake on-ramp to I-580 to better access the path. The current BATA schedule shows advertisement in summer of 2016 and project completion in Summer/Fall of 2017.

[Narrative summary provided by the Transportation Authority of Marin]

Draft 2017 TIP S3 - 9 June 17, 2016

This page intentionally left blank

Napa County

Napa County TIP Projects

At approximately 137,000 residents Napa County has the smallest population in the Bay Area. It is primarily an agricultural county, world renowned for the quality of its vineyards and the wines produced from this region.

With its wineries, world-class restaurants, and restful scenery, this bucolic county lures three million visitors each year. Napa County voters and policy makers have embraced and adopted Smart Growth and agricultural preservation policies, including the first formal agricultural preserve in the country, which has protected the rural character of Napa County. The county's voters also approved a transportation sales tax in 2012 to rehabilitate local streets and roads, which takes effect in 2018.

The three million tourists that visit each year, combined with commute and local traffic, places great strain on the transportation network. Traffic congestion on main arterials such as SR-29 and Silverado Trail has become a critical issue for workers, residents, and the economic vitality of the region. The Vine transit service is provided to all of the cities (including extensive service in the City of Napa), connecting service to Sonoma County, Solano County, the BayLink Ferry in Vallejo, and to the El Cerrito Del Norte BART station in Contra Costa County. A new multimodal transit center in Napa, the Soscol Gateway Transit Center, opened in 2012 and route coverage and hours of service were updated to improve the transit system. Although the transit service has been increasingly successful, congestion relief and safety improvements are still needed in several locations. An extensive bicycle network has been planned, but is presently incomplete due to insufficient funds. A major north/south Class I facility, the Napa Valley Vine Trail, is being pursued by a broad coalition of citizens, local organizations and government agencies. A countywide pedestrian plan will be completed in the summer of 2016 and will develop a priority list of pedestrian projects throughout the county that will improve pedestrian access to schools and businesses.

The projects in the TIP address the areas of concern mentioned above. Additional connections adjacent to SR-29 along Devlin Road between the County of Napa and the City of American Canyon are also underway. The Devlin Road and Eucalyptus Drive extensions will provide congestion relief and better circulation along the SR-29 corridor. The roadway network will have new pavement at certain segments, safety improvements in key locations, capacity increasing projects, and a number of enhancements to meet Complete Street requirements. Improvements to the Napa County highway system

include interchange improvements at SR-29 and Petrified Forest Road as well as SR-29 and Grayson Avenue. The California Roundabout Project serves as the gateway to the City of Napa's Priority Development Area and will improve circulation and level of service in the vicinity. The Roundabouts will be constructed at the intersections of First Street and California Boulevard, Second Street and California Boulevard, and at the northbound off-ramp of SR-29 at First Street. The City of Napa is further planning improvements to the five-way intersection of Silverado Trail (SR-121), Third Street, Coombsville Road, and East Avenue.

The projects in the TIP will improve the safety, access, and mobility of the multimodal transportation system in the Napa communities.

[Narrative summary provided by the Napa Valley Transportation Authority]

S3 - 12

City and County of San Francisco

San Francisco TIP Projects

The 2017 TIP provides funding for a variety of projects in San Francisco over the next four years which will improve safety and mobility for its residents, workers, and visitors; improve air quality; reduce greenhouse gas emissions; and provide necessary infrastructure for anticipated housing and job growth.

Major transit projects in the TIP include the electrification of Caltrain and construction of a new Transbay Transit Center (TTC) that will serve as the San Francisco Bay Area northern terminus of the proposed California High Speed Rail. Caltrain has completed the procurement process for the design-build electrification and vehicle manufacture contracts and anticipates awarding both contracts by July 2016. The TTC entails construction of the new Transbay Terminal (to be completed in 2017), the development of a blended high-speed rail system, coordinating high speed rail construction and operations with existing passenger rail services (e.g., Caltrain in the San Francisco Peninsula corridor), as well as pedestrian and bicycle improvements associated with the TTC. For the Central Subway Project, which will extend the Third Street Light Rail service to connect neighborhoods from the Visitacion Valley, Bayview Hunters Point, South of Market (SOMA), Financial District, to Chinatown, the San Francisco Municipal Transportation Agency (SFMTA) is proceeding with construction work at the stations upon completion of the running tunnels and anticipates starting the revenue service in 2019.

The San Francisco County Transportation Authority (Transportation Authority), working in close coordination with the SFMTA, received certification for its final environmental document in 2013 for the Van Ness Avenue Bus Rapid Transit (BRT) project and is currently about to enter construction. The Transportation Authority, in partnership with the SFMTA, is preparing the Final EIS/EIR for the Geary Boulevard BRT project, scheduled to be released in Fall 2016. The proposed BRT projects would provide high-quality rapid transit service that would reduce travel time, increase reliability, and improve passenger comfort. Anticipated elements of San Francisco's BRT network include dedicated bus lanes, transit signal priority, all-door boarding and proof of payment, reduced stop spacing, real-time bus arrival information to riders, high quality bus stations, and pedestrian/streetscape improvements and amenities to improve access for pedestrians and bicyclists to the transit stations.

The TIP also includes funding for the annual availability payments for the Presidio Parkway Project, which has been constructed under an innovative public-private partnership. The project has successfully replaced the structurally deficient Doyle Drive, the southern access to the Golden Gate Bridge on US 101 connecting San Francisco to Marin and the North Bay, with a safer, more context-sensitive, and more accessible Parkway. The Project has reached its substantial completion in 2015 and will complete the remaining construction work by the end of 2016.

Another major capital project in the TIP is the Yerba Buena Island (YBI) I-80 Interchange Improvement Project, including 1) east side ramps reconstruction to improve traffic safety and operations, and 2) west-side bridges retrofit to meet seismic safety standards. This project is independent of, but closely coordinated with the Bay Bridge and Treasure Island Redevelopment projects. Construction of new east side ramps started in January 2014 and is scheduled to be complete by September 2016. The west-side bridges retrofit project is in the preliminary engineering phase with final design and right-of-way certification efforts underway and expected to be complete by late 2017, with a construction start anticipated by early 2018.

San Francisco has continued its efforts to improve transportation demand management (TDM) activities in order to improve air quality and reduce greenhouse gas emissions. Notably, the Transportation Authority, officially designated as the Treasure Island Mobility Management Agency in 2014, is currently undertaking the Treasure Island Mobility Management Study to recommend pricing program policies as part of the efforts to redevelop the Island to a sustainable urban neighborhood, aiming for adoption of toll policies in 2016 and a program launch in 2019.

Linked to ongoing development efforts, the TIP includes significant new transportation infrastructure to support planned growth in the southeast sector of the city, particularly SOMA, Mission Bay, Bayview/Hunters Point, Candlestick Point, and the San Francisco/San Mateo county line, as well as the Park Merced development in the western sector.

Many smaller projects in the TIP would be implemented in various locations throughout the city to preserve and enhance the basic transportation infrastructure to benefit all users, including signal timing and management projects, street resurfacing projects, curb ramps, and numerous traffic calming projects. In addition, the 2017 TIP provides funding for projects that promote safety and connectivity for pedestrians, bicyclists, and transit riders, such as major streetscape projects and Vision Zero projects with a safety focus to reduce traffic deaths in San Francisco by 2024.

Draft 2017 TIP \$3 - 14 June 17, 2016

The SFMTA's Transit Effectiveness Project (TEP), the first comprehensive review of Muni in a generation to improve transit reliability, travel time, and customer experience, launched the Muni Forward program in 2014 to implement route changes and service improvements to reallocate limited resources where most needed and anticipates completing the first round of identified improvements by 2020.

The TIP also includes a number of transit improvement projects in addition to the major transit infrastructure and operational investments mentioned above. For instance, it shows significant funds for the ongoing replacement of the SFMTA vehicle fleet, which serves approximately 700,000 daily passengers, more than any other Bay Area transit system. The SFMTA's vehicle acquisition and rehabilitation program, overhead line and rail replacement program, and facilities improvement program will help provide better, more reliable service to its passengers. The TIP also includes similar critical rehabilitation and upgrade projects for regional transit operators that serve San Francisco, including the Bay Area Rapid Transit District (BART) and Caltrain.

The County looks forward to working with our project partners to bring these and other projects to fruition to improve the quality of life in our city and the Bay Area.

[Narrative summary provided by the San Francisco County Transportation Authority]

S3 - 15

This page intentionally left blank

San Mateo County

San Mateo County TIP Projects

Based on California Department of Finance Projections 2014, by year 2040, San Mateo County's population will be 874,626. About one quarter of the county's 286,720 acres is urban, and the remaining three-quarters are primarily rangeland or forest. The urbanized area is concentrated in the vicinity of US Highway 101 and the Caltrain corridor. The primary routes to the agricultural and open space coastal areas are State Route 92 (SR 92) from San Mateo and State Route 1 (SR 1) from Pacifica. In 2014, about 79 percent of commuters drove to work and about 10 percent took transit.

Emphasized transportation projects within San Mateo County include the following:

Roadway Projects

- US 101 and Interstate 280 corridors The major north-south artery in San Mateo is the US Highway 101 (Bayshore Freeway). San Mateo County has the vision to extend the existing managed lanes on the US 101 corridor. Various interchange improvements are also under consideration. County share of the State Transportation Improvement Program (STIP) are programmed for improving the US 101/Willow Road interchange and the US 101/ SR 92 interchange. Due to the limitation for expansion, most improvements in these corridors will be for improved operations and management of the existing system. Ramp metering has been completed along the entire US 101 within the county. Ramp metering along the portion of Interstate 280 north of I-380 has been completed.
- **SR 92 corridor** Projects focusing on the Route 92 corridor include operational improvements at the Route 92/ Route 82 (El Camino Real) interchange, and operational improvements for the US 101/ Route 92 interchange where conditions are extremely congested.
- **SR 1 corridor** Highway 1 projects include operational improvements between Fassler Avenue and Westport Drive in Pacifica, and various safety improvements in Half Moon Bay and the unincorporated areas.

Transit

• Caltrain State of Good Repair Program — The Caltrain SOGR program includes a number of projects with the shared goal of maintaining efficient and reliable railroad operations. These include replacing and rehabilitating track and related civil structures, as well as signal and communication equipment that have

- reached the end of their useful lives. The SOGR program also includes station rehabilitation and improvements, ongoing rehabilitation of existing Caltrain rolling stock, and periodic assessment of the entire route to ensure the rail system is maintained in a state of good repair and is kept in good working order.
- Caltrain South and North Terminal Enhancement Projects Caltrain is developing several projects that will enhance the capacity and operational efficiency of the railroad's terminals in San Francisco and San Jose. This includes planning and conceptual design work for a project to modernize and improve the Caltrain station and terminal at 4th and King. Caltrain also has developed a series of projects at the southern terminus to accommodate future service capacity for Caltrain operations, as well as other tenant operators, including Altamont Commuter Express, Amtrak Capitol Corridor, and Union Pacific Railroad.
- Caltrain Modernization The Caltrain Modernization Program, scheduled to be operational by 2020, will electrify and upgrade the performance, operating efficiency, capacity, safety and reliability of Caltrain's commuter rail service. In the future, the infrastructure developed as part of the Caltrain Modernization Program will also accommodate California's statewide high-speed rail service. Caltrain and high-speed rail will primarily share Caltrain's existing tracks, operating on a blended system.

The Caltrain Modernization Program includes the electrification of the existing Caltrain corridor between San Francisco and San Jose; the installation of a Communications Based Overlay Signal System Positive Train Control (CBOSS PTC), which is an advanced signal system that includes federally-mandated safety improvements; and the replacement of Caltrain's diesel trains with high-performance electric trains called Electric Multiple Units (EMUs).

The \$2.13 billion program is funded through a nine-party agreement that leverages local, regional and federal funding to match \$705 million in voterapproved high-speed rail bond revenues.

CBOSS PTC – CBOSS PTC is an advanced signal system that will equip the Caltrain corridor with federally-mandated safety technology by 2016 and will increase system capacity to help accommodate future increases in ridership demand. This project will enhance safety, increase system capacity, and improve highway grade crossing gate downtime. The project will enhance overall safety by eliminating the risk of train-to-train collisions, reducing the risk of potential derailments and providing additional safety for railroad workers on the tracks. With improved grade crossing functions, travelers crossing the tracks will benefit from reduced gate downtime and improved local traffic circulation. Finally, CBOSS PTC

Draft 2017 TIP S3 - 18 June 17, 2016

- will increase operating performance resulting in more frequent and more dependable passenger service
- Peninsula Corridor Electrification Project The PCEP will electrify the Caltrain corridor with an overhead contact system that will supply power to new, Electric Multiple Unit (EMU) trains. The new EMUs will have better performance than diesel-powered trains, consume substantially less energy, and will result in improved air quality and reduced noise. The 2017 TIP includes funding for the replacement of locomotives and rail cars for Caltrain. The replacement of existing locomotives and passenger rail cars that will be at the end of their useful life will coincide with the Caltrain Electrification Program. These vehicles are proposed to be replaced with EMUs, as discussed above.
- SamTrans State of Good Repair Program, including Required Revenue Vehicle Replacement The 2017 TIP includes funding for the replacement of fixed route bus and paratransit fleets as the vehicles reach the end of their useful lives. As part of SamTrans' on-going sustainability efforts, the agency will evaluate, with each sub-fleet replacement, whether to procure clean technology vehicles. Both financial and technical feasibility will be key factors in such consideration. The 2017 TIP also includes a portion of the funding required for SamTrans preventive maintenance efforts, as well as funds for other state-of-good repair projects, such as facilities rehabilitation and upgrades, bus communication systems, and others.
- SamTrans' support of Grand Boulevard Initiative and Last Mile Connection TDM Program SamTrans is a partner of the Grand Boulevard Initiative, which is a collaboration of cities, counties, transit agencies, among others, along the El Camino Real in the Peninsula and South Bay. This Corridor is a planned Priority Development Area (PDA) prioritized for housing and job development with amenities and services that foster a transit and pedestrian-friendly environment. The 2017 TIP includes planning and capital projects in support of this effort. In addition to being a partner in the Grand Boulevard Initiative, SamTrans also supports a number of pilot projects as part of the Last Mile Connection TDM program in San Mateo County.

Alternative Modes of Transportation

The 2017 TIP includes funding for pedestrian enhancement projects, bicycle route improvement projects, and safe routes to school educational projects in various locations throughout San Mateo County. These projects promote alternative transportation modes and improve pedestrian and bicyclists safety. Example projects include transit accessibility improvements for bicyclists and pedestrians, pedestrian facility enhancements, and improvements to the countywide bicycle network.

• SR 82 Complete Streets Project in South San Francisco – The 2017 TIP includes funding to develop a major complete streets project on the El Camino Real Highway which strives to establish a balance between transportation modes by providing bike and pedestrian enhancements in support of the Grand Boulevard concept.

[Narrative summary provided by the City/County Association of Governments of San Mateo County]

Santa Clara County

Santa Clara County TIP Projects

As of January 1, 2015 Santa Clara County's population was approximately 1.89 million, making it the largest of the nine Bay Area counties. The county has 15 incorporated cities, including San Jose, which is the third largest city in California, following Los Angeles and San Diego. Santa Clara continues to be the larger of the San Francisco Bay Area's two major employment centers, and attracts workers from most of the Bay Area, as well as the non-Bay Area counties of Merced, Monterey, San Benito, San Joaquin and Santa Cruz.

Santa Clara County enjoys a relatively balanced jobs/housing split and county residents fill roughly 80% of Santa Clara County's jobs. Significant and continuing housing construction over the last three years is causing that percentage to rise. However, the scale of the county's economy makes the relatively small import percentage translate into hundreds of thousands of daily commute trips.

Within Santa Clara County, local bus, express bus, and light rail service is provided by the Santa Clara Valley Transportation Authority (VTA). Caltrain, Altamont Corridor Express (ACE), and Amtrak's Capitol Corridor provide regional passenger rail services. Major freeways include SR-17, SR-85, SR-87, US-101, I-280, I-680 and I-880. In addition, Santa Clara County is unique among California counties in that the County owns and operates its own expressway system.

Santa Clara County has a number of improvements to its transportation system planned and included in the 2017 TIP. Major transportation projects programmed in the 2017 TIP include the BART - Warm Springs to Berryessa Extension, funded with State Transportation Improvement Program (STIP), Federal Transit Administration Section 5309, and local sales tax funds. It is currently in construction with passenger service by 2018. In addition to state funds, Santa Clara County also uses federal funds for the improvement and maintenance of its multi-modal local streets and roads network, including improved bicycle and pedestrian infrastructure and road rehabilitation. This includes projects that received Active Transportation Program (ATP) funding, such as the Coyote Creek Trail project in San Jose. The county has access to its local transportation sales tax measures, which is used for transit projects as well as leveraging state and federal funds. To meet both internal and external travel demands Santa Clara County has developed multiple transportation investment strategies. The projects included in

the 2017 TIP reflect both internal and gateway transportation investments in the county's roadway, transit and bicycle networks.

[Narrative summary provided by the Santa Clara Valley Transportation Authority]

Solano County

Solano Comprehensive Transportation Plan Consistency

The Solano County 2017 TIP project listing was developed in coordination with Solano Transportation Authority (STA), public transit agencies, the seven cities and the County of Solano. The projects included in the 2017 TIP collectively reduce GHG emissions, improve mobility, reduce congestion, ensure travel safety, and provide ladders of economic opportunity to the citizens of Solano County. This is consistent with the Solano Comprehensive Transportation Plan's goals and objectives, including:

- Identify a transportation system that supports the existing and planned land uses of Solano County's seven cities and the County of Solano.
- Maintain regional mobility while improving local mobility.
- Assess projects and programs based on their ability to balance the goals of economy, environment and equity.
- Encourage projects and programs that maintain and use existing systems more efficiently before expanding infrastructure.

Solano County 2017 TIP Narrative

Roadway Projects

The 2017 Solano County TIP projects include major improvements along the I-80 and State Route (SR) 12 Corridors. The projects identified on the I-80 corridor include large capital projects related to the I-80/I-680/SR-12 Interchange. The first segment of this project, WB80 to WB12 west connector and a new Green Valley overcrossing, is expected to complete construction in Fall 2016. In addition, the 2017 TIP includes new I-80 Express Lanes, which consists of a HOV lane conversion for the I-80 corridor in Fairfield from Red Top Road to I-505 and construction of new Express Lanes from Airbase Parkway to I-505 in Vacaville.

State Route 12 (SR12) will see improvements at the intersection of State Route 113 (SR113), where Caltrans is expected to propose a round-about, with construction expected to begin in Summer 2018. This improvement will vastly reduce the amount of waiting time for cars from SR113 entering onto SR12, which can at times cause a significant back-up.

The Jepson Parkway Project, with its four unique phases, is also included in the 2017 TIP. The Jepson Parkway Project is a multimodal route that will provide a route for local traffic to avoid traveling on I-80. Jepson Parkway travels through the cities of Fairfield, Suisun City, and Vacaville, and portions of unincorporated Solano County adjacent to Travis Air Force Base. The Jepson Parkway Project continues to be a priority project for

the STA and its member agencies. STA anticipates to have the first 2 phases begin construction by Fall 2016.

The Parkway Blvd/UPRR Grade Separation project will help to improve safety in Dixon by connecting two previously blocked off communities with a grade separated crossing over the rail road tracks. This project will help to promote access and improve safety throughout the city and save all modes of transportation time by not having to travel around the area or trapped in a traffic queue waiting for a train to pass.

The 2017 TIP also includes a number of projects related to maintenance, safety improvements and rehabilitation of local streets and roads. This includes roadway improvement projects that provide better and safer access to Travis Air Force Base.

Transit

Solano County currently has six transit operators, which includes the countywide intercity paratransit service. The 2017 TIP includes intermodal transit centers, transfer facilities and bus shelter infrastructure improvements as well as construction of a rail station in Fairfield.

The new Fairfield/Vacaville train station will serve residents of both Fairfield and Vacaville and serve as a catalyst for growth within the existing Priority Development Area (PDA).

Alternative Modes

Alternative modes Modes projects consist of bicycle, pedestrian and carpool/vanpool incentive programs. The STA continues to support the Solano Safe Routes to School Program (SR2S) and Solano Napa Commuter Information Rideshare Program. The SR2S program promotes walking and bicycling through education, incentives, and capital improvements. The Rideshare Program promotes transit and commuter incentives such as vanpools and carpools.

The 2017 TIP also includes the following countywide significant bicycle and pedestrian projects:

- Suisun Valley Bicycle and Pedestrian Improvements
- The City of Vallejo's Priority Development Area (PDA) project, "Vallejo Downtown Streetscape"
- SR2T Curtola Bike Path
- Driftwood Dr SR2S Project
- Dixon SR2S Project
- Alison Bicycle/Ped Improvements

The Suisun Valley Bicycle and Pedestrian Improvements are part of the Suisun Valley Priority Conservation Area (PCA). This project consists of constructing a staging area with bicycle and pedestrian improvements including adding Class II bicycle facilities on Rockville Road, Suisun Valley Rd, Mankas Corner Rd, Abernathy Rd, and Ledgewood Rd.

The City of Vallejo's SR2T – Curtola Bike Path will help to close a gap along Sonoma Blvd, allowing bicyclists and pedestrians to reach the newly updated Curtola Park & Ride lot by using active transportation modes. The City of Suisun City's Driftwood Dr SR2S project will provide a much needed improvement alongside Crystal Middle School, expanding the existing sidewalk to a Class I path, which will connect to the existing Grizzly Island Trail. Dixon's SR2S project will take place at 2 schools and provide improved striping and radar feedback signs to encourage safe driving around schools.

The City of Vallejo's PDA project is the first Solano County PDA project to be originally funded with Transportation for Livable Communities (TLC) County capital funds. The PDA project will enhance pedestrian connections from the future intermodal transit facility to Downtown Vallejo.

Summary

The Solano County TIP Listing is a balanced mix of roadway projects, transit projects, and active transportation projects. STA has a desire to provide multimodal transportation options that improve access and reliability for our residents. The projects included in the 2017 TIP will help address the current and future transportation needs in Solano County. These projects are consistent with the Solano Comprehensive Transportation Plan (CTP) and have been identified as part of the STA's Routes of Regional Significance, Transit Centers of Regional Significance an or included in a CTP subsidiary plan (e.g., Countywide Bicycle Plan and Countywide Pedestrian Plan).

[Narrative summary provided by the Solano Transportation Authority]

This page intentionally left blank

Sonoma County

Sonoma County TIP Projects

Sonoma County is the largest of the four North Bay counties by area, covering over one million acres of land and has a population of 502,146.

Sonoma County has a relatively balanced jobs/housing split with over 83% of its residents working within the county. The economy is based on a diverse mix of agriculture, manufacturing, high tech and telecommunications, and the service sector.

Transportation ranks as one of the key issues among Sonoma County residents. The transportation system in the county includes several state highways, 2,300 miles of streets and roads, four bus transit providers. Sonoma County also has an approved sales tax measure, which helps to fund key multi-modal transportation projects within the county. Sonoma and Marin Counties also share a sales tax measure to fund the Sonoma Marin Area Rail Transit (SMART) project on a section of the Northwestern Pacific railroad line, which is in public ownership.

Sonoma Comprehensive Transportation Plan Consistency

The TIP project listing for Sonoma County was developed in coordination with the Sonoma County Transportation Authority (SCTA), public transit operators, and the nine cities and the County of Sonoma. The projects included in the 2017 TIP serve to meet the SCTA Board approved goals for the Draft 2016 Comprehensive Transportation Plan of Sonoma County:

- Maintain the System
- Relieve Congestion
- Reduce Emissions
- Plan for Safety and Health
- Promote Economic Vitality

Roadway

There are several projects in the 2017 TIP that continue the addition of High Occupancy Vehicle (HOV) Lanes on Highway 101 in Sonoma County from the Marin County line to the Town of Windsor, which has been a longstanding need for local and interregional travel. The Highway 101 projects collectively serve to reduce congestion, maintain the current facility, upgrade the facility to current safety standards, and reduce emissions by encouraging carpooling and use of express bus service. The Highway 101 projects also

address local access across Highway 101 with interchange improvements, widening of local streets and the addition of sidewalks and bike lanes. There are also several local pavement maintenance projects needed to protect existing infrastructure included in the 2017 TIP. Also included are bridge replacement projects, needed for seismic safety, maintenance, and expansion of local roadways.

Transit

Sonoma County currently has four bus transit operators. Sonoma County Transit serves the entire county and Golden Gate Transit serves the 101 Corridor as far north as Santa Rosa. The cities of Petaluma and Santa Rosa have transit systems that serve their respective cities. Sonoma County also shares a rail transit district with Marin County that will be operational by the end of 2016. Sonoma Marin Area Rail Transit (SMART) district is improving street crossings and building rail stations for operation. The 2017 TIP contains projects that will allow for the installation of clean natural gas fueling station and purchase clean air vehicles for the transit fleets. Transit facilities including metropolitan transportation hubs and maintenance yards will receive upgrades. Bus stops will be improved in multiple locations. New bus routes will be added and existing routes will be modified to coordinate with SMART service.

Alternative Modes

Sonoma County Transportation Authority is working with stakeholders to implement a Safe Routes to Schools program that will receive federal funds to add up to 20 new schools to the existing county program. The program seeks to educate school children on safe biking and walking practices, and encourages school children to use bicycling and walking as an alternative mode of transportation.

The SCTA also administers funds to implement student pass subsidy programs, and free ride trip reduction projects to reduce the number of single occupant vehicles on city streets and enhance air quality.

Several jurisdictions have bicycle and pedestrian improvement projects that will extend Class I bike paths, or create new pathways. Additionally, proposed pedestrian improvements will enhance walkability inside city centers and along waterways and coastline. Examples include the SMART multi-use path and bicycle and pedestrian enhancements on Old Redwood Highway in Windsor, both partially funded with State Transportation Improvement Program (STIP) funds.

The SCTA is working on a car share pilot program in Santa Rosa and planning for various transportation demand management measures.

Summary

The Sonoma County 2017 TIP listing is a balanced mix of roadway projects, transit projects, and alternative modes projects. The projects included in the 2017 TIP will help address the current and future transportation needs in Sonoma County. These projects are consistent with the Sonoma Comprehensive Transportation Plan.

[Narrative summary provided by the Sonoma County Transportation Authority]

This page intentionally left blank

Various Counties

This section contains projects in various counties listed within the TIP as a Group listing (GL).

Group Listings include similar-type projects throughout the region that are bundled together rather than listed individually within the TIP. This includes projects funded through the state-managed programs, such as the State Highway Operations and Protection Program (SHOPP) which maintains the state highway system, Highway Safety Improvement Program (HSIP) which improves safety on local roadways. and Highway Bridge Program (HBP) which rehabilitates and replaces local bridges. Projects included within the Group Listings may be found in Appendix A-62

This page intentionally left blank

Multiple Counties

This section contains projects involving multiple counties, such as projects sponsored by MTC or other region-wide jurisdictions that cover more than one county.

The projects are within several counties and are generally sponsored by a regional agency or a project sponsor acting on behalf of other entities. In some instances these are projects that cover the entire region, benefiting the entire region.

This page intentionally left blank

Regional Projects

Overview

The Association of Bay Area Governments (ABAG) and the Metropolitan Transportation Commission (MTC) track and forecast the region's demographics and economic trends to inform and guide Plan Bay Area investments and policy decisions. Between 2010 and 2040, the nine-county San Francisco Bay Area is projected to add 1.1 million jobs, 2.1 million people, and 660,000 homes, for a total of 4.5 million jobs, 9.3 million people, and 3.4 million homes. These figures translate to more drivers on the Bay Area's roads and riders on both local and regional transit systems. This increase in the use of the region's transportation infrastructure will necessitate greater coordination to ease the flow of riders and traffic between destinations.

In addition to better coordination among systems, these projected increases in population and employment raise concerns about the environmental impact of transporting these individuals and the goods that they will need. Senate Bill 375 mandates per-capita greenhouse gas (GHG) target achievements for years 2020 and 2035 as established by the California Air Resources Board. Plan Bay Area achieves the greenhouse gas emissions reduction target required by state law through a more efficient land use pattern, key transportation investments, and initiatives such as accelerated electric vehicle deployment. It also achieves the housing target required by state law to provide housing for all of the region's population over the next three decades, relying on local communities' support for policies that direct the lion's share of housing growth into Priority Development Areas. Plan Bay Area not only meets but exceeds its GHG emissions reduction target. By 2040, the typical Bay Area resident is expected to reduce his or her daily transportation carbon dioxide emissions by 18 percent compared to 2005 conditions.

While MTC has considered the effects of transportation investments on GHG emissions in prior regional transportation plans, Plan Bay Area is the first regional effort with an aggressive and achievable emission reduction goal. By accelerating efforts to emphasize infill growth and to boost funding for public transit, the plan represents a bold step for the region in this era of climate change. The 2017 TIP's project programming is consistent with and supports the goals of Plan Bay Area, and its successor, Plan Bay Area 2040.

Regional TIP Projects

To address the issues facing the Bay Area as a whole, certain regional projects and programs have been included in the 2017 TIP. Among these are funding for planning activities undertaken by regional entities such as MTC, ABAG, and the Bay Conservation & Development Commission (BCDC) and marketing to support the region's transportation operations. Other projects in this area are as follows:

Clippersm – Clippersm was introduced in the Bay Area to provide a consistent experience for riders across multiple transit systems. It is an all-in-one transit card that can be used on nearly all Bay Area transit operators, including AC Transit, BART, Caltrain, Golden Gate Transit and Ferry, San Francisco Muni, SamTrans and VTA. The card may be customized to the user's travel preferences by loading passes, ride-books, discounted tickets or cash value. This may be done online, by phone, through Clippersm Add Value machines or participating retailers, through an employee benefit program or automatically using the Auto-load feature.

511 – 511 provides information regarding transit, rideshare, traffic and bicycling to users by phone or through the 511.org website. Callers to the 511 system can get estimated travel times for trips, traffic congestion updates, transit departure time predictions, carpooling and vanpooling information and other assistance. Users of the website are able to plan trips by transit or roads, view traffic maps, find carpool members, view bicycle maps and safety tips, and access other information.

Safety – Many projects in the 2017 TIP are aimed at increasing the safety of the Bay Area's highways. Activities such as bridge and pavement rehabilitation and highway shoulder widening projects help prevent accidents by addressing unsafe road conditions. Under its Incident Management Program, the Metropolitan Transportation Commission Service Authority for Freeways and Expressways (MTC SAFE), in conjunction with Caltrans and the California Highway Patrol, operates both the Freeway Assist Program and the Freeway Service Patrol (FSP) in the Bay Area. The Freeway Assist Program provides motorists experiencing breakdowns and flat tires with access to assistance 24 hours a day via call boxes and the 511 phone system. The FSP is a fleet of over 70 roving tow and service trucks deployed during peak travel times to clear accidents, assist motorists, and remove dangerous debris from freeways.

Regional and Inter-Regional Freight Rail Projects – The 2015 TIP includes a number of regional and inter-regional freight rail projects that will not only facilitate economic growth, but also aid in reducing greenhouse gas and PM emissions. The Port of Oakland's Outer Harbor Intermodal Terminal (OHIT) project aims to alleviate congestion and improve efficiency of Port operations. Similarly, the Port of Oakland will be studying

S3 - 36

options for greater rail connectivity between their facilities and the Central Valley. Finally, the GoPort! project aims to improve both freight and rail efficiency in the Port of Oakland, including the 7th Street Grade Separation and roadway improvements. Many of these projects are under construction.

Climate Initiatives Program – Many measures are being taken to reduce greenhouse has (GHG) emissions and/or to mitigate the effects of climate change as required by state and federal law. Such measures and programs include innovative grants for activities such as car/bike sharing, shore power for the Port of Oakland, Spare the Air Youth Program to educate and inspire youth to take alternate forms of transportation, Smart Driving Pilots to encourage more efficient driving techniques, and promotion of electric vehicles (EV) and EV infrastructure.

June 17, 2016

This page intentionally left blank

Tollway Projects

Regional Measure 1 Toll Bridge Program

In November 1988, Bay Area voters approved Regional Measure 1 (RM 1), which authorized a standard base auto toll of \$1.00 on all seven state-owned Bay Area toll bridges – the Antioch, Benicia-Martinez, Carquinez, Dumbarton, Richmond-San Rafael, San Mateo-Hayward and San Francisco-Oakland Bay bridges. The additional revenues generated by the base toll increase were designated for a number of bridge, highway, and transit improvement projects designed to reduce congestion on the bridges.

In 1998, the Metropolitan Transportation Commission (MTC), in its role as the Bay Area Toll Authority (BATA), assumed administration of these base toll funds as well as responsibility for overseeing the RM 1 toll bridge capital improvement program. Two RM 1 projects — the widening of the Benicia-Martinez Bridge and construction of the West Grand Avenue connector to the San Francisco-Oakland Bay Bridge — had, by then, already been completed by Caltrans, which continues to provide the engineering staffing for design and construction oversight of the projects, reimbursed by BATA.

The RM 1 projects have been completed. The program cost approximately \$2.4 billion and was funded primarily by BATA toll funds. The projects and their status are as follows:

- New Carquinez Bridge (Open to traffic in 2003)
- New Benicia-Martinez Bridge (Open to traffic in 2007)
- Existing Benicia-Martinez Bridge Modified for Southbound Only Traffic (Completed in 2009)
- Major Rehabilitation of Richmond-San Rafael Bridge
 - o Replacement of trestle and rehabilitation of fenders (Completed in 2005)
 - o Resurfacing of bridge deck (Completed in 2006)
- Completion of Richmond Parkway (Completed in 2001)
- Widening of San Mateo-Hayward Bridge and eastern approach (Open to traffic in 2003)
- Improvements to the western approach to Dumbarton Bridge
 - Modifications to US 101/University Avenue interchange (Completed in 2004)
 - Widening of State Route 84/Bayfront Expressway (Open to traffic in 2004)
- Reconstruction of Interstate 880/State Route 92 Interchange (Completed in 2011)

Draft 2017 TIP S3 - 39 June 17, 2016

Toll Bridge Seismic Retrofit Program

Tolls on all state-owned bridges in the Bay Area include seismic surcharges applied to the base toll. Administered by BATA, these toll funds are used in combination with other state and federal moneys to finance a multibillion-dollar toll bridge seismic retrofit program affecting the state-owned Bay Area toll bridges. Caltrans' engineering staff determines what retrofit work is needed on each bridge based on traffic uses, expected life of the bridge, cost of higher post-earthquake performance levels, and other considerations. Each retrofit is designed to a level that, at a minimum, will ensure that the bridge will remain standing in an earthquake.

When first conceived, the Toll Bridge Seismic Retrofit Program only identified seven of the nine state owned toll bridges to be in need of seismic retrofit – excluding the Dumbarton and Antioch Bridges. Further seismic vulnerability studies on those bridges determined the need for retrofit based on current seismic standards. In 2009, Assembly Bill 1175 was signed to add these bridges to the program. Tolls were subsequently increased to cover the cost of these retrofits.

The \$9.4 billion Toll Bridge Seismic Retrofit Program is overseen by the Toll Bridge Oversight Committee – a committee composed of the executive directors of BATA and the California Transportation Commission and the director of Caltrans. The projects and their status are as follows:

Toll Bridge Seismic Retrofit Program

- Antioch Bridge Strengthen or replace structural elements, add isolation and dampening features (Completed in 2012)
- Benicia-Martinez Bridge (original 1962 span) Strengthen or replace structural elements, add isolation and dampening features (Completed in 2002)
- Carquinez (1958 eastbound structure) Bridge Strengthen or replace structural elements, add isolation and dampening features (Completed in 2002)
- Dumbarton Bridge Strengthen or replace structural elements, add isolation and dampening features (Completed in 2012)
- Richmond-San Rafael Strengthen or replace structural elements, add isolation and dampening features (Completed in 2005)
- San Francisco-Oakland Bay (west span) Strengthen or replace structural elements, add isolation and dampening features (Completed in 2004)
- San Francisco-Oakland Bay (west approach) Strengthen or replace structural elements, add isolation and dampening features (Completed in 2009)
- San Francisco-Oakland Bay (east span) Construct new bridge (Opened to traffic in September 2013)
- San Mateo-Hayward Strengthen or replace structural elements, add isolation and dampening features (Completed in 2000)



Draft 2017 TIP S3 - 40 June 17, 2016

Regional Measure 2 Toll Bridge Program

On March 2, 2004, voters passed Regional Measure 2 (RM2), raising the toll on the seven State-owned toll bridges in the San Francisco Bay Area by \$1.00. This extra dollar is to fund various transportation projects within the region that have been determined to reduce congestion or to make improvements to travel in the toll bridge corridors, as identified in SB 916 (Chapter 715, Statutes of 2004). Specifically, RM2 identifies thirty-six capital and fourteen transit operating assistance projects and programs eligible to receive RM2 funding (California Streets and Highway Code Section 30914 (c) & (d)). The capital program totals \$1.5 billion in project investments to be implemented over time and the operating program is funded at up to 38% of annual revenues, or approximately \$44 million per year.

In accordance with the legislation as approved by the voters, the Bay Area Toll Authority (BATA) is the financial manager for RM2 funds, whose responsibilities include the preparation of financial plans, the issuance of debt financing, and the disbursal of funds to project sponsors. The Metropolitan Transportation Commission (MTC) is the program and project coordinator, whose responsibilities include reviewing project applications, programming and allocating funds to specific projects, and monitoring project delivery. In some cases, MTC also serves as the project sponsor, for the regional Transit Connectivity Study, as well as certain regional customer service projects, such as the Transit Commuter Benefits promotion, the Real Time Transit information program, and implementation of Clipper^(sm), formerly known as TransLink®.

Express Lane Program

The 2017 TIP includes a number of express lanes projects that will be operated by MTC (through the Bay Area Infrastructure Authority). MTC's express lanes complement other express lanes in the region, collectively known as 'Bay Area Express Lanes'. Express lanes allow solo drivers the choice to pay for a more reliable trip, while carpools travel free. Tolls change dynamically based on traffic congestion and are collected by FasTrak. The lanes are mostly conversions of existing high-occupancy vehicle lanes, but in a few cases involve widening to build a new lane. They are in various stages of development: initial study, environmental clearance, design and construction.

- CC-680 Southern Segment Express Lanes: Alcosta to Livorna/Rudgear (opens spring 2017);
- CC-680 Northern Segment Express Lane: Southbound from Benicia/Martinez Bridge Toll Plaza to El Cerro;
- CC-680 Northern Segment Express Lane: Northbound from North Main to Benicia/Martinez Bridge Toll Plaza;
- ALA-880 Express Lanes: Dixon Landing to Hegenberger;

Draft 2017 TIP S3 - 41 June 17, 2016

- ALA/CC-80 (Carquinez Bridge to Powell) and Bay Bridge Approaches (ALA-80, ALA-580 and ALA-880 to Toll Plaza) Express Lanes; and
- SOL-80 Express Lanes: Red Top to I-505.

Transit Project Listings



Alameda Contra Costa Transit District (AC Transit)

TIP ID: **ALA010034** County: Alameda System: Transit RTP ID: 94526 CTIPS ID: 20600002155

Sponsor: Alameda Contra Costa Transit District (AC Transit) Implementing Agency: Alameda Contra Costa Transit District

Project Name: AC Transit: Facilities Upgrade

Route:

Description: AC Transit: Agency's facilities & equipment upgrades.

Air Quality Exempt Code: 2.08 - EXEMPT (40 CFR 93.126) - Reconstruction or renovation of transit buildings and structures (e.g., rail or

bus buildings, storage and maintenance facilities, stations, terminals, and ancillary structures)
Post Mile From: Post Mile To: Toll Credits:

All funding in thousands of dollars FY 2016/17 FY 2017/18 FY 2018/19 FY 2019/20 Future Years Total Programmed Phase Fund Source Prior Years CON 5307 \$ 24,474 \$ 24,474 CON 5309 \$ 6,177 \$6,177 CON ВТ \$1,482 \$1,482 OTHER LOCAL CON \$ 11.480 \$11,480 CON PROP \$ 4.346 \$ 4,346 CON RIP \$3,705 \$ 3 705 CON STP \$ 4,000 \$4.000 \$ 55,663 Total Programmed Funding: \$ 55,663

TIP ID: ALA110008 County: Alameda System: Transit RTP ID: 94526 CTIPS ID: 20600004885

Sponsor: Alameda Contra Costa Transit District (AC Transit) Implementing Agency: Alameda Contra Costa Transit District

Project Name: AC Transit State of Good Repair Program

Description: AC Transit: The project is intended to bring AC Transit's revenue fleet up to a SGR by implementing new SGR process and

software in order to reduce operating costs.

Air Quality Exempt Code: 2.03 - EXEMPT (40 CFR 93.126) - Rehabilitation of transit vehicles

Route: Post Mile From: Post Mile To: Toll Credits:

All funding in thousands of dollars FY 2016/17 FY 2017/18 FY 2018/19 FY 2019/20 Phase Fund Source Prior Years Future Years Total Programmed CON 5309 \$ 5,922 \$ 5.922 CON OTHER LOCAL \$1,481 \$ 1,481 Total Programmed Funding: \$ 7,403 \$7,403

TIP ID: ALA130002 County: Alameda System: Transit RTP ID: 94526 CTIPS ID: 20600005362

Sponsor: Alameda Contra Costa Transit District (AC Transit) Implementing Agency: Alameda Contra Costa Transit District

Project Name: AC Transit: Procure (27) 60' Artic Hybrid Buses

Description: AC Transit: Purchase 27 60-foot diesel-electric hybrid articulated buses with dual-side doors for BRT service to replace older

60-foot articulated buses

Air Quality Exempt Code: 2.10 - EXEMPT (40 CFR 93.126) - Purchase of new buses and rail cars to replace existing vehicles or for minor

expansions of the fleet

Route: Post Mile From: Post Mile To: Toll Credits:

All funding in thousands of dollars FY 2016/17 FY 2017/18 FY 2018/19 FY 2019/20 Phase Fund Source Prior Years Future Years Total Programmed CON \$ 22,303 5307 \$ 22 303 CON BT \$1,178 \$1.178 CON OTHER LOCAL \$ 1,818 \$ 1.818 PROP CON \$ 2.580 \$ 2,580 \$ 27.879 Total Programmed Funding: \$ 27,879



Alameda Contra Costa Transit District (AC Transit)

TIP ID: ALA150004 County: Alameda System: Transit RTP ID: 22455 CTIPS ID: 20600005855

Sponsor: Alameda Contra Costa Transit District (AC Transit)

Implementing Agency: Alameda Contra Costa Transit District AC Transit: East Bay Bus Rapid Transit

Description: Alameda County: Along Broadway/ International/E 14th corridor from Oakland to San Leandro: Implement BRT including 34 stations, transit signal priority, level-boarding, shelters, off-board ticketing, real-time information, and security cameras

Air Quality Exempt Code: NON-EXEMPT

Route: 185 Post Mile From: 10.558 Post Mile To: 5.728 Toll Credits:

| | All funding in thousands of | dollars | | | | | | |
|----------|-----------------------------|-------------|------------|------------|------------|------------|--------------|------------------|
| Phase | Fund Source | Prior Years | FY 2016/17 | FY 2017/18 | FY 2018/19 | FY 2019/20 | Future Years | Total Programmed |
| ENV | 5309 | \$ 6,410 | | | | | | \$ 6,410 |
| ENV | BT | \$ 3,500 | | | | | | \$ 3,500 |
| ENV | OTHER LOCAL | \$ 281 | | | | | | \$ 281 |
| ENV | OTHER STATE | \$ 1,550 | | | | | | \$ 1,550 |
| ENV | SALESTAX-MEASURE | \$ 3,637 | | | | | | \$ 3,637 |
| PE | 5309 | \$ 16,000 | | | | | | \$ 16,000 |
| PE | SALESTAX-MEASURE | \$ 3,128 | | | | | | \$ 3,128 |
| PSE | 5309 | \$ 27,085 | | | | | | \$ 27,085 |
| PSE | PROP | \$ 3,164 | | | | | | \$ 3,164 |
| PSE | SALESTAX-MEASURE | \$ 2,411 | | | | | | \$ 2,411 |
| ROW | BT | \$ 1,500 | | | | | | \$ 1,500 |
| CON | 5309 | \$ 28,559 | | | | | | \$ 28,559 |
| CON | BT | \$ 52,656 | | | | | | \$ 52,656 |
| CON | CMAQ | \$ 4,547 | | | | | | \$ 4,547 |
| CON | OTHER LOCAL | \$ 82 | | | | | | \$ 82 |
| CON | OTHER STATE | \$ 1,949 | | | | | | \$ 1,949 |
| CON | PROP | \$ 671 | | | | | | \$ 671 |
| CON | RIP | \$ 7,995 | | | | | | \$ 7,995 |
| CON | SALESTAX-MEASURE | \$ 13,200 | \$ 2,000 | | | | | \$ 15,200 |
| CON | TFCA | \$ 925 | | | | | | \$ 925 |
| Total Pr | ogrammed Funding: | \$ 179,251 | \$ 2,000 | | | | | \$ 181,251 |

TIP ID: CTIPS ID: 20600005924 ALA150020 County: Alameda System: Transit RTP ID: 94526

Sponsor: Alameda Contra Costa Transit District (AC Transit) Implementing Agency: Alameda Contra Costa Transit District

Project Name: AC Transit: South County Corridors

Description: AC Transit: South Alameda County Major Corridors: Travel time improvements including Adaptive Traffic Control Systems,

corridor-wide Transit Signal Priority, signal coordination and relocation of key bus stops from near side to far side.

5.07 - EXEMPT (40 CFR 93.128) - Traffic signal synchronization projects Air Quality Exempt Code:

Route: Post Mile From: Post Mile To: Toll Credits:

| | All funding in thousand | s of dollars | | | | | | |
|----------|-------------------------|--------------|------------|------------|------------|------------|--------------|------------------|
| Phase | Fund Source | Prior Years | FY 2016/17 | FY 2017/18 | FY 2018/19 | FY 2019/20 | Future Years | Total Programmed |
| PE | CMAQ | \$ 500 | | | | | | \$ 500 |
| PE | OTHER LOCAL | \$ 65 | | | | | | \$ 65 |
| CON | CMAQ | \$ 4,500 | | | | | | \$ 4,500 |
| CON | OTHER LOCAL | \$ 583 | | | | | | \$ 583 |
| Total Pr | ogrammed Funding: | \$ 5,648 | | | | | | \$ 5,648 |

CTIPS ID: TIP ID: ALA150038 County: Alameda System: Transit RTP ID: 94526 null

Sponsor: Alameda Contra Costa Transit District (AC Transit) Alameda Contra Costa Transit District Implementing Agency:

AC Transit: Purchase (10) Double-Deck Diesel Buses Project Name:

Description: AC Transit: Purchase (10) Double-Deck Diesel Buses to replace buses in existing fleet

Air Quality Exempt Code: 2.10 - EXEMPT (40 CFR 93.126) - Purchase of new buses and rail cars to replace existing vehicles or for minor

expansions of the fleet

Route: Post Mile From: Post Mile To: Toll Credits:

| P | All funding in thousands | of dollars | | | | | | |
|--------------|-----------------------------------|-------------|------------|------------|------------|------------|--------------|------------------|
| Phase F | Fund Source | Prior Years | FY 2016/17 | FY 2017/18 | FY 2018/19 | FY 2019/20 | Future Years | Total Programmed |
| CON 5 | 5307 | \$ 3,636 | | | | | | \$ 3,636 |
| CON 5 | 5337 | \$ 1,500 | | | | | | \$ 1,500 |
| CON E | ЗТ | \$ 1,493 | | | | | | \$ 1,493 |
| CON C | OTHER LOCAL | \$ 1,980 | | | | | | \$ 1,980 |
| Total Progra | Total Programmed Funding: \$8,610 | | | | | | | \$ 8,610 |



S4 -2 Draft 2017 TIP June 17,2016

Alameda Contra Costa Transit District (AC Transit)

TIP ID: ALA150039 County: Alameda System: Transit RTP ID: 94526 CTIPS ID: null

Sponsor: Alameda Contra Costa Transit District (AC Transit) Implementing Agency: Alameda Contra Costa Transit District

Project Name: AC Transit: Purchase (10) 40' Buses-Fuel Cell ZEB

Description: AC Transit: Replace 10 40ft urban diesel buses with Zero-emission fuel cell buses

Air Quality Exempt Code: 2.10 - EXEMPT (40 CFR 93.126) - Purchase of new buses and rail cars to replace existing vehicles or for minor

expansions of the fleet

Route: Post Mile From: Post Mile To: Toll Credits:

| | All funding in thousar | nds of dollars | | | | | | |
|-----------------------------------|------------------------|----------------|------------|------------|------------|------------|--------------|------------------|
| Phase | Fund Source | Prior Years | FY 2016/17 | FY 2017/18 | FY 2018/19 | FY 2019/20 | Future Years | Total Programmed |
| CON | OTHER LOCAL | \$ 7,710 | | | | | | \$ 7,710 |
| CON | RTP-LRP | | | | | | \$ 5,087 | \$ 5,087 |
| Total Programmed Funding: \$7,710 | | | | | | \$ 5,087 | \$ 12,797 | |

TIP ID: ALA150040 County: Alameda System: Transit RTP ID: 94526 CTIPS ID: null

Sponsor: Alameda Contra Costa Transit District (AC Transit) Implementing Agency: Alameda Contra Costa Transit District

Project Name: AC Transit: Replace (10) 40ft Urban Buses-Diesels

Description: AC Transit: Replace 10 (of 102 in sub-fleet) 40ft urban diesel buses with diesels

Air Quality Exempt Code: 2.10 - EXEMPT (40 CFR 93.126) - Purchase of new buses and rail cars to replace existing vehicles or for minor

expansions of the fleet

Route: Post Mile From: Post Mile To: Toll Credits:

| | All funding in thousa | nds of dollars | | | | | | |
|----------|-----------------------------------|----------------|------------|------------|------------|------------|--------------|------------------|
| Phase | Fund Source | Prior Years | FY 2016/17 | FY 2017/18 | FY 2018/19 | FY 2019/20 | Future Years | Total Programmed |
| CON | 5307 | \$ 4,081 | | | | | | \$ 4,081 |
| CON | OTHER LOCAL | \$ 1,219 | | | | | | \$ 1,219 |
| Total Pr | Total Programmed Funding: \$5,300 | | | | | | | \$ 5,300 |

TIP ID: ALA150041 County: Alameda System: Transit RTP ID: 94526 CTIPS ID: null

Sponsor: Alameda Contra Costa Transit District (AC Transit) Implementing Agency: Alameda Contra Costa Transit District

Project Name: AC Transit: Replace (29) 60' Artic Buses - Diesels

Description: AC Transit: Replace 29 60ft artic urban diesel buses with diesels

Air Quality Exempt Code: 2.10 - EXEMPT (40 CFR 93.126) - Purchase of new buses and rail cars to replace existing vehicles or for minor

expansions of the fleet

Route: Post Mile From: Post Mile To: Toll Credits:

| | All funding in thousand | ds of dollars | | | | | | |
|----------|------------------------------------|---------------|------------|------------|------------|------------|--------------|------------------|
| Phase | Fund Source | Prior Years | FY 2016/17 | FY 2017/18 | FY 2018/19 | FY 2019/20 | Future Years | Total Programmed |
| CON | 5307 | \$ 754 | | | | | | \$ 754 |
| CON | BT | \$ 18,472 | | | | | | \$ 18,472 |
| CON | OTHER LOCAL | \$ 5,743 | | | | | | \$ 5,743 |
| Total Pr | Total Programmed Funding: \$24,969 | | | | | | | \$ 24,969 |

TIP ID: ALA150045 County: Alameda System: Transit RTP ID: 94526 CTIPS ID: null

Sponsor: Alameda Contra Costa Transit District (AC Transit) Implementing Agency: Alameda Contra Costa Transit District

Project Name: AC Transit: PM - Exchange for 40ft Fuel Cell ZEB

Description: AC Transit: Preventive maintenance program, including maintenance of buses and facilities. Project is in exchange for local

funds to replace 10 (of 102 in sub-fleet) 40ft urban diesel buses with Zero-emission fuel cell buses

2.03 - EXEMPT (40 CFR 93.126) - Rehabilitation of transit vehicles

Route: Post Mile From: Post Mile To: Toll Credits:

| | All funding in thousand | ds of dollars | | | | | | |
|----------|-----------------------------------|---------------|------------|------------|------------|------------|--------------|------------------|
| Phase | Fund Source | Prior Years | FY 2016/17 | FY 2017/18 | FY 2018/19 | FY 2019/20 | Future Years | Total Programmed |
| CON | 5307 | \$ 979 | | | | | | \$ 979 |
| CON | BT | \$ 4,958 | | | | | | \$ 4,958 |
| Total Pr | Total Programmed Funding: \$5,937 | | | | | | | \$ 5,937 |

TIP ID: ALA990052 County: Alameda System: Transit RTP ID: 94526 CTIPS ID: 20600000654

Sponsor: Alameda Contra Costa Transit District (AC Transit) Implementing Agency: Alameda Contra Costa Transit District

Project Name: AC Transit: Paratransit Van Replacement

Description: AC Transit: Amortized cost of replacing vans used for AC Transit paratransit service. Vans are operated and replaced by

paratransit contractor. FTA funds programmed annually in lieu of programming for replacing vans at end of their useful life.

Air Quality Exempt Code: 2.02 - EXEMPT (40 CFR 93.126) - Purchase of support vehicles

Route: Post Mile From: Post Mile To: Toll Credits:

| | All funding in thousand | ds of dollars | | | | | | |
|----------|-------------------------------------|---------------|------------|------------|------------|------------|--------------|------------------|
| Phase | Fund Source | Prior Years | FY 2016/17 | FY 2017/18 | FY 2018/19 | FY 2019/20 | Future Years | Total Programmed |
| CON | 5307 | \$ 15,784 | | | | | | \$ 15,784 |
| CON | BT | \$ 495 | | | | | | \$ 495 |
| CON | OTHER LOCAL | \$ 3,745 | | | | | | \$ 3,745 |
| Total Pr | Total Programmed Funding: \$ 20,025 | | | | | | | \$ 20,025 |



Air Quality Exempt Code:

Draft 2017 TIP S4 -3 June 17,2016

Alameda Contra Costa Transit District (AC Transit)

TIP ID: **ALA990076** County: Alameda System: Transit RTP ID: 94526 CTIPS ID: 20600000677

Implementing Agency:

Alameda Contra Costa Transit District

Sponsor: Alameda Contra Costa Transit District (AC Transit)
Project Name: AC Transit: ADA Paratransit Assistance

Description: AC Transit: ADA Paratransit Operating Subsidy.

Air Quality Exempt Code: 2.01 - EXEMPT (40 CFR 93.126) - Operating assistance to transit agencies

Route: Post Mile From: Post Mile To: Toll Credits:

| | All funding in thousand | ds of dollars | | | | | | |
|----------|--------------------------------------|---------------|------------|------------|------------|------------|--------------|------------------|
| Phase | Fund Source | Prior Years | FY 2016/17 | FY 2017/18 | FY 2018/19 | FY 2019/20 | Future Years | Total Programmed |
| CON | 5307 | \$ 90,408 | | | | | | \$ 90,408 |
| CON | OTHER LOCAL | \$ 22,602 | | | | | | \$ 22,602 |
| Total Pr | Total Programmed Funding: \$ 113,010 | | | | | | | \$ 113,010 |

TIP ID: **CC-030001** County: Contra Costa System: Transit RTP ID: 21208 CTIPS ID: 20600002384

Sponsor: Alameda Contra Costa Transit District (AC Transit) Implementing Agency: Alameda Contra Costa Transit District

Project Name: AC Transit: Richmond Prkwy Transit Center

Description: Richmond: Adjacent to I-80 at the Richmond Parkway Transit Center; rehabilitation park and ride facility, traffic light

installation and restriping on Blume Dr

Air Quality Exempt Code: 5.02 - EXEMPT (40 CFR 93.127) - Intersection signalization projects at individual intersections

Route: Post Mile From: Post Mile To: Toll Credits:

| | All funding in thousands | of dollars | | | | | | |
|----------|------------------------------------|-------------|------------|------------|------------|------------|--------------|------------------|
| Phase | Fund Source | Prior Years | FY 2016/17 | FY 2017/18 | FY 2018/19 | FY 2019/20 | Future Years | Total Programmed |
| ENV | BT | \$ 507 | | | | | | \$ 507 |
| ENV | OTHER LOCAL | \$ 80 | | | | | | \$ 80 |
| PSE | BT | \$ 866 | | | | | | \$ 866 |
| CON | BT | \$ 2,434 | | | | | | \$ 2,434 |
| Total Pr | Total Programmed Funding: \$ 3,887 | | | | | | | \$ 3,887 |



Draft 2017 TIP S4 -4 June 17,2016



Bay Area Rapid Transit District (BART)

TIP ID: **ALA090065** County: Alameda System: Transit RTP ID: 94525 CTIPS ID: 20600004773

Sponsor: Bay Area Rapid Transit District (BART) Implementing Agency: Bay Area Rapid Transit District (BART)

Project Name: BART: Fare Collection Equipment

Description: BART: Systemwide: Acquire and install fare collection equipment.

Air Quality Exempt Code: 2.05 - EXEMPT (40 CFR 93.126) - Purchase of operating equipment for vehicles (e.g., radios, fareboxes, lifts,

etc.)

Route: Post Mile From: Post Mile To: Toll Credits:

| | All funding in thousar | ids of dollars | | | | | | |
|----------|------------------------------------|----------------|------------|------------|------------|------------|--------------|------------------|
| Phase | Fund Source | Prior Years | FY 2016/17 | FY 2017/18 | FY 2018/19 | FY 2019/20 | Future Years | Total Programmed |
| CON | 5307 | \$ 2,520 | | | | | | \$ 2,520 |
| CON | 5309 | \$ 20 | | | | | | \$ 20 |
| CON | 5337 | \$ 24,136 | | | | | | \$ 24,136 |
| CON | OTHER LOCAL | \$ 6,669 | | | | | | \$ 6,669 |
| Total Pr | Total Programmed Funding: \$33,345 | | | | | | | \$ 33,345 |

TIP ID: **ALA090068** County: Alameda System: Transit RTP ID: 94525 CTIPS ID: 20600004685

Sponsor: Bay Area Rapid Transit District (BART) Implementing Agency: Bay Area Rapid Transit District (BART)

Project Name: MacArthur BART Plaza Remodel

Description: Oakland: MacArthur BART Station: Renovate the entry plaza

Air Quality Exempt Code: 2.08 - EXEMPT (40 CFR 93.126) - Reconstruction or renovation of transit buildings and structures (e.g., rail or

bus buildings, storage and maintenance facilities, stations, terminals, and ancillary structures)

Route: Post Mile From: Post Mile To: Toll Credits: \$109,424

| | All funding in thousands | s of dollars | | | | | | |
|-----------|-----------------------------------|--------------|------------|------------|------------|------------|--------------|------------------|
| Phase | Fund Source | Prior Years | FY 2016/17 | FY 2017/18 | FY 2018/19 | FY 2019/20 | Future Years | Total Programmed |
| ENV | PRIVATE | \$ 100 | | | | | | \$ 100 |
| PSE | OTHER LOCAL | \$ 159 | | | | | | \$ 159 |
| PSE | OTHER STATE | \$ 377 | | | | | | \$ 377 |
| CON | 5309 | \$ 970 | | | | | | \$ 970 |
| CON | CMAQ | \$ 625 | | | | | | \$ 625 |
| CON | OTHER STATE | \$ 931 | | | | | | \$ 931 |
| CON | PROP | \$ 300 | | | | | | \$ 300 |
| CON | RIP-TE | \$ 954 | | | | | | \$ 954 |
| Total Pro | Total Programmed Funding: \$4,415 | | | | | | | \$ 4,415 |

TIP ID: ALA110003 County: Alameda System: Transit RTP ID: 240374 CTIPS ID: 20600004645

Sponsor: Bay Area Rapid Transit District (BART) Implementing Agency: Bay Area Rapid Transit District (BART)

Project Name: Hayward Shop and Yard Expansion

Description: Expansion of the Hayward Shop and Yard to accommodate additional rail vehicles for storage, maintenance and repair.

Air Quality Exempt Code: NON-EXEMPT

Route: Post Mile From: Post Mile To: Toll Credits:

| | All funding in thousands of | dollars | | | | | | |
|----------|-----------------------------|-------------|------------|------------|------------|------------|--------------|------------------|
| Phase | Fund Source | Prior Years | FY 2016/17 | FY 2017/18 | FY 2018/19 | FY 2019/20 | Future Years | Total Programmed |
| PE | SALESTAX-MEASURE | \$ 5,000 | | | | | | \$ 5,000 |
| ROW | OTHER LOCAL | \$ 7,000 | | | | | | \$ 7,000 |
| CON | PROP | \$ 78,639 | | | | | | \$ 78,639 |
| CON | SALESTAX-MEASURE | \$ 69,860 | | | | | | \$ 69,860 |
| Total Pr | ogrammed Funding: | \$ 160,499 | | | | | | \$ 160,499 |

TIP ID: **ALA110032** County: Alameda System: Transit RTP ID: 240381 CTIPS ID: 20600004907

Sponsor: Bay Area Rapid Transit District (BART) Implementing Agency: Bay Area Rapid Transit District (BART)

Project Name: Downtown Berkeley BART Plaza/Transit Area Imps.

Description: In Berkeley: Area around Downtown Berkeley BART Station: Streetscape improvements; design/construction of custom bus

shelter, canopy design for 5 secondary BART entries and construction of one; retrofit design for BART rotunda. Project is

phased

Air Quality Exempt Code: 4.12 - EXEMPT (40 CFR 93.126) - Transportation enhancement activities (except rehabilitation and operation of

historic transportation buildings, structures, or facilities) rom: Post Mile To:

Route: Post Mile From: Toll Credits: All funding in thousands of dollars Phase Prior Years FY 2016/17 FY 2017/18 FY 2018/19 FY 2019/20 Future Years Total Programmed Fund Source PE \$ 706 \$ 706 PE OTHER LOCAL \$ 177 \$ 177 PE PROP \$ 80 \$80 CON 5307 \$ 1,037 \$ 1.037 CON CMAQ \$ 1,439 \$ 1.439 OTHER LOCAL CON \$ 572 \$ 1,438 \$866 CON PROF \$ 641 \$3,726 \$ 4.367 CON VRF \$3,718 \$3,718 \$ 12.963 Total Programmed Funding: \$ 4,947 \$8,016



Draft 2017 TIP S4 -5 June 17,2016

Bay Area Rapid Transit District (BART)

TIP ID: **ALA110115** County: Alameda System: Transit RTP ID: 240508 CTIPS ID: 20600005433

Sponsor: Bay Area Rapid Transit District (BART) Implementing Agency: Bay Area Rapid Transit District (BART)

Project Name: Bicycle Lockers at Capitol Corridor Stations

Description: Capitol Corridor Joint Powers Authority (CCJPA): at Capitol Corridor Stations: Establish a bicycle storage standard for

design(s), function, and procurement for secure bicycle storage

Air Quality Exempt Code: 3.02 - EXEMPT (40 CFR 93.126) - Bicycle and pedestrian facilities

Route: Post Mile From: Post Mile To: Toll Credits: \$66,641

| | All funding in thousand | ds of dollars | | | | | | |
|----------------------------------|-------------------------|---------------|------------|------------|------------|------------|--------------|------------------|
| Phase | Fund Source | Prior Years | FY 2016/17 | FY 2017/18 | FY 2018/19 | FY 2019/20 | Future Years | Total Programmed |
| ENV | IIP | \$ 25 | | | | | | \$ 25 |
| CON | IIP | \$ 556 | | | | | | \$ 556 |
| Total Programmed Funding: \$ 581 | | | | | | | \$ 581 | |

TIP ID: **ALA130007** County: Alameda System: Transit RTP ID: 240196 CTIPS ID: 20600005727

Sponsor: Bay Area Rapid Transit District (BART) Implementing Agency: Bay Area Rapid Transit District (BART)

Project Name: BART to Livermore Extension - Develop EIR/EIS

Description: BART - Develop Draft Environmental Impact Report/Environmental Impact Statement (DEIR/EIS) for the BART to Livermore

Extension Project (Proposed Project).

Air Quality Exempt Code: 4.01 - EXEMPT (40 CFR 93.126) - Planning and technical studies

Route: Post Mile From: Post Mile To: Toll Credits:

| | All funding in thousands of | dollars | | | | | | |
|----------|------------------------------------|-------------|------------|------------|------------|------------|--------------|------------------|
| Phase | Fund Source | Prior Years | FY 2016/17 | FY 2017/18 | FY 2018/19 | FY 2019/20 | Future Years | Total Programmed |
| PE | AB1171-AB144 | \$ 8,600 | | | | | | \$ 8,600 |
| PE | SALESTAX-MEASURE | \$ 6,199 | | | | | | \$ 6,199 |
| Total Pr | Total Programmed Funding: \$14,799 | | | | | | | \$ 14,799 |

TIP ID: **ALA130032** County: Alameda System: Transit RTP ID: 240182 CTIPS ID: 20600005765

Sponsor: Bay Area Rapid Transit District (BART) Implementing Agency: Bay Area Rapid Transit District (BART)

Project Name: BART Metro Priority Track Elements

Description: BART: In Lafayette, Dublin and Millbrae: Provide three critical track extensions in order to provide the BART system with

additional operational flexibility and additional capacity, all within existing right-of-way.

Air Quality Exempt Code: NON-EXEMPT

Route: Post Mile From: Post Mile To: Toll Credits:

| | All funding in thousand | ds of dollars | | | | | | |
|-----------|-------------------------|---------------|------------|------------|------------|------------|--------------|------------------|
| Phase | Fund Source | Prior Years | FY 2016/17 | FY 2017/18 | FY 2018/19 | FY 2019/20 | Future Years | Total Programmed |
| PE | OTHER LOCAL | | \$ 2,213 | | | | | \$ 2,213 |
| PE | STP | \$ 1,539 | | | | | | \$ 1,539 |
| CON | CMAQ | \$ 40 | | | | | | \$ 40 |
| CON | OTHER LOCAL | | \$ 2,828 | | | | | \$ 2,828 |
| CON | STP | \$ 1,880 | | | | | | \$ 1,880 |
| Total Pro | ogrammed Funding: | \$ 3,459 | \$ 5,041 | | | | | \$ 8,500 |

TIP ID: ALA150030 County: Alameda System: Transit RTP ID: 94525 CTIPS ID: 20600005970 Sponsor: Bay Area Rapid Transit District (BART) Implementing Agency: Bay Area Rapid Transit District (BART)

Project Name: Ladders of Opportunity - Careers in Transit

Description: BART: Implement new Transit Career Ladders Training Program to improve training access for traditionallyunderrepresented

individuals by developing streamlined pathways into transportation employment

Air Quality Exempt Code: 4.02 - EXEMPT (40 CFR 93.126) - Grants for training and research programs

Route: Post Mile From: Post Mile To: Toll Credits:

| | All funding in thousand | s of dollars | | | | | | |
|-----------------------------------|-------------------------|--------------|------------|------------|------------|------------|--------------|------------------|
| Phase | Fund Source | Prior Years | FY 2016/17 | FY 2017/18 | FY 2018/19 | FY 2019/20 | Future Years | Total Programmed |
| CON | OTHER FEDERAL | \$ 750 | | | | | | \$ 750 |
| CON | OTHER LOCAL | \$ 750 | | | | | | \$ 750 |
| Total Programmed Funding: \$1,500 | | | | | | | \$ 1,500 | |



Draft 2017 TIP S4 -6 June 17,2016

Bay Area Rapid Transit District (BART)

TIP ID: BRT030004 County: Regional System: Transit RTP ID: 94525 CTIPS ID: 20600002658

Sponsor: Bay Area Rapid Transit District (BART) Bay Area Rapid Transit District (BART) Implementing Agency:

Project Name: **BART Train Control Renovation**

BART: Replace obsolete elements and subsystems of the train control system. Description:

2.08 - EXEMPT (40 CFR 93.126) - Reconstruction or renovation of transit buildings and structures (e.g., rail or Air Quality Exempt Code:

bus buildings, storage and maintenance facilities, stations, terminals, and ancillary structures) Post Mile To: Toll Credits:

Route: Post Mile From: All funding in thousands of dollars FY 2016/17 FY 2017/18 FY 2018/19 FY 2019/20 Phase Prior Years Future Years Total Programmed Fund Source PSE \$ 400 \$ 400 CON 5307 \$ 31 702 \$ 31,702 CON 5309 \$ 78,297 \$ 78,297 CON 5337 \$ 50.000 \$50,000 CON BT \$ 10.278 \$ 10,278 CON OTHER LOCAL \$ 31,800 \$ 31.800 CON PROP \$ 17,500 \$ 17 500 \$ 219,977 Total Programmed Funding: \$ 219,977

TIP ID: BRT030005 System: Transit RTP ID: 94525 CTIPS ID: 20600002659 County: Regional

Sponsor: Bay Area Rapid Transit District (BART) Implementing Agency: Bay Area Rapid Transit District (BART)

BART: Traction Power System Renovation

BART: System wide: Replace obsolete elements and subsystems of the traction power system to maintain and improve Description:

reliability and safety

2.08 - EXEMPT (40 CFR 93.126) - Reconstruction or renovation of transit buildings and structures (e.g., rail or Air Quality Exempt Code:

bus buildings, storage and maintenance facilities, stations, terminals, and ancillary structures)

Post Mile From: Post Mile To: Toll Credits: Route:

All funding in thousands of dollars FY 2016/17 FY 2017/18 FY 2018/19 FY 2019/20 Future Years Phase Fund Source Prior Years Total Programmed PSE вт \$1,722 \$1,722 CON 5307 \$ 11,603 \$ 11,603 CON 5309 \$ 93.217 \$ 93.217 \$ 43,000 CON 5337 \$ 43,000 CON \$ 4.000 вт \$4,000 CON OTHER LOCAL \$ 29,783 \$ 29,783 \$ 183,325 Total Programmed Funding: \$ 183,325

TIP ID: BRT97100B System: Transit RTP ID: 94525 CTIPS ID: 20600003700 County: Regional Bay Area Rapid Transit District (BART) Implementing Agency: Bay Area Rapid Transit District (BART)

Project Name: BART: Rail, Way and Structures Program

Description: BART: Systemwide; Replace worn out mainline rail and make other timely reinvestments in way.

Air Quality Exempt Code: 2.09 - EXEMPT (40 CFR 93.126) - Rehabilitation or reconstruction of track structures, track, and trackbed in

existing rights-of-way

Post Mile From: Post Mile To: Route: Toll Credits:

| | All funding in thousand | ds of dollars | | | | | | |
|----------|-------------------------------------|---------------|------------|------------|------------|------------|--------------|------------------|
| Phase | Fund Source | Prior Years | FY 2016/17 | FY 2017/18 | FY 2018/19 | FY 2019/20 | Future Years | Total Programmed |
| CON | 5307 | \$ 28,450 | | | | | | \$ 28,450 |
| CON | 5309 | \$ 81,094 | | | | | | \$ 81,094 |
| CON | 5337 | \$ 45,902 | | | | | | \$ 45,902 |
| CON | BT | \$ 4,000 | | | | | | \$ 4,000 |
| CON | OTHER LOCAL | \$ 31,886 | | | | | | \$ 31,886 |
| Total Pr | Total Programmed Funding: \$191,331 | | | | | | | \$ 191,331 |

TIP ID: BRT99T01B County: Regional System: Transit RTP ID: 94525 CTIPS ID: 20600003701

Bay Area Rapid Transit District (BART) Sponsor: Bay Area Rapid Transit District (BART) Implementing Agency:

Project Name: ADA Paratransit Capital Accessibility Improve

BART: At various stations: Capital Access Improvements Program including, station elevator improvements, installation of Description:

hands-free emergency telephones, and tactile stair tread replacement Air Quality Exempt Code: 2.01 - EXEMPT (40 CFR 93.126) - Operating assistance to transit agencies

Route: Post Mile From: Post Mile To:

Toll Credits:

| | All funding in thousands of dollars | | | | | | | |
|----------|-------------------------------------|-------------|------------|------------|------------|------------|--------------|------------------|
| Phase | Fund Source | Prior Years | FY 2016/17 | FY 2017/18 | FY 2018/19 | FY 2019/20 | Future Years | Total Programmed |
| CON | 5307 | \$ 29,903 | | | | | | \$ 29,903 |
| CON | 5337 | \$ 2,727 | | | | | | \$ 2,727 |
| CON | BT | \$ 1,000 | | | | | | \$ 1,000 |
| CON | OTHER LOCAL | \$ 7,185 | | | | | | \$ 7,185 |
| Total Pr | Total Programmed Funding: \$40,816 | | | | | | | \$ 40,816 |



S4 -7 Draft 2017 TIP June 17,2016

Bay Area Rapid Transit District (BART)

TIP ID: **CC-050025** County: Contra Costa System: Transit RTP ID: 21211 CTIPS ID: 20600003385

Sponsor: Bay Area Rapid Transit District (BART) Implementing Agency: Bay Area Rapid Transit District (BART)

Project Name: E-BART - East Contra Costa Rail Extension

Description: Pittsburg/Antioch: East Contra Costa County; Extend Rail Service from the Pittsburg/Bay Point Station into eastern Contra

Costa County

Air Quality Exempt Code: NON-EXEMPT

Route: Post Mile From: Post Mile To: Toll Credits:

| | All funding in thousands of o | dollars | | | | | | |
|----------|-------------------------------|-------------|------------|------------|------------|------------|--------------|------------------|
| Phase | Fund Source | Prior Years | FY 2016/17 | FY 2017/18 | FY 2018/19 | FY 2019/20 | Future Years | Total Programmed |
| ENV | BT | \$ 16,650 | | | | | | \$ 16,650 |
| ENV | OTHER LOCAL | \$ 1,000 | | | | | | \$ 1,000 |
| ENV | RIP | \$ 250 | | | | | | \$ 250 |
| ENV | TCRP | \$ 5,000 | | | | | | \$ 5,000 |
| PSE | BT | \$ 26,700 | | | | | | \$ 26,700 |
| PSE | PROP | \$ 9,000 | | | | | | \$ 9,000 |
| ROW | AB1171-AB144 | \$ 75,890 | | | | | | \$ 75,890 |
| ROW | BT | \$ 30,500 | | | | | | \$ 30,500 |
| CON | AB1171-AB144 | \$ 39,110 | | | | | | \$ 39,110 |
| CON | BT | \$ 74,150 | | | | | | \$ 74,150 |
| CON | OTHER LOCAL | \$ 19,000 | | | | | | \$ 19,000 |
| CON | PROP | \$ 27,661 | | | | | | \$ 27,661 |
| CON | SALESTAX-MEASURE | \$ 135,000 | | | | | | \$ 135,000 |
| Total Pr | ogrammed Funding: | \$ 459,911 | | | | | | \$ 459,911 |

TIP ID: **CC-110082** County: Contra Costa System: Transit RTP ID: 240457 CTIPS ID: 20600005319

Sponsor: Bay Area Rapid Transit District (BART) Implementing Agency: Bay Area Rapid Transit District (BART)

Project Name: Walnut Creek BART TOD Access Improvements

Description: Walnut Creek: In the vicinity of the Walnut Creek BART Station: construct public access improvements that are part of the

proposed transit-oriented development

Air Quality Exempt Code: 4.12 - EXEMPT (40 CFR 93.126) - Transportation enhancement activities (except rehabilitation and operation of

historic transportation buildings, structures, or facilities)

Post Mile To: Toll Credits: Route: Post Mile From: All funding in thousands of dollars FY 2016/17 FY 2017/18 FY 2018/19 FY 2019/20 Phase Fund Source Prior Years Future Years Total Programmed CON OTHER LOCAL \$ 3,850 \$ 3,850 CON RIP \$ 5.300 \$ 5.300 \$ 9.150 \$ 9,150 Total Programmed Funding

TIP ID: CC-130002 County: Contra Costa System: Transit RTP ID: 21211 CTIPS ID: 20600005548

Sponsor: Bay Area Rapid Transit District (BART) Implementing Agency: Bay Area Rapid Transit District (BART)

Project Name: eBART Railroad Avenue Station

Description: Pittsburg: on eBART corridor at Railroad AVe: Design and construction of station

Air Quality Exempt Code: NON-EXEMPT

Route: 4 Post Mile From: Post Mile To: Toll Credits:

| | All funding in thousands of o | dollars | | | | | | |
|-----------|-------------------------------|-------------|------------|------------|------------|------------|--------------|------------------|
| Phase | Fund Source | Prior Years | FY 2016/17 | FY 2017/18 | FY 2018/19 | FY 2019/20 | Future Years | Total Programmed |
| PSE | BT | \$ 500 | | | | | | \$ 500 |
| PSE | OTHER LOCAL | \$ 500 | | | | | | \$ 500 |
| PSE | SALESTAX-MEASURE | \$ 500 | | | | | | \$ 500 |
| CON | OTHER LOCAL | | \$ 9,500 | | | | | \$ 9,500 |
| CON | SALESTAX-MEASURE | | \$ 2,400 | | | | | \$ 2,400 |
| Total Pro | ogrammed Funding: | \$ 1,500 | \$ 11,900 | | | | | \$ 13,400 |

TIP ID: **CC-130048** County: Contra Costa System: Transit RTP ID: 94525 CTIPS ID: 20600005819

Sponsor: Bay Area Rapid Transit District (BART) Implementing Agency: Bay Area Rapid Transit District (BART)

Project Name: BART Station Modernization Program

Description: All BART Stations: Implement station access improvements, upgrade of lighting, elevator, escalator, stairs, railings, station

agent booth, roof, walls, painting, and noise reduction.

Air Quality Exempt Code: 4.12 - EXEMPT (40 CFR 93.126) - Transportation enhancement activities (except rehabilitation and operation of

historic transportation buildings, structures, or facilities)

Route: Post Mile From: Post Mile To: Toll Credits: \$ 1,918,472

All funding in thousands of dollars

| | All funding in thousands | of dollars | | | | | | |
|--------------------------------------|--------------------------|-------------|------------|------------|------------|------------|--------------|------------------|
| Phase | Fund Source | Prior Years | FY 2016/17 | FY 2017/18 | FY 2018/19 | FY 2019/20 | Future Years | Total Programmed |
| PSE | PROP | \$ 3,500 | | | | | | \$ 3,500 |
| CON | PROP | \$ 201,751 | | | | | | \$ 201,751 |
| CON | RIP | | | | | | \$ 16,726 | \$ 16,726 |
| Total Programmed Funding: \$ 205,251 | | | | | | \$ 16,726 | \$ 221,977 | |



Draft 2017 TIP S4 -8 June 17,2016

Bay Area Rapid Transit District (BART)

TIP ID: CC-150019 County: Contra Costa System: Transit RTP ID: 94525 CTIPS ID: null

Sponsor: Bay Area Rapid Transit District (BART) Implementing Agency: Bay Area Rapid Transit District (BART)

Project Name: Concord Yard Wheel Truing Facility

Description: BART: Concord Yard: Construct a wheel truing facility which will house a dual-guage wheel truing machine to service both

BART and eBART vehicle wheels.

Air Quality Exempt Code: 2.04 - EXEMPT (40 CFR 93.126) - Purchase of office, shop, and operating equipment for existing facilities

Route: Post Mile From: Post Mile To: Toll Credits:

| Dhara | All funding in thousand | | FY 2016/17 | FY 2017/18 | FY 2018/19 | FY 2019/20 | Fortuna Marana | Total Day was as a |
|----------------------------------|-------------------------|-------------|-------------|-------------|-------------|-------------|----------------|--------------------|
| Phase | Fund Source | Prior Years | 1 1 2010/17 | 1 1 2017/10 | 1 1 2010/19 | 1 1 2019/20 | Future Years | Total Programmed |
| PE | OTHER LOCAL | \$ 928 | | | | | | \$ 928 |
| CON | OTHER LOCAL | | \$ 5,906 | | | | | \$ 5,906 |
| CON | STP | | \$ 7,165 | | | | | \$ 7,165 |
| Total Programmed Funding: \$ 928 | | \$ 13,072 | | | | | \$ 14,000 | |

TIP ID: **REG050020** County: Regional System: Transit RTP ID: 94525 CTIPS ID: 20600003832 Sponsor: Bay Area Rapid Transit District (BART) Implementing Agency: Bay Area Rapid Transit District (BART)

Project Name: BART Car Exchange (Preventive Maintenance)

Description: BART: Preventive maintenance program, including maintenance of rail cars and other system components in exchange for

local funds to the BART car replacement reserve.

Air Quality Exempt Code: 2.03 - EXEMPT (40 CFR 93.126) - Rehabilitation of transit vehicles

Route: Post Mile From: Post Mile To: Toll Credits:

| | All funding in thousand | ls of dollars | | | | | | |
|-----------|------------------------------------|---------------|------------|------------|------------|------------|--------------|------------------|
| Phase | Fund Source | Prior Years | FY 2016/17 | FY 2017/18 | FY 2018/19 | FY 2019/20 | Future Years | Total Programmed |
| CON | 5307 | \$ 69,143 | | | | | | \$ 69,143 |
| CON | 5309 | \$ 1,000 | | | | | | \$ 1,000 |
| CON | 5337 | \$ 228,961 | | | | | | \$ 228,961 |
| CON | OTHER LOCAL | \$ 87,232 | | | | | | \$ 87,232 |
| CON | RTP-LRP | | | | | | \$ 194,491 | \$ 194,491 |
| CON | STP | \$ 93,558 | | | | | | \$ 93,558 |
| Total Pro | otal Programmed Funding: \$479,894 | | | | | | \$ 194,491 | \$ 674,385 |

TIP ID: **REG090037** County: Regional System: Transit RTP ID: 94525 CTIPS ID: 20600004447

Sponsor: Bay Area Rapid Transit District (BART) Implementing Agency: Bay Area Rapid Transit District (BART)

Project Name: BART: Railcar Procurement Program

Description: BART: Procure 790 Railcars (includes the replacement of 669 Railcars)

Air Quality Exempt Code: NON-EXEMPT

Route: Post Mile From: Post Mile To: Toll Credits:

| | All funding in thousands of dollars | | | | | | | |
|----------|--------------------------------------|-------------|------------|------------|------------|------------|--------------|------------------|
| Phase | Fund Source | Prior Years | FY 2016/17 | FY 2017/18 | FY 2018/19 | FY 2019/20 | Future Years | Total Programmed |
| CON | 5307 | \$ 44,060 | | | | | | \$ 44,060 |
| CON | 5309 | \$ 22,566 | | | | | | \$ 22,566 |
| CON | 5337 | \$ 2,000 | | | | | | \$ 2,000 |
| CON | OTHER LOCAL | \$ 170,752 | | \$ 229,264 | \$ 279,107 | | | \$ 679,123 |
| CON | RTP-LRP | | | | | | \$ 1,280,323 | \$ 1,280,323 |
| Total Pr | Total Programmed Funding: \$ 239,378 | | | \$ 229,264 | \$ 279,107 | | \$ 1,280,323 | \$ 2,028,072 |

TIP ID: **REG150005** County: Regional System: Transit RTP ID: 21011 CTIPS ID: 20600005971

Sponsor: Bay Area Rapid Transit District (BART) Implementing Agency: Bay Area Rapid Transit District (BART)

Project Name: Transit-Oriented Development Pilot Planning Progra

Description: Oakland and San Francisco: Develop a comprehensive TOD strategy that fills the remaining gaps in transportation

management and development implementation in the Transbay corridor

Air Quality Exempt Code: 4.01 - EXEMPT (40 CFR 93.126) - Planning and technical studies

Route: Post Mile From: Post Mile To: Toll Credits:

| | All funding in thousands | of dollars | | | | | | |
|-----------------------------------|--------------------------|-------------|------------|------------|------------|------------|--------------|------------------|
| Phase | Fund Source | Prior Years | FY 2016/17 | FY 2017/18 | FY 2018/19 | FY 2019/20 | Future Years | Total Programmed |
| PE | OTHER FEDERAL | \$ 1,100 | | | | | | \$ 1,100 |
| PE | OTHER LOCAL | \$ 320 | | | | | | \$ 320 |
| Total Programmed Funding: \$1,420 | | | | | | | \$ 1,420 | |



Draft 2017 TIP S4 -9 June 17,2016

Bay Area Rapid Transit District (BART)

TIP ID: SF-050014 County: San Francisco System: Transit RTP ID: 94525 CTIPS ID: 20600003461

Sponsor: Bay Area Rapid Transit District (BART) Implementing Agency: Bay Area Rapid Transit District (BART)

Project Name: BART/MUNI Direct Connection Platform

Description: BART/MUNI: Powell Street Station: Provide a direct connection between BART & MUNI.

Air Quality Exempt Code: 3.02 - EXEMPT (40 CFR 93.126) - Bicycle and pedestrian facilities

Route: Post Mile From: Post Mile To: Toll Credits:

| | All funding in thousands of o | dollars | | | | | | |
|---------------------------|-------------------------------|-------------|------------|------------|------------|------------|--------------|------------------|
| Phase | Fund Source | Prior Years | FY 2016/17 | FY 2017/18 | FY 2018/19 | FY 2019/20 | Future Years | Total Programmed |
| CON | BT | | \$ 3,000 | | | | | \$ 3,000 |
| Total Programmed Funding: | | | \$ 3,000 | | | | | \$ 3,000 |

TIP ID: SF-110044 County: San Francisco System: Transit RTP ID: 94525 CTIPS ID: 20600005373

Sponsor: Bay Area Rapid Transit District (BART) Implementing Agency: Bay Area Rapid Transit District (BART)

Project Name: Regional Real-Time Transit Information at BART

Description: In downtown Oakland and downtown San Francisco: at six key intermodal BART stations: add additional real time transit

information displays

Air Quality Exempt Code: 4.11 - EXEMPT (40 CFR 93.126) - Directional and informational signs

Route: Post Mile From: Post Mile To: Toll Credits:

| | All funding in thousar | nds of dollars | | | | | | |
|----------|-----------------------------------|----------------|------------|------------|------------|------------|--------------|------------------|
| Phase | Fund Source | Prior Years | FY 2016/17 | FY 2017/18 | FY 2018/19 | FY 2019/20 | Future Years | Total Programmed |
| PE | OTHER LOCAL | \$ 440 | | | | | | \$ 440 |
| CON | 5309 | \$ 3,168 | | | | | | \$ 3,168 |
| CON | OTHER LOCAL | \$ 792 | | | | | | \$ 792 |
| Total Pr | Total Programmed Funding: \$4,400 | | | | | | | \$ 4,400 |

TIP ID: **SM-050005** County: San Mateo System: Transit RTP ID: 94525 CTIPS ID: 20600002962

Sponsor: Bay Area Rapid Transit District (BART) Implementing Agency: Bay Area Rapid Transit District (BART)

Project Name: BART: Preventive Maintenance

Description: BART: Systemwide; Preventive Maintenance

Air Quality Exempt Code: 2.03 - EXEMPT (40 CFR 93.126) - Rehabilitation of transit vehicles

Route: Post Mile From: Post Mile To: Toll Credits:

| | All funding in thousan | ds of dollars | | | | | | |
|----------|------------------------------------|---------------|------------|------------|------------|------------|--------------|------------------|
| Phase | Fund Source | Prior Years | FY 2016/17 | FY 2017/18 | FY 2018/19 | FY 2019/20 | Future Years | Total Programmed |
| CON | 5307 | \$ 21,886 | | | | | | \$ 21,886 |
| CON | OTHER LOCAL | \$ 5,472 | | | | | | \$ 5,472 |
| CON | ST-STP | \$ 5,856 | | | | | | \$ 5,856 |
| Total Pr | Total Programmed Funding: \$33,214 | | | | | | | \$ 33,214 |

TIP ID: SM-130029 County: San Mateo System: Transit RTP ID: 94525 CTIPS ID: 20600005817 Sponsor: Bay Area Rapid Transit District (BART) Implementing Agency: Bay Area Rapid Transit District (BART)

Project Name: Daly City BART Station Intermodal Improvements

Description: Daly City: At Daly City BART Station: Improve transit operations; pedestrian & bicycle access; and safety & patron experience

Air Quality Exempt Code: 5.06 - EXEMPT (40 CFR 93.127) - Bus terminals and transfer points

Route: Post Mile From: Post Mile To: Toll Credits:

| | All funding in thousands of | dollars | | | | | | |
|----------|-----------------------------|-------------|------------|------------|------------|------------|--------------|------------------|
| Phase | Fund Source | Prior Years | FY 2016/17 | FY 2017/18 | FY 2018/19 | FY 2019/20 | Future Years | Total Programmed |
| PSE | SALESTAX-MEASURE | \$ 550 | | | | | | \$ 550 |
| CON | PROP | | \$ 350 | | | | | \$ 350 |
| CON | RIP | | \$ 200 | | | | | \$ 200 |
| Total Pr | ogrammed Funding: | \$ 550 | \$ 550 | | | | | \$ 1,100 |



Draft 2017 TIP S4 -10 June 17,2016



Caltrain

TIP ID: REG090051 County: Regional System: Transit RTP ID: 22481 CTIPS ID: 20600004495

Sponsor: Caltrain Implementing Agency: Caltrain

Project Name: Caltrain: Revenue Vehicle Rehab Program

Description: Caltrain: Systemwide: The Revenue Vehicle Rehab Program provides overhauls and repairs/replacements to key components

of the Caltrain rolling stock to maintain it in a state of good repair and to extend the useful life of the fleet.

2.03 - EXEMPT (40 CFR 93.126) - Rehabilitation of transit vehicles Air Quality Exempt Code:

Post Mile From: Post Mile To: Toll Credits:

| | All funding in thousar | nds of dollars | | | | | | |
|----------|-----------------------------------|----------------|------------|------------|------------|------------|--------------|------------------|
| Phase | Fund Source | Prior Years | FY 2016/17 | FY 2017/18 | FY 2018/19 | FY 2019/20 | Future Years | Total Programmed |
| CON | 5307 | \$ 6,697 | | | | | | \$ 6,697 |
| CON | 5309 | \$ 13 | | | | | | \$ 13 |
| CON | 5337 | \$ 166 | | | | | | \$ 166 |
| CON | OTHER LOCAL | \$ 1,720 | | | | | | \$ 1,720 |
| Total Pr | Total Programmed Funding: \$8,596 | | | | | | | \$ 8,596 |

TIP ID: REG110030 County: Regional System: Transit RTP ID: 21627 CTIPS ID: 20600005315

Sponsor: Caltrain Implementing Agency: Caltrain

Project Name: Caltrain Positive Train Control System

Description: CBOSS/PTC is an advanced train control system that allows for automated collision prevention, improved manual collision

prevention, and improved headways. The FRA has mandated PTC be in place by December 2015.

Air Quality Exempt Code: 2.06 - EXEMPT (40 CFR 93.126) - Construction or renovation of power, signal, and communications systems

Post Mile From: Post Mile To: Route: Toll Credits:

| | All funding in thousands of o | dollars | | | | | | |
|----------|------------------------------------|-------------|------------|------------|------------|------------|--------------|------------------|
| Phase | Fund Source | Prior Years | FY 2016/17 | FY 2017/18 | FY 2018/19 | FY 2019/20 | Future Years | Total Programmed |
| PE | 5307 | \$ 11,280 | | | | | | \$ 11,280 |
| PE | OTHER FEDERAL | \$ 17,250 | | | | | | \$ 17,250 |
| PE | OTHER LOCAL | \$ 8,760 | | | | | | \$ 8,760 |
| PE | PROP | \$ 9,260 | | | | | | \$ 9,260 |
| PE | SALESTAX-MEASURE | \$ 6,300 | | | | | | \$ 6,300 |
| CON | 5307 | \$ 7,309 | | | | | | \$ 7,309 |
| CON | 5309 | \$ 8,844 | | | | | | \$ 8,844 |
| CON | FED-DISC | \$ 2,830 | | | | | | \$ 2,830 |
| CON | OTHER LOCAL | \$ 55,067 | | | | | | \$ 55,067 |
| CON | PROP | \$ 104,100 | | | | | | \$ 104,100 |
| Total Pr | otal Programmed Funding: \$231,000 | | | | | | | \$ 231,000 |

TIP ID: **REG150006** County: Regional System: Transit RTP ID: 22481 CTIPS ID: null Caltrain

Implementing Agency:

Sponsor: Caltrain Project Name: Caltrain Station Management Toolbox

Description: Caltrain: Systemwide: Develop tools to plan for transit-oriented development and multi-modal access improvements along the

corridor. (Other Federal funds are FTA TOD Planning Program funds)

4.01 - EXEMPT (40 CFR 93.126) - Planning and technical studies Air Quality Exempt Code:

Route: Post Mile From: Post Mile To: Toll Credits:

| | All funding in thousands | s of dollars | | | | | | |
|----------|----------------------------------|--------------|------------|------------|------------|------------|--------------|------------------|
| Phase | Fund Source | Prior Years | FY 2016/17 | FY 2017/18 | FY 2018/19 | FY 2019/20 | Future Years | Total Programmed |
| PE | OTHER FEDERAL | \$ 600 | | | | | | \$ 600 |
| PE | OTHER LOCAL | \$ 150 | | | | | | \$ 150 |
| Total Pr | Total Programmed Funding: \$ 750 | | | | | | | \$ 750 |



S4 -11 Draft 2017 TIP June 17,2016

Caltrain

TIP ID: **SF-010028** County: San Mateo System: Transit RTP ID: 21627 CTIPS ID: 20600002151

Sponsor: Caltrain Implementing Agency: Caltrain

Project Name: Caltrain Electrification

Description: Caltrain: From San Francisco to Gilroy: Electrification of the caltrain corridor from San Francisco to Tamien, including

caternary poles, wires, power supply, track and signals, and Electric Multiple Units (EMU's).

Air Quality Exempt Code: 2.06 - EXEMPT (40 CFR 93.126) - Construction or renovation of power, signal, and communications systems

Route: Post Mile From: Post Mile To: Toll Credits:

| | All funding in thousands | s of dollars | | | | | | |
|-----------|--------------------------|--------------|------------|------------|------------|------------|--------------|------------------|
| Phase | Fund Source | Prior Years | FY 2016/17 | FY 2017/18 | FY 2018/19 | FY 2019/20 | Future Years | Total Programmed |
| ENV | 5309 | \$ 3,660 | | | | | | \$ 3,660 |
| ENV | OTHER LOCAL | \$ 2,455 | | | | | | \$ 2,455 |
| ENV | STP | \$ 12,000 | | | | | | \$ 12,000 |
| PE | 5309 | \$ 72,957 | | | | | | \$ 72,957 |
| PE | OTHER LOCAL | \$ 8,545 | | | | | | \$ 8,545 |
| PSE | 5337 | \$ 5,235 | | | | | | \$ 5,235 |
| PSE | CMAQ | \$ 4,000 | | | | | | \$ 4,000 |
| PSE | OTHER LOCAL | \$ 1,309 | | | | | | \$ 1,309 |
| PSE | PROP | \$ 4,500 | | | | | | \$ 4,500 |
| CON | CARB | \$ 20,000 | | | | | | \$ 20,000 |
| CON | OTHER LOCAL | | \$ 10,627 | | | | | \$ 10,627 |
| CON | PROP | \$ 200,400 | \$ 119,500 | \$ 295,600 | | | | \$ 615,500 |
| CON | RTP-LRP | | | | | | \$ 851,213 | \$ 851,213 |
| Total Pro | ogrammed Funding: | \$ 335,060 | \$ 130,127 | \$ 295,600 | | | \$ 851,213 | \$ 1,612,000 |

TIP ID: **SM-010054** County: San Mateo System: Transit RTP ID: 22481 CTIPS ID: 20600002273

Sponsor: Caltrain Implementing Agency: Caltrain

Project Name: San Mateo Bridges Replacement

Description: City of San Mateo: Caltrain Corridor - Reconstruct existing Poplar, Santa Inez, Monte Diablo and Tilton railroad grade

separation structures, including replacing the bridge decks, project is phased

Air Quality Exempt Code: 1.01 - EXEMPT (40 CFR 93.126) - Railroad/highway crossing

Route: Post Mile From: Post Mile To: Toll Credits:

All funding in thousands of dollars FY 2016/17 Phase Fund Source Prior Years FY 2017/18 FY 2018/19 FY 2019/20 Future Years Total Programmed OTHER LOCAL ENV \$ 190 \$ 190 **ENV** TCRP \$ 250 \$ 250 PE OTHER LOCAL \$ 72 \$ 72 OTHER LOCAL PSE \$ 1.900 \$1,900 PSF TCRP \$ 3,000 \$ 3.000 CON 5337 \$ 11,608 \$11,608 OTHER LOCAL CON \$ 2,902 \$2,902 CON PROP \$ 10,445 \$ 10,445 \$ 1,211 RTP-LRP CON \$ 1,211 CON TCRP \$11,000 \$11,000 \$ 42,577 Total Programmed Funding: \$ 1.211 \$ 41 366

TIP ID: SM-03006B County: Regional System: Transit RTP ID: 22481 CTIPS ID: 20600003912

Sponsor: Caltrain Implementing Agency: Caltrain

Project Name: Caltrain: Systemwide Track Rehab & Related Struct.

Description: Caltain: Replace jointed rail and upgrade existing main line track and related civil structures on the Caltrain Corridor.

Air Quality Exempt Code: 2.09 - EXEMPT (40 CFR 93.126) - Rehabilitation or reconstruction of track structures, track, and trackbed in

existing rights-of-way
Post Mile From: Post Mile To:

All funding in thousands of dollars FY 2016/17 FY 2017/18 FY 2018/19 FY 2019/20 Phase Fund Source Prior Years Future Years Total Programmed CON \$ 10,378 5307 \$ 10,378 CON 5309 \$ 64 679 \$ 64.679 CON 5337 \$ 17,683 \$ 17,683 CON вт \$ 2,167 \$ 2,167 CON OTHER LOCAL \$ 18.312 \$ 18,312 CON SALESTAX-MEASURE \$ 5,098 \$ 5,098 \$ 118,316 Total Programmed Funding: \$ 118.316



Route:

Draft 2017 TIP S4 -12 June 17,2016

Toll Credits:

Caltrain

TIP ID: **SM-050040** County: San Mateo System: Transit RTP ID: 22481 CTIPS ID: 20600003625

Sponsor: Caltrain Implementing Agency: Caltrain

Project Name: Caltrain: ADA Operating Set-aside

Description: Caltrain: ADA Paratransit Operating assistance set-aside

Air Quality Exempt Code: 2.01 - EXEMPT (40 CFR 93.126) - Operating assistance to transit agencies

Route: Post Mile From: Post Mile To: Toll Credits:

| | All funding in thousar | nds of dollars | | | | | | |
|----------|-----------------------------------|----------------|------------|------------|------------|------------|--------------|------------------|
| Phase | Fund Source | Prior Years | FY 2016/17 | FY 2017/18 | FY 2018/19 | FY 2019/20 | Future Years | Total Programmed |
| CON | 5307 | \$ 79 | | | | | | \$ 79 |
| CON | OTHER LOCAL | \$ 1,462 | | | | | | \$ 1,462 |
| Total Pr | Total Programmed Funding: \$1,542 | | | | | | | \$ 1,542 |

TIP ID: SM-050041 County: Regional System: Transit RTP ID: 22481 CTIPS ID: 20600003626

Sponsor: Caltrain Implementing Agency: Caltrain

Project Name: Caltrain: Signal/Communication Rehab. & Upgrades

Description: Caltrain: Systemwide: Rehabilitate existing signal system and upgrade/replace communication equipment.

Air Quality Exempt Code: 2.06 - EXEMPT (40 CFR 93.126) - Construction or renovation of power, signal, and communications systems

Route: Post Mile From: Post Mile To: Toll Credits:

| | All funding in thousan | ids of dollars | | | | | | |
|----------|------------------------------------|----------------|------------|------------|------------|------------|--------------|------------------|
| Phase | Fund Source | Prior Years | FY 2016/17 | FY 2017/18 | FY 2018/19 | FY 2019/20 | Future Years | Total Programmed |
| CON | 5307 | \$ 9,495 | | | | | | \$ 9,495 |
| CON | 5309 | \$ 20,751 | | | | | | \$ 20,751 |
| CON | 5337 | \$ 1,713 | | | | | | \$ 1,713 |
| CON | OTHER LOCAL | \$ 8,210 | | | | | | \$ 8,210 |
| Total Pr | Total Programmed Funding: \$40,169 | | | | | | | \$ 40,169 |

TIP ID: **SM-070008** County: San Mateo System: Transit RTP ID: 240048 CTIPS ID: 20600003930

Sponsor: Caltrain Implementing Agency: Caltrain

Project Name: Caltrain South Terminal Phase II and III

Description: Phase II of this project is to construct an additional mainline track and new signal controls just north of Diridon Station. Phase

III is toinstall an additional mainline track and signal controls just south of Diridon Station.

Air Quality Exempt Code: NON-EXEMPT

Route: Post Mile From: Post Mile To: Toll Credits:

| | All funding in thousand | ls of dollars | | | | | | |
|----------|-----------------------------------|---------------|------------|------------|------------|------------|--------------|------------------|
| Phase | Fund Source | Prior Years | FY 2016/17 | FY 2017/18 | FY 2018/19 | FY 2019/20 | Future Years | Total Programmed |
| PE | 5309 | \$ 1,200 | | | | | | \$ 1,200 |
| PE | OTHER LOCAL | \$ 300 | | | | | | \$ 300 |
| CON | PROP | | \$ 14,000 | | | | | \$ 14,000 |
| Total Pr | Total Programmed Funding: \$1.500 | | \$ 14,000 | | | | | \$ 15,500 |

TIP ID: **SM-130026** County: San Mateo System: Transit RTP ID: 22481 CTIPS ID: 20600005771

Sponsor: Caltrain Implementing Agency: Caltrain

Project Name: Caltrain Control Point Installation

Description: Caltrain mainline: In San Carlos: Install a new control point (rail crossover)

Air Quality Exempt Code: 2.09 - EXEMPT (40 CFR 93.126) - Rehabilitation or reconstruction of track structures, track, and trackbed in

existing rights-of-way

Route: Post Mile From: Post Mile To: Toll Credits:

| | All funding in thousand | s of dollars | | | | | | |
|----------|----------------------------------|--------------|------------|------------|------------|------------|--------------|------------------|
| Phase | Fund Source | Prior Years | FY 2016/17 | FY 2017/18 | FY 2018/19 | FY 2019/20 | Future Years | Total Programmed |
| PE | OTHER LOCAL | \$ 1,000 | | | | | | \$ 1,000 |
| PE | STP | \$ 1,376 | | | | | | \$ 1,376 |
| CON | OTHER LOCAL | \$ 190 | | | | | | \$ 190 |
| CON | RTP-LRP | | | | | | \$ 945 | \$ 945 |
| CON | STP | \$ 1,465 | | | | | | \$ 1,465 |
| Total Pr | otal Programmed Funding: \$4,031 | | | | | | \$ 945 | \$ 4,976 |



Draft 2017 TIP S4 -13 June 17,2016

Caltrain

TIP ID: **SM-130027** County: San Mateo System: Transit RTP ID: 22481 CTIPS ID: 20600005773

Sponsor: Caltrain Implementing Agency: Peninsula Corridor Joint Powers Board

Project Name: Caltrain Off-peak Marketing Campaign

Description: Caltrain: Systemwide: Undertake a marketing campaign targeting off-peak ridership Air Quality Exempt Code: 4.01 - EXEMPT (40 CFR 93.126) - Planning and technical studies

Route: Post Mile From: Post Mile To: Toll Credits:

| | All funding in thousa | nds of dollars | | | | | | |
|----------|--------------------------------|----------------|------------|------------|------------|------------|--------------|------------------|
| Phase | Fund Source | Prior Years | FY 2016/17 | FY 2017/18 | FY 2018/19 | FY 2019/20 | Future Years | Total Programmed |
| CON | OTHER LOCAL | \$6 | | | | | | \$6 |
| CON | STP | \$ 44 | | | | | | \$ 44 |
| Total Pr | Total Programmed Funding: \$50 | | | | | | | \$ 50 |

TIP ID: **SM-150007** County: San Mateo System: Transit RTP ID: 22481 CTIPS ID: 20600005959

Sponsor: Caltrain Implementing Agency: Caltrain

Project Name: Map Based Real-Time Train Display for Caltrain.com

Description: Caltrain: Provide map based real-time displays for customers on caltrain.com, and provide open-data for third-party

developers.

Air Quality Exempt Code: 4.01 - EXEMPT (40 CFR 93.126) - Planning and technical studies

Route: Post Mile From: Post Mile To: Toll Credits:

| Phase | All funding in thousands | s of dollars Prior Years | FY 2016/17 | FY 2017/18 | FY 2018/19 | FY 2019/20 | Future Years | Total Programmed |
|--------------------------------|--------------------------|-----------------------------|------------|------------|------------|-------------|--------------|------------------|
| CON | OTHER LOCAL | \$ 6 | 20.0, | 2011/10 | 20.0, .0 | 1 1 2010/20 | Tutule Teals | \$ 6 |
| CON | STP | \$ 44 | | | | | | \$ 44 |
| Total Programmed Funding: \$50 | | | | | | | \$ 50 | |



Draft 2017 TIP S4 -14 June 17,2016



Golden Gate Bridge, Highway and Transit District

TIP ID: MRN010035 County: Marin System: Transit RTP ID: 94572 CTIPS ID: 20600002266

Sponsor: Golden Gate Bridge, Highway and Transit District Golden Gate Bridge, Highway and Implementing Agency:

ACIS Radio Communications System

GGBHTD: Replace radio communications system on agency's bus fleet. Description:

Air Quality Exempt Code: 2.05 - EXEMPT (40 CFR 93.126) - Purchase of operating equipment for vehicles (e.g., radios, fareboxes, lifts,

etc.)

Post Mile From: Post Mile To: Toll Credits: Route:

| | All funding in thousand | ds of dollars | | | | | | |
|----------|------------------------------------|---------------|------------|------------|------------|------------|--------------|------------------|
| Phase | Fund Source | Prior Years | FY 2016/17 | FY 2017/18 | FY 2018/19 | FY 2019/20 | Future Years | Total Programmed |
| CON | 5307 | \$ 10,743 | | | | | | \$ 10,743 |
| CON | CMAQ | \$ 234 | | | | | | \$ 234 |
| CON | OTHER LOCAL | \$ 9,194 | \$ 107 | | | | | \$ 9,302 |
| CON | PROP | \$ 493 | | | | | | \$ 493 |
| CON | STP | | \$ 829 | | | | | \$ 829 |
| Total Pr | Total Programmed Funding: \$20,664 | | \$ 936 | | | | | \$ 21,600 |

TIP ID: MRN030010 RTP ID: 94572 CTIPS ID: 20600002897 County: Marin System: Transit

Golden Gate Bridge, Highway and Transit District Implementing Agency: Golden Gate Bridge, Highway and

Project Name: **GGBHTD: Fixed Guideway Connectors**

Description: Golden Gate Ferry: This project will replace/rehab fixed guideway connectors such as floats, floating barges, ramps, and

gangways throughout the system

\$ 38 296

Air Quality Exempt Code: 2.08 - EXEMPT (40 CFR 93.126) - Reconstruction or renovation of transit buildings and structures (e.g., rail or

bus buildings, storage and maintenance facilities, stations, terminals, and ancillary structures) Post Mile To: Toll Credits: Post Mile From:

All funding in thousands of dollars FY 2016/17 FY 2017/18 FY 2019/20 Phase Fund Source Prior Years FY 2018/19 Future Years Total Programmed CON \$ 11,931 1064 \$ 11.931 CON \$ 2,058 5307 \$ 2 058 CON 5309 \$ 9,542 \$ 9,542 CON 5337 \$ 4,000 \$ 4,000 CON FED-DISC \$3,200 \$3,200 OTHER LOCAL CON \$ 7,565 \$ 7,565 \$ 38,296

RTP ID: 94572 CTIPS ID: 20600003591 TIP ID: MRN050025 County: Marin System: Transit

Golden Gate Bridge, Highway and Transit District Implementing Agency: Golden Gate Bridge, Highway and

GGBHTD: Facilities Rehabilitation Project Name:

Description: GGBHTD: Rehabilitate agency's maintenance and operating facilities and replace heavy duty operating and maintenance

equipment.

2.08 - EXEMPT (40 CFR 93.126) - Reconstruction or renovation of transit buildings and structures (e.g., rail or Air Quality Exempt Code:

bus buildings, storage and maintenance facilities, stations, terminals, and ancillary structures)

Toll Credits: Route: Post Mile From: Post Mile To:

| | All funding in thousan | ds of dollars | | | | | | |
|----------|-------------------------------------|---------------|------------|------------|------------|------------|--------------|------------------|
| Phase | Fund Source | Prior Years | FY 2016/17 | FY 2017/18 | FY 2018/19 | FY 2019/20 | Future Years | Total Programmed |
| CON | 1064 | \$ 2,400 | | | | | | \$ 2,400 |
| CON | 5307 | \$ 13,220 | | | | | | \$ 13,220 |
| CON | OTHER LOCAL | \$ 4,270 | | | | | | \$ 4,270 |
| Total Pr | Total Programmed Funding: \$ 19,890 | | | | | | | \$ 19,890 |

TIP ID: MRN110045 County: Marin System: Transit RTP ID: 94572 CTIPS ID: 20600005482

Sponsor: Golden Gate Bridge, Highway and Transit District Implementing Agency: Golden Gate Bridge, Highway and

Project Name: GGBHTD: Replace 7 - 40' Diesel Buses Description: GGBHTD: Replace seven (7) 40' Diesel Buses

2.10 - EXEMPT (40 CFR 93.126) - Purchase of new buses and rail cars to replace existing vehicles or for minor Air Quality Exempt Code:

expansions of the fleet

Route: Post Mile From: Post Mile To: Toll Credits:

| | All funding in thousar | nds of dollars | | | | | | |
|-----------------------------------|------------------------|----------------|------------|------------|------------|------------|--------------|------------------|
| Phase | Fund Source | Prior Years | FY 2016/17 | FY 2017/18 | FY 2018/19 | FY 2019/20 | Future Years | Total Programmed |
| CON | 5307 | \$ 3,008 | | | | | | \$ 3,008 |
| CON | OTHER LOCAL | \$ 752 | | | | | | \$ 752 |
| Total Programmed Funding: \$3,760 | | | | | | | \$ 3,760 | |



Route:

Total Programmed Funding:

Golden Gate Bridge, Highway and Transit District

TIP ID: MRN130001 County: Marin System: Transit RTP ID: 240034 CTIPS ID: 20600005346

Sponsor: Golden Gate Bridge, Highway and Transit District Implementing Agency: Golden Gate Bridge, Highway and

Project Name: Larkspur Ferry Terminal Parking Garage

Description: In Larkspur: At the Larkspur Ferry Terminal (LFT): construct a new three story parking structure

Air Quality Exempt Code: NON-EXEMPT

Route: Post Mile From: Post Mile To: Toll Credits:

| | All funding in thousands of | dollars | | | | | | |
|----------|-----------------------------|-------------|------------|------------|------------|------------|--------------|------------------|
| Phase | Fund Source | Prior Years | FY 2016/17 | FY 2017/18 | FY 2018/19 | FY 2019/20 | Future Years | Total Programmed |
| PE | OTHER LOCAL | | | \$ 500 | | | | \$ 500 |
| CON | RTP-LRP | | | | | | \$ 3,500 | \$ 3,500 |
| Total Pr | ogrammed Funding: | | | \$ 500 | | | \$ 3,500 | \$ 4,000 |

TIP ID: MRN130015 County: Marin System: Transit RTP ID: 94572 CTIPS ID: 20600005818

Sponsor: Golden Gate Bridge, Highway and Transit District Implementing Agency: Golden Gate Bridge, Highway and

Project Name: GGBHTD - Transit Systems Enhancements

Description: GGBHTD: Systemwide: systems, technology and communication enhancements to transit fleet and facilities.

Air Quality Exempt Code: 4.12 - EXEMPT (40 CFR 93.126) - Transportation enhancement activities (except rehabilitation and operation of

historic transportation buildings, structures, or facilities) from:

Post Mile To:

Route: Post Mile From: Post Mile To: Toll Credits:

All funding in thousands of dollars
Phase Fund Source Prior Years FY 2016/17 FY 2017/18 FY 2018/19 FY 2019/20 Future Years Total Progra

 Phase Fund Source
 Prior Years
 FY 2016/17
 FY 2017/18
 FY 2018/19
 FY 2019/20
 Future Years
 Total Programmed

 CON 5307
 \$1,811
 \$1,811
 \$1,811

 CON 0THER LOCAL
 \$453
 \$453

 Total Programmed Funding:
 \$2,264
 \$2,264

TIP ID: MRN150005 County: Marin System: Transit RTP ID: 94572 CTIPS ID: 20600005936

Sponsor: Golden Gate Bridge, Highway and Transit District Implementing Agency: Golden Gate Bridge, Highway and

Project Name: MS Sonoma Ferry Boat Refurbishment

Description: GGBHTD: MS Sonoma: Refurbish 38-year old ferry vessel

Air Quality Exempt Code: 2.03 - EXEMPT (40 CFR 93.126) - Rehabilitation of transit vehicles

Route: Post Mile From: Post Mile To: Toll Credits:

| | All funding in thousands | of dollars | | | | | | |
|----------|-----------------------------------|-------------|------------|------------|------------|------------|--------------|------------------|
| Phase | Fund Source | Prior Years | FY 2016/17 | FY 2017/18 | FY 2018/19 | FY 2019/20 | Future Years | Total Programmed |
| CON | 5307 | | \$ 8,000 | | | | | \$ 8,000 |
| CON | OTHER FEDERAL | \$ 6,665 | | | | | | \$ 6,665 |
| CON | PROP | \$ 1,666 | \$ 3,162 | | | | | \$ 4,829 |
| CON | STP | | \$ 1,171 | | | | | \$ 1,171 |
| Total Pr | Total Programmed Funding: \$8.331 | | \$ 12.334 | | | | | \$ 20,665 |

TIP ID: MRN150006 County: Marin System: Transit RTP ID: 240735 CTIPS ID: 20600005957

Sponsor: Golden Gate Bridge, Highway and Transit District Implementing Agency: Golden Gate Bridge, Highway and

Project Name: GGBHTD: Bldg Ridership to Meet Capacity Campaign

Description: Golden Gate Bridge, Highway and Transportation District: Systemwide: Begin several marketing campaigns in the next year

focusing on promoting Golden Gate Transit and Golden Gate Ferry use

Air Quality Exempt Code: Non-Exempt NRS - NON-EXEMPT - Not Regionally Significant Project

Route: Post Mile From: Post Mile To: Toll Credits:

All funding in thousands of dollars FY 2016/17 FY 2018/19 FY 2019/20 Phase Future Years Total Programmed Fund Source Prior Years \$ 210 CON CMAQ \$ 177 \$ 387 CON OTHER LOCAL \$ 27 \$ 50 \$ 23 \$ 438 \$ 238 Total Programmed Funding: \$ 200

TIP ID: MRN150007 County: Marin System: Transit RTP ID: 240735 CTIPS ID: 20600005962

Sponsor: Golden Gate Bridge, Highway and Transit District Implementing Agency: Golden Gate Bridge, Highway and

Project Name: GGBHTD: On-Board Bus and Ferry Surveys

Description: GGBHTD: Systemwide: Conduct survey of bus and ferry passengers to collect ridership and socioeconomic data, required to

support equity analyses for Title VI for fare or major service changes.

Air Quality Exempt Code: 4.02 - EXEMPT (40 CFR 93.126) - Grants for training and research programs

Route: Post Mile From: Post Mile To: Toll Credits:

| | All funding in thousands | of dollars | | | | | | |
|---------------------------|--------------------------|-------------|------------|------------|------------|------------|--------------|------------------|
| Phase | Fund Source | Prior Years | FY 2016/17 | FY 2017/18 | FY 2018/19 | FY 2019/20 | Future Years | Total Programmed |
| CON | OTHER LOCAL | | \$ 52 | | | | | \$ 52 |
| CON | STP | | \$ 403 | | | | | \$ 403 |
| Total Programmed Funding: | | \$ 455 | | | | | \$ 455 | |



Draft 2017 TIP S4 -16 June 17,2016

Golden Gate Bridge, Highway and Transit District

TIP ID: MRN150014 County: Marin System: Transit RTP ID: 94572 CTIPS ID: null

Sponsor: Golden Gate Bridge, Highway and Transit District Implementing Agency: Golden Gate Bridge, Highway and

Project Name: GGBHTD Ferry Major Components Rehab

Description: GGBHTD: Systemwide: Ferry Rehab, replace major ferry components such as navigation systems, dry-dock, hull, interior, life

saving equipment, propulsion and other ferry components.

Air Quality Exempt Code: 2.03 - EXEMPT (40 CFR 93.126) - Rehabilitation of transit vehicles

Route: Post Mile From: Post Mile To: Toll Credits:

| | All funding in thousands of do | ollars | | | | | | | |
|-----------|--------------------------------|-------------|------------|------------|------------|------------|----------|----------|-----------------|
| Phase | Fund Source | Prior Years | FY 2016/17 | FY 2017/18 | FY 2018/19 | FY 2019/20 | Future ` | Years To | otal Programmed |
| CON | 5337 | | \$ 500 | | | | | | \$ 500 |
| CON | OTHER FEDERAL | | \$ 2,200 | | | | | | \$ 2,200 |
| CON | OTHER LOCAL | | \$ 675 | | | | | | \$ 675 |
| Total Pro | Total Programmed Funding: | | \$ 3,375 | | | | | | \$ 3,375 |

TIP ID: MRN150015 County: Marin System: Transit RTP ID: 94572 CTIPS ID: null

Sponsor: Golden Gate Bridge, Highway and Transit District Implementing Agency: Golden Gate Bridge, Highway and

Project Name: GGBHTD Ferry Propulsion Systems Replacement

Description: GGBHTD: Systemwide: Ferry propulsion systems: replacement of power distribution systems, propellers, engines,

generators, gear boxes, etc. for Golden Gate Ferry vessels.

Air Quality Exempt Code: 2.03 - EXEMPT (40 CFR 93.126) - Rehabilitation of transit vehicles

Route: Post Mile From: Post Mile To: Toll Credits:

| | All funding in thousand | ds of dollars | | | | | | |
|----------|----------------------------------|---------------|------------|------------|------------|------------|--------------|------------------|
| Phase | Fund Source | Prior Years | FY 2016/17 | FY 2017/18 | FY 2018/19 | FY 2019/20 | Future Years | Total Programmed |
| CON | 5337 | \$ 500 | | | | | | \$ 500 |
| CON | OTHER LOCAL | \$ 125 | | | | | | \$ 125 |
| Total Pr | Total Programmed Funding: \$ 625 | | | | | | | \$ 625 |

TIP ID: MRN990017 County: Marin System: Transit RTP ID: 94572 CTIPS ID: 20600001104

Sponsor: Golden Gate Bridge, Highway and Transit District Implementing Agency: Golden Gate Bridge, Highway and

Project Name: Ferry channel & berth dredging

Description: Golden Gate Ferry: From San Francisco to Marin County; Dredge ferry channel and berth.

Air Quality Exempt Code: 2.08 - EXEMPT (40 CFR 93.126) - Reconstruction or renovation of transit buildings and structures (e.g., rail or

bus buildings, storage and maintenance facilities, stations, terminals, and ancillary structures)

Route: Post Mile From: Post Mile To: Toll Credits:

| | All funding in thousan | ds of dollars | | | | | | |
|-------------------------------------|------------------------|---------------|------------|------------|------------|------------|--------------|------------------|
| Phase | Fund Source | Prior Years | FY 2016/17 | FY 2017/18 | FY 2018/19 | FY 2019/20 | Future Years | Total Programmed |
| CON | 5307 | \$ 6,969 | | | | | | \$ 6,969 |
| CON | 5309 | \$ 9,604 | | | | | | \$ 9,604 |
| CON | 5337 | \$ 4,200 | | | | | | \$ 4,200 |
| CON | OTHER LOCAL | \$ 5,371 | | | | | | \$ 5,371 |
| Total Programmed Funding: \$ 26,144 | | | | | | | | \$ 26,144 |



Draft 2017 TIP S4 -17 June 17,2016



Golden Gate Bridge, Highway and Transit District

The page left Intentionally blank





San Francisco Municipal Transport Agency (SFMTA)

TIP ID: SF-010037 County: San Francisco System: Transit RTP ID: 21510 CTIPS ID: 20600002267

Sponsor: San Francisco Municipal Transport Agency (SFMTA) Implementing Agency: San Francisco Municipal Transport

Project Name: SF Muni Third St LRT Phase 2 - New Central Subway

Description: San Francisco: North-south alignment under 4th St. to Market, then under Geary to Stockton & under Stockton to Clay St;

Extend the Light Rail line project includes procurement of four LRVs.

Air Quality Exempt Code: NON-EXEMPT

Route: Post Mile From: Post Mile To: Toll Credits:

| | All funding in thousands of | dollars | | | | | | |
|----------|-----------------------------|--------------|------------|------------|------------|------------|--------------|------------------|
| Phase | Fund Source | Prior Years | FY 2016/17 | FY 2017/18 | FY 2018/19 | FY 2019/20 | Future Years | Total Programmed |
| ENV | 5309 | \$ 36,311 | | | | | | \$ 36,311 |
| ENV | SALESTAX-MEASURE | \$ 4,142 | | | | | | \$ 4,142 |
| ENV | TCRP | \$ 5,000 | | | | | | \$ 5,000 |
| PSE | 5309 | \$ 47,690 | | | | | | \$ 47,690 |
| PSE | CMAQ | \$ 14,328 | | | | | | \$ 14,328 |
| PSE | PROP | \$ 15,244 | | | | | | \$ 15,244 |
| PSE | SALESTAX-MEASURE | \$ 27,119 | | | | | | \$ 27,119 |
| PSE | TCRP | \$ 9,000 | | | | | | \$ 9,000 |
| ROW | PROP | \$ 34,777 | | | | | | \$ 34,777 |
| CON | 5309 | \$ 672,529 | \$ 150,000 | | \$ 35,669 | | | \$ 858,199 |
| CON | CMAQ | \$ 26,697 | | | | | | \$ 26,697 |
| CON | OTHER LOCAL | \$ 75,502 | | | | | | \$ 75,502 |
| CON | PROP | \$ 319,078 | | | | | | \$ 319,078 |
| CON | RIP | \$ 12,498 | | | | | | \$ 12,498 |
| CON | SALESTAX-MEASURE | \$ 92,414 | | | | | | \$ 92,414 |
| Total Pr | ogrammed Funding: | \$ 1,392,331 | \$ 150,000 | | \$ 35,669 | | | \$ 1,578,000 |

TIP ID: **SF-030013** County: San Francisco System: Transit RTP ID: 94636 CTIPS ID: 20600002867

Sponsor: San Francisco Municipal Transport Agency (SFMTA) Implementing Agency: San Francisco Municipal Transport

Project Name: SFMTA: Wayside Fare Collection Equipment

Description: Muni: Replacement of life-expired fare collection equipment.

Air Quality Exempt Code: 2.05 - EXEMPT (40 CFR 93.126) - Purchase of operating equipment for vehicles (e.g., radios, fareboxes, lifts,

etc.)

Route: Post Mile From: Post Mile To: Toll Credits:

| | All funding in thousands of dollars | | | | | | | |
|-----------|-------------------------------------|-------------|------------|------------|------------|------------|--------------|------------------|
| Phase | Fund Source | Prior Years | FY 2016/17 | FY 2017/18 | FY 2018/19 | FY 2019/20 | Future Years | Total Programmed |
| CON | 5307 | \$ 11,394 | | | | | | \$ 11,394 |
| CON | 5309 | \$ 18,209 | | | | | | \$ 18,209 |
| CON | 5337 | \$ 2,000 | | | | | | \$ 2,000 |
| CON | BT | \$ 512 | | | | | | \$ 512 |
| CON | OTHER LOCAL | \$ 7,701 | | | | | | \$ 7,701 |
| CON | PROP | \$ 1,000 | | | | | | \$ 1,000 |
| CON | SALESTAX-MEASURE | \$ 500 | | | | | | \$ 500 |
| Total Pro | Total Programmed Funding: \$41,316 | | | | | | | \$ 41,316 |

TIP ID: SF-050024 County: San Francisco System: Transit RTP ID: 94636 CTIPS ID: 20600003616

Sponsor: San Francisco Municipal Transport Agency (SFMTA) Implementing Agency: San Francisco Municipal Transport

Project Name: SFMTA:Train Control & Trolley Signal Rehab/Replace

Description: SFMTA: Rehabilitate or replace elements of the Wayside/Central Train Control & trolley Signal Systems.

Air Quality Exempt Code: 2.09 - EXEMPT (40 CFR 93.126) - Rehabilitation or reconstruction of track structures, track, and trackbed in

existing rights-of-way

Route: Post Mile From: Post Mile To: Toll Credits:

| | All funding in thousands of o | dollars | | | | | | |
|-----------|------------------------------------|-------------|------------|------------|------------|------------|--------------|------------------|
| Phase | Fund Source | Prior Years | FY 2016/17 | FY 2017/18 | FY 2018/19 | FY 2019/20 | Future Years | Total Programmed |
| CON | 5309 | \$ 35,262 | | | | | | \$ 35,262 |
| CON | 5337 | \$ 10,000 | | | | | | \$ 10,000 |
| CON | BT | \$ 730 | | | | | | \$ 730 |
| CON | OTHER LOCAL | \$ 5,903 | | | | | | \$ 5,903 |
| CON | PROP | \$ 6,000 | | | | | | \$ 6,000 |
| CON | SALESTAX-MEASURE | \$ 6,912 | | | | | | \$ 6,912 |
| CON | XTRAN | \$ 712 | | | | | | \$ 712 |
| Total Pro | Total Programmed Funding: \$65,520 | | | | | | | \$ 65,520 |



Draft 2017 TIP S4 -19 June 17,2016

San Francisco Municipal Transport Agency (SFMTA)

TIP ID: SF-050034 County: San Francisco System: Transit RTP ID: 94636 CTIPS ID: 20600003882

Sponsor: San Francisco Municipal Transport Agency (SFMTA) Implementing Agency: San Francisco Municipal Transport

Project Name: Light Rail Vehicle Overhaul Program

Description: Muni: Systematic overhaul of all light rail vehicles components in agency fleet.

Air Quality Exempt Code: 2.03 - EXEMPT (40 CFR 93.126) - Rehabilitation of transit vehicles

Route: Post Mile From: Post Mile To: Toll Credits:

| | All funding in thousands | s of dollars | | | | | | |
|----------|--------------------------|--------------|------------|------------|------------|------------|--------------|------------------|
| Phase | Fund Source | Prior Years | FY 2016/17 | FY 2017/18 | FY 2018/19 | FY 2019/20 | Future Years | Total Programmed |
| PSE | 5309 | \$ 565 | | | | | | \$ 565 |
| PSE | OTHER LOCAL | \$ 141 | | | | | | \$ 141 |
| CON | 5307 | \$ 12,003 | | | | | | \$ 12,003 |
| CON | 5309 | \$ 8,001 | | | | | | \$ 8,001 |
| CON | BT | \$ 1,335 | | | | | | \$ 1,335 |
| CON | OTHER LOCAL | \$ 16,239 | | | | | | \$ 16,239 |
| CON | PROP | \$ 8,803 | \$ 700 | | | | | \$ 9,503 |
| CON | STP | \$ 14,407 | \$ 5,337 | | | | | \$ 19,744 |
| Total Pr | ogrammed Funding: | \$ 61,494 | \$ 6,037 | | | | | \$ 67,531 |

TIP ID: **SF-070003** County: San Francisco System: Transit RTP ID: 22415 CTIPS ID: 20600003896

Sponsor: San Francisco Municipal Transport Agency (SFMTA) Implementing Agency: San Francisco Municipal Transport

Project Name: Historic Streetcar Extension to Fort Mason

Description: San Francisco: From Fisherman's Wharf through National Park Service lands in Aquatic Park to Fort Mason; Extend the E-

line or the current F-line service.

Air Quality Exempt Code: NON-EXEMPT

Post Mile From: Post Mile To: Toll Credits: Route: All funding in thousands of dollars Phase FY 2016/17 FY 2017/18 FY 2018/19 FY 2019/20 Future Years Total Programmed Fund Source PE RTP-LRP \$ 24,148 \$ 24,148 PE SALESTAX-MEASURE \$ 41 \$ 302 \$ 41 \$ 384 \$ 43 998 CON RTP-LRP \$ 43.998 \$ 68.146 \$ 68 530 \$ 41 \$ 41 \$ 302 Total Programmed Funding:

TIP ID: SF-070005 County: San Francisco System: Transit RTP ID: 230161 CTIPS ID: 20600003898

Sponsor: San Francisco Municipal Transport Agency (SFMTA) Implementing Agency: San Francisco Municipal Transport

Project Name: Van Ness Avenue Bus Rapid Transit

Description: Muni: On Van Ness Avenue from Mission to Lombard; Design and implement a BRT project. Project is phased. Project also

references RTP IDs 240745 and 240471
Air Quality Exempt Code: NON-EXEMPT

Route: 101 Post Mile From: 4.71 Post Mile To: 6.71 Toll Credits:

All funding in thousands of dollars FY 2016/17 Fund Source FY 2017/18 FY 2018/19 FY 2019/20 Phase Prior Years Future Years Total Programmed ENV 5309 \$ 7,031 \$ 7,031 ENV OTHER LOCAL \$ 200 \$ 200 ENV SALESTAX-MEASURE \$6,977 \$ 6,977 PSE 5309 \$ 6,371 \$ 6.371 PSE OTHER LOCAL \$ 2,100 \$2,100 PSE SALESTAX-MEASURE \$ 1,594 \$ 1,594 CON 5309 \$ 61 598 \$61,598 CON AC \$ 7,305 \$ 7,305 CON OTHER LOCAL \$ 32,485 \$ 74,093 \$ 41.608 CON SALESTAX-MEASURE \$ 27,731 \$ 27,731 \$ 155,210 \$ 39,790 \$ 195,000 Total Programmed Funding:



San Francisco Municipal Transport Agency (SFMTA)

TIP ID: SF-070045 County: San Francisco System: Transit RTP ID: 94636 CTIPS ID: 20600004160

Sponsor: San Francisco Municipal Transport Agency (SFMTA) Implementing Agency: San Francisco Municipal Transport

SFMTA: Trolley Coach Replacement

Post Mile From:

Route:

Total Programmed Funding:

SFMTA: Replace 60, 1994 60' articulated Trolley Coaches with either Motor Coaches or Trolley Coaches.

Post Mile To:

Air Quality Exempt Code: 2.10 - EXEMPT (40 CFR 93.126) - Purchase of new buses and rail cars to replace existing vehicles or for minor

Toll Credits:

expansions of the fleet

All funding in thousands of dollars FY 2016/17 FY 2017/18 FY 2018/19 FY 2019/20 Total Programmed Future Years Phase Fund Source Prior Years CON 5307 \$ 1,175 \$ 1.175 CON 5309 \$ 65,367 \$ 65 367 CON 5337 \$ 12,677 \$ 12,677 CON ВТ \$ 2.350 \$ 2.350 OTHER LOCAL CON \$ 100 \$ 100 SALESTAX-MEASURE CON \$ 31,046 \$ 31.046 CON STP \$ 5,502 \$ 5 502 \$ 118,218

System: Transit RTP ID: 240309 CTIPS ID: 20600004361 TIP ID: SF-090012 County: San Francisco

Sponsor: San Francisco Municipal Transport Agency (SFMTA) Implementing Agency: San Francisco Municipal Transport

Additional Light Rail Vehicles to Expand Muni Rail Project Name: Description: SFMTA: Procure 20 expansion light rail vehicles (LRVs).

\$ 118,218

NON-FXFMPT Air Quality Exempt Code:

Route: Post Mile From: Post Mile To: Toll Credits:

All funding in thousands of dollars FY 2016/17 FY 2017/18 FY 2018/19 FY 2019/20 Total Programmed Phase Fund Source Prior Years **Future Years** CON CMAO \$10,228 \$10.228 CON OTHER LOCAL \$ 2,000 \$ 2.000 \$ 122,242 CON RTP-LRP \$ 122,242 CON SALESTAX-MEASURE \$ 2,000 \$ 2.000 \$ 122,242 \$ 136 470 \$ 2,000 Total Programmed Funding \$ 12 228

RTP ID: 240147 CTIPS ID: 20600004316 TIP ID: SF-090016 County: San Francisco System: Transit

Sponsor: San Francisco Municipal Transport Agency (SFMTA) Implementing Agency: San Francisco Municipal Transport

Transit Center in Hunters Point Project Name:

Description: Muni:Transit Center in Hunters Point; Construct 10 bays, Low-level platform, Operator restroom, bus shelters, Electrical

ductbank for MUNI power,etc NON-EXEMPT Air Quality Exempt Code:

Route: Post Mile From: Post Mile To: Toll Credits:

All funding in thousands of dollars FY 2016/17 FY 2017/18 FY 2018/19 FY 2019/20 Total Programmed Phase Prior Years Future Years Fund Source PE OTHER LOCAL \$ 1,400 \$ 1,400 PE PRIVATE \$ 2,000 \$ 2.000 ROW OTHER LOCAL \$ 2.900 \$ 2,900 CON PRIVATE \$ 2,000 \$ 2,000 \$ 13,700 CON RTP-I RP \$13,700 \$ 6,300 \$ 2,000 \$ 13,700 \$ 22,000 Total Programmed Funding:

TIP ID: SF-090018 County: San Francisco System: Transit RTP ID: 240309 CTIPS ID: 20600004367

Sponsor: San Francisco Municipal Transport Agency (SFMTA) Implementing Agency: San Francisco Municipal Transport

Oakdale-Palou Interim High-Capacity Bus Corridor Project Name:

Description: Muni: Transit Preferential improvements for the Palou Avenue corridor, including bus bulbs, up to six traffic signals with transit

signal priority, new bus shelters and pedestrian safety treatments.

Air Quality Exempt Code: NON-EXEMPT

Post Mile From: Route: Post Mile To: Toll Credits:

| | All funding in thousands of dollars | | | | | | | |
|-----------------------------------|-------------------------------------|-------------|------------|------------|------------|------------|--------------|------------------|
| Phase | Fund Source | Prior Years | FY 2016/17 | FY 2017/18 | FY 2018/19 | FY 2019/20 | Future Years | Total Programmed |
| PE | OTHER LOCAL | \$ 3,000 | | | | | | \$ 3,000 |
| ROW | OTHER LOCAL | \$ 2,000 | | | | | | \$ 2,000 |
| CON | RTP-LRP | | | | | | \$ 17,000 | \$ 17,000 |
| Total Programmed Funding: \$5,000 | | \$ 5,000 | | | | | \$ 17,000 | \$ 22,000 |



S4 -21 Draft 2017 TIP June 17,2016

San Francisco Municipal Transport Agency (SFMTA)

TIP ID: **SF-090019** County: San Francisco System: Transit RTP ID: 240147 CTIPS ID: 20600004315

Sponsor: San Francisco Municipal Transport Agency (SFMTA) Implementing Agency: San Francisco Municipal Transport

Project Name: Extended Trolleybus Service into Hunters Point

Description: SFMTA: Procure 10 electric trolley vehicles and construct 1 mile overhead wire infrastructure to extend High-Capacity Bus

Service from existing transit corridor in the Bayview to Hunters Point (24 Divisadero line)

Air Quality Exempt Code: NON-EXEMPT

Route: Post Mile From: Post Mile To: Toll Credits:

| | All funding in thousand | | EV 0040/47 | EV 0047/40 | EV 0040/40 | EV 0040/00 | | |
|----------|-----------------------------------|-------------|------------|------------|------------|------------|--------------|------------------|
| Phase | Fund Source | Prior Years | FY 2016/17 | FY 2017/18 | FY 2018/19 | FY 2019/20 | Future Years | Total Programmed |
| ENV | XTRAN | \$ 700 | | | | | | \$ 700 |
| ROW | XTRAN | \$ 2,000 | | | | | | \$ 2,000 |
| CON | RTP-LRP | | | | | | \$ 48,300 | \$ 48,300 |
| Total Pr | Total Programmed Funding: \$2,700 | | | | | | \$ 48,300 | \$ 51,000 |

TIP ID: **SF-090020** County: San Francisco System: Transit RTP ID: 240147 CTIPS ID: 20600004314

Sponsor: San Francisco Municipal Transport Agency (SFMTA) Implementing Agency: San Francisco Municipal Transport

Project Name: Geneva Harney BRT Infrastructure: Central Segment

Description: SFMTA: From Executive Park/Harney Way under US 101 to SF/Daly City line on Geneva Avenue: Construct bus rapid transit

facilities

Air Quality Exempt Code: NON-EXEMPT

Route: Post Mile From: Post Mile To: Toll Credits:

| | All funding in thousands of o | dollars | | | | | | |
|-----------|-------------------------------|-------------|------------|------------|------------|------------|--------------|------------------|
| Phase | Fund Source | Prior Years | FY 2016/17 | FY 2017/18 | FY 2018/19 | FY 2019/20 | Future Years | Total Programmed |
| ENV | OTHER LOCAL | | \$ 1,085 | | | | | \$ 1,085 |
| PE | OTHER LOCAL | | | \$ 2,000 | | | | \$ 2,000 |
| PSE | OTHER LOCAL | | | | \$ 4,800 | | | \$ 4,800 |
| PSE | RTP-LRP | | | | | | \$ 4,800 | \$ 4,800 |
| PSE | SALESTAX-MEASURE | \$ 1,315 | | | | | | \$ 1,315 |
| CON | OTHER LOCAL | | | | | \$ 900 | | \$ 900 |
| CON | RTP-LRP | | | | | | \$ 28,100 | \$ 28,100 |
| Total Pro | ogrammed Funding: | \$ 1,315 | \$ 1,085 | \$ 2,000 | \$ 4,800 | \$ 900 | \$ 32,900 | \$ 43,000 |

TIP ID: SF-090023 County: San Francisco System: Transit RTP ID: 240147 CTIPS ID: 20600004363

Sponsor: San Francisco Municipal Transport Agency (SFMTA) Implementing Agency: San Francisco Municipal Transport

Project Name: Geneva Harney BRT Infrastructure: Eastern Segment

Description: SFMTA: Bayview and Hunters Point: from Executive Park/Harney Way to Hunters Point Transit Center via

Candlestick/Hunters Pt. Shipyard development: Construct extension of Geneva Harney BRT. Project also references RTP ID

240328

Air Quality Exempt Code: NON-EXEMPT

Route: Post Mile From: Post Mile To: Toll Credits: All funding in thousands of dollars Phase Prior Years FY 2016/17 FY 2017/18 FY 2018/19 FY 2019/20 Future Years Total Programmed Fund Source OTHER LOCAL ENV \$1,000 \$1,000 \$ 17,205 ENV RTP-LRP \$ 17.205 PE PRIVATE \$1,000 \$1,000 OTHER LOCAL CON \$ 2,000 \$ 2,000 \$ 76,910 RTP-LRP CON \$ 76,910 Total Programmed Funding \$ 1.000 \$ 1.000 \$ 2.000 \$ 94,115 \$ 98,115

TIP ID: SF-090031 County: San Francisco System: Transit RTP ID: 94636 CTIPS ID: 20600004470

Sponsor: San Francisco Municipal Transport Agency (SFMTA) Implementing Agency: San Francisco Municipal Transport

Project Name: SF Muni - Preventive Maintenance
Description: SF Muni - Preventive Maintenance

Air Quality Exempt Code: 2.10 - EXEMPT (40 CFR 93.126) - Purchase of new buses and rail cars to replace existing vehicles or for minor

expansions of the fleet

Route: Post Mile From: Post Mile To: Toll Credits:

| | All funding in thousand | s of dollars | | | | | | |
|----------|------------------------------------|--------------|------------|------------|------------|------------|--------------|------------------|
| Phase | Fund Source | Prior Years | FY 2016/17 | FY 2017/18 | FY 2018/19 | FY 2019/20 | Future Years | Total Programmed |
| CON | 5307 | \$ 7,000 | | | | | | \$ 7,000 |
| CON | OTHER LOCAL | \$ 1,958 | | | | | | \$ 1,958 |
| CON | ST-STP | \$ 4,535 | | | | | | \$ 4,535 |
| CON | STP | \$ 1,600 | | | | | | \$ 1,600 |
| Total Pr | Total Programmed Funding: \$15,093 | | | | | | | \$ 15,093 |



Draft 2017 TIP S4 -22 June 17,2016

San Francisco Municipal Transport Agency (SFMTA)

TIP ID: **SF-090032** County: San Francisco System: Transit RTP ID: 240171 CTIPS ID: 20600004500

Sponsor: San Francisco Municipal Transport Agency (SFMTA) Implementing Agency: San Francisco Municipal Transport

Project Name: SFMTA: Muni Forward Capital Implementation Program

Description: SFMTA: Design and construction of investments focused on reliability improvements, travel time reductions, and Muni route

updates. This is a phased project.

Air Quality Exempt Code: NON-EXEMPT

Route: Post Mile From: Post Mile To: Toll Credits:

| | All funding in thousands of | dollars | | | | | | |
|-----------|--------------------------------------|-------------|------------|------------|------------|------------|--------------|------------------|
| Phase | Fund Source | Prior Years | FY 2016/17 | FY 2017/18 | FY 2018/19 | FY 2019/20 | Future Years | Total Programmed |
| PE | OTHER LOCAL | \$ 500 | | | | | | \$ 500 |
| PSE | OTHER LOCAL | \$ 11,124 | | | | | | \$ 11,124 |
| PSE | SALESTAX-MEASURE | \$ 14,225 | \$ 2,754 | | | | | \$ 16,979 |
| CON | 5307 | \$ 4,899 | | | | | | \$ 4,899 |
| CON | CMAQ | \$ 12,124 | | | | | | \$ 12,124 |
| CON | OTHER LOCAL | \$ 123,735 | \$ 3,000 | | | | | \$ 126,735 |
| Total Pro | Total Programmed Funding: \$ 166,606 | | \$ 5,754 | | | | | \$ 172,360 |

TIP ID: **SF-090035** County: San Francisco System: Transit RTP ID: 94636 CTIPS ID: 20600004781

Sponsor: San Francisco Municipal Transport Agency (SFMTA) Implementing Agency: San Francisco Municipal Transport

Project Name: SFMTA: Paratransit Vehicle Replacements

Description: SFMTA: Paratransit service across San Francisco; preserve service and replace 67 paratransit vehicles

Air Quality Exempt Code: 2.10 - EXEMPT (40 CFR 93.126) - Purchase of new buses and rail cars to replace existing vehicles or for minor

expansions of the fleet

Route: Post Mile From: Post Mile To: Toll Credits:

| | All funding in thousands of | dollars | | | | | | |
|----------|------------------------------------|-------------|------------|------------|------------|------------|--------------|------------------|
| Phase | Fund Source | Prior Years | FY 2016/17 | FY 2017/18 | FY 2018/19 | FY 2019/20 | Future Years | Total Programmed |
| CON | 5307 | \$ 8,264 | | | | | | \$ 8,264 |
| CON | OTHER LOCAL | \$ 69 | | | | | | \$ 69 |
| CON | SALESTAX-MEASURE | \$ 3,459 | | | | | | \$ 3,459 |
| Total Pr | Total Programmed Funding: \$11,793 | | | | | | | \$ 11,793 |

TIP ID: **SF-110010** County: San Francisco System: Transit RTP ID: 240541 CTIPS ID: 20600004874

Sponsor: San Francisco Municipal Transport Agency (SFMTA) Implementing Agency: San Francisco Municipal Transport

Project Name: SFMTA Transportation Asset Management System

\$ 20 033

Description: San Francisco: SFMTA will implement an Enterprise Asset Management (EAM) system to inventory all of its major assets. By

using an EAM system, SFMTA will be able to store data on age, condition, and needs of different asset types.

Air Quality Exempt Code: 4.01 - EXEMPT (40 CFR 93.126) - Planning and technical studies

Route: Post Mile From: Post Mile To: Toll Credits: All funding in thousands of dollars FY 2016/17 FY 2017/18 FY 2018/19 FY 2019/20 Phase Fund Source Prior Years Future Years Total Programmed PSE 5309 \$ 2.000 \$ 2,000 CON 5309 \$ 6,800 \$6,800 OTHER LOCAL CON \$11,033 \$ 11,033 CON SALESTAX-MEASURE \$ 200 \$ 200

TIP ID: SF-110045 County: San Francisco System: Transit RTP ID: 240526 CTIPS ID: 20600005480

Sponsor: San Francisco Municipal Transport Agency (SFMTA) Implementing Agency: San Francisco Municipal Transport

Project Name: SFMTA: 8X Customer First Program

Description: San Francisco: 8X line: Implement Transit Corridor Improvements including colorizing existing dedicated transit lanes, TSP,

wayfinding improvements and transit arrival prediction sign, vehicle branding, enhanced stop identification, and lighting

\$ 20.033

Air Quality Exempt Code: NON-EXEMPT

Total Programmed Funding:

Route: Post Mile From: Post Mile To: Toll Credits:

| | All funding in thousands of dollars | | | | | | | |
|----------|-------------------------------------|-------------|------------|------------|------------|------------|--------------|------------------|
| Phase | Fund Source | Prior Years | FY 2016/17 | FY 2017/18 | FY 2018/19 | FY 2019/20 | Future Years | Total Programmed |
| PE | 5309 | \$ 582 | | | | | | \$ 582 |
| PSE | 5309 | \$ 1,215 | | | | | | \$ 1,215 |
| PSE | PROP | \$ 1,113 | | | | | | \$ 1,113 |
| CON | 5309 | \$ 4,555 | | | | | | \$ 4,555 |
| CON | PROP | \$ 4,172 | | | | | | \$ 4,172 |
| Total Pr | ogrammed Funding: | \$ 11,637 | | | | | | \$ 11,637 |



Draft 2017 TIP S4 -23 June 17,2016

San Francisco Municipal Transport Agency (SFMTA)

TIP ID: SF-110050 County: San Francisco System: Transit RTP ID: 94636 CTIPS ID: 20600005488

Sponsor: San Francisco Municipal Transport Agency (SFMTA) Implementing Agency: San Francisco Municipal Transport

Project Name: SFMTA: Replace 58 40' Neoplan Buses

Description: SFMTA: Replace 58 40' Neoplan Buses originally in service in 2002 with 58 40' hybrid buses.

Air Quality Exempt Code: 2.10 - EXEMPT (40 CFR 93.126) - Purchase of new buses and rail cars to replace existing vehicles or for minor

expansions of the fleet

Route: Post Mile From: Post Mile To: Toll Credits:

| | All funding in thousands of | dollars | | | | | | |
|----------|------------------------------------|-------------|------------|------------|------------|------------|--------------|------------------|
| Phase | Fund Source | Prior Years | FY 2016/17 | FY 2017/18 | FY 2018/19 | FY 2019/20 | Future Years | Total Programmed |
| CON | 5307 | \$ 26,315 | | | | | | \$ 26,315 |
| CON | 5339 | \$ 6,909 | | | | | | \$ 6,909 |
| CON | OTHER LOCAL | \$ 2,888 | | | | | | \$ 2,888 |
| CON | SALESTAX-MEASURE | \$ 5,418 | | | | | | \$ 5,418 |
| Total Pr | Total Programmed Funding: \$41,529 | | | | | | | \$ 41,529 |

TIP ID: **SF-130003** County: San Francisco System: Transit RTP ID: 240545 CTIPS ID: 20600005547

Sponsor: San Francisco Municipal Transport Agency (SFMTA) Implementing Agency: San Francisco Municipal Transport

Project Name: 19th Ave. & Parkmerced M-Line Realignment

Description: In San Francisco: Extend light rail corridor into Parkmerced development project, add three new light rail stations and

facilities. Add rail track and operator support facilities.

Air Quality Exempt Code: NON-EXEMPT

Route: Post Mile From: Post Mile To: Toll Credits:

| | All funding in thousands of d | lollars | | | | | | |
|----------|-------------------------------|-------------|------------|------------|------------|------------|--------------|------------------|
| Phase | Fund Source | Prior Years | FY 2016/17 | FY 2017/18 | FY 2018/19 | FY 2019/20 | Future Years | Total Programmed |
| PE | OTHER LOCAL | | | \$ 2,000 | | | | \$ 2,000 |
| CON | RTP-LRP | | | | | | \$ 78,940 | \$ 78,940 |
| Total Pr | Total Programmed Funding: | | | \$ 2,000 | | | \$ 78,940 | \$ 80,940 |

TIP ID: **SF-130020** County: San Francisco System: Transit RTP ID: 240309 CTIPS ID: 20600005821

Sponsor: San Francisco Municipal Transport Agency (SFMTA) Implementing Agency: San Francisco Municipal Transport

Project Name: SFMTA: Purchase 60 foot expansion motor coaches

Description: SFMTA: Purchase 35 60 foot expansion motor coaches

Air Quality Exempt Code: 2.10 - EXEMPT (40 CFR 93.126) - Purchase of new buses and rail cars to replace existing vehicles or for minor

expansions of the fleet

Route: Post Mile From: Post Mile To: Toll Credits: \$6,100,000

| | All funding in thousand | s of dollars | | | | | | |
|----------|------------------------------------|--------------|------------|------------|------------|------------|--------------|------------------|
| Phase | Fund Source | Prior Years | FY 2016/17 | FY 2017/18 | FY 2018/19 | FY 2019/20 | Future Years | Total Programmed |
| CON | 5307 | \$ 30,500 | | | | | | \$ 30,500 |
| CON | OTHER FEDERAL | \$ 8,995 | | | | | | \$ 8,995 |
| CON | OTHER LOCAL | \$ 2,249 | | | | | | \$ 2,249 |
| Total Pr | Total Programmed Funding: \$41,744 | | | | | | | \$ 41,744 |

TIP ID: **SF-150005** County: San Francisco System: Transit RTP ID: 94636 CTIPS ID: 20600005912

Sponsor: San Francisco Municipal Transport Agency (SFMTA) Implementing Agency: San Francisco Municipal Transport

Project Name: SFMTA - Replacement of 40' Motor Coaches

Description: SFMTA: 40' Neoplan Buses: Replace 40' Neoplan Buses originally in service in 2002 with (85) 40'hybrid buses.

Air Quality Exempt Code: 2.10 - EXEMPT (40 CFR 93.126) - Purchase of new buses and rail cars to replace existing vehicles or for minor

expansions of the fleet

Route: Post Mile From: Post Mile To: Toll Credits:

| | All funding in thousands of | dollars | | | | | | |
|-----------|------------------------------------|-------------|------------|------------|------------|------------|--------------|------------------|
| Phase | Fund Source | Prior Years | FY 2016/17 | FY 2017/18 | FY 2018/19 | FY 2019/20 | Future Years | Total Programmed |
| CON | 5307 | \$ 13,972 | \$ 23,831 | | | | | \$ 37,803 |
| CON | 5339 | \$ 13,240 | | | | | | \$ 13,240 |
| CON | BT | \$ 15,965 | \$ 5,958 | | | | | \$ 21,923 |
| CON | SALESTAX-MEASURE | \$ 4,375 | | | | | | \$ 4,375 |
| CON | STP | \$ 10,000 | | | | | | \$ 10,000 |
| Total Pro | Total Programmed Funding: \$57,552 | | \$ 29,789 | | | | | \$ 87,341 |



Draft 2017 TIP S4 -24 June 17,2016

San Francisco Municipal Transport Agency (SFMTA)

TIP ID: **SF-150006** County: San Francisco System: Transit RTP ID: 94636 CTIPS ID: 20600005913

Sponsor: San Francisco Municipal Transport Agency (SFMTA) Implementing Agency: San Francisco Municipal Transport

Project Name: SFMTA Replacement of 60' Motor Coaches

Description: SFMTA: 60' Neoplan Buses: Replace 98 60' Neoplan Buses diesel buses originally in service in 2002 with 98 60' hybrid

buses.

Air Quality Exempt Code: 2.10 - EXEMPT (40 CFR 93.126) - Purchase of new buses and rail cars to replace existing vehicles or for minor

expansions of the fleet

Route: Post Mile From: Post Mile To: Toll Credits:

| | All funding in thousands of o | dollars | | | | | | | |
|-----------|-------------------------------------|-------------|------------|------------|------------|------------|----|------------|------------------|
| Phase | Fund Source | Prior Years | FY 2016/17 | FY 2017/18 | FY 2018/19 | FY 2019/20 | Fu | ture Years | Total Programmed |
| CON | 5307 | \$ 73,783 | | \$ 23,831 | | | | | \$ 97,614 |
| CON | SALESTAX-MEASURE | \$ 18,446 | | \$ 5,958 | | | | | \$ 24,403 |
| Total Pro | Total Programmed Funding: \$ 92,229 | | | \$ 29,789 | | | | | \$ 122,017 |

TIP ID: SF-150007 County: San Francisco System: Transit RTP ID: 94636 CTIPS ID: 20600005914

Sponsor: San Francisco Municipal Transport Agency (SFMTA) Implementing Agency: San Francisco Municipal Transport

Project Name: SFMTA Farebox Replacement

Description: SFMTA: Systemwide: Refurbish or purchase existing fareboxes and necessary support equipment to improve reliability,

functionality, and the overall customer experience.

Air Quality Exempt Code: 2.05 - EXEMPT (40 CFR 93.126) - Purchase of operating equipment for vehicles (e.g., radios, fareboxes, lifts,

etc.)

Route: Post Mile From: Post Mile To: Toll Credits:

| | All funding in thousands of | dollars | | | | | | |
|----------|-----------------------------------|-------------|------------|------------|------------|------------|--------------|------------------|
| Phase | Fund Source | Prior Years | FY 2016/17 | FY 2017/18 | FY 2018/19 | FY 2019/20 | Future Years | Total Programmed |
| CON | 5307 | \$ 3,349 | | | | | | \$ 3,349 |
| CON | OTHER LOCAL | \$ 280 | | | | | | \$ 280 |
| CON | SALESTAX-MEASURE | \$ 557 | | | | | | \$ 557 |
| Total Pr | Total Programmed Funding: \$4,186 | | | | | | | \$ 4,186 |

TIP ID: SF-150014 County: San Francisco System: Transit RTP ID: 94636 CTIPS ID: null

Sponsor: San Francisco Municipal Transport Agency (SFMTA) Implementing Agency: San Francisco Municipal Transport

Project Name: SFMTA 30' Motor Coach Mid-Life Overhaul

Description: SFMTA: Approximately 86 hybrid coaches: Perform midlife overhauls

Air Quality Exempt Code: 2.03 - EXEMPT (40 CFR 93.126) - Rehabilitation of transit vehicles

Route: Post Mile From: Post Mile To: Toll Credits:

| | All funding in thousan | ds of dollars | | | | | | |
|----------|-------------------------------------|---------------|------------|------------|------------|------------|--------------|------------------|
| Phase | Fund Source | Prior Years | FY 2016/17 | FY 2017/18 | FY 2018/19 | FY 2019/20 | Future Years | Total Programmed |
| CON | 5307 | \$ 13,126 | | | | | | \$ 13,126 |
| CON | OTHER LOCAL | \$ 3,281 | | | | | | \$ 3,281 |
| Total Pr | Total Programmed Funding: \$ 16,407 | | | | | | | \$ 16,407 |

TIP ID: SF-150015 County: San Francisco System: Transit RTP ID: 94636 CTIPS ID: null

Sponsor: San Francisco Municipal Transport Agency (SFMTA) Implementing Agency: San Francisco Municipal Transport

Project Name: SFMTA: Replacement of 40' Trolley Coaches

Description: SFMTA: Replace approximately 21 40' ETI electric trolley buses originally in service in 2002 with 21 40' electric trolley buses.

Air Quality Exempt Code: 2.10 - EXEMPT (40 CFR 93.126) - Purchase of new buses and rail cars to replace existing vehicles or for minor

expansions of the fleet

Route: Post Mile From: Post Mile To: Toll Credits:

| | All funding in thousa | nds of dollars | | | | | | |
|----------|------------------------------------|----------------|------------|------------|------------|------------|--------------|------------------|
| Phase | Fund Source | Prior Years | FY 2016/17 | FY 2017/18 | FY 2018/19 | FY 2019/20 | Future Years | Total Programmed |
| CON | 5337 | \$ 20,000 | | | | | | \$ 20,000 |
| CON | OTHER LOCAL | \$ 5,000 | | | | | | \$ 5,000 |
| Total Pr | Total Programmed Funding: \$25,000 | | | | | | | \$ 25,000 |



Draft 2017 TIP \$4 -25 June 17,2016

San Francisco Municipal Transport Agency (SFMTA)

TIP ID: SF-95037B County: San Francisco System: Transit RTP ID: 94636 CTIPS ID: 20600003911

Sponsor: San Francisco Municipal Transport Agency (SFMTA) Implementing Agency: San Francisco Municipal Transport

Project Name: SF Muni Rail Replacement Program

Description: SFMTA: Systemwide - Phased design and replacement of trackway and related systems serving light rail and cable car lines.

Air Quality Exempt Code: 2.09 - EXEMPT (40 CFR 93.126) - Rehabilitation or reconstruction of track structures, track, and trackbed in

existing rights-of-way

Route: Post Mile From: Post Mile To: Toll Credits:

| | All funding in thousands of | dollars | | | | | | |
|----------|-----------------------------|-------------|------------|------------|------------|------------|--------------|------------------|
| Phase | Fund Source | Prior Years | FY 2016/17 | FY 2017/18 | FY 2018/19 | FY 2019/20 | Future Years | Total Programmed |
| PSE | 5307 | \$ 1,500 | | | | | | \$ 1,500 |
| CON | 5307 | \$ 11,701 | | | | | | \$ 11,701 |
| CON | 5309 | \$ 94,010 | | | | | | \$ 94,010 |
| CON | 5337 | \$ 42,718 | | | | | | \$ 42,718 |
| CON | BT | \$ 2,091 | | | | | | \$ 2,091 |
| CON | OTHER LOCAL | \$ 24,525 | | | | | | \$ 24,525 |
| CON | PROP | \$ 4,000 | | | | | | \$ 4,000 |
| CON | SALESTAX-MEASURE | \$ 13,508 | | | | | | \$ 13,508 |
| CON | XTRAN | \$ 5,512 | | | | | | \$ 5,512 |
| Total Pr | ogrammed Funding: | \$ 199,565 | | | | | | \$ 199,565 |

TIP ID: SF-970073 County: San Francisco System: Transit RTP ID: 94636 CTIPS ID: 20600000427

Sponsor: San Francisco Municipal Transport Agency (SFMTA) Implementing Agency: San Francisco Municipal Transport

Project Name: SFMTA: Cable Car Vehicle Renovation Program

Description: San Francisco: Rehabilitate up to four Cable Car vehicles in one year - two undergoing reconstruction, one in major overhaul,

and one in minor overhaul.

Air Quality Exempt Code: 2.03 - EXEMPT (40 CFR 93.126) - Rehabilitation of transit vehicles

Route: Post Mile From: Post Mile To: Toll Credits:

| | All funding in thousands of | dollars | | | | | | |
|----------|-----------------------------|-------------|------------|------------|------------|------------|--------------|------------------|
| Phase | Fund Source | Prior Years | FY 2016/17 | FY 2017/18 | FY 2018/19 | FY 2019/20 | Future Years | Total Programmed |
| CON | 5307 | \$ 8,679 | | | | | | \$ 8,679 |
| CON | 5309 | \$ 6,142 | | | | | | \$ 6,142 |
| CON | 5337 | \$ 3,869 | | | | | | \$ 3,869 |
| CON | BT | \$ 2,168 | | | | | | \$ 2,168 |
| CON | OTHER LOCAL | \$ 2,865 | | | | | | \$ 2,865 |
| CON | SALESTAX-MEASURE | \$ 763 | | | | | | \$ 763 |
| CON | TCI | \$ 125 | | | | | | \$ 125 |
| CON | XTRAN | \$ 180 | | | | | | \$ 180 |
| Total Pr | ogrammed Funding: | \$ 24,791 | | | | | | \$ 24,791 |

TIP ID: SF-970170 County: San Francisco System: Transit RTP ID: 94636 CTIPS ID: 20600000432

Sponsor: San Francisco Municipal Transport Agency (SFMTA) Implementing Agency: San Francisco Municipal Transport

Project Name: SFMTA: Trolley Overhead Recon. Program

Description: San Francisco: LRT: Phased design and replacement of the overhead wires and related traction power system serving light

rail and trolley coach lines.

Air Quality Exempt Code: 2.08 - EXEMPT (40 CFR 93.126) - Reconstruction or renovation of transit buildings and structures (e.g., rail or

bus buildings, storage and maintenance facilities, stations, terminals, and ancillary structures)

Route: Post Mile From: Post Mile To: Toll Credits: All funding in thousands of dollars FY 2017/18 FY 2018/19 Total Programmed **Future Years** Phase Fund Source Prior Years **PSE** 5309 \$1,000 \$ 1.000 PSF PROF \$ 250 \$ 250 CON 5307 \$ 38,825 \$ 38 825 CON 5309 \$ 68,029 \$68,029 CON 5337 \$ 17,166 \$ 17,166 CON BT \$7,019 \$7.019 CON OTHER LOCAL \$ 5,807 \$ 5,807 CON \$ 5,750 \$ 5.750 SALESTAX-MEASURE CON \$ 7.512 \$7,512 CON STP \$ 5,612 \$5.612 CON TSM \$ 183 \$ 183 CON XTRAN \$8,608 \$8.608 \$ 165,761 Total Programmed Funding: \$ 165,761



San Francisco Municipal Transport Agency (SFMTA)

TIP ID: **SF-990003** County: San Francisco System: Transit RTP ID: 240536 CTIPS ID: 10600000246

Sponsor: San Francisco Municipal Transport Agency (SFMTA) Implementing Agency: San Francisco Municipal Transport

Project Name: Global Positioning System

Description: Muni: Global Positioning System, Central Control, and Radio system replacement project.

Air Quality Exempt Code: 2.06 - EXEMPT (40 CFR 93.126) - Construction or renovation of power, signal, and communications systems

Route: Post Mile From: Post Mile To: Toll Credits:

| | All funding in thousands of | dollars | | | | | | |
|-----------|-----------------------------|-------------|------------|------------|------------|------------|--------------|------------------|
| Phase | Fund Source | Prior Years | FY 2016/17 | FY 2017/18 | FY 2018/19 | FY 2019/20 | Future Years | Total Programmed |
| CON | 5208 | \$ 1,987 | | | | | | \$ 1,987 |
| CON | 5307 | \$ 5,000 | | | | | | \$ 5,000 |
| CON | 5309 | \$ 2,502 | | | | | | \$ 2,502 |
| CON | 5337 | \$ 6,600 | | | | | | \$ 6,600 |
| CON | BT | \$ 11,283 | | | | | | \$ 11,283 |
| CON | OTHER LOCAL | \$ 5,029 | | | | | | \$ 5,029 |
| CON | SALESTAX-MEASURE | \$ 1,000 | | | | | | \$ 1,000 |
| CON | XTRAN | \$ 2,525 | | | | | | \$ 2,525 |
| Total Pro | ogrammed Funding: | \$ 35,927 | | | | | | \$ 35,927 |

TIP ID: **SF-990004** County: San Francisco System: Transit RTP ID: 240309 CTIPS ID: 10600000247

Sponsor: San Francisco Municipal Transport Agency (SFMTA) Implementing Agency: San Francisco Municipal Transport

Project Name: Islais Creek Motor Coach Facility

Description: Muni: Islais Creek Motor Coach Facility; Develop a new operating division to replace the Kirkland motor coach operating

facility when it is vacated for redevelopment. Phase 2 will construct a Maintenance and Operations Bldg.

Air Quality Exempt Code: NON-EXEMPT

Route: Post Mile From: Post Mile To: Toll Credits:

All funding in thousands of dollars

Example 2018/17 FV 2018/18 FV 2018/19 FV 2019/20 Fixture Veges

| Dhasa | All funding in thousands of c | dollars Prior Years | FY 2016/17 | FY 2017/18 | FY 2018/19 | FY 2019/20 | Future Years | Total Drawsman |
|----------|-------------------------------|------------------------|-------------|-------------|-------------|-------------|--------------|------------------|
| Phase | | | 1 1 2010/11 | 1 1 2017/10 | 1 1 2010/13 | 1 1 2013/20 | Future Years | Total Programmed |
| PE | 5309 | \$ 3,352 | | | | | | \$ 3,352 |
| PE | XTRAN | \$ 838 | | | | | | \$ 838 |
| CON | 5307 | \$ 2,632 | | | | | | \$ 2,632 |
| CON | 5309 | \$ 56,772 | | | | | | \$ 56,772 |
| CON | BT | \$ 400 | | | | | | \$ 400 |
| CON | CARB | \$ 500 | | | | | | \$ 500 |
| CON | OTHER LOCAL | \$ 10,468 | | | | | | \$ 10,468 |
| CON | RIP | \$ 3,958 | | | | | | \$ 3,958 |
| CON | SALESTAX-MEASURE | \$ 9,181 | | | | | | \$ 9,181 |
| CON | XTRAN | \$ 32,883 | | | | | | \$ 32,883 |
| Total Pr | ogrammed Funding: | \$ 120,985 | | | | | | \$ 120,985 |

TIP ID: SF-990022 County: San Francisco System: Transit RTP ID: 94636 CTIPS ID: 20600001415

Sponsor: San Francisco Municipal Transport Agency (SFMTA) Implementing Agency: San Francisco Municipal Transport

Project Name: SFMTA: ADA Paratransit operating support

Description: Muni: ADA Paratransit Operating Subsidy.; provides funding for increased van/taxi services to people with disabilities who are

prevented from using Muni's fixed route services.

Air Quality Exempt Code: 2.01 - EXEMPT (40 CFR 93.126) - Operating assistance to transit agencies

Route: Post Mile From: Post Mile To: Toll Credits:

All funding in thousands of dollars FY 2016/17 FY 2017/18 FY 2018/19 FY 2019/20 Phase Fund Source Prior Years Future Years Total Programmed CON 5307 \$ 64,880 \$ 64,880 CON OTHER LOCAL \$ 14,813 \$ 14.813 CON SALESTAX-MEASURE \$ 20,356 \$ 20.356 CON XTRAN \$ 117,001 \$ 117,001 \$ 217 049 Total Programmed Funding: \$ 217,049



San Francisco Municipal Transport Agency (SFMTA)

TIP ID: **SF-99T002** County: San Francisco System: Transit RTP ID: 94636 CTIPS ID: 20600001467 Sponsor: San Francisco Municipal Transport Agency (SFMTA) Implementing Agency: San Francisco Municipal Transport

Project Name: Cable Car Traction Power & Guideway Rehab

Description: SFMTA: Cable Car Traction Power and Guideway Rehab; Repair various guideway and infrastructure & make improvements

to the cable car system.

Air Quality Exempt Code: 2.09 - EXEMPT (40 CFR 93.126) - Rehabilitation or reconstruction of track structures, track, and trackbed in

existing rights-of-way

Route: Post Mile From: Post Mile To: Toll Credits:

| | All funding in thousands of o | dollars | | | | | | |
|-----------|-------------------------------|-------------|------------|------------|------------|------------|--------------|------------------|
| Phase | Fund Source | Prior Years | FY 2016/17 | FY 2017/18 | FY 2018/19 | FY 2019/20 | Future Years | Total Programmed |
| PSE | 5309 | \$ 1,000 | | | | | | \$ 1,000 |
| CON | 5307 | \$ 13,146 | | | | | | \$ 13,146 |
| CON | 5309 | \$ 36,093 | | | | | | \$ 36,093 |
| CON | 5337 | \$ 3,000 | | | | | | \$ 3,000 |
| CON | BT | \$ 1,007 | | | | | | \$ 1,007 |
| CON | OTHER LOCAL | \$ 9,446 | | | | | | \$ 9,446 |
| CON | PRIVATE | \$ 1,270 | | | | | | \$ 1,270 |
| CON | SALESTAX-MEASURE | \$ 750 | | | | | | \$ 750 |
| CON | STP | \$ 638 | | | | | | \$ 638 |
| CON | XTRAN | \$ 5,640 | | | | | | \$ 5,640 |
| Total Pro | ogrammed Funding: | \$ 71,990 | | | | | | \$ 71,990 |



End of section

Draft 2017 TIP S4 -28 June 17,2016

samīrans

San Mateo County Transit District (SAMTRANS)

TIP ID: **SM-030023** County: San Mateo System: Transit RTP ID: 94666 CTIPS ID: 20600002693

Sponsor: San Mateo County Transit District (SAMTRANS) Implementing Agency: San Mateo County Transit District

Project Name: SAMTRANS: Preventive Maintenance

Description: SamTrans: Preventative maintenance program for agency fleet.

Air Quality Exempt Code: 2.03 - EXEMPT (40 CFR 93.126) - Rehabilitation of transit vehicles

Route: Post Mile From: Post Mile To: Toll Credits:

| | All funding in thousands of d | Iollars | | | | | | |
|-----------|------------------------------------|-------------|------------|------------|------------|------------|--------------|------------------|
| Phase | Fund Source | Prior Years | FY 2016/17 | FY 2017/18 | FY 2018/19 | FY 2019/20 | Future Years | Total Programmed |
| CON | 5307 | \$ 30,194 | | | | | | \$ 30,194 |
| CON | BT | \$ 79 | | | | | | \$ 79 |
| CON | OTHER LOCAL | \$ 2,790 | | | | | | \$ 2,790 |
| CON | SALESTAX-MEASURE | \$ 5,387 | | | | | | \$ 5,387 |
| CON | STP | \$ 17,163 | | | | | | \$ 17,163 |
| Total Pro | Total Programmed Funding: \$55,613 | | | | | | | \$ 55,613 |

TIP ID: **SM-070049** County: San Mateo System: Transit RTP ID: 94666 CTIPS ID: 20600004181

Sponsor: San Mateo County Transit District (SAMTRANS) Implementing Agency: San Mateo County Transit District

Project Name: Facility/Equipment Rehabilitation/Replacement

Description: SAMTRANS: Operating/maintenance facility/equip rehabilitation/replacement, including the provision of facility improvements

for admin, maintenance, and operations at the Central Administrative facility, the Brewster Depot, and the North and South

Bases

Air Quality Exempt Code: 2.05 - EXEMPT (40 CFR 93.126) - Purchase of operating equipment for vehicles (e.g., radios, fareboxes, lifts,

etc.)

Route: Post Mile From: Post Mile To: Toll Credits:

| | All funding in thousands of o | dollars | | | | | | |
|----------|-------------------------------|-------------|------------|------------|------------|------------|--------------|------------------|
| Phase | Fund Source | Prior Years | FY 2016/17 | FY 2017/18 | FY 2018/19 | FY 2019/20 | Future Years | Total Programmed |
| CON | 5307 | \$ 656 | | | | | | \$ 656 |
| CON | 5309 | \$ 746 | | | | | | \$ 746 |
| CON | OTHER LOCAL | \$ 60 | | | | | | \$ 60 |
| CON | PROP | \$ 186 | | | | | | \$ 186 |
| CON | SALESTAX-MEASURE | \$ 104 | | | | | | \$ 104 |
| Total Pr | ogrammed Funding: | \$ 1,753 | | | | | | \$ 1,753 |

TIP ID: **SM-110054** County: San Mateo System: Transit RTP ID: 94666 CTIPS ID: 20600005266

Sponsor: San Mateo County Transit District (SAMTRANS) Implementing Agency: San Mateo County Transit District

Project Name: Reconfiguration of San Carlos Transit Center

Description: San Carlos Transit Center: Reconfigure and rehabilitate the current transit center to facilitate improved safety and

connections between SamTrans fixed-route bus service, Caltrain commuter rail, local shuttles, and pedestrians and bicyclists.

Air Quality Exempt Code: 2.08 - EXEMPT (40 CFR 93.126) - Reconstruction or renovation of transit buildings and structures (e.g., rail or

bus buildings, storage and maintenance facilities, stations, terminals, and ancillary structures)

Route: Post Mile From: Post Mile To: Toll Credits:

| | All funding in thousands of o | | | | | | | |
|----------|-----------------------------------|-------------|------------|------------|------------|------------|--------------|------------------|
| Phase | Fund Source | Prior Years | FY 2016/17 | FY 2017/18 | FY 2018/19 | FY 2019/20 | Future Years | Total Programmed |
| CON | 5309 | \$ 3,500 | | | | | | \$ 3,500 |
| CON | PROP | \$ 666 | | | | | | \$ 666 |
| CON | SALESTAX-MEASURE | \$ 818 | | | | | | \$ 818 |
| Total Pr | Total Programmed Funding: \$4,984 | | | | | | | \$ 4,984 |

TIP ID: **SM-110062** County: San Mateo System: Transit RTP ID: 94666 CTIPS ID: 20600005372

Sponsor: San Mateo County Transit District (SAMTRANS) Implementing Agency: San Mateo County Transit District

Project Name: Samtrans - Replace 62 1998 Gillig Buses

Description: Samtrans: Replace 62-40' 1998 Gillig Buses, which have exceeded their useful life.

Air Quality Exempt Code: 2.10 - EXEMPT (40 CFR 93.126) - Purchase of new buses and rail cars to replace existing vehicles or for minor

expansions of the fleet

Route: Post Mile From: Post Mile To: Toll Credits:

| | All funding in thousands of | dollars | | | | | | |
|----------|-------------------------------------|-------------|------------|------------|------------|------------|--------------|------------------|
| Phase | Fund Source | Prior Years | FY 2016/17 | FY 2017/18 | FY 2018/19 | FY 2019/20 | Future Years | Total Programmed |
| CON | 5307 | \$ 17,397 | | | | | | \$ 17,397 |
| CON | 5309 | \$ 4,950 | | | | | | \$ 4,950 |
| CON | PROP | \$ 7,778 | | | | | | \$ 7,778 |
| CON | SALESTAX-MEASURE | \$ 5,505 | | | | | | \$ 5,505 |
| Total Pr | Total Programmed Funding: \$ 35,630 | | | | | | | \$ 35,630 |



Draft 2017 TIP S4 -29 June 17,2016

San Mateo County Transit District (SAMTRANS)

TIP ID: **SM-110068** County: San Mateo System: Transit RTP ID: 94666 CTIPS ID: 20600005485

Sponsor: San Mateo County Transit District (SAMTRANS) Implementing Agency: San Mateo County Transit District

Project Name: SAMTRANS: Replacement of Articulated Bus Fleet

Description: SAMTRANS: 60' articulated buses: Replace up to 55 2002 60' NABI diesel articulated buses that have exceeded their useful

life.

Air Quality Exempt Code: 2.10 - EXEMPT (40 CFR 93.126) - Purchase of new buses and rail cars to replace existing vehicles or for minor

expansions of the fleet

Route: Post Mile From: Post Mile To: Toll Credits:

| | All funding in thousands of | dollars | | | | | | |
|----------|-----------------------------|-------------|------------|------------|------------|------------|--------------|------------------|
| Phase | Fund Source | Prior Years | FY 2016/17 | FY 2017/18 | FY 2018/19 | FY 2019/20 | Future Years | Total Programmed |
| CON | 5307 | \$ 40,157 | | | | | | \$ 40,157 |
| CON | OTHER LOCAL | \$ 8,134 | | | | | | \$ 8,134 |
| CON | PROP | \$ 5,000 | | | | | | \$ 5,000 |
| CON | SALESTAX-MEASURE | \$ 4,425 | | | | | | \$ 4,425 |
| Total Pr | ogrammed Funding: | \$ 57,716 | | | | | | \$ 57,716 |

TIP ID: **SM-130025** County: San Mateo System: Transit RTP ID: 94666 CTIPS ID: 20600005768

Sponsor: San Mateo County Transit District (SAMTRANS) Implementing Agency: San Mateo County Transit District

Project Name: SamTrans Service Plan (SSP)

Description: SamTrans: System-wide: Offset a reduction in price for the Day Pass by \$1.00 and install new signage for new and modified

bus routes

Air Quality Exempt Code: 2.01 - EXEMPT (40 CFR 93.126) - Operating assistance to transit agencies

Route: Post Mile From: Post Mile To: Toll Credits:

| | All funding in thousands of dollars | | | | | | | |
|----------------------------------|-------------------------------------|-------------|------------|------------|------------|------------|--------------|------------------|
| Phase | Fund Source | Prior Years | FY 2016/17 | FY 2017/18 | FY 2018/19 | FY 2019/20 | Future Years | Total Programmed |
| CON | SALESTAX-MEASURE | \$ 993 | | | | | | \$ 993 |
| Total Programmed Funding: \$ 993 | | | | | | | \$ 993 | |

TIP ID: **SM-150005** County: San Mateo System: Transit RTP ID: 94666 CTIPS ID: 20600005900

Sponsor: San Mateo County Transit District (SAMTRANS) Implementing Agency: San Mateo County Transit District

Project Name: SAMTRANS: Replacement of 2003 Gillig Buses

Description: SAMTRANS: 40' Gillig buses: Replacement of 60 2003 40' Gillig Buses that have reached the end of their useful life.

Air Quality Exempt Code: 2.10 - EXEMPT (40 CFR 93.126) - Purchase of new buses and rail cars to replace existing vehicles or for minor

expansions of the fleet

Route: Post Mile From: Post Mile To: Toll Credits:

| | All funding in thousands of | dollars | | | | | | |
|----------|-----------------------------|-------------|------------|------------|------------|------------|--------------|------------------|
| Phase | Fund Source | Prior Years | FY 2016/17 | FY 2017/18 | FY 2018/19 | FY 2019/20 | Future Years | Total Programmed |
| CON | 5307 | \$ 26,915 | | | | | | \$ 26,915 |
| CON | PROP | \$ 5,000 | | | | | | \$ 5,000 |
| CON | SALESTAX-MEASURE | \$ 1,518 | | | | | | \$ 1,518 |
| Total Pr | ogrammed Funding: | \$ 33,433 | | | | | | \$ 33,433 |

TIP ID: **SM-150008** County: San Mateo System: Transit RTP ID: 94666 CTIPS ID: 20600005960

Sponsor: San Mateo County Transit District (SAMTRANS) Implementing Agency: San Mateo County Transit District

Project Name: SamTrans - Replacement of Non-Rev Vehicles

Description: SamTrans: Non-revenue vehicles: Replace (15) non-revenue service support vehicles

Air Quality Exempt Code: 2.02 - EXEMPT (40 CFR 93.126) - Purchase of support vehicles

Route: Post Mile From: Post Mile To: Toll Credits:

| | All funding in thousands of | dollars | | | | | | |
|----------|-----------------------------|-------------|------------|------------|------------|------------|--------------|------------------|
| Phase | Fund Source | Prior Years | FY 2016/17 | FY 2017/18 | FY 2018/19 | FY 2019/20 | Future Years | Total Programmed |
| CON | 5307 | \$ 616 | | | | | | \$ 616 |
| CON | SALESTAX-MEASURE | \$ 154 | | | | | | \$ 154 |
| Total Pr | ogrammed Funding: | \$ 770 | | | | | | \$ 770 |

TIP ID: SM-150010 County: San Mateo System: Transit RTP ID: 94666 CTIPS ID: null

Sponsor: San Mateo County Transit District (SAMTRANS) Implementing Agency: San Mateo County Transit District

Project Name: SamTrans - Replacement of Cutaway Buses

Description: SamTrans: Readi-Wheels Paratransit service: Purchase replacement cutaway buses

Air Quality Exempt Code: 2.10 - EXEMPT (40 CFR 93.126) - Purchase of new buses and rail cars to replace existing vehicles or for minor

expansions of the fleet

Route: Post Mile From: Post Mile To: Toll Credits:

| | All funding in thousands of o | dollars | | | | | | |
|----------|-------------------------------|-------------|------------|------------|------------|------------|--------------|------------------|
| Phase | Fund Source | Prior Years | FY 2016/17 | FY 2017/18 | FY 2018/19 | FY 2019/20 | Future Years | Total Programmed |
| CON | 5307 | \$ 900 | | | | | | \$ 900 |
| CON | SALESTAX-MEASURE | \$ 198 | | | | | | \$ 198 |
| Total Pr | ogrammed Funding: | \$ 1,098 | | | | | | \$ 1,098 |



Draft 2017 TIP \$4 -30 June 17,2016

San Mateo County Transit District (SAMTRANS)

TIP ID: SM-150011 County: San Mateo System: Transit RTP ID: 94666 CTIPS ID: null

Sponsor: San Mateo County Transit District (SAMTRANS) Implementing Agency: San Mateo County Transit District

Project Name: SamTrans - Purchase of Replacement Minivans

Description: SamTrans: Purchase ten new replacement minivans used for ADA Paratransit service

Air Quality Exempt Code: 2.10 - EXEMPT (40 CFR 93.126) - Purchase of new buses and rail cars to replace existing vehicles or for minor

expansions of the fleet

Route: Post Mile From: Post Mile To: Toll Credits:

| | All funding in thousands of o | iollars | | | | | | |
|----------|-------------------------------|-------------|------------|------------|------------|------------|--------------|------------------|
| Phase | Fund Source | Prior Years | FY 2016/17 | FY 2017/18 | FY 2018/19 | FY 2019/20 | Future Years | Total Programmed |
| CON | 5307 | \$ 418 | | | | | | \$ 418 |
| CON | SALESTAX-MEASURE | \$ 92 | | | | | | \$ 92 |
| Total Pr | ogrammed Funding: | \$ 510 | | | | | | \$ 510 |

TIP ID: **SM-990026** County: San Mateo System: Transit RTP ID: 94666 CTIPS ID: 20600001497

Sponsor: San Mateo County Transit District (SAMTRANS) Implementing Agency: San Mateo County Transit District

Project Name: SAMTRANS: ADA Paratransit Operating Subsidy Description: SamTrans: ADA Paratransit Operating Subsidy.

Air Quality Exempt Code: 2.01 - EXEMPT (40 CFR 93.126) - Operating assistance to transit agencies

Route: Post Mile From: Post Mile To: Toll Credits:

| | All funding in thousands of o | dollars | | | | | | |
|----------|-------------------------------|-------------|------------|------------|------------|------------|--------------|------------------|
| Phase | Fund Source | Prior Years | FY 2016/17 | FY 2017/18 | FY 2018/19 | FY 2019/20 | Future Years | Total Programmed |
| CON | 5307 | \$ 8,472 | | | | | | \$ 8,472 |
| CON | OTHER LOCAL | \$ 1,195 | | | | | | \$ 1,195 |
| CON | SALESTAX-MEASURE | \$ 924 | | | | | | \$ 924 |
| Total Pr | ogrammed Funding: | \$ 10,592 | | | | | | \$ 10,592 |



Draft 2017 TIP S4 -31 June 17,2016



San Mateo County Transit District (SAMTRANS)

The page left Intentionally blank





Santa Clara Valley Transportation Authority (VTA)

TIP ID: **BRT030001** County: Santa Clara System: Transit RTP ID: 240375 CTIPS ID: 20600002404

Sponsor: Santa Clara Valley Transportation Authority (VTA) Implementing Agency: Santa Clara Valley Transportation

Project Name: BART - Berryessa to San Jose Extension

Description: BART: Extend BART from Berryessa Station to San Jose and Santa Clara. (Please see expanded project description for more

details.)

Air Quality Exempt Code: NON-EXEMPT

Route: Post Mile From: Post Mile To: Toll Credits: \$1,682,878

| | All funding in thousands of | dollars | | | | | | |
|----------|-----------------------------|-------------|------------|------------|------------|------------|--------------|------------------|
| Phase | Fund Source | Prior Years | FY 2016/17 | FY 2017/18 | FY 2018/19 | FY 2019/20 | Future Years | Total Programmed |
| PE | SALESTAX-MEASURE | \$ 1,000 | | | | | | \$ 1,000 |
| PSE | RIP | | | \$ 14,672 | | | | \$ 14,672 |
| CON | RTP-LRP | | | | | | \$ 3,942,628 | \$ 3,942,628 |
| CON | SALESTAX-MEASURE | | | \$ 4,000 | | | | \$ 4,000 |
| Total Pr | ogrammed Funding: | \$ 1,000 | | \$ 18,672 | | | \$ 3,942,628 | \$ 3,962,300 |

TIP ID: SCL050001 County: Santa Clara System: Transit RTP ID: 94610 CTIPS ID: 20600002923

Sponsor: Santa Clara Valley Transportation Authority (VTA) Implementing Agency: Santa Clara Valley Transportation

Project Name: VTA: Standard & Small Bus Replacement
Description: VTA: Standard and Small Bus Replacement

Air Quality Exempt Code: 2.10 - EXEMPT (40 CFR 93.126) - Purchase of new buses and rail cars to replace existing vehicles or for minor

expansions of the fleet

Route: Post Mile From: Post Mile To: Toll Credits:

| | All funding in thousands of dollars | | | | | | | |
|----------|-------------------------------------|-------------|------------|------------|------------|------------|--------------|------------------|
| Phase | Fund Source | Prior Years | FY 2016/17 | FY 2017/18 | FY 2018/19 | FY 2019/20 | Future Years | Total Programmed |
| CON | 5307 | \$ 64,508 | | | | | | \$ 64,508 |
| CON | 5309 | \$ 7,390 | | | | | | \$ 7,390 |
| CON | 5339 | \$ 11,923 | | | | | | \$ 11,923 |
| CON | OTHER LOCAL | \$ 121,229 | | | | | | \$ 121,229 |
| CON | PROP | \$ 5,848 | | | | | | \$ 5,848 |
| Total Pr | Total Programmed Funding: \$210,898 | | | | | | | \$ 210,898 |

TIP ID: **SCL050002** County: Santa Clara System: Transit RTP ID: 94610 CTIPS ID: 20600002925

Sponsor: Santa Clara Valley Transportation Authority (VTA) Implementing Agency: Santa Clara Valley Transportation

Project Name: VTA: Rail Replacement Program

Description: VTA: Rail Replacement Program throughout the Light Rail system (no rail expansion).

Air Quality Exempt Code: 2.09 - EXEMPT (40 CFR 93.126) - Rehabilitation or reconstruction of track structures, track, and trackbed in

existing rights-of-way ute: Post Mile From: Post

Route: Post Mile From: Post Mile To: Toll Credits:

All funding in thousands of dollars

| | All funding in thousand | s of dollars | | | | | | |
|----------|-------------------------------------|--------------|------------|------------|------------|------------|--------------|------------------|
| Phase | Fund Source | Prior Years | FY 2016/17 | FY 2017/18 | FY 2018/19 | FY 2019/20 | Future Years | Total Programmed |
| CON | 5307 | \$ 1,086 | | | | | | \$ 1,086 |
| CON | 5309 | \$ 11,025 | | | | | | \$ 11,025 |
| CON | 5337 | \$ 10,805 | | | | | | \$ 10,805 |
| CON | OTHER LOCAL | \$ 5,805 | | | | | | \$ 5,805 |
| CON | PROP | \$ 1,328 | | | | | | \$ 1,328 |
| Total Pr | Total Programmed Funding: \$ 30,049 | | | | | | | \$ 30,049 |

TIP ID: SCL050009 County: Santa Clara System: Transit RTP ID: 22956 CTIPS ID: 20600002929

Sponsor: Santa Clara Valley Transportation Authority (VTA) Implementing Agency: Santa Clara Valley Transportation

Project Name: Capitol Expressway LRT Extension- Phase II

Description: In the East Valley: The Capitol Avenue light rail line from the existing Alum Rock Transit Center to a rebuilt Eastridge Transit

Center (2.6 miles): provide light rail extension

Air Quality Exempt Code: NON-EXEMPT

Route: Post Mile From: Post Mile To: Toll Credits:

| | All funding in thousands of | dollars | | | | | | |
|----------|-----------------------------|-------------|------------|------------|------------|------------|--------------|------------------|
| Phase | Fund Source | Prior Years | FY 2016/17 | FY 2017/18 | FY 2018/19 | FY 2019/20 | Future Years | Total Programmed |
| PSE | SALESTAX-MEASURE | \$ 52,166 | | | | | | \$ 52,166 |
| ROW | RIP | \$ 23,000 | | | | | | \$ 23,000 |
| ROW | SALESTAX-MEASURE | \$ 12,573 | | | | | | \$ 12,573 |
| CON | RIP | \$ 34,540 | | | | | | \$ 34,540 |
| CON | RTP-LRP | | | | | | \$ 169,621 | \$ 169,621 |
| CON | SALESTAX-MEASURE | \$ 2,000 | | | | | | \$ 2,000 |
| Total Pr | ogrammed Funding: | \$ 124,279 | | | | | \$ 169,621 | \$ 293,900 |

June 17,2016



Santa Clara Valley Transportation Authority (VTA)

TIP ID: **SCL050046** County: Santa Clara System: Transit RTP ID: 94610 CTIPS ID: 20600003601

Sponsor: Santa Clara Valley Transportation Authority (VTA) Implementing Agency: Santa Clara Valley Transportation

Project Name: VTA: ADA Operating Set Aside

Description: VTA: ADA operating assistance set aside.

Air Quality Exempt Code: 2.01 - EXEMPT (40 CFR 93.126) - Operating assistance to transit agencies

Route: Post Mile From: Post Mile To: Toll Credits:

| | All funding in thousands of dollars | | | | | | | |
|----------|-------------------------------------|-------------|------------|------------|------------|------------|--------------|------------------|
| Phase | Fund Source | Prior Years | FY 2016/17 | FY 2017/18 | FY 2018/19 | FY 2019/20 | Future Years | Total Programmed |
| CON | 5307 | \$ 38,791 | | | | | | \$ 38,791 |
| CON | OTHER LOCAL | \$ 7,285 | | | | | | \$ 7,285 |
| CON | XTRAN | \$ 2,553 | | | | | | \$ 2,553 |
| Total Pr | Total Programmed Funding: \$48,630 | | | | | | | \$ 48,630 |

TIP ID: SCL050049 County: Santa Clara System: Transit RTP ID: 94610 CTIPS ID: 20600003604

Sponsor: Santa Clara Valley Transportation Authority (VTA) Implementing Agency: Santa Clara Valley Transportation

Project Name: VTA: Rail Substation Rehab/Replacement

Description: VTA: Guadalupe Light Rail Corridor; Rehabilitate electrical elements (such as disconnect switches, DC breakers, etc.) of

traction power substations.

Air Quality Exempt Code: 2.06 - EXEMPT (40 CFR 93.126) - Construction or renovation of power, signal, and communications systems

Route: Post Mile From: Post Mile To: Toll Credits:

| | All funding in thousands | s of dollars | | | | | | |
|-----------|-------------------------------------|--------------|------------|------------|------------|------------|--------------|------------------|
| Phase | Fund Source | Prior Years | FY 2016/17 | FY 2017/18 | FY 2018/19 | FY 2019/20 | Future Years | Total Programmed |
| CON | 5307 | \$ 522 | | | | | | \$ 522 |
| CON | 5309 | \$ 11,930 | | | | | | \$ 11,930 |
| CON | 5337 | \$ 7,560 | | | | | | \$ 7,560 |
| CON | OTHER LOCAL | \$ 3,100 | | | | | | \$ 3,100 |
| CON | PROP | \$ 2,500 | | | | | | \$ 2,500 |
| CON | XTRAN | \$ 30 | | | | | | \$ 30 |
| Total Pro | Fotal Programmed Funding: \$ 25,642 | | | | | | | \$ 25,642 |

TIP ID: SCL090040 County: Santa Clara System: Transit RTP ID: 98119 CTIPS ID: 20600004673 Sponsor: Santa Clara Valley Transportation Authority (VTA) Implementing Agency: Santa Clara Valley Transportation

Project Name: LRT Extension to Vasona Junction

Description: In Campbell: Extend the light-rail line from the existing Winchester Station to a new Vasona Junction Station, near Route 85.

Air Quality Exempt Code: NON-EXEMPT

Route: Post Mile From: Post Mile To: Toll Credits:

| | All funding in thousands of | dollars | | | | | | |
|----------|------------------------------------|-------------|------------|------------|------------|------------|--------------|------------------|
| Phase | Fund Source | Prior Years | FY 2016/17 | FY 2017/18 | FY 2018/19 | FY 2019/20 | Future Years | Total Programmed |
| PE | SALESTAX-MEASURE | \$ 23,000 | | | | | | \$ 23,000 |
| ROW | SALESTAX-MEASURE | \$ 2,000 | | | | | | \$ 2,000 |
| CON | RTP-LRP | | | | | | \$ 150,000 | \$ 150,000 |
| CON | SALESTAX-MEASURE | | | | | \$ 1,000 | | \$ 1,000 |
| Total Pr | Total Programmed Funding: \$25,000 | | | | | \$ 1,000 | \$ 150,000 | \$ 176,000 |

TIP ID: SCL090041 County: Santa Clara System: Transit RTP ID: 94610 CTIPS ID: 20600004771

Sponsor: Santa Clara Valley Transportation Authority (VTA) Implementing Agency: Santa Clara Valley Transportation

Project Name: VTA: Photovoltaic Solar Panel Alternative Energy

Description: VTA: On the Berryessa BART Station: parking structure: Install photovoltaic solar panels

Air Quality Exempt Code: 2.06 - EXEMPT (40 CFR 93.126) - Construction or renovation of power, signal, and communications systems

Route: Post Mile From: Post Mile To: Toll Credits:

| | All funding in thousand | s of dollars | | | | | | |
|----------------------------------|-------------------------|--------------|------------|------------|------------|------------|--------------|------------------|
| Phase | Fund Source | Prior Years | FY 2016/17 | FY 2017/18 | FY 2018/19 | FY 2019/20 | Future Years | Total Programmed |
| CON | 5309 | \$ 750 | | | | | | \$ 750 |
| CON | OTHER LOCAL | \$ 188 | | | | | | \$ 188 |
| Total Programmed Funding: \$ 938 | | | | | | | \$ 938 | |



Draft 2017 TIP S4 -34 June 17,2016

Santa Clara Valley Transportation Authority (VTA)

TIP ID: SCL090044 County: Santa Clara System: Transit RTP ID: 94610 CTIPS ID: 20600004780

Sponsor: Santa Clara Valley Transportation Authority (VTA) Implementing Agency: Santa Clara Valley Transportation

Project Name: VTA: TP OCS Rehab & Replacement

Description: VTA: Rehabilitate and replace overhead catenary system (OCS) and associated components

Air Quality Exempt Code: 2.06 - EXEMPT (40 CFR 93.126) - Construction or renovation of power, signal, and communications systems

Route: Post Mile From: Post Mile To: Toll Credits:

| | All funding in thousan | ds of dollars | | | | | | |
|----------|------------------------------------|---------------|------------|------------|------------|------------|--------------|------------------|
| Phase | Fund Source | Prior Years | FY 2016/17 | FY 2017/18 | FY 2018/19 | FY 2019/20 | Future Years | Total Programmed |
| CON | 5309 | \$ 7,268 | | | | | | \$ 7,268 |
| CON | OTHER LOCAL | \$ 1,817 | | | | | | \$ 1,817 |
| Total Pr | Total Programmed Funding: \$ 9,085 | | | | | | | \$ 9,085 |

TIP ID: SCL110005 County: Santa Clara System: Transit RTP ID: 240374 CTIPS ID: 20600004633

Sponsor: Santa Clara Valley Transportation Authority (VTA) Implementing Agency: Santa Clara Valley Transportation

Project Name: BART - Warm Springs to Berryessa Extension

Description: In Santa Clara County: This project will extend BART from Warm Springs to the future Berryessa Station in San Jose,

California.

Air Quality Exempt Code: NON-EXEMPT

Route: Post Mile From: Post Mile To: Toll Credits: \$5,785,468

| | All funding in thousands of | dollars | | | | | | |
|----------|---------------------------------------|-------------|------------|------------|------------|------------|--------------|------------------|
| Phase | Fund Source | Prior Years | FY 2016/17 | FY 2017/18 | FY 2018/19 | FY 2019/20 | Future Years | Total Programmed |
| PE | TCRP | \$ 78,860 | | | | | | \$ 78,860 |
| PSE | TCRP | \$ 65,000 | | | | | | \$ 65,000 |
| ROW | SALESTAX-MEASURE | \$ 340,640 | | | | | | \$ 340,640 |
| CON | 5309 | \$ 691,766 | \$ 100,000 | \$ 97,415 | | | | \$ 889,181 |
| CON | RIP | \$ 50,440 | | | | | | \$ 50,440 |
| CON | SALESTAX-MEASURE | \$ 762,378 | \$ 176,362 | | | | | \$ 938,740 |
| CON | TCRP | \$ 159,039 | | | | | | \$ 159,039 |
| Total Pr | Total Programmed Funding: \$2,148,123 | | \$ 276,362 | \$ 97,415 | | | | \$ 2,521,900 |

TIP ID: SCL110009 County: Santa Clara System: Transit RTP ID: 240119 CTIPS ID: 20600004619

Sponsor: Santa Clara Valley Transportation Authority (VTA) Implementing Agency: Santa Clara Valley Transportation

Project Name: El Camino Real Bus Rapid Transit

Description: In Santa Clara County: Implement Bus Rapid Transit improvements on El Camino Real/The Alameda including: dedicated

guideways, signal prioritization, low-floor boarding, ticket vending machines, premium BRT stations, real-time information,

branded buses.

Air Quality Exempt Code: NON-EXEMPT

Route: 82 Post Mile From: Post Mile To: Toll Credits:

| | All funding in thousands of | dollars | | | | | | |
|-----------|-------------------------------------|-------------|------------|------------|------------|------------|--------------|------------------|
| Phase | Fund Source | Prior Years | FY 2016/17 | FY 2017/18 | FY 2018/19 | FY 2019/20 | Future Years | Total Programmed |
| ENV | OTHER LOCAL | \$ 2,800 | | | | | | \$ 2,800 |
| ENV | SALESTAX-MEASURE | \$ 2,000 | | | | | | \$ 2,000 |
| PSE | SALESTAX-MEASURE | \$ 19,100 | | | | | | \$ 19,100 |
| ROW | SALESTAX-MEASURE | \$ 3,600 | | | | | | \$ 3,600 |
| CON | RTP-LRP | | | | | | \$ 206,200 | \$ 206,200 |
| Total Pro | Total Programmed Funding: \$ 27,500 | | | | | | \$ 206,200 | \$ 233,700 |

TIP ID: **SCL110010** County: Santa Clara System: Transit RTP ID: 240118 CTIPS ID: 20600004634

Sponsor: Santa Clara Valley Transportation Authority (VTA) Implementing Agency: Santa Clara Valley Transportation

Project Name: VTA: Stevens Creek Bus Rapid Transit

Description: In Santa Clara County: Stevens Creek corridor: Implement Bus Rapid Transit improvements including dedicated guideways,

signal prioritization, low-floor boarding, ticket vending machines, premium BRT stations, real-time info, and specialized

vehicles

Air Quality Exempt Code: NON-EXEMPT

Route: Post Mile From: Post Mile To: Toll Credits:

| | All funding in thousands of o | dollars | | | | | | |
|----------|-------------------------------|-------------|------------|------------|------------|------------|--------------|------------------|
| Phase | Fund Source | Prior Years | FY 2016/17 | FY 2017/18 | FY 2018/19 | FY 2019/20 | Future Years | Total Programmed |
| ENV | SALESTAX-MEASURE | | | | \$ 3,200 | | | \$ 3,200 |
| PSE | RTP-LRP | | | | | | \$ 10,900 | \$ 10,900 |
| PSE | SALESTAX-MEASURE | | | | | \$ 2,000 | | \$ 2,000 |
| ROW | SALESTAX-MEASURE | | | | | \$ 2,000 | | \$ 2,000 |
| CON | CMAQ | \$ 713 | | | | | | \$ 713 |
| CON | RTP-LRP | | | | | | \$ 142,600 | \$ 142,600 |
| CON | SALESTAX-MEASURE | \$ 94 | | | | | | \$ 94 |
| Total Pr | ogrammed Funding: | \$ 807 | | | \$ 3,200 | \$ 4,000 | \$ 153,500 | \$ 161,507 |



Draft 2017 TIP \$4 -35 June 17,2016

Santa Clara Valley Transportation Authority (VTA)

TIP ID: **SCL110099** County: Santa Clara System: Transit RTP ID: 94610 CTIPS ID: 20600005240

Sponsor: Santa Clara Valley Transportation Authority (VTA) Implementing Agency: Santa Clara Valley Transportation

Project Name: VTA: Light Rail Bridge and Structure - SG Repair

Description: Various Locations: Light rail bridge and structure defect investigation and repair. Stabilization measures to address Hamilton

structure settlement.

Route:

Air Quality Exempt Code: 2.09 - EXEMPT (40 CFR 93.126) - Rehabilitation or reconstruction of track structures, track, and trackbed in

existing rights-of-way
Post Mile From: Post Mile To:

All funding in thousands of dollars FY 2016/17 FY 2017/18 FY 2018/19 FY 2019/20 Total Programmed Phase Prior Years Future Years Fund Source CON 5309 \$ 1,360 \$ 1.360 OTHER LOCAL CON \$ 340 \$ 340 Total Programmed Funding: \$ 1,700 \$ 1.700

Toll Credits:

TIP ID: **SCL110100** County: Santa Clara System: Transit RTP ID: 94610 CTIPS ID: 20600005249

Sponsor: Santa Clara Valley Transportation Authority (VTA) Implementing Agency: Santa Clara Valley Transportation

Project Name: VTA: Kinkisharyo LRV Overhaul Program

Description: VTA: Scheduled overhaul of Kinkisharyo Light Rail Vehicles.

Air Quality Exempt Code: 2.03 - EXEMPT (40 CFR 93.126) - Rehabilitation of transit vehicles

Route: Post Mile From: Post Mile To: Toll Credits:

All funding in thousands of dollars FY 2016/17 FY 2017/18 FY 2018/19 FY 2019/20 Total Programmed Phase Fund Source Prior Years **Future Years** CON 5309 \$ 1,030 \$ 1.030 OTHER LOCAL CON \$ 257 \$ 257 \$ 1 287 Total Programmed Funding: \$ 1.287

TIP ID: **SCL110104** County: Santa Clara System: Transit RTP ID: 94610 CTIPS ID: 20600005250

Sponsor: Santa Clara Valley Transportation Authority (VTA) Implementing Agency: Santa Clara Valley Transportation

Project Name: VTA: Light Rail Track Crossovers and Switches

Description: VTA: In the light rail system: Add light rail crossovers and switches to priority areas where crossovers are not currently

available to enhance operational flexibility.

Air Quality Exempt Code: 2.09 - EXEMPT (40 CFR 93.126) - Rehabilitation or reconstruction of track structures, track, and trackbed in

existing rights-of-way

Route: Post Mile From: Post Mile To: Toll Credits:

| | All funding in thousar | nds of dollars | | | | | | |
|----------|-----------------------------------|----------------|------------|------------|------------|------------|--------------|------------------|
| Phase | Fund Source | Prior Years | FY 2016/17 | FY 2017/18 | FY 2018/19 | FY 2019/20 | Future Years | Total Programmed |
| CON | 5309 | \$ 580 | | | | | | \$ 580 |
| CON | 5337 | \$ 2,957 | | | | | | \$ 2,957 |
| CON | OTHER LOCAL | \$ 884 | | | | | | \$ 884 |
| Total Pr | Total Programmed Funding: \$4,421 | | | | | | | \$ 4,421 |

TIP ID: **SCL130040** County: Santa Clara System: Transit RTP ID: 240509 CTIPS ID: 20600005711

Sponsor: Santa Clara Valley Transportation Authority (VTA) Implementing Agency: Santa Clara Valley Transportation

Project Name: Montague Expy Ped Bridge at Milpitas BART

Description: In Milpitas: At Milpitas BART Station: Over Montague Expressway: Construct a pedestrian bridge

Air Quality Exempt Code: 3.02 - EXEMPT (40 CFR 93.126) - Bicycle and pedestrian facilities

Route: Post Mile From: Post Mile To: Toll Credits:

| | All funding in thousands | s of dollars | | | | | | |
|----------|---------------------------------|--------------|------------|------------|------------|------------|--------------|------------------|
| Phase | Fund Source | Prior Years | FY 2016/17 | FY 2017/18 | FY 2018/19 | FY 2019/20 | Future Years | Total Programmed |
| PE | CMAQ | \$ 744 | | | | | | \$ 744 |
| PE | OTHER LOCAL | \$ 97 | | | | | | \$ 97 |
| CON | CMAQ | | \$ 2,769 | | | | | \$ 2,769 |
| CON | OTHER LOCAL | | \$ 359 | | | | | \$ 359 |
| CON | RTP-LRP | | | | | | \$ 8,779 | \$ 8,779 |
| Total Pr | Total Programmed Funding: \$841 | | \$ 3,127 | | | | \$ 8,779 | \$ 12,747 |



Draft 2017 TIP \$4 -36 June 17,2016

Santa Clara Valley Transportation Authority (VTA)

TIP ID: **SCL150005** County: Santa Clara System: Transit RTP ID: 94610 CTIPS ID: 20600005889

Sponsor: Santa Clara Valley Transportation Authority (VTA) Implementing Agency: Santa Clara Valley Transportation

Project Name: VTA Train to Wayside Communication System Upgrade

Description: VTA: Communications: Upgrade the existing DOS based train-to-wayside communications (TWC) system to a Windows

based system while keeping the original system's operational functionality.

Post Mile To:

Air Quality Exempt Code: 2.05 - EXEMPT (40 CFR 93.126) - Purchase of operating equipment for vehicles (e.g., radios, fareboxes, lifts,

etc.)

Post Mile From:

Route:

All funding in thousands of dollars FY 2016/17 FY 2017/18 FY 2018/19 FY 2019/20 Total Programmed Phase Prior Years Future Years Fund Source CON 5337 \$ 200 \$ 200 OTHER LOCAL CON \$ 50 \$ 50 Total Programmed Funding: \$ 250 \$ 250

Toll Credits:

TIP ID: **SCL150006** County: Santa Clara System: Transit RTP ID: 94610 CTIPS ID: 20600005890

Sponsor: Santa Clara Valley Transportation Authority (VTA) Implementing Agency: Santa Clara Valley Transportation

Project Name: VTA: Back-up Power for Elevated Stations

Description: VTA: Various elevated stations: Replace the generators and automatic power bypass switch for elevated stations on the

Guadalupe Light Rail line.

Air Quality Exempt Code: 2.06 - EXEMPT (40 CFR 93.126) - Construction or renovation of power, signal, and communications systems

Route: Post Mile From: Post Mile To: Toll Credits:

All funding in thousands of dollars FY 2016/17 FY 2017/18 FY 2018/19 FY 2019/20 Phase Fund Source Prior Years **Future Years** Total Programmed CON 5337 \$ 320 \$ 320 CON OTHER LOCAL \$ 80 \$ 80 Total Programmed Funding: \$ 400 \$ 400

TIP ID: **SCL150008** County: Santa Clara System: Transit RTP ID: 94610 CTIPS ID: 20600005892

Sponsor: Santa Clara Valley Transportation Authority (VTA) Implementing Agency: Santa Clara Valley Transportation

Project Name: VTA Track Intrusion Abatement

Description: VTA: Various locations along trackway: Installation of fencing, barriers, signage, flashing signs, and pavement markings.

Air Quality Exempt Code: 2.09 - EXEMPT (40 CFR 93.126) - Rehabilitation or reconstruction of track structures, track, and trackbed in

existing rights-of-way

Route: Post Mile From: Post Mile To: Toll Credits:

All funding in thousands of dollars FY 2016/17 FY 2017/18 FY 2018/19 FY 2019/20 Phase Fund Source Prior Years Future Years Total Programmed CON 5337 \$3,200 \$ 3,200 CON OTHER LOCAL \$ 800 \$ 800 Total Programmed Funding: \$ 4,000 \$4,000

TIP ID: **SCL150011** County: Santa Clara System: Transit RTP ID: 94610 CTIPS ID: 20600005918

Sponsor: Santa Clara Valley Transportation Authority (VTA) Implementing Agency: Santa Clara Valley Transportation

Project Name: VTA: N 1st Street LR Speed Improvements

Description: VTA: North First Street: Implement light rail service and reliability improvements including fencing and signal timing

Air Quality Exempt Code: 4.12 - EXEMPT (40 CFR 93.126) - Transportation enhancement activities (except rehabilitation and operation of

historic transportation buildings, structures, or facilities)

Route: Post Mile From: Post Mile To: Toll Credits:

All funding in thousands of dollars FY 2016/17 FY 2017/18 FY 2018/19 FY 2019/20 Total Programmed Phase Fund Source Prior Years **Future Years** CON 5337 \$ 400 \$ 400 CON OTHER LOCAL \$ 100 \$ 100 \$ 500 Total Programmed Funding: \$ 500

TIP ID: SCL150018 County: Santa Clara System: Transit RTP ID: 230550 CTIPS ID: null

Sponsor: Santa Clara Valley Transportation Authority (VTA) Implementing Agency: Santa Clara Valley Transportation

Project Name: Peery Park Rides

Description: In Sunnyvale: Peery Park area: Implement flexible transit service as part of a trip reduction strategy

Air Quality Exempt Code: Non-Exempt NRS - NON-EXEMPT - Not Regionally Significant Project

Route: Post Mile From: Post Mile To: Toll Credits:

| | All funding in thousands of | dollars | | | | | | |
|---------------------------|-----------------------------|-------------|------------|------------|------------|------------|--------------|------------------|
| Phase | Fund Source | Prior Years | FY 2016/17 | FY 2017/18 | FY 2018/19 | FY 2019/20 | Future Years | Total Programmed |
| CON | CMAQ | | \$ 1,129 | | | | | \$ 1,129 |
| CON | OTHER LOCAL | | \$ 951 | | | | | \$ 951 |
| Total Programmed Funding: | | \$ 2,080 | | | | | \$ 2,080 | |



Draft 2017 TIP S4 -37 June 17,2016

Santa Clara Valley Transportation Authority (VTA)

TIP ID: **SCL990046** County: Santa Clara System: Transit RTP ID: 94610 CTIPS ID: 20600001311

Sponsor: Santa Clara Valley Transportation Authority (VTA) Implementing Agency: Santa Clara Valley Transportation

Project Name: VTA: Preventive Maintenance

Description: VTA: Preventive Maintenance of agency's fleet.

Air Quality Exempt Code: 2.03 - EXEMPT (40 CFR 93.126) - Rehabilitation of transit vehicles

Route: Post Mile From: Post Mile To: Toll Credits:

| | All funding in thousands of | dollars | | | | | | |
|----------|--------------------------------------|-------------|------------|------------|------------|------------|--------------|------------------|
| Phase | Fund Source | Prior Years | FY 2016/17 | FY 2017/18 | FY 2018/19 | FY 2019/20 | Future Years | Total Programmed |
| CON | 5307 | \$ 438,337 | | | | | | \$ 438,337 |
| CON | 5337 | \$ 15,299 | | | | | | \$ 15,299 |
| CON | OTHER LOCAL | \$ 101,143 | | | | | | \$ 101,143 |
| CON | SALESTAX-MEASURE | \$ 19,911 | | | | | | \$ 19,911 |
| CON | ST-STP | \$ 2,678 | | | | | | \$ 2,678 |
| CON | STP | \$ 18,900 | | | | | | \$ 18,900 |
| Total Pr | Total Programmed Funding: \$ 596,268 | | | | | | | \$ 596,268 |



Draft 2017 TIP S4 -38 June 17,2016

Various Agencies

Various Transit Agencies

TIP ID: **ALA010056** County: Alameda System: Transit RTP ID: 21017 CTIPS ID: 20600002231

Sponsor: Altamont Commuter Express (ACE) Implementing Agency: Altamont Commuter Express (ACE)

Project Name: ACE Track Improvements.

Description: ACE: From Stockton to San Jose: Corridor improvements for signaling, grade crossing, track and other cost associated
Air Quality Exempt Code: 2.09 - EXEMPT (40 CFR 93.126) - Rehabilitation or reconstruction of track structures, track, and trackbed in

existing rights-of-way

Route: Post Mile From: 44.7 Post Mile To: 87.1 Toll Credits:

| | All funding in thousands of o | dollars | | | | | | |
|----------|-------------------------------------|-------------|------------|------------|------------|------------|--------------|------------------|
| Phase | Fund Source | Prior Years | FY 2016/17 | FY 2017/18 | FY 2018/19 | FY 2019/20 | Future Years | Total Programmed |
| CON | 5307 | \$ 5,073 | | | | | | \$ 5,073 |
| CON | 5309 | \$ 1,951 | | | | | | \$ 1,951 |
| CON | OTHER LOCAL | \$ 3,138 | | | | | | \$ 3,138 |
| CON | SALESTAX-MEASURE | \$ 2,000 | | | | | | \$ 2,000 |
| CON | ST-CASH | \$ 5,000 | | | | | | \$ 5,000 |
| Total Pr | Total Programmed Funding: \$ 17,162 | | | | | | | \$ 17,162 |

TIP ID: ALA110099 County: Alameda System: Transit RTP ID: 21017 CTIPS ID: 20600005330

Sponsor: Altamont Commuter Express (ACE) Implementing Agency: San Joaquin Regional Rail

Project Name: ACE Preventative Maintenance

Description: ACE Rail - Preventative maintenance activities for ACE service and associated equipment, functions, and facilities.

Air Quality Exempt Code: 2.01 - EXEMPT (40 CFR 93.126) - Operating assistance to transit agencies

Route: Post Mile From: Post Mile To: Toll Credits:

| | All funding in thousands of o | dollars | | | | | | |
|----------|------------------------------------|-------------|------------|------------|------------|------------|--------------|------------------|
| Phase | Fund Source | Prior Years | FY 2016/17 | FY 2017/18 | FY 2018/19 | FY 2019/20 | Future Years | Total Programmed |
| CON | 5307 | \$ 1,529 | | | | | | \$ 1,529 |
| CON | 5337 | \$ 9 | | | | | | \$ 9 |
| CON | OTHER LOCAL | \$ 4 | | | | | | \$ 4 |
| CON | SALESTAX-MEASURE | \$ 531 | | | | | | \$ 531 |
| CON | STP | \$ 1,151 | | | | | | \$ 1,151 |
| Total Pr | Total Programmed Funding: \$ 3,224 | | | | | | | \$ 3,224 |

TIP ID: REG110044 County: Regional System: Transit RTP ID: 21017 CTIPS ID: 20600005522

Sponsor: Altamont Commuter Express (ACE) Implementing Agency: San Joaquin Regional Rail

Project Name: ACE Positive Train Control

Description: ACE System-wide: Install an advanced train control system that allows for automated collision prevention, improved manual

collision prevention, and improved headways.

Air Quality Exempt Code: 2.06 - EXEMPT (40 CFR 93.126) - Construction or renovation of power, signal, and communications systems

Route: Post Mile From: Post Mile To: Toll Credits:

| | All funding in thousand | s of dollars | | | | | | |
|----------|------------------------------------|--------------|------------|------------|------------|------------|--------------|------------------|
| Phase | Fund Source | Prior Years | FY 2016/17 | FY 2017/18 | FY 2018/19 | FY 2019/20 | Future Years | Total Programmed |
| PE | OTHER LOCAL | \$ 2,000 | | | | | | \$ 2,000 |
| CON | 5307 | \$ 3,328 | | | | | | \$ 3,328 |
| CON | 5337 | \$ 2,628 | | | | | | \$ 2,628 |
| CON | OTHER LOCAL | \$ 1,506 | | | | | | \$ 1,506 |
| CON | PROP | | \$ 667 | | | | | \$ 667 |
| CON | RTP-LRP | | | | | | \$ 23,694 | \$ 23,694 |
| CON | STP | \$ 129 | \$ 373 | | | | | \$ 502 |
| Total Pr | Total Programmed Funding: \$ 9,591 | | \$ 1,040 | | | | \$ 23,694 | \$ 34,325 |

TIP ID: REG110041 County: Regional System: Transit RTP ID: 21017 CTIPS ID: 20600005541

Sponsor: Caltrans Implementing Agency: Caltrans

Project Name: GL: FTA Non-Urbanized Formula Program

Description: GL: FTA Section 5311 Non-Urbanized Formula Program, Non-ITS portion. Projects include capital and operating assistance,

capital and preventive maintenance. Projects consistent with 40 CFR Part 93.126, 127, 129, Exempt Tables 2 and 3.

Air Quality Exempt Code: 2.01 - EXEMPT (40 CFR 93.126) - Operating assistance to transit agencies

Route: Post Mile From: Post Mile To: Toll Credits: \$ 306,392 All funding in thousands of dollars FY 2016/17 FY 2017/18 FY 2018/19 FY 2019/20 Total Programmed Phase Fund Source Future Years CON 5311 \$ 5,177 \$ 5,177 CON 5311F \$ 781 \$ 781 OTHER LOCAL \$ 9,125 \$ 9,125 CON \$ 15,083 \$ 15 083 Total Programmed Funding:



Various Transit Agencies

TIP ID: REG110042 County: Regional System: Transit RTP ID: 230716 CTIPS ID: 20600005553

Sponsor: Caltrans Implementing Agency: Caltrans

Project Name: GL: Elderly & Persons with Disability Program

Description: Region-Wide: Eld. & persons with Disabilities. Prog Lump Sum Listing; Project incl. Veh. replacements, minor expansion &

office equip. Consist with 40 CFR Part 93.126, 127, 128 Exempt Tables 2 & 3.

Air Quality Exempt Code: 2.10 - EXEMPT (40 CFR 93.126) - Purchase of new buses and rail cars to replace existing vehicles or for minor

expansions of the fleet

Route: Post Mile From: Post Mile To: Toll Credits: \$1,141,564

| | All funding in thousands of do | ollars | | | | | | |
|---------------------------|--------------------------------|-------------|------------|------------|------------|------------|--------------|------------------|
| Phase | Fund Source | Prior Years | FY 2016/17 | FY 2017/18 | FY 2018/19 | FY 2019/20 | Future Years | Total Programmed |
| CON | 5310 | | \$ 7,921 | | | | | \$ 7,921 |
| Total Programmed Funding: | | \$ 7,921 | | | | | \$ 7,921 | |

TIP ID: REG150001 County: Regional System: Transit RTP ID: 22009 CTIPS ID: 20600005842

Sponsor: Caltrans Implementing Agency: Caltrans

Project Name: Oakland to San Jose Double Track (Segment 2A)

Description: Between Oakland and San Jose: On UPRR Niles subdivision from MP 6 to MP 35, and the Coast subdivision MP 13 to MP

35, and on the Caltrain Right of Way MP 44 to MP 48: Construct a second mainline track, platforms and modifications to

existing tracks

Air Quality Exempt Code: NON-EXEMPT

Route: Post Mile From: Post Mile To: Toll Credits: \$802,900

| | All funding in thousands | s of dollars | | | | | | |
|----------|---------------------------|--------------|------------|------------|------------|------------|--------------|------------------|
| Phase | Fund Source | Prior Years | FY 2016/17 | FY 2017/18 | FY 2018/19 | FY 2019/20 | Future Years | Total Programmed |
| PE | OTHER LOCAL | | | | \$ 700 | | | \$ 700 |
| CON | RTP-LRP | | | | | | \$ 7,000 | \$ 7,000 |
| Total Pr | Total Programmed Funding: | | | | \$ 700 | | \$ 7,000 | \$ 7,700 |

TIP ID: REG150002 County: Regional System: Transit RTP ID: 21017 CTIPS ID: 20600005937

Sponsor: Caltrans Implementing Agency: Caltrans

Project Name: GL: FTA 5311 Rural Area FY15

Description: GL: FTA Section 5311 Rural Area Program, Non-ITS portion. Projects include capital and operating assistance. Projects

consistent with 40 CFR Part 93.126 Exempt Table 2

Air Quality Exempt Code: 2.01 - EXEMPT (40 CFR 93.126) - Operating assistance to transit agencies

Route: Post Mile From: Post Mile To: Toll Credits:

| | All funding in thousands | of dollars | | | | | | |
|----------|---------------------------|-------------|------------|------------|------------|------------|--------------|------------------|
| Phase | Fund Source | Prior Years | FY 2016/17 | FY 2017/18 | FY 2018/19 | FY 2019/20 | Future Years | Total Programmed |
| CON | 5311 | | \$ 1,598 | | | | | \$ 1,598 |
| CON | 5311F | | \$ 300 | | | | | \$ 300 |
| CON | OTHER LOCAL | | \$ 1,159 | | | | | \$ 1,159 |
| Total Pr | Total Programmed Funding: | | \$ 3,057 | | | | | \$ 3,057 |

TIP ID: **REG150003** County: Regional System: Transit RTP ID: 230716 CTIPS ID: 20600005938

Sponsor: Caltrans Implementing Agency: Caltrans

Project Name: GL: Elderly&Persons with Disability Prog FY13-FY14

Description: Region-Wide: Elderly & persons with Disabilities. Prog Lump Sum Listing; Project incl. Veh. replacements, minor expansion &

office equip. Consist with 40 CFR Part 93.126 Exempt Table 2

Air Quality Exempt Code: 2.10 - EXEMPT (40 CFR 93.126) - Purchase of new buses and rail cars to replace existing vehicles or for minor

expansions of the fleet

Route: Post Mile From: Post Mile To: Toll Credits: \$3,876,952

| | All funding in thousands of do | ollars | | | | | | |
|---------------------------|--------------------------------|-------------|------------|------------|------------|------------|--------------|------------------|
| Phase | Fund Source | Prior Years | FY 2016/17 | FY 2017/18 | FY 2018/19 | FY 2019/20 | Future Years | Total Programmed |
| CON | 5310 | | \$ 12,000 | | | | | \$ 12,000 |
| Total Programmed Funding: | | | \$ 12,000 | | | | | \$ 12,000 |

TIP ID: **CC-110083** County: Contra Costa System: Transit RTP ID: 94558 CTIPS ID: 20600005431

Sponsor: Central Contra Costa Transit Agency (CCCTA) Implementing Agency: Central Contra Costa Transit Agency

Project Name: Replace Diesel Trolleys with Electric TrolleyBuses

Description: CCCTA: Replace four diesel trolleys with electric trolleys and install the associated infrastructure

Air Quality Exempt Code: 2.10 - EXEMPT (40 CFR 93.126) - Purchase of new buses and rail cars to replace existing vehicles or for minor

expansions of the fleet

Route: Post Mile From: Post Mile To: Toll Credits:

| | All funding in thousands | of dollars | | | | | | |
|-----------------------------------|--------------------------|-------------|------------|------------|------------|------------|--------------|------------------|
| Phase | Fund Source | Prior Years | FY 2016/17 | FY 2017/18 | FY 2018/19 | FY 2019/20 | Future Years | Total Programmed |
| CON | 5308 | \$ 4,320 | | | | | | \$ 4,320 |
| CON | OTHER LOCAL | \$ 1,080 | | | | | | \$ 1,080 |
| Total Programmed Funding: \$5,400 | | | | | | | \$ 5,400 | |



Draft 2017 TIP S4 -40 June 17,2016

Various Transit Agencies

TIP ID: CC-110099 County: Contra Costa System: Transit RTP ID: 94558 CTIPS ID: 20600005439

Sponsor: Central Contra Costa Transit Agency (CCCTA) Implementing Agency: Central Contra Costa Transit Agency

Project Name: CCCTA - Replace 15 40' Buses

Description: CCCTA: replace 15 40' Heavy Duty Diesel Transit Buses.

Air Quality Exempt Code: 2.10 - EXEMPT (40 CFR 93.126) - Purchase of new buses and rail cars to replace existing vehicles or for minor

expansions of the fleet

Route: Post Mile From: Post Mile To: Toll Credits:

| | All funding in thousar | nds of dollars | | | | | | |
|-----------------------------------|------------------------|----------------|------------|------------|------------|------------|--------------|------------------|
| Phase | Fund Source | Prior Years | FY 2016/17 | FY 2017/18 | FY 2018/19 | FY 2019/20 | Future Years | Total Programmed |
| CON | 5307 | \$ 6,579 | | | | | | \$ 6,579 |
| CON | OTHER LOCAL | \$ 1,645 | | | | | | \$ 1,645 |
| Total Programmed Funding: \$8,223 | | | | | | | \$ 8,223 | |

TIP ID: CC-110100 County: Contra Costa System: Transit RTP ID: 94558 CTIPS ID: 20600005440

Sponsor: Central Contra Costa Transit Agency (CCCTA) Implementing Agency: Central Contra Costa Transit Agency

Project Name: CCCTA - Replace 18 40' Buses

Description: CCCTA: Replace 18 40' Heavy Duty Diesel Over the Road Buses that have reached the end of their useful life.

Air Quality Exempt Code: 2.10 - EXEMPT (40 CFR 93.126) - Purchase of new buses and rail cars to replace existing vehicles or for minor

expansions of the fleet

Route: Post Mile From: Post Mile To: Toll Credits:

| | All funding in thousands of dollars | | | | | | | |
|----------|-------------------------------------|-------------|------------|------------|------------|------------|--------------|------------------|
| Phase | Fund Source | Prior Years | FY 2016/17 | FY 2017/18 | FY 2018/19 | FY 2019/20 | Future Years | Total Programmed |
| CON | 5307 | \$ 8,334 | | | | | | \$ 8,334 |
| CON | 5339 | \$ 863 | | | | | | \$ 863 |
| CON | OTHER LOCAL | \$ 2,299 | | | | | | \$ 2,299 |
| Total Pr | Total Programmed Funding: \$11,496 | | | | | | | \$ 11,496 |

TIP ID: CC-130045 County: Contra Costa System: Transit RTP ID: 94558 CTIPS ID: 20600005775

Sponsor: Central Contra Costa Transit Agency (CCCTA) Implementing Agency: Central Contra Costa Transit Agency

Project Name: CCCTA: Access Improvements Implementation

Description: CCCTA: Various bus stops system-wide: Implement bicycle and pedestrian access improvements identified in County

Connection's Access Improvement Study.

Air Quality Exempt Code: 3.02 - EXEMPT (40 CFR 93.126) - Bicycle and pedestrian facilities

Route: Post Mile From: Post Mile To: Toll Credits:

| | All funding in thousands of dollars | | | | | | | |
|----------|-------------------------------------|-------------|------------|------------|------------|------------|--------------|------------------|
| Phase | Fund Source | Prior Years | FY 2016/17 | FY 2017/18 | FY 2018/19 | FY 2019/20 | Future Years | Total Programmed |
| CON | OTHER LOCAL | \$ 25 | \$ 69 | | | | | \$ 93 |
| CON | STP | \$ 180 | \$ 505 | | | | | \$ 685 |
| Total Pr | ogrammed Funding: | \$ 205 | \$ 574 | | | | | \$ 779 |

TIP ID: CC-150006 County: Contra Costa System: Transit RTP ID: 94558 CTIPS ID: 20600005915

Sponsor: Central Contra Costa Transit Agency (CCCTA) Implementing Agency: Central Contra Costa Transit Agency

Project Name: CCCTA: Replace 18 30' Buses

Description: CCCTA: Replace 18 30' Heavy Duty Diesel buses that have reached the end of their useful life.

Air Quality Exempt Code: 2.10 - EXEMPT (40 CFR 93.126) - Purchase of new buses and rail cars to replace existing vehicles or for minor

expansions of the fleet

Route: Post Mile From: Post Mile To: Toll Credits:

| | All funding in thousand | | E)/ 0040/47 | EV 0047/40 | E)/ 00/0//0 | EV 0040/00 | | |
|---------|-------------------------|-------------|-------------|------------|-------------|------------|--------------|------------------|
| Phase | Fund Source | Prior Years | FY 2016/17 | FY 2017/18 | FY 2018/19 | FY 2019/20 | Future Years | Total Programmed |
| CON | 5307 | \$ 5,996 | | | | | | \$ 5,996 |
| CON | 5339 | \$ 853 | | | | | | \$ 853 |
| CON | OTHER LOCAL | \$ 1,712 | | | | | | \$ 1,712 |
| Total P | rogrammed Funding: | \$ 8.561 | | | | | | \$ 8,561 |

TIP ID: CC-150007 County: Contra Costa System: Transit RTP ID: 94558 CTIPS ID: 20600005916

Sponsor: Central Contra Costa Transit Agency (CCCTA) Implementing Agency: Central Contra Costa Transit Agency

Project Name: CCCTA: Replace 13 35' Buses

Description: CCCTA: Replace 13 35' Heavy Duty Diesel Buses that have reached the end of their useful life.

Air Quality Exempt Code: 2.10 - EXEMPT (40 CFR 93.126) - Purchase of new buses and rail cars to replace existing vehicles or for minor

expansions of the fleet

Route: Post Mile From: Post Mile To: Toll Credits:

| | All funding in thousands of dollars | | | | | | | |
|------------------------------------|-------------------------------------|-------------|------------|------------|------------|------------|--------------|------------------|
| Phase | Fund Source | Prior Years | FY 2016/17 | FY 2017/18 | FY 2018/19 | FY 2019/20 | Future Years | Total Programmed |
| CON | 5307 | \$ 5,106 | | | | | | \$ 5,106 |
| CON | OTHER LOCAL | \$ 1,277 | | | | | | \$ 1,277 |
| Total Programmed Funding: \$ 6,383 | | | | | | | \$ 6,383 | |



Draft 2017 TIP S4 -41 June 17,2016

Various Transit Agencies

TIP ID: **CC-150008** County: Contra Costa System: Transit RTP ID: 94558 CTIPS ID: 20600005917

Sponsor: Central Contra Costa Transit Agency (CCCTA) Implementing Agency: Central Contra Costa Transit Agency

Project Name: CCCTA: Replace 3 Paratransit Vans

Description: CCCTA: Replace 3 paratransit vans that have reached the end of their useful life.

Air Quality Exempt Code: 2.10 - EXEMPT (40 CFR 93.126) - Purchase of new buses and rail cars to replace existing vehicles or for minor

expansions of the fleet

Route: Post Mile From: Post Mile To: Toll Credits:

All funding in thousands of dollars FY 2016/17 FY 2017/18 FY 2018/19 FY 2019/20 Future Years Total Programmed Phase Fund Source CON 5307 \$ 295 \$ 295 CON OTHER LOCAL \$ 74 \$ 74 Total Programmed Funding: \$ 369 \$ 369

TIP ID: CC-150012 County: Contra Costa System: Transit RTP ID: 94558 CTIPS ID: 20600005958

Sponsor: Central Contra Costa Transit Agency (CCCTA) Implementing Agency: Central Contra Costa Transit Agency

Project Name: REMIX Software Implementation Project

Description: County Connection: Systemwide: Integrate REMIX mapping software into County Connection's planning process.

Air Quality Exempt Code: 2.04 - EXEMPT (40 CFR 93.126) - Purchase of office, shop, and operating equipment for existing facilities

Route: Post Mile From: Post Mile To: Toll Credits:

All funding in thousands of dollars FY 2016/17 FY 2017/18 FY 2018/19 FY 2019/20 Fund Source Total Programmed Phase Prior Years **Future Years** CON OTHER LOCAL \$5 \$5 CON STP \$ 35 \$ 35 \$ 40 Total Programmed Funding: \$ 40

TIP ID: CC-99T001 County: Contra Costa System: Transit RTP ID: 94558 CTIPS ID: 20600001052

Sponsor: Central Contra Costa Transit Agency (CCCTA) Implementing Agency: Central Contra Costa Transit Agency

Project Name: CCCTA: ADA Paratransit Assistance

Description: CCCTA: ADA Paratransit Assistance to transit agency.

Air Quality Exempt Code: 2.01 - EXEMPT (40 CFR 93.126) - Operating assistance to transit agencies

Route: Post Mile From: Post Mile To: Toll Credits:

All funding in thousands of dollars FY 2016/17 FY 2017/18 FY 2018/19 FY 2019/20 Total Programmed Phase Prior Years Future Years Fund Source CON \$ 11.887 \$ 11.887 OTHER LOCAL CON \$ 2.983 \$ 2.983 \$ 14.870 Total Programmed Funding: \$ 14.870

TIP ID: CC-030035 County: Contra Costa System: Transit RTP ID: 21017 CTIPS ID: 20600002894

Sponsor: Eastern Contra Costa Transit Agency (Tri Delta) Implementing Agency: Eastern Contra Costa Transit Agency

Project Name: Tri-Delta: ADA Operating Assistance

Description: Tridelta: Operating assistance to fund ADA Set Aside requirement

Air Quality Exempt Code: 2.01 - EXEMPT (40 CFR 93.126) - Operating assistance to transit agencies

Route: Post Mile From: Post Mile To: Toll Credits:

All funding in thousands of dollars FY 2017/18 Phase Fund Source **Prior Years Future Years** Total Programmed CON 5307 \$6,130 \$6.130 CON OTHER LOCAL \$ 1,533 \$ 1,533 \$ 7,663 Total Programmed Funding: \$ 7,663

TIP ID: **CC-070092** County: Contra Costa System: Transit RTP ID: 21017 CTIPS ID: 20600004101

Sponsor: Eastern Contra Costa Transit Agency (Tri Delta) Implementing Agency: Eastern Contra Costa Transit Agency

Project Name: ECCTA: Transit Bus Replacements

Description: Tri-Delta Transit: Replace 80 transit vehicles with similar vehicles and procure 30 MDT terminals

Air Quality Exempt Code: 2.10 - EXEMPT (40 CFR 93.126) - Purchase of new buses and rail cars to replace existing vehicles or for minor

expansions of the fleet

Route: Post Mile From: Post Mile To: Toll Credits:

All funding in thousands of dollars Prior Years FY 2016/17 FY 2017/18 FY 2018/19 FY 2019/20 Phase Fund Source Future Years Total Programmed CON 5307 \$ 32,179 \$ 32,179 CON 5339 \$ 1 756 \$ 1,756 CON OTHER LOCAL \$82 \$ 8.384 \$8,302 CON PROF \$ 2,156 \$ 2,156 CON STP \$ 637 \$ 637 Total Programmed Funding: \$ 44.393 \$719 \$ 45.112



Draft 2017 TIP S4 -42 June 17,2016

Various Transit Agencies

TIP ID: CC-150020 County: Contra Costa System: Transit RTP ID: 240735 CTIPS ID: null

Sponsor: Eastern Contra Costa Transit Agency (Tri Delta) Implementing Agency: Eastern Contra Costa Transit Agency

Project Name: ECCTA: Non-ADA Paratransit to FR Incentive Program

Description: ECCTA: Systemwide: Use outreach, travel training and fare incentives to move non-ADA paratransit users to FR service

Air Quality Exempt Code: 4.12 - EXEMPT (40 CFR 93.126) - Transportation enhancement activities (except rehabilitation and operation of

Toll Credits:

historic transportation buildings, structures, or facilities)
Post Mile From: Post Mile To:

All funding in thousands of dollars FY 2016/17 FY 2017/18 FY 2018/19 FY 2019/20 Fund Source Future Years Total Programmed Phase CON STP \$ 817 \$817 CON TDA \$ 204 \$ 204 \$ 1,022 Total Programmed Funding: \$ 1,022

TIP ID: **SOL030002** County: Solano System: Transit RTP ID: 21341 CTIPS ID: 20600002394

Sponsor: Fairfield Implementing Agency: Fairfield

Project Name: Fairfield/Vacaville Intermodal Rail Station

Description: In Fairfield: Capitol Corridor; Construct train station with passenger platforms, pedestrian undercrossing, highway

overcrossing, park and ride lot, bike and other station facilities. Project is phased.

Air Quality Exempt Code: NON-EXEMPT

Route:

Route: Post Mile From: Post Mile To: Toll Credits:

| | All funding in thousands | of dollars | | | | | | |
|----------|--------------------------|-------------|------------|------------|------------|------------|--------------|------------------|
| Phase | Fund Source | Prior Years | FY 2016/17 | FY 2017/18 | FY 2018/19 | FY 2019/20 | Future Years | Total Programmed |
| ENV | TCI | \$ 125 | | | | | | \$ 125 |
| PE | 5309 | \$ 1,958 | | | | | | \$ 1,958 |
| PE | BT | \$ 615 | | | | | | \$ 615 |
| PE | GFSTIP | \$ 250 | | | | | | \$ 250 |
| PE | OTHER LOCAL | \$ 145 | | | | | | \$ 145 |
| PSE | BT | \$ 3,000 | | | | | | \$ 3,000 |
| PSE | OTHER LOCAL | \$ 75 | | | | | | \$ 75 |
| ROW | BT | \$ 1,100 | | | | | | \$ 1,100 |
| ROW | OTHER LOCAL | \$ 30 | | | | | | \$ 30 |
| ROW | TCI | \$ 760 | | | | | | \$ 760 |
| CON | 5309 | \$ 196 | | | | | | \$ 196 |
| CON | AB1171-AB144 | \$ 9,000 | | | | | | \$ 9,000 |
| CON | BT | \$ 27,485 | | | | | | \$ 27,485 |
| CON | EARMARK | \$ 800 | | | | | | \$ 800 |
| CON | OTHER LOCAL | \$ 3,241 | | | | | | \$ 3,241 |
| CON | PRIVATE | \$ 138 | \$ 298 | | | | | \$ 436 |
| CON | PROP | \$ 11,000 | \$ 1,260 | | | | | \$ 12,260 |
| CON | RIP | \$ 4,000 | | | | | | \$ 4,000 |
| CON | RIP-TE | \$ 400 | | | | | | \$ 400 |
| CON | RTP-LRP | | | | | | \$ 14,715 | \$ 14,715 |
| Total Pr | ogrammed Funding: | \$ 64,318 | \$ 1,558 | | | | \$ 14,715 | \$ 80,591 |

TIP ID: **SOL110007** County: Solano System: Transit RTP ID: 22795 CTIPS ID: 20600004811

Sponsor: Fairfield Implementing Agency: Fairfield

Project Name: Fairfield Transportation Center - Phase 3

Description: In Fairfield: Fairfield Transportation Center; Contruct second parking structure with approximately 600 automobile parking

spaces and access improvements.

Air Quality Exempt Code: NON-EXEMPT

Route: Post Mile From: Post Mile To: Toll Credits:

| | All funding in thousands | of dollars | | | | | | |
|----------|---------------------------------|-------------|------------|------------|------------|------------|--------------|------------------|
| Phase | Fund Source | Prior Years | FY 2016/17 | FY 2017/18 | FY 2018/19 | FY 2019/20 | Future Years | Total Programmed |
| PE | OTHER LOCAL | \$ 15 | | | | | | \$ 15 |
| PSE | TDA | | \$ 600 | | | | | \$ 600 |
| CON | 5309 | \$ 475 | | | | | | \$ 475 |
| CON | CMAQ | \$ 203 | | | | | | \$ 203 |
| CON | RTP-LRP | | | | | | \$ 6,935 | \$ 6,935 |
| CON | STP | \$ 95 | | | | | | \$ 95 |
| Total Pr | otal Programmed Funding: \$ 788 | | \$ 600 | | | | \$ 6,935 | \$ 8,323 |



Draft 2017 TIP S4 -43 June 17,2016

Various Transit Agencies

TIP ID: **SOL010006** County: Solano System: Transit RTP ID: 21017 CTIPS ID: 20600002029

Sponsor: Fairfield-Suisun Transit Implementing Agency: Fairfield-Suisun Transit

Project Name: Fairfield-Suisun Transit: Operating Assistance

Description: Fairfield-Suisun Transit: Operating Assistance to support transit operations.

Air Quality Exempt Code: 2.01 - EXEMPT (40 CFR 93.126) - Operating assistance to transit agencies

Route: Post Mile From: Post Mile To: Toll Credits:

| | All funding in thousand | ds of dollars | | | | | |
|-----------|------------------------------------|---------------|------------|------------|------------|------------|-------------------------------|
| Phase | Fund Source | Prior Years | FY 2016/17 | FY 2017/18 | FY 2018/19 | FY 2019/20 | Future Years Total Programmed |
| CON | 5307 | \$ 34,363 | | | | | \$ 34,363 |
| CON | OTHER LOCAL | \$ 9,948 | | | | | \$ 9,948 |
| CON | STP | | \$ 372 | | | | \$ 372 |
| CON | TDA | \$ 14,519 | \$ 372 | | | | \$ 14,891 |
| Total Pro | Total Programmed Funding: \$58,831 | | \$ 744 | | | | \$ 59,576 |

TIP ID: **SOL110041** County: Solano System: Transit RTP ID: 21017 CTIPS ID: 20600005438

Sponsor: Fairfield-Suisun Transit Implementing Agency: Fairfield-Suisun Transit

Project Name: Fairfield Transit: 2 Gillig Bus Replacements

Description: Fairfield-Suisun Transit: Replace two 1996 Gillig buses with two new 40' transit hybrid buses

Air Quality Exempt Code: 2.10 - EXEMPT (40 CFR 93.126) - Purchase of new buses and rail cars to replace existing vehicles or for minor

expansions of the fleet

Route: Post Mile From: Post Mile To: Toll Credits:

| Phase | All funding in thousands of Fund Source | dollars Prior Years | FY 2016/17 | FY 2017/18 | FY 2018/19 | FY 2019/20 | Future Years | Total Programmed |
|-----------|---|------------------------|------------|------------|------------|------------|--------------|------------------|
| CON | 5339 | | \$ 1,115 | | | | | \$ 1,115 |
| CON | TDA | | \$ 279 | | | | | \$ 279 |
| Total Pro | Total Programmed Funding: | | \$ 1,393 | | | | | \$ 1,393 |

TIP ID: CC-030002 County: Contra Costa System: Transit RTP ID: 21210 CTIPS ID: 20600002397

Sponsor: Hercules Implementing Agency: Hercules

Project Name: Hercules Intercity Rail Station

Description: In Hercules: From I-80/SR-4 to the future train station: Extend John Muir Pkwy to provide direct access including Bayfront

Bridge over Refugio Creek, Bay Trail West Gap Closure, Refugio Creek Restoration, North Channel Culvert, and Creekside

Trail.

Air Quality Exempt Code: NON-EXEMPT

Route: Post Mile From: Post Mile To: Toll Credits: \$125,826

| | All funding in thousands of o | dollars | | | | | | |
|----------|-------------------------------|-------------|------------|------------|------------|------------|--------------|------------------|
| Phase | Fund Source | Prior Years | FY 2016/17 | FY 2017/18 | FY 2018/19 | FY 2019/20 | Future Years | Total Programmed |
| ENV | OTHER LOCAL | \$ 300 | | | | | | \$ 300 |
| ENV | TCRP | \$ 208 | | | | | | \$ 208 |
| PSE | OTHER LOCAL | \$ 900 | | | | | | \$ 900 |
| PSE | TCRP | \$ 2,092 | | | | | | \$ 2,092 |
| ROW | SALESTAX-MEASURE | \$ 2,162 | | | | | | \$ 2,162 |
| CON | 5309 | \$ 220 | | | | | | \$ 220 |
| CON | CMAQ | | \$ 2,584 | | | | | \$ 2,584 |
| CON | OTHER LOCAL | \$ 5,285 | \$ 335 | | | | | \$ 5,620 |
| CON | PRIVATE | \$ 6,200 | | | | | | \$ 6,200 |
| CON | RIP | \$ 8,000 | | | | | | \$ 8,000 |
| CON | SALESTAX-MEASURE | \$ 4,500 | | | | | | \$ 4,500 |
| CON | TCRP | \$ 700 | | | | | | \$ 700 |
| Total Pr | ogrammed Funding: | \$ 30,567 | \$ 2,919 | | | | | \$ 33,486 |

TIP ID: ALA130011 County: Alameda System: Transit RTP ID: 21011 CTIPS ID: 20600005569

Sponsor: Livermore Implementing Agency: Livermore

Project Name: Livermore Relocation and Restoration of R/R Depot

Description: In Livermore: Relocation and rehabilitation of the Historic Depot building to a site adjacent to the UPRR tracks and the

Downtown parking structure/LAVTA's Transit Center. No loss of existing transit hub facilities are involved.

Air Quality Exempt Code: 2.08 - EXEMPT (40 CFR 93.126) - Reconstruction or renovation of transit buildings and structures (e.g., rail or

bus buildings, storage and maintenance facilities, stations, terminals, and ancillary structures)

Route: Post Mile From: Post Mile To: Toll Credits: \$286,750

| | All funding in thousands of dollars | | | | | | | |
|---------------------------------|-------------------------------------|-------------|------------|------------|------------|------------|--------------|------------------|
| Phase | Fund Source | Prior Years | FY 2016/17 | FY 2017/18 | FY 2018/19 | FY 2019/20 | Future Years | Total Programmed |
| PE | OTHER LOCAL | \$ 500 | | | | | | \$ 500 |
| CON | STP | | \$ 2,500 | | | | | \$ 2,500 |
| Total Programmed Funding: \$500 | | \$ 2,500 | | | | | \$ 3,000 | |



Draft 2017 TIP S4 -44 June 17,2016

Various Transit Agencies

TIP ID: ALA030030 County: Alameda System: Transit RTP ID: 94527 CTIPS ID: 20600002774

Sponsor: Livermore Amador Valley Transit (LAVTA) Implementing Agency: Livermore Amador Valley Transit

Project Name: LAVTA: Preventive Maintenance

Description: LAVTA: Preventive Maintenance Program for Agency Fleet.

Air Quality Exempt Code: 2.03 - EXEMPT (40 CFR 93.126) - Rehabilitation of transit vehicles

Route: 580 Post Mile From: Post Mile To: Toll Credits:

| | All funding in thousand | ds of dollars | | | | | |
|------------------------------------|-------------------------|---------------|------------|------------|------------|------------|-------------------------------|
| Phase | Fund Source | Prior Years | FY 2016/17 | FY 2017/18 | FY 2018/19 | FY 2019/20 | Future Years Total Programmed |
| CON | 5307 | \$ 7,092 | \$ 1,272 | | | | \$ 8,364 |
| CON | OTHER LOCAL | \$ 4,600 | | | | | \$ 4,600 |
| CON | TDA | | \$ 318 | | | | \$ 318 |
| Total Programmed Funding: \$11,692 | | \$ 1,591 | | | | \$ 13,283 | |

TIP ID: ALA150014 County: Alameda System: Transit RTP ID: 94527 CTIPS ID: 20600005895

Sponsor: Livermore Amador Valley Transit (LAVTA) Implementing Agency: Livermore Amador Valley Transit

Project Name: LAVTA: Bus Purchase-Low Floor

Description: LAVTA: 40' Hybrids: Replace 4 2002-Low Floor Diesel Vehicles with 4 40' Hybrids.

Air Quality Exempt Code: 2.10 - EXEMPT (40 CFR 93.126) - Purchase of new buses and rail cars to replace existing vehicles or for minor

expansions of the fleet

Route: Post Mile From: Post Mile To: Toll Credits:

| | All funding in thousands of do | llars | | | | | | |
|-----------|--------------------------------|-------------|------------|------------|------------|------------|--------------|------------------|
| Phase | Fund Source | Prior Years | FY 2016/17 | FY 2017/18 | FY 2018/19 | FY 2019/20 | Future Years | Total Programmed |
| CON | 5307 | | \$ 2,345 | | | | | \$ 2,345 |
| CON | TDA | | \$ 515 | | | | | \$ 515 |
| Total Pro | Total Programmed Funding: | | \$ 2,860 | | | | | \$ 2,860 |

TIP ID: **ALA150015** County: Alameda System: Transit RTP ID: 94527 CTIPS ID: 20600005896

Sponsor: Livermore Amador Valley Transit (LAVTA) Implementing Agency: Livermore Amador Valley Transit

Project Name: LAVTA: Bus Purchase-Over the Road

Description: LAVTA: 40' Hybrids: Replace 4 2002- over the road Diesel vehicles with 4 40' Hybrids.

Air Quality Exempt Code: 2.10 - EXEMPT (40 CFR 93.126) - Purchase of new buses and rail cars to replace existing vehicles or for minor

expansions of the fleet

Route: Post Mile From: Post Mile To: Toll Credits:

| Phase | All funding in thousands of c | dollars Prior Years | FY 2016/17 | FY 2017/18 | FY 2018/19 | FY 2019/20 | Future Years | Total Programmed |
|---------------------------|-------------------------------|------------------------|------------|------------|------------|------------|--------------|------------------|
| CON | 5307 | | \$ 2,486 | | | | | \$ 2,486 |
| CON | TDA | | \$ 622 | | | | | \$ 622 |
| Total Programmed Funding: | | \$ 3 108 | | | | | \$ 3.108 | |

TIP ID: ALA150016 County: Alameda System: Transit RTP ID: 94527 CTIPS ID: 20600005897

Sponsor: Livermore Amador Valley Transit (LAVTA) Implementing Agency: Livermore Amador Valley Transit

Project Name: LAVTA: Bus Purchase-7 Hybrids

Description: LAVTA: 35' Hybrids: Replace 7 2003- Diesel vehicles with 1 40' Hybrid and 6 35' Hybrids

Air Quality Exempt Code: 2.10 - EXEMPT (40 CFR 93.126) - Purchase of new buses and rail cars to replace existing vehicles or for minor

expansions of the fleet

Route: Post Mile From: Post Mile To: Toll Credits:

| | All funding in thousands of dolla | ars | | | | | | | |
|----------|-----------------------------------|-------------|------------|------------|------------|------------|----------|-------|------------------|
| Phase | Fund Source | Prior Years | FY 2016/17 | FY 2017/18 | FY 2018/19 | FY 2019/20 | Future ` | Years | Total Programmed |
| CON | 5307 | | \$ 4,139 | | | | | | \$ 4,139 |
| CON | TDA | | \$ 909 | | | | | | \$ 909 |
| Total Pr | ogrammed Funding: | | \$ 5.048 | | | | | | \$ 5,048 |

TIP ID: **ALA150017** County: Alameda System: Transit RTP ID: 94527 CTIPS ID: 20600005898

Sponsor: Livermore Amador Valley Transit (LAVTA) Implementing Agency: Livermore Amador Valley Transit

Project Name: LAVTA: 5 40' Hybrbrids

Description: LAVTA: 40' Hybrids: Replace 5 2000 40'Diesel Vehicles with 5 40' Hybrids

Air Quality Exempt Code: 2.10 - EXEMPT (40 CFR 93.126) - Purchase of new buses and rail cars to replace existing vehicles or for minor

expansions of the fleet

Route: Post Mile From: Post Mile To: Toll Credits:

| | All funding in thousands | of dollars | | | | | | |
|-----------|--------------------------|-------------|------------|------------|------------|------------|-------------|------------------|
| Phase | Fund Source | Prior Years | FY 2016/17 | FY 2017/18 | FY 2018/19 | FY 2019/20 | Future Year | Total Programmed |
| CON | 5307 | | \$ 2,594 | | | | | \$ 2,594 |
| CON | 5339 | | \$ 514 | | | | | \$ 514 |
| CON | TDA | | \$ 777 | | | | | \$ 777 |
| Total Pro | ogrammed Funding: | | \$ 3,885 | | | | | \$ 3,885 |



Various Transit Agencies

TIP ID: ALA150019 County: Alameda System: Transit RTP ID: 94527 CTIPS ID: 20600005923

Sponsor: Livermore Amador Valley Transit (LAVTA) Implementing Agency: Livermore Amador Valley Transit

Project Name: Dublin Blvd Transit Performance Initiative

Description: LAVTA: Dublin Blvd: Project includes implementing Adaptive Signal Control at 27 intersections, Transit Signal Priority, signal coordination, key bus stop improvements, updated customer interface portal, and enhanced transit data reporting system.

Air Quality Exempt Code: 5.07 - EXEMPT (40 CFR 93.128) - Traffic signal synchronization projects

Route: Post Mile From: Post Mile To: Toll Credits:

| | All funding in thousar | nds of dollars | | | | | | _ |
|----------|------------------------|----------------|------------|------------|------------|------------|--------------|------------------|
| Phase | Fund Source | Prior Years | FY 2016/17 | FY 2017/18 | FY 2018/19 | FY 2019/20 | Future Years | Total Programmed |
| PE | OTHER LOCAL | \$ 16 | | | | | | \$ 16 |
| CON | CMAQ | \$ 1,009 | | | | | | \$ 1,009 |
| CON | OTHER LOCAL | \$ 13 | | | | | | \$ 13 |
| CON | TDA | \$ 176 | | | | | | \$ 176 |
| Total Pr | ogrammed Funding: | \$ 1,214 | | | | | | \$ 1,214 |

TIP ID: ALA150031 County: Alameda System: Transit RTP ID: 94527 CTIPS ID: null

Sponsor: Livermore Amador Valley Transit (LAVTA) Implementing Agency: Livermore Amador Valley Transit

Project Name: LAVTA: Replacement (10) 40' Hybrid Buses

Description: LAVTA: Purchase 10 40' hybrid buses to replace diesel buses that have exceeded their useful life

Air Quality Exempt Code: 2.10 - EXEMPT (40 CFR 93.126) - Purchase of new buses and rail cars to replace existing vehicles or for minor

expansions of the fleet

Route: Post Mile From: Post Mile To: Toll Credits:

| | All funding in thousands of dolla | irs | | | | | | |
|-----------|-----------------------------------|-------------|------------|------------|------------|------------|--------------|------------------|
| Phase | Fund Source | Prior Years | FY 2016/17 | FY 2017/18 | FY 2018/19 | FY 2019/20 | Future Years | Total Programmed |
| CON | 5307 | | \$ 5,384 | | | | | \$ 5,384 |
| CON | 5339 | | \$ 938 | | | | | \$ 938 |
| CON | TDA | | \$ 1,581 | | | | | \$ 1,581 |
| Total Pro | ogrammed Funding: | | \$ 7,903 | | | | | \$ 7,903 |

TIP ID: ALA150032 County: Alameda System: Transit RTP ID: 94527 CTIPS ID: null

Sponsor: Livermore Amador Valley Transit (LAVTA) Implementing Agency: Livermore Amador Valley Transit

Project Name: LAVTA: Replacement (10) 30' Hybrid Buses

Description: LAVTA: Purchase ten (10) 30' hybrid buses to replace diesel buses that have exceeded their useful life

Air Quality Exempt Code: 2.10 - EXEMPT (40 CFR 93.126) - Purchase of new buses and rail cars to replace existing vehicles or for minor

expansions of the fleet

Route: Post Mile From: Post Mile To: Toll Credits:

| | All funding in thousands of dollars | | | | | | | |
|---------------------------|-------------------------------------|-------------|------------|------------|------------|------------|--------------|------------------|
| Phase | Fund Source | Prior Years | FY 2016/17 | FY 2017/18 | FY 2018/19 | FY 2019/20 | Future Years | Total Programmed |
| CON | 5307 | | \$ 5,953 | | | | | \$ 5,953 |
| CON | TDA | | \$ 1,488 | | | | | \$ 1,488 |
| Total Programmed Funding: | | \$ 7,442 | | | | | \$ 7,442 | |

TIP ID: ALA150033 County: Alameda System: Transit RTP ID: 94527 CTIPS ID: null

Sponsor: Livermore Amador Valley Transit (LAVTA) Implementing Agency: Livermore Amador Valley Transit

Project Name: LAVTA: Service Vehicles (2) Trucks

Description: LAVTA: Purchase two service trucks for use in maintenance yard and along the Wheels bus lines.

Air Quality Exempt Code: 2.02 - EXEMPT (40 CFR 93.126) - Purchase of support vehicles

Route: Post Mile From: Post Mile To: Toll Credits:

| Phase | All funding in thousands of dolla | ars Prior Years | FY 2016/17 | FY 2017/18 | FY 2018/19 | FY 2019/20 | Future Years | Total Programmed |
|----------|-----------------------------------|--------------------|------------|-------------|-------------|-------------|--------------|------------------|
| CON | 5307 | FIIOI Teals | \$ 82 | 1 1 2017/10 | 1 1 2010/10 | 1 1 2010/20 | Tutule Tears | \$ 82 |
| CON | TDA | | \$ 20 | | | | | \$ 20 |
| Total Pr | ogrammed Funding: | | \$ 102 | | | | | \$ 102 |

TIP ID: ALA150034 County: Alameda System: Transit RTP ID: 94527 CTIPS ID: null

Sponsor: Livermore Amador Valley Transit (LAVTA) Implementing Agency: Livermore Amador Valley Transit

Project Name: LAVTA: Trapeze Upgrade

Description: LAVTA: Purchase, install and operate upgrades/modules of the Trapeze operating system

Air Quality Exempt Code: 2.04 - EXEMPT (40 CFR 93.126) - Purchase of office, shop, and operating equipment for existing facilities

Route: Post Mile From: Post Mile To: Toll Credits:

| | All funding in thousands of doll | lars | | | | | | |
|---------------------------|----------------------------------|-------------|------------|------------|------------|------------|--------------|------------------|
| Phase | Fund Source | Prior Years | FY 2016/17 | FY 2017/18 | FY 2018/19 | FY 2019/20 | Future Years | Total Programmed |
| CON | 5307 | | \$ 130 | | | | | \$ 130 |
| CON | TDA | | \$ 32 | | | | | \$ 32 |
| Total Programmed Funding: | | \$ 162 | | | | | \$ 162 | |



Draft 2017 TIP S4 -46 June 17,2016

Various Transit Agencies

TIP ID: ALA150035 County: Alameda System: Transit RTP ID: 94527 CTIPS ID: null

Sponsor: Livermore Amador Valley Transit (LAVTA) Implementing Agency: Livermore Amador Valley Transit

Project Name: LAVTA: Farebox Replacement

Description: LAVTA: New Buses: Install farebox devices compliant with Clipper technology

Air Quality Exempt Code: 2.05 - EXEMPT (40 CFR 93.126) - Purchase of operating equipment for vehicles (e.g., radios, fareboxes, lifts,

etc.)

Route: Post Mile From: Post Mile To: Toll Credits:

| | All funding in thousands of | of dollars | | | | | | | |
|---------------------------|-----------------------------|-------------|------------|------------|------------|------------|---|-------------|------------------|
| Phase | Fund Source | Prior Years | FY 2016/17 | FY 2017/18 | FY 2018/19 | FY 2019/20 | F | uture Years | Total Programmed |
| CON | 5307 | | \$ 398 | | | | | | \$ 398 |
| CON | TDA | | \$ 100 | | | | | | \$ 100 |
| Total Programmed Funding: | | \$ 498 | | | | | | \$ 498 | |

TIP ID: ALA150036 County: Alameda System: Transit RTP ID: 94527 CTIPS ID: null

Sponsor: Livermore Amador Valley Transit (LAVTA) Implementing Agency: Livermore Amador Valley Transit

Project Name: LAVTA: Service Vehicles (3) Road Supervisor

Description: LAVTA: Purchase 3 vehicles for road supervisors' use when providing roadside assistance to the fixed-route fleet. These

vehicle will be outfitted with tools and equipment necessary to perform maintenance of signs and shelters along fixed-routes.

Air Quality Exempt Code: 2.02 - EXEMPT (40 CFR 93.126) - Purchase of support vehicles

Route: Post Mile From: Post Mile To: Toll Credits:

| Phase | All funding in thousands of doll Fund Source | lars Prior Years | FY 2016/17 | FY 2017/18 | FY 2018/19 | FY 2019/20 | Future Years | Total Programmed |
|---------------------------|--|---------------------|------------|------------|------------|------------|--------------|------------------|
| CON | 5307 | | \$ 122 | | | | | \$ 122 |
| CON | TDA | | \$ 31 | | | | | \$ 31 |
| Total Programmed Funding: | | \$ 153 | | | | | \$ 153 | |

TIP ID: ALA150037 County: Alameda System: Transit RTP ID: 94527 CTIPS ID: null

Sponsor: Livermore Amador Valley Transit (LAVTA) Implementing Agency: Livermore Amador Valley Transit

Project Name: LAVTA: Service Vehicles (4) shift trade

Description: LAVTA: Purchase 4 vehicles for road supervisors' use when providing roadside assistance to the fixed-route fleet. These

vehicles will be outfitted with tools and equipment necessary to perform maintenance of signs and shelters along fixed-routes.

Air Quality Exempt Code: 2.02 - EXEMPT (40 CFR 93.126) - Purchase of support vehicles

Route: Post Mile From: Post Mile To: Toll Credits:

| | All funding in thousands of do | ollars | | | | | | |
|----------|--------------------------------|-------------|------------|------------|------------|------------|--------------|------------------|
| Phase | Fund Source | Prior Years | FY 2016/17 | FY 2017/18 | FY 2018/19 | FY 2019/20 | Future Years | Total Programmed |
| CON | 5307 | | \$ 163 | | | | | \$ 163 |
| CON | TDA | | \$ 41 | | | | | \$ 41 |
| Total Pr | ogrammed Funding: | | \$ 204 | | | | | \$ 204 |

TIP ID: ALA990077 County: Alameda System: Transit RTP ID: 94527 CTIPS ID: 20600000678

Sponsor: Livermore Amador Valley Transit (LAVTA) Implementing Agency: Livermore Amador Valley Transit

Project Name: LAVTA: ADA Paratransit Operating Subsidy
Description: LAVTA: ADA Paratransit Operating Subsidy

Air Quality Exempt Code: 2.01 - EXEMPT (40 CFR 93.126) - Operating assistance to transit agencies

Route: 580 Post Mile From: Post Mile To: Toll Credits:

| | All funding in thousands | s of dollars | | | | | | |
|----------|--------------------------|--------------|------------|------------|------------|------------|--------------|------------------|
| Phase | Fund Source | Prior Years | FY 2016/17 | FY 2017/18 | FY 2018/19 | FY 2019/20 | Future Years | Total Programmed |
| CON | 5307 | \$ 4,378 | \$ 341 | | | | | \$ 4,720 |
| CON | OTHER LOCAL | \$ 1,236 | \$ 85 | | | | | \$ 1,321 |
| CON | TDA | \$ 84 | | | | | | \$ 84 |
| Total Pr | ogrammed Funding: | \$ 5.698 | \$ 427 | | | | | \$ 6,125 |

TIP ID: **MRN110040** County: Marin System: Transit RTP ID: 240723 CTIPS ID: 20600005515

Sponsor: Marin County Transit District Implementing Agency: Marin County Transit District

Project Name: MCTD Preventive Maintenance

Description: Marin Transit: Systemwide: Bus Transit Preventative maintenance

Air Quality Exempt Code: 2.03 - EXEMPT (40 CFR 93.126) - Rehabilitation of transit vehicles

Route: Post Mile From: Post Mile To: Toll Credits:

| | All funding in thousands of | dollars | | | | | | |
|----------------------------------|-----------------------------|-------------|------------|------------|------------|------------|--------------|------------------|
| Phase | Fund Source | Prior Years | FY 2016/17 | FY 2017/18 | FY 2018/19 | FY 2019/20 | Future Years | Total Programmed |
| CON | SALESTAX-MEASURE | \$ 42 | \$ 31 | | | | | \$ 73 |
| CON | STP | \$ 216 | \$ 123 | | | | | \$ 339 |
| Total Programmed Funding: \$ 258 | | \$ 154 | | | | | \$ 412 | |



Draft 2017 TIP S4 -47 June 17,2016

Various Transit Agencies

TIP ID: MRN110041 County: Marin System: Transit RTP ID: 240723 CTIPS ID: 20600005464

Sponsor: Marin County Transit District Implementing Agency: Marin County Transit District

Project Name: Marin Transit Low Income Youth Pass Program

Description: Marin Transit: Provide low-income youth free bus passes. Other local funds are made available for this project by applying

STP/CMAQ funding available through the TPI program to MRN110040

Air Quality Exempt Code: 3.01 - EXEMPT (40 CFR 93.126) - Continuation of ride-sharing and van-pooling promotion activities at current

levels

Route: Post Mile From: Post Mile To: Toll Credits:

| | All funding in thousands of dollars | | | | | | | |
|---------------------------------|-------------------------------------|-------------|------------|------------|------------|------------|--------------|------------------|
| Phase | Fund Source | Prior Years | FY 2016/17 | FY 2017/18 | FY 2018/19 | FY 2019/20 | Future Years | Total Programmed |
| CON | OTHER LOCAL | \$ 112 | | | | | | \$ 112 |
| CON | SALESTAX-MEASURE | \$ 299 | \$ 154 | | | | | \$ 453 |
| Total Programmed Funding: \$411 | | \$ 154 | | | | | \$ 565 | |

TIP ID: **MRN110047** County: Marin System: Transit RTP ID: 21017 CTIPS ID: 20600005521

Sponsor: Marin County Transit District Implementing Agency: Marin County Transit District

Project Name: MCTD: ADA Paratransit Assistance

Description: MCTD: ADA Paratransit Assistance to transit agency.

Air Quality Exempt Code: 2.01 - EXEMPT (40 CFR 93.126) - Operating assistance to transit agencies

Route: Post Mile From: Post Mile To: Toll Credits:

| | All funding in thousands of o | lollars | | | | | | |
|-----------------------------------|-------------------------------|-------------|------------|------------|------------|------------|--------------|------------------|
| Phase | Fund Source | Prior Years | FY 2016/17 | FY 2017/18 | FY 2018/19 | FY 2019/20 | Future Years | Total Programmed |
| CON | 5307 | \$ 3,109 | | | | | | \$ 3,109 |
| CON | SALESTAX-MEASURE | \$ 777 | | | | | | \$ 777 |
| Total Programmed Funding: \$3,886 | | | | | | | \$ 3,886 | |

TIP ID: **MRN150003** County: Marin System: Transit RTP ID: 21017 CTIPS ID: 20600005885

Sponsor: Marin County Transit District Implementing Agency: Marin County Transit District

Project Name: MCTD: On Board Vehicle Equipment

Description: MCTD: Farebox: Install fareboxes on 62 paratransit vehicles and Dial-A-Ride vehicles. Replace fareboxes on 18 fixed route

vehicles vehicles

Air Quality Exempt Code: 2.05 - EXEMPT (40 CFR 93.126) - Purchase of operating equipment for vehicles (e.g., radios, fareboxes, lifts,

etc.)

Route: Post Mile From: Post Mile To: Toll Credits:

| | All funding in thousands of o | dollars | | | | | | |
|----------------------------------|-------------------------------|-------------|------------|------------|------------|------------|--------------|------------------|
| Phase | Fund Source | Prior Years | FY 2016/17 | FY 2017/18 | FY 2018/19 | FY 2019/20 | Future Years | Total Programmed |
| CON | 5307 | \$ 306 | | | | | | \$ 306 |
| CON | SALESTAX-MEASURE | \$ 71 | | | | | | \$ 71 |
| Total Programmed Funding: \$ 377 | | | | | | | \$ 377 | |

TIP ID: MRN150010 County: Marin System: Transit RTP ID: 21017 CTIPS ID: 20600005968

Sponsor: Marin County Transit District Implementing Agency: Marin County Transit District

Project Name: MCTD - Relocate Transit Maint. Facility - PE only

Description: In Marin County: Relocate contractor maintenance facilities in a centralized location, including bus parking and three

maintenance bays. This project listing includes only the PE phase of this project.

Air Quality Exempt Code: NON-EXEMPT

Route: Post Mile From: Post Mile To: Toll Credits:

| | All funding in thousands of do | llars | | | | | | |
|---------------------------|--------------------------------|-------------|------------|------------|------------|------------|--------------|------------------|
| Phase | Fund Source | Prior Years | FY 2016/17 | FY 2017/18 | FY 2018/19 | FY 2019/20 | Future Years | Total Programmed |
| PE | SALESTAX-MEASURE | | \$ 478 | | | | | \$ 478 |
| PE | STP | | \$ 122 | | | | | \$ 122 |
| Total Programmed Funding: | | \$ 600 | | | | | \$ 600 | |

TIP ID: MRN150011 County: Marin System: Transit RTP ID: 21017 CTIPS ID: null

Sponsor: Marin County Transit District Implementing Agency: Marin County Transit District

Project Name: MCTD- Replace 2 Shuttle Vehicles

Description: MCTD: Replace two fixed route shuttle buses that are beyond their useful life.

Air Quality Exempt Code: 2.10 - EXEMPT (40 CFR 93.126) - Purchase of new buses and rail cars to replace existing vehicles or for minor

expansions of the fleet

Route: Post Mile From: Post Mile To: Toll Credits:

| | All funding in thousands of d | dollars | | | | | | |
|----------------------------------|-------------------------------|-------------|------------|------------|------------|------------|--------------|------------------|
| Phase | Fund Source | Prior Years | FY 2016/17 | FY 2017/18 | FY 2018/19 | FY 2019/20 | Future Years | Total Programmed |
| CON | 5307 | \$ 200 | | | | | | \$ 200 |
| CON | SALESTAX-MEASURE | \$ 44 | | | | | | \$ 44 |
| Total Programmed Funding: \$ 244 | | | | | | | \$ 244 | |



Draft 2017 TIP S4 -48 June 17,2016

Various Transit Agencies

TIP ID: MRN150012 County: Marin System: Transit RTP ID: 21017 CTIPS ID: null

Sponsor: Marin County Transit District Implementing Agency: Marin County Transit District

Project Name: MCTD - Replace 13 -40ft Buses

Description: MCTD: Replace 13 40ft vehicles that are beyond their useful life

Air Quality Exempt Code: 2.10 - EXEMPT (40 CFR 93.126) - Purchase of new buses and rail cars to replace existing vehicles or for minor

expansions of the fleet

Route: Post Mile From: Post Mile To: Toll Credits:

All funding in thousands of dollars FY 2016/17 FY 2017/18 FY 2018/19 FY 2019/20 Phase Fund Source Future Years Total Programmed CON 5307 \$ 7,900 \$ 7,900 SALESTAX-MEASURE CON \$ 1.734 \$1,734 Total Programmed Funding: \$ 9,634 \$ 9,634

TIP ID: MRN150013 County: Marin System: Transit RTP ID: 21017 CTIPS ID: null

Sponsor: Marin County Transit District Implementing Agency: Marin County Transit District

Project Name: MCTD - Emergency Radio System

Description: MCTD: Replace radio system on fixed route shuttles and rural service to meet emergency radio requirements.

Air Quality Exempt Code: 2.05 - EXEMPT (40 CFR 93.126) - Purchase of operating equipment for vehicles (e.g., radios, fareboxes, lifts,

etc.)

Route: Post Mile From: Post Mile To: Toll Credits:

All funding in thousands of dollars FY 2017/18 FY 2018/19 FY 2019/20 Total Programmed Phase Fund Source Prior Years **Future Years** CON 5307 \$ 285 \$ 285 SALESTAX-MEASURE CON \$ 63 \$ 63 \$ 348 Total Programmed Funding: \$ 348

TIP ID: **CC-030004** County: Contra Costa System: Transit RTP ID: 22614 CTIPS ID: 20600002399

Sponsor: Martinez Implementing Agency: Martinez

Project Name: Martinez Intermodal Station Parking Expansion

Description: Martinez: At the Martinez Intermodal Station: Expand parking from 175 spaces to 600 spaces. Project includes adding a

pedestrian and a vehicular bridge to access the parking lot.

Air Quality Exempt Code: NON-EXEMPT

Route: Post Mile From: Post Mile To: Toll Credits:

All funding in thousands of dollars FY 2016/17 FY 2017/18 FY 2018/19 FY 2019/20 Phase Fund Source Prior Years Future Years Total Programmed ENV XGEN \$ 400 \$ 400 ROW RIP \$ 5.500 \$ 5.500 SALESTAX-MEASURE ROW \$ 5,000 \$5,000 CON OTHER LOCAL \$ 1.600 \$ 1.600 SALESTAX-MEASURE CON \$7,500 \$7,500 \$ 10 900 \$ 9.100 \$ 20,000 Total Programmed Funding:

TIP ID: MTC050001 County: Regional System: Transit RTP ID: 230550 CTIPS ID: 20600002938

Sponsor: Metropolitan Transportation Commission (MTC) Implementing Agency: Metropolitan Transportation

Project Name: Transit Commute Benefits Promotion

Description: San Francisco Bay Area: Region wide: Project to increase the participation rate of employers offering employees a tax-free

benefit to commute to work by transit.

Air Quality Exempt Code: 3.01 - EXEMPT (40 CFR 93.126) - Continuation of ride-sharing and van-pooling promotion activities at current

levels

Route: Post Mile From: Post Mile To: Toll Credits:

All funding in thousands of dollars FY 2016/17 FY 2017/18 FY 2018/19 FY 2019/20 Prior Years Future Years Total Programmed Phase Fund Source ENV ВТ \$ 50 \$ 50 CON BT \$ 4.950 \$ 4.950 \$ 5,000 \$ 5 000 Total Programmed Funding:



Draft 2017 TIP S4 -49 June 17,2016

Various Transit Agencies

TIP ID: MTC050020 County: Regional System: Transit RTP ID: 230419 CTIPS ID: 20600003411

Sponsor: Metropolitan Transportation Commission (MTC) Implementing Agency: Metropolitan Transportation

Project Name: Real-time Transit Information Program

Description: San Francisco Bay Area: Regionwide; Provide real-time transit information to riders at transit stops or via telephone, wireless

or internet communication.

Air Quality Exempt Code: 4.11 - EXEMPT (40 CFR 93.126) - Directional and informational signs

Route: Post Mile From: Post Mile To: Toll Credits:

| | All funding in thousar | nds of dollars | | | | | | |
|------------------------------------|------------------------|----------------|------------|------------|------------|------------|--------------|------------------|
| Phase | Fund Source | Prior Years | FY 2016/17 | FY 2017/18 | FY 2018/19 | FY 2019/20 | Future Years | Total Programmed |
| CON | BT | \$ 20,000 | | | | | | \$ 20,000 |
| CON | OTHER LOCAL | | \$ 1,000 | | | | | \$ 1,000 |
| Total Programmed Funding: \$20,000 | | \$ 1,000 | | | | | \$ 21,000 | |

TIP ID: MTC050021 County: Regional System: Transit RTP ID: 22245 CTIPS ID: 20600003412

Sponsor: Metropolitan Transportation Commission (MTC) Implementing Agency: Metropolitan Transportation

Project Name: Safe Routes to Transit

Description: Regionwide: Grants to fund infrastructure projects that improve bike/ped access to transit stations. Including signs, multi-use

trails and bike parking.

Air Quality Exempt Code: 3.02 - EXEMPT (40 CFR 93.126) - Bicycle and pedestrian facilities

Route: Post Mile From: Post Mile To: Toll Credits:

| | All funding in thousands of dollars | | | | | | | |
|-------------------------------------|-------------------------------------|-------------|------------|------------|------------|------------|--------------|------------------|
| Phase | Fund Source | Prior Years | FY 2016/17 | FY 2017/18 | FY 2018/19 | FY 2019/20 | Future Years | Total Programmed |
| CON | BT | \$ 20,000 | | | | | | \$ 20,000 |
| Total Programmed Funding: \$ 20,000 | | | | | | | \$ 20,000 | |

TIP ID: **REG090002** County: Regional System: Transit RTP ID: 22423 CTIPS ID: 20600004269

Sponsor: Metropolitan Transportation Commission (MTC) Implementing Agency: Metropolitan Transportation

Project Name: GL: JARC FY 09 - FY 10 - Large UA

Description: GL: JARC FY 09 - FY 10 - Large UA. Various JARC projects in large urbanized areas. Project is consistent with 40 CFR Part

93.126, 127, 128, Exempt Tables 2 & 3.

Air Quality Exempt Code: 2.01 - EXEMPT (40 CFR 93.126) - Operating assistance to transit agencies

Route: Post Mile From: Post Mile To: Toll Credits:

| | | | | | | | | - |
|----------|--------------------------|-------------|------------|------------|------------|------------|--------------|--------------------|
| | All funding in thousands | of dollars | | | | | | |
| Phase | Fund Source | Prior Years | FY 2016/17 | FY 2017/18 | FY 2018/19 | FY 2019/20 | Future Years | s Total Programmed |
| CON | 5316 | | \$ 2,663 | | | | | \$ 2,663 |
| CON | OTHER LOCAL | | \$ 13,793 | | | | | \$ 13,793 |
| CON | PROP | | \$ 100 | | | | | \$ 100 |
| CON | STA-POP | | \$ 2,719 | | | | | \$ 2,719 |
| Total Pr | ogrammed Funding: | | \$ 19.275 | | | | | \$ 19,275 |

TIP ID: REG090045 County: Regional System: Transit RTP ID: 240751 CTIPS ID: 20600004479

Sponsor: Metropolitan Transportation Commission (MTC) Implementing Agency: Metropolitan Transportation

Project Name: Clipper Fare Collection System

Description: San Francisco Bay Area: Regionwide; Design, build, operate and maintain the Clipper fare collection system. Note: Translink

became Clipper on 6/16/10.

Air Quality Exempt Code: 2.05 - EXEMPT (40 CFR 93.126) - Purchase of operating equipment for vehicles (e.g., radios, fareboxes, lifts,

etc.)

Route: Post Mile From: Post Mile To: Toll Credits: \$ 2.920.660 All funding in thousands of dollars FY 2016/17 FY 2017/18 FY 2018/19 FY 2019/20 Phase Fund Source Total Programmed OTHER LOCAL PE \$ 1,295 \$ 1,295 PE STP \$ 9 995 \$ 9,995 CON 5307 \$4,920 \$ 4,920 CON 5337 \$ 5,000 \$ 6,278 \$ 11.278 CON BT \$ 23,154 \$ 23.154 CON CMAQ \$ 34,691 \$ 34,691 CON OTHER LOCAL \$ 1,250 \$ 17,694 \$ 18.944 CON STP \$ 29,257 \$ 29,257 \$ 133,533 Total Programmed Funding: \$6,250 \$ 127,283



Draft 2017 TIP S4 -50 June 17,2016

Various Transit Agencies

TIP ID: REG110028 County: Regional System: Transit RTP ID: 22423 CTIPS ID: 20600005267

Sponsor: Metropolitan Transportation Commission (MTC) Implementing Agency: Metropolitan Transportation

Project Name: GL: FY10 JARC Mobility Management

Description: GL: Mobility Management. Various mobility management projects in the SFO, Concord and San Jose large urbanized areas.

Project is consistent with 40 CFR Part 93.126, 127, 128, Exempt Tables 2 & 3.

Air Quality Exempt Code: 2.01 - EXEMPT (40 CFR 93.126) - Operating assistance to transit agencies

Route: Post Mile From: Post Mile To: Toll Credits:

| Diverse | All funding in thousands of d | | FY 2016/17 | FY 2017/18 | FY 2018/19 | FY 2019/20 | Futura Valara | Total December 4 |
|----------|-------------------------------|-------------|-------------|-------------|-------------|-------------|---------------|------------------|
| Phase | Fund Source | Prior Years | 1 1 2010/17 | 1 1 2017/10 | 1 1 2010/19 | 1 1 2019/20 | Future Years | Total Programmed |
| CON | 5316 | | \$ 805 | | | | | \$ 805 |
| CON | OTHER LOCAL | | \$ 169 | | | | | \$ 169 |
| Total Pr | Total Programmed Funding: | | \$ 974 | | | | | \$ 974 |

TIP ID: REG110032 County: Regional System: Transit RTP ID: 22423 CTIPS ID: 20600005341

Sponsor: Metropolitan Transportation Commission (MTC) Implementing Agency: Various Agencies

Project Name: GL: JARC FY11-FY12 Large UA

Description: GL: JARC FY11-FY12 Large UA. Various JARC projects in large urbanized areas. Project is consistent with 40 CFR Part

93.126, 127, 128, Exempt Tables 2 & 3.

Air Quality Exempt Code: 2.01 - EXEMPT (40 CFR 93.126) - Operating assistance to transit agencies

Route: Post Mile From: Post Mile To: Toll Credits:

| Phase | All funding in thousands of dol Fund Source | llars Prior Years | FY 2016/17 | FY 2017/18 | FY 2018/19 | FY 2019/20 | Future Years | Total Programmed |
|-----------|---|----------------------|------------|------------|------------|------------|--------------|------------------|
| CON | 5316 | | \$ 2,985 | | | | | \$ 2,985 |
| CON | OTHER LOCAL | | \$ 3,107 | | | | | \$ 3,107 |
| Total Pro | ogrammed Funding: | | \$ 6,091 | | | | | \$ 6,091 |

TIP ID: **REG110039** County: Regional System: Transit RTP ID: 22423 CTIPS ID: 20600005518

Sponsor: Metropolitan Transportation Commission (MTC) Implementing Agency: Metropolitan Transportation

Project Name: GL: 5307 JARC Set-aside FY13-FY14 Large UA

Description: GL: 5307 JARC Set-aside FY13 Large UA. Various 5307 (former JARC) projects in large urbanized areas. Project is

consistent with 40 CFR Part93.126, 127, 128, Exempt Tables 2 & 3.

Air Quality Exempt Code: 2.01 - EXEMPT (40 CFR 93.126) - Operating assistance to transit agencies

Route: Post Mile From: Post Mile To: Toll Credits:

| | All funding in thousands of doll | lars | | | | | | |
|----------|----------------------------------|-------------|------------|------------|------------|------------|--------------|------------------|
| Phase | Fund Source | Prior Years | FY 2016/17 | FY 2017/18 | FY 2018/19 | FY 2019/20 | Future Years | Total Programmed |
| CON | 5307 | | \$ 3,195 | | | | | \$ 3,195 |
| CON | OTHER LOCAL | | \$ 3,195 | | | | | \$ 3,195 |
| Total Pr | ogrammed Funding: | | \$ 6,389 | | | | | \$ 6,389 |

TIP ID: REG150004 County: Regional System: Transit RTP ID: 22423 CTIPS ID: 20600005947

Sponsor: Metropolitan Transportation Commission (MTC) Implementing Agency: Various Agencies

Project Name: GL: Lifeline Cycle 4 5307 JARC

Description: GL: 5307 JARC Set-aside FY13 Small UA and FY14-FY16 Large and Small UA. Various 5307 (former JARC) projects in large

and small urbanized areas. Project is consistent with 40 CFR Part 93.126 Exempt Table 2

Air Quality Exempt Code: 2.01 - EXEMPT (40 CFR 93.126) - Operating assistance to transit agencies

Route: Post Mile From: Post Mile To: Toll Credits:

| Phase | All funding in thousands of dollars Fund Source Prio | or Years | FY 2016/17 | FY 2017/18 | FY 2018/19 | FY 2019/20 | Future Years | Total Programmed |
|-----------|--|----------|------------|------------|------------|------------|--------------|------------------|
| CON | 5307 | | \$ 8,755 | | | | | \$ 8,755 |
| CON | OTHER LOCAL | | \$ 8,147 | | | | | \$ 8,147 |
| Total Pro | Total Programmed Funding: | | \$ 16,903 | | | | | \$ 16,903 |

TIP ID: **VAR130002** County: Various System: Transit RTP ID: 22423 CTIPS ID: 20600005745

Sponsor: Metropolitan Transportation Commission (MTC) Implementing Agency: Various Agencies

Project Name: GL: JARC FY12 Small UA & Rural

Description: GL: JARC FY12 Small UA & Rural. Various JARC projects in small urbanized areas and nonurbanized areas. Project is

consistent with 40 CFR Part 93.126, 127, 128, Exempt Tables 2 & 3.

Air Quality Exempt Code: 2.01 - EXEMPT (40 CFR 93.126) - Operating assistance to transit agencies

| | All funding in thousands of dollars | | | | | | | |
|---------------------------|-------------------------------------|-------------|------------|------------|------------|------------|--------------|------------------|
| Phase | Fund Source F | Prior Years | FY 2016/17 | FY 2017/18 | FY 2018/19 | FY 2019/20 | Future Years | Total Programmed |
| CON | 5316 | | \$ 476 | | | | | \$ 476 |
| CON | OTHER LOCAL | | \$ 309 | | | | | \$ 309 |
| Total Programmed Funding: | | \$ 785 | | | | | \$ 785 | |



Various Transit Agencies

TIP ID: VAR130003 County: Various System: Transit RTP ID: 230716 CTIPS ID: 20600005744

Sponsor: Metropolitan Transportation Commission (MTC) Implementing Agency: Various Agencies

Project Name: GL: New Freedom FY12 Small UA & Rural

Description: Regional: Various Cycle 7 (FY12) New Freedom projects in small urbanized and rural areas.

Air Quality Exempt Code: 2.01 - EXEMPT (40 CFR 93.126) - Operating assistance to transit agencies

Route: Post Mile From: Post Mile To: Toll Credits: \$107,768

| | All funding in thousands of | dollars | | | | | | |
|----------|-----------------------------|-------------|------------|------------|------------|------------|--------------|------------------|
| Phase | Fund Source | Prior Years | FY 2016/17 | FY 2017/18 | FY 2018/19 | FY 2019/20 | Future Years | Total Programmed |
| CON | 5317 | | \$ 585 | | | | | \$ 585 |
| CON | OTHER LOCAL | | \$ 200 | | | | | \$ 200 |
| Total Pr | ogrammed Funding: | | \$ 785 | | | | | \$ 785 |

TIP ID: VAR130005 County: Various System: Transit RTP ID: 230716 CTIPS ID: 20600005761

Sponsor: Metropolitan Transportation Commission (MTC) Implementing Agency: Metropolitan Transportation

Project Name: GL: New Freedom FY12 Large UA

Description: GL: New Freedom FY2012 Large UA. Various Cycle 5 (FY12) New Freedom projects in large urbanized areas

Air Quality Exempt Code: 2.01 - EXEMPT (40 CFR 93.126) - Operating assistance to transit agencies

Route: Post Mile From: Post Mile To: Toll Credits:

| | All funding in thousands of dollars | | | | | | | |
|---------------------------|-------------------------------------|-------------|------------|------------|------------|------------|-------------------------|----------|
| Phase | Fund Source | Prior Years | FY 2016/17 | FY 2017/18 | FY 2018/19 | FY 2019/20 | Future Years Total Prog | rammed |
| CON | 5317 | | \$ 2,003 | | | | | \$ 2,003 |
| CON | OTHER LOCAL | | \$ 2,025 | | | | | \$ 2,025 |
| Total Programmed Funding: | | \$ 4,028 | | | | | \$ 4,028 | |

TIP ID: VAR150001 County: Various System: Transit RTP ID: 21017 CTIPS ID: null

Sponsor: Metropolitan Transportation Commission (MTC) Implementing Agency: Various Agencies

Project Name: GL: FTA 5311 Rural Area FY16

Description: GL: FTA Section 5311 Rural Area Program, Non-ITS portion. Projects include capital and operating assistance. Projects

consistent with 40 CFR Part 93.126 Exempt Table 2

Air Quality Exempt Code: 2.01 - EXEMPT (40 CFR 93.126) - Operating assistance to transit agencies

Route: Post Mile From: Post Mile To: Toll Credits:

| | All funding in thousands of dollars | | | | | | | |
|----------|-------------------------------------|-------------|------------|------------|------------|------------|--------------|------------------|
| Phase | Fund Source | Prior Years | FY 2016/17 | FY 2017/18 | FY 2018/19 | FY 2019/20 | Future Years | Total Programmed |
| CON | 5311 | | \$ 1,516 | | | | | \$ 1,516 |
| CON | OTHER LOCAL | | \$ 1,532 | | | | | \$ 1,532 |
| Total Pr | ogrammed Funding: | | \$ 3,048 | | | | | \$ 3,048 |

TIP ID: NAP030004 County: Napa System: Transit RTP ID: 21017 CTIPS ID: 20600002901

Sponsor: Napa Valley Transportation Authority Implementing Agency: Napa Valley Transportation Authority

Project Name: NVTA: ADA Operating Assistance

Description: Napa: ADA operating assistance for paratransit service

Air Quality Exempt Code: 2.01 - EXEMPT (40 CFR 93.126) - Operating assistance to transit agencies

Route: Post Mile From: Post Mile To: Toll Credits:

| | All funding in thousan | ds of dollars | | | | | | |
|----------|------------------------|---------------|------------|------------|------------|------------|--------------|------------------|
| Phase | Fund Source | Prior Years | FY 2016/17 | FY 2017/18 | FY 2018/19 | FY 2019/20 | Future Years | Total Programmed |
| CON | 5307 | \$ 322 | | | | | | \$ 322 |
| CON | OTHER LOCAL | \$ 36 | | | | | | \$ 36 |
| CON | TDA | \$ 115 | | | | | | \$ 115 |
| Total Pr | rogrammed Funding: | \$ 473 | | | | | | \$ 473 |

TIP ID: **NAP030005** County: Napa System: Transit RTP ID: 21017 CTIPS ID: 20600002881

Sponsor: Napa Valley Transportation Authority Implementing Agency: Napa Valley Transportation Authority

Project Name: Napa: Bus Stop Improvements

Description: Napa Vine: Various bus stop improvements throughout the Napa County transit service areas. Add City/County Bus

Passenger Amenities especially ADA Bus Stop Improvements.

Air Quality Exempt Code: 2.07 - EXEMPT (40 CFR 93.126) - Construction of small passenger shelters and information kiosks

| 51 | All funding in thousands | | FY 2016/17 | FY 2017/18 | FY 2018/19 | FY 2019/20 | 5. V | T. 15 |
|----------|---------------------------------|-------------|------------|------------|------------|------------|--------------|------------------|
| Phase | Fund Source | Prior Years | F1 2010/17 | F1 2017/10 | F1 2010/19 | F1 2019/20 | Future Years | Total Programmed |
| CON | 5307 | \$ 35 | | | | | | \$ 35 |
| CON | OTHER LOCAL | \$ 493 | | | | | | \$ 493 |
| CON | STP | \$ 117 | | | | | | \$ 117 |
| CON | TDA | \$ 137 | | | | | | \$ 137 |
| Total Pr | Total Programmed Funding: \$782 | | | | | | | \$ 782 |



Various Transit Agencies

TIP ID: **NAP090005** County: Napa System: Transit RTP ID: 21017 CTIPS ID: 20600004798

Sponsor: Napa Valley Transportation Authority Implementing Agency: Napa Valley Transportation Authority

Project Name: NVTA: Replace Rolling Stock

Description: NVTA: Replace rolling stock for fixed-route, paratransit, and community shuttle fleet.

Air Quality Exempt Code: 2.10 - EXEMPT (40 CFR 93.126) - Purchase of new buses and rail cars to replace existing vehicles or for minor

expansions of the fleet

Route: Post Mile From: Post Mile To: Toll Credits:

| | All funding in thousan | de of dollare | | | | | | |
|----------|------------------------|---------------|------------|------------|------------|------------|--------------|------------------|
| Phase | Fund Source | Prior Years | FY 2016/17 | FY 2017/18 | FY 2018/19 | FY 2019/20 | Future Years | Total Programmed |
| CON | 5309 | \$ 4,312 | | | | | | \$ 4,312 |
| CON | BT | \$ 1,985 | | | | | | \$ 1,985 |
| CON | OTHER LOCAL | \$ 247 | | | | | | \$ 247 |
| CON | TDA | \$ 8,184 | | | | | | \$ 8,184 |
| Total Pr | ogrammed Funding: | \$ 14,728 | | | | | | \$ 14,728 |

TIP ID: **NAP090008** County: Napa System: Transit RTP ID: 21017 CTIPS ID: 20600004790

Sponsor: Napa Valley Transportation Authority Implementing Agency: Napa Valley Transportation Authority

Project Name: NVTA Equipment Replacement and Upgrades

Description: NVTA: Napa Vine service area: Replacement and upgrades to transit equipment

Air Quality Exempt Code: 2.04 - EXEMPT (40 CFR 93.126) - Purchase of office, shop, and operating equipment for existing facilities

Route: Post Mile From: Post Mile To: Toll Credits:

| | All funding in thousands | s of dollars | | | | | | |
|-----------|-----------------------------------|--------------|------------|------------|------------|------------|--------------|------------------|
| Phase | Fund Source | Prior Years | FY 2016/17 | FY 2017/18 | FY 2018/19 | FY 2019/20 | Future Years | Total Programmed |
| CON | 5307 | \$ 109 | | | | | | \$ 109 |
| CON | 5339 | \$ 682 | | | | | | \$ 682 |
| CON | OTHER LOCAL | \$ 44 | | | | | | \$ 44 |
| CON | STP | | \$ 92 | | | | | \$ 92 |
| CON | TDA | \$ 1,550 | \$ 12 | | | | | \$ 1,562 |
| Total Pro | Total Programmed Funding: \$2,385 | | \$ 104 | | | | | \$ 2,489 |

TIP ID: **NAP970010** County: Napa System: Transit RTP ID: 21017 CTIPS ID: 20600000380

Sponsor: Napa Valley Transportation Authority Implementing Agency: Napa Valley Transportation Authority

Project Name: Napa Vine Operating Assistance

Description: Napa Vine: Operating assistance to support transit routes and services.

Air Quality Exempt Code: 2.01 - EXEMPT (40 CFR 93.126) - Operating assistance to transit agencies

Route: Post Mile From: Post Mile To: Toll Credits:

| | All funding in thousands | of dollars | | | | | | |
|----------|--------------------------|-------------|------------|------------|------------|------------|--------------|------------------|
| Phase | Fund Source | Prior Years | FY 2016/17 | FY 2017/18 | FY 2018/19 | FY 2019/20 | Future Years | Total Programmed |
| CON | 5303 | \$ 74 | | | | | | \$ 74 |
| CON | 5307 | \$ 19,102 | | | | | | \$ 19,102 |
| CON | OTHER LOCAL | \$ 2,657 | | | | | | \$ 2,657 |
| CON | STA-POP | \$ 907 | | | | | | \$ 907 |
| CON | STA-REV | \$ 41 | | | | | | \$ 41 |
| CON | TDA | \$ 17,695 | | | | | | \$ 17,695 |
| Total Pr | ogrammed Funding: | \$ 40,477 | | | | | | \$ 40,477 |

TIP ID: NAP050009 County: Napa System: Transit RTP ID: 21017 CTIPS ID: 20600003430

Sponsor: Napa Vine Implementing Agency: Napa Vine

Project Name: Park & Ride Lots in Napa County

Description: Napa County: American Canyon, and Calistoga/St. Helena/Yountville; Construct Park and Ride Lots.

Air Quality Exempt Code: NON-EXEMPT

Route: Post Mile From: Post Mile To: Toll Credits:

| | All funding in thousands | of dollars | | | | | | |
|-----------|-----------------------------------|-------------|------------|------------|------------|------------|--------------|------------------|
| Phase | Fund Source | Prior Years | FY 2016/17 | FY 2017/18 | FY 2018/19 | FY 2019/20 | Future Years | Total Programmed |
| ENV | OTHER LOCAL | \$ 150 | | | | | | \$ 150 |
| ENV | TDA | \$ 50 | | | | | | \$ 50 |
| PSE | BT | \$ 165 | | | | | | \$ 165 |
| ROW | OTHER LOCAL | \$ 2,200 | | | | | | \$ 2,200 |
| CON | BT | \$ 2,185 | | | | | | \$ 2,185 |
| CON | TDA | \$ 280 | | | | | | \$ 280 |
| Total Pro | Total Programmed Funding: \$5,030 | | | | | | | \$ 5,030 |



Draft 2017 TIP S4 -53 June 17,2016

Various Transit Agencies

TIP ID: **SON070013** County: Sonoma System: Transit RTP ID: 22425 CTIPS ID: 20600004071

Sponsor: North Bay Ferry Service Implementing Agency: North Bay Ferry Service

Project Name: Ferry Service to Port Sonoma

Description: SW Sonoma County; Port Sonoma; Construct multi-modal transit facility linking Ferry service to passenger rail, bus service,

and auto traffic (Env. Phase Only).

Air Quality Exempt Code: 4.01 - EXEMPT (40 CFR 93.126) - Planning and technical studies

Route: Post Mile From: Post Mile To: Toll Credits:

| | All funding in thousands of do | llars | | | | | | |
|----------|--------------------------------|-------------|------------|------------|------------|------------|--------------|------------------|
| Phase | Fund Source | Prior Years | FY 2016/17 | FY 2017/18 | FY 2018/19 | FY 2019/20 | Future Years | Total Programmed |
| PE | EARMARK | | \$ 19,309 | | | | | \$ 19,309 |
| PE | PRIVATE | | \$ 3,862 | | | | | \$ 3,862 |
| Total Pr | Total Programmed Funding: | | \$ 23,171 | | | | | \$ 23,171 |

TIP ID: **SON090030** County: Sonoma System: Transit RTP ID: 21017 CTIPS ID: 20600004592

Sponsor: Petaluma Implementing Agency: Petaluma

Project Name: Petaluma Transit: AVL System

Description: Petaluma Transit: Purchase and install Automatic Vehicle Location (AVL) System on all vehicles in Petaluma Transit fixed

route fleet.

Air Quality Exempt Code: 2.05 - EXEMPT (40 CFR 93.126) - Purchase of operating equipment for vehicles (e.g., radios, fareboxes, lifts,

etc.)

Route: Post Mile From: Post Mile To: Toll Credits:

| | All funding in thousand | ds of dollars | | | | | | |
|----------|----------------------------------|---------------|------------|------------|------------|------------|--------------|------------------|
| Phase | Fund Source | Prior Years | FY 2016/17 | FY 2017/18 | FY 2018/19 | FY 2019/20 | Future Years | Total Programmed |
| CON | 5307 | \$ 472 | | | | | | \$ 472 |
| CON | OTHER LOCAL | \$ 136 | | | | | | \$ 136 |
| CON | PROP | \$ 52 | | | | | | \$ 52 |
| CON | TDA | \$ 11 | | | | | | \$ 11 |
| Total Pr | Fotal Programmed Funding: \$ 672 | | | | | | | \$ 672 |

TIP ID: **SON110051** County: Sonoma System: Transit RTP ID: 21017 CTIPS ID: 20600005449

Sponsor: Petaluma Implementing Agency: Petaluma

Project Name: Petaluma: Purchase 2 Paratransit Cutaways FY13

Description: In Petaluma: Purchase two (2) paratransit vans for Petaluma Paratransit. One van replaces an older van in the current fleet

and one van is for an expansion of the fleet.

Air Quality Exempt Code: 2.10 - EXEMPT (40 CFR 93.126) - Purchase of new buses and rail cars to replace existing vehicles or for minor

expansions of the fleet

Route: Post Mile From: Post Mile To: Toll Credits:

| | All funding in thousan | ds of dollars | | | | | | |
|----------------------------------|------------------------|---------------|------------|------------|------------|------------|--------------|------------------|
| Phase | Fund Source | Prior Years | FY 2016/17 | FY 2017/18 | FY 2018/19 | FY 2019/20 | Future Years | Total Programmed |
| CON | 5307 | \$ 9 | | | | | | \$ 9 |
| CON | 5339 | \$ 125 | | | | | | \$ 125 |
| CON | TDA | \$ 33 | | | | | | \$ 33 |
| Total Programmed Funding: \$ 167 | | | | | | | \$ 167 | |

TIP ID: **SON110052** County: Sonoma System: Transit RTP ID: 21017 CTIPS ID: 20600005450

Sponsor: Petaluma Implementing Agency: Petaluma

Project Name: Petaluma: Replace 2 Paratransit Cutaways FY14

Description: In Petaluma: Replace two (2) paratransit vans for Petaluma Paratransit

Air Quality Exempt Code: 2.10 - EXEMPT (40 CFR 93.126) - Purchase of new buses and rail cars to replace existing vehicles or for minor

expansions of the fleet

Route: Post Mile From: Post Mile To: Toll Credits:

| | All funding in thousands of dollars | | | | | | | |
|---------------------------------|-------------------------------------|-------------|------------|------------|------------|------------|--------------|------------------|
| Phase | Fund Source | Prior Years | FY 2016/17 | FY 2017/18 | FY 2018/19 | FY 2019/20 | Future Years | Total Programmed |
| CON | 5307 | \$ 11 | | | | | | \$ 11 |
| CON | 5339 | \$ 127 | | | | | | \$ 127 |
| CON | TDA | \$ 34 | | | | | | \$ 34 |
| Total Programmed Funding: \$172 | | | | | | | \$ 172 | |



Draft 2017 TIP S4 -54 June 17,2016

Various Transit Agencies

TIP ID: **SON130020** County: Sonoma System: Transit RTP ID: 240650 CTIPS ID: 20600005776

Sponsor: Petaluma Implementing Agency: Petaluma

Project Name: Petaluma Transit: Transit Signal Priority System

Description: In Petaluma: Various intersections: Upgrade existing traffic signals to replace existing or install new Transit Signal Priority

hardware on intersections within the City of Petaluma. Project is phased.

Air Quality Exempt Code: 2.06 - EXEMPT (40 CFR 93.126) - Construction or renovation of power, signal, and communications systems

Route: Post Mile From: Post Mile To: 519,304

All funding in thousands of dollars FY 2016/17 FY 2017/18 FY 2018/19 FY 2019/20 Phase Fund Source Future Years Total Programmed OTHER LOCAL ENV \$1 \$ 1 OTHER LOCAL PF \$ 18 \$ 72 \$ 90 PE TDA \$8 \$8 OTHER LOCAL PSE \$ 31 \$ 31 PSF STP \$ 58 \$ 58 OTHER LOCAL CON \$ 20 \$ 20 CON STP \$ 91 \$ 230 \$ 321 Total Programmed Funding \$ 420 \$ 109 \$ 528

TIP ID: **SON150004** County: Sonoma System: Transit RTP ID: 21017 CTIPS ID: 20600005901

Sponsor: Petaluma Implementing Agency: Petaluma

Project Name: Petaluma Transit: Purchase (1) Fixed Route Bus

Description: Petaluma Transit: 40' hybrid bus: Purchase (1) new 40' Diesel Electric Hybrid Low Floor Standard Transit Bus for Petaluma

Transit, replaces (1) 2003 Chevy C5500 29' medium duty bus that expended its useful life.

Air Quality Exempt Code: 2.10 - EXEMPT (40 CFR 93.126) - Purchase of new buses and rail cars to replace existing vehicles or for minor

expansions of the fleet

Route: Post Mile From: Post Mile To: Toll Credits:

All funding in thousands of dollars FY 2016/17 FY 2019/20 FY 2017/18 FY 2018/19 Future Years Total Programmed Phase **Fund Source** Prior Years CON 5307 \$ 495 \$ 495 CON 5339 \$ 127 \$ 127 CON TDA \$ 155 \$ 155 Total Programmed Funding: \$ 777 \$ 777

TIP ID: **SON150005** County: Sonoma System: Transit RTP ID: 21017 CTIPS ID: 20600005902

Sponsor: Petaluma Implementing Agency: Petaluma

Project Name: Petaluma Transit: (3) Digital Two-Way Radios

Description: Petaluma Transit: Radios: Purchase (3) Digital Two-Way Radios for (3) new Fixed Route Buses for Petaluma Transit (goes

with bus replacement project in FY 15 and FY 16).

Air Quality Exempt Code: 2.05 - EXEMPT (40 CFR 93.126) - Purchase of operating equipment for vehicles (e.g., radios, fareboxes, lifts,

etc.)

Route: Post Mile From: Post Mile To: Toll Credits:

| | All funding in thousand | ds of dollars | | | | | | |
|-------------------------------|-------------------------|---------------|------------|------------|------------|------------|--------------|------------------|
| Phase | Fund Source | Prior Years | FY 2016/17 | FY 2017/18 | FY 2018/19 | FY 2019/20 | Future Years | Total Programmed |
| CON | 5307 | \$ 1 | | | | | | \$ 1 |
| CON | TDA | \$0 | | | | | | \$ 0 |
| Total Programmed Funding: \$2 | | | | | | | \$ 2 | |

TIP ID: **SON150007** County: Sonoma System: Transit RTP ID: 21017 CTIPS ID: 20600005907

Sponsor: Petaluma Implementing Agency: Petaluma

Project Name: Petaluma Transit: ADA Set-Aside
Description: Petaluma Transit: Annual ADA Set-Aside

Air Quality Exempt Code: 2.01 - EXEMPT (40 CFR 93.126) - Operating assistance to transit agencies

Route: Post Mile From: Post Mile To: Toll Credits:

| | All funding in thousands of dollars | | | | | | | |
|----------------------------------|-------------------------------------|-------------|------------|------------|------------|------------|--------------|------------------|
| Phase | Fund Source | Prior Years | FY 2016/17 | FY 2017/18 | FY 2018/19 | FY 2019/20 | Future Years | Total Programmed |
| CON | 5307 | \$ 167 | | | | | | \$ 167 |
| CON | OTHER LOCAL | \$ 42 | | | | | | \$ 42 |
| Total Programmed Funding: \$ 209 | | | | | | | \$ 209 | |



Draft 2017 TIP S4 -55 June 17,2016

Various Transit Agencies

TIP ID: SON150014 County: Sonoma System: Transit RTP ID: 21017 CTIPS ID: null

Sponsor: Petaluma Implementing Agency: Petaluma

Project Name: Petaluma Transit: Purchase (2) Fixed Route Buses

Description: Petaluma Transit: (2) 35' hybrid buses: Purchase (2) new 35' Diesel Electric Hybrid Low Floor Standard Transit Bus for

Petaluma Transit, replaces (2) 2003 Chevy C5500 29' medium duty buses that have expended their useful lives.

Air Quality Exempt Code: 2.10 - EXEMPT (40 CFR 93.126) - Purchase of new buses and rail cars to replace existing vehicles or for minor

expansions of the fleet

Route: Post Mile From: Post Mile To: Toll Credits:

| Dhara | All funding in thousa | | FY 2016/17 | FY 2017/18 | FY 2018/19 | FY 2019/20 | Fortuna Walana | Total December of |
|----------|-----------------------------------|-------------|-------------|-------------|-------------|-------------|----------------|-------------------|
| Phase | Fund Source | Prior Years | 1 1 2010/17 | 1 1 2017/10 | 1 1 2010/19 | 1 1 2019/20 | Future Years | Total Programmed |
| CON | 5307 | \$ 1,073 | | | | | | \$ 1,073 |
| CON | 5339 | \$ 118 | | | | | | \$ 118 |
| CON | TDA | \$ 261 | | | | | | \$ 261 |
| Total Pr | Total Programmed Funding: \$1,452 | | | | | | | \$ 1,452 |

TIP ID: SON150015 County: Sonoma System: Transit RTP ID: 21017 CTIPS ID: null

Sponsor: Petaluma Implementing Agency: Petaluma

Project Name: PetalumaTransit:Clipper Equip for FixedRoute Buses

Description: Petaluma Transit: On 3 new Fixed Route buses: Install Clipper fare equipment

Air Quality Exempt Code: 2.05 - EXEMPT (40 CFR 93.126) - Purchase of operating equipment for vehicles (e.g., radios, fareboxes, lifts,

etc.)

Route: Post Mile From: Post Mile To: Toll Credits:

| | All funding in thousands of dollars | | | | | | | |
|---------------------------------|-------------------------------------|-------------|------------|------------|------------|------------|--------------|------------------|
| Phase | Fund Source | Prior Years | FY 2016/17 | FY 2017/18 | FY 2018/19 | FY 2019/20 | Future Years | Total Programmed |
| CON | 5307 | \$ 14 | | | | | | \$ 14 |
| CON | TDA | \$ 4 | | | | | | \$ 4 |
| Total Programmed Funding: \$ 18 | | | | | | | \$ 18 | |

TIP ID: SON150016 County: Sonoma System: Transit RTP ID: 21017 CTIPS ID: null

Sponsor: Petaluma Implementing Agency: Petaluma

Project Name: PetalumaTransit:Comm Equip for 3 Fixed Route Buses

Description: Petaluma Transit: On three (3) new Fixed Route Buses: Purchase and Install Automated Vehicle Locaton (AVL) and Transit

Signal Priority Equipment

Air Quality Exempt Code: 2.05 - EXEMPT (40 CFR 93.126) - Purchase of operating equipment for vehicles (e.g., radios, fareboxes, lifts,

etc.)

Route: Post Mile From: Post Mile To: Toll Credits:

| | All funding in thousand | s of dollars | | | | | | |
|----------|---------------------------------|--------------|------------|------------|------------|------------|--------------|------------------|
| Phase | Fund Source | Prior Years | FY 2016/17 | FY 2017/18 | FY 2018/19 | FY 2019/20 | Future Years | Total Programmed |
| CON | 5307 | \$ 27 | | | | | | \$ 27 |
| CON | TDA | \$7 | | | | | | \$ 7 |
| Total Pr | Total Programmed Funding: \$ 34 | | | | | | | \$ 34 |

TIP ID: **CC-130039** County: Contra Costa System: Transit RTP ID: 240744 CTIPS ID: 20600005603

Sponsor: Pittsburg Implementing Agency: Pittsburg

Project Name: Pittsburg Multimodal Transit Station Access Imps.

Description: In Pittsburg: At the Northeast corner of Railroad Ave and California Ave: Construct a Kiss-n-Ride lot, add a right-turn lane on

California Ave and improve multi-modal access to eBART station.

Air Quality Exempt Code: Non-Exempt NRS - NON-EXEMPT - Not Regionally Significant Project

Route: 4 Post Mile From: Post Mile To: Toll Credits: \$149,110

| | All funding in thousands of dollars | | | | | | | |
|----------|-------------------------------------|-------------|------------|------------|------------|------------|--------------|------------------|
| Phase | Fund Source | Prior Years | FY 2016/17 | FY 2017/18 | FY 2018/19 | FY 2019/20 | Future Years | Total Programmed |
| PE | OTHER LOCAL | \$ 162 | | | | | | \$ 162 |
| PE | SALESTAX-MEASURE | \$ 52 | | | | | | \$ 52 |
| CON | CMAQ | | \$ 1,300 | | | | | \$ 1,300 |
| Total Pr | Total Programmed Funding: \$ 214 | | \$ 1,300 | | | | | \$ 1,514 |



Draft 2017 TIP S4 -56 June 17,2016

Various Transit Agencies

TIP ID: SF-070009 County: San Francisco System: Transit RTP ID: 240471 CTIPS ID: 20600003902

Sponsor: Port of San Francisco Implementing Agency: Port of San Francisco

Project Name: Embarcadero Corridor Transportation Improvements

\$ 850

Description: San Francisco: Embarcadero corridor (China Basin & Fisherman's Wharf); Improvements to transit services including

signage, parking management strategies, bike/ped improvements & other outreach projects.

Air Quality Exempt Code: 4.11 - EXEMPT (40 CFR 93.126) - Directional and informational signs

Route: Post Mile From: Post Mile To: Toll Credits:

All funding in thousands of dollars FY 2016/17 FY 2017/18 FY 2018/19 FY 2019/20 Phase Prior Years Future Years Total Programmed **Fund Source** ENV OTHER LOCAL \$ 250 \$ 250 PF OTHER LOCAL \$ 100 \$ 100 PSE OTHER LOCAL \$ 500 \$ 500 CON OTHER LOCAL \$ 1,000 \$ 1.000 \$ 3.500 CON RTP-I RP \$ 3,500

TIP ID: SF-170001 County: San Francisco System: Transit RTP ID: 240415 CTIPS ID: null

\$ 5,350

\$ 3.500

Sponsor: Port of San Francisco Implementing Agency: Port of San Francisco

Project Name: Mission Bay Ferry Terminal

Total Programmed Funding:

Description: San Francisco: At the eastern terminus of 16th St: Construct new ferry landing to service San Francisco Mission Bay and

Central Waterfront as a part of the Bay area ferry transit system

\$ 1,000

Air Quality Exempt Code: NON-EXEMPT

Route: Post Mile From: Post Mile To: Toll Credits:

All funding in thousands of dollars FY 2017/18 FY 2018/19 FY 2019/20 FY 2016/17 Phase Fund Source Prior Years Future Years Total Programmed OTHER LOCAL PE \$3,400 \$ 1.000 \$ 4.400 \$ 3.600 PE RTP-LRP \$ 3,600 OTHER LOCAL CON \$ 1,000 \$ 1.000 RTP-LRP \$8,540 CON \$8,540 Total Programmed Funding \$ 3 400 \$1,000 \$ 1,000 \$ 12.140 \$ 17 540

TIP ID: **SF-070004** County: San Francisco System: Transit RTP ID: 230164 CTIPS ID: 20600003897

Sponsor: San Francisco County Transport Authority (SFCTA) Implementing Agency: San Francisco Municipal Transport

Project Name: Geary Bus Rapid Transit

Description: Muni: On Geary Boulevard; Design and implement a BRT project.

Air Quality Exempt Code: NON-EXEMPT

Route: Post Mile From: Post Mile To: Toll Credits:

All funding in thousands of dollars FY 2016/17 FY 2017/18 FY 2018/19 FY 2019/20 Phase Prior Years Future Years Total Programmed Fund Source SALESTAX-MEASURE ENV \$ 8.091 \$8,091 SALESTAX-MEASURE PF \$620 \$620 PSE OTHER LOCAL \$ 712 \$ 712 PSE SALESTAX-MEASURE \$ 22,434 \$ 22,434 CON OTHER LOCAL \$8,116 \$8,116 CON RTP-I RP \$ 124,233 \$ 124,233 SALESTAX-MEASURE CON \$8,021 \$11,472 \$ 19.493 Total Programmed Funding: \$ 39,166 \$ 712 \$ 19,589 \$ 124,233 \$ 183,700

TIP ID: **SF-090011** County: San Francisco System: Transit RTP ID: 240557 CTIPS ID: 20600004286

Sponsor: San Francisco County Transport Authority (SFCTA) Implementing Agency: San Francisco County Transport

Project Name: Oakdale Caltrain Station

Description: San Francisco: Oakdale near Palou: Planning, preliminary engineering, and environmental work for a new Caltrain station and

transit service adjustments to serve station.

Air Quality Exempt Code: 4.03 - EXEMPT (40 CFR 93.126) - Planning activities conducted pursuant to titles 23 and 49 U.S.C

Route: Post Mile From: Post Mile To: Toll Credits:

All funding in thousands of dollars FY 2016/17 FY 2017/18 FY 2018/19 FY 2019/20 Total Programmed Phase Fund Source Prior Years Future Years PΕ SALESTAX-MEASURE \$ 50 \$ 750 \$ 800 \$ 750 \$ 800 \$ 50 Total Programmed Funding



Various Transit Agencies

TIP ID: **SF-130005** County: San Francisco System: Transit RTP ID: 240730 CTIPS ID: 20600005550

Sponsor: San Francisco County Transport Authority (SFCTA) Implementing Agency: San Francisco County Transport

Project Name: Treasure Island Pricing Mobility Improvements

Description: In Treasure Island: Pricing Program Mobility Improvements including Transit Capital and maintenance improvements. The

project is phased

Air Quality Exempt Code: NON-EXEMPT

Route: Post Mile From: Post Mile To: Toll Credits:

| Phase | All funding in thousand | ds of dollars Prior Years | FY 2016/17 | FY 2017/18 | FY 2018/19 | FY 2019/20 | Future Years | Total Programmed |
|----------|-----------------------------------|---------------------------|------------|------------|------------|------------|--------------|------------------|
| PE | OTHER LOCAL | \$ 1,000 | | | | | | \$ 1,000 |
| CON | PRIVATE | | | \$ 4,000 | | | | \$ 4,000 |
| CON | RTP-LRP | | | | | | \$ 18,500 | \$ 18,500 |
| Total Pr | Total Programmed Funding: \$1,000 | | | \$ 4,000 | | | \$ 18,500 | \$ 23,500 |

TIP ID: SF-130010 County: San Francisco System: Transit RTP ID: 240546 CTIPS ID: 20600005539

Sponsor: San Francisco County Transport Authority (SFCTA) Implementing Agency: San Francisco County Transport

Project Name: Construct Treasure Island Bus Terminal Facility

Description: San Francisco: Treasure Island: Construct Treasure Island Bus Terminal Facility
Air Quality Exempt Code: 5.06 - EXEMPT (40 CFR 93.127) - Bus terminals and transfer points

Route: Post Mile From: Post Mile To: Toll Credits:

| | All funding in thousands of dollars | | | | | | | |
|----------|-------------------------------------|-------------|------------|------------|------------|------------|--------------|------------------|
| Phase | Fund Source | Prior Years | FY 2016/17 | FY 2017/18 | FY 2018/19 | FY 2019/20 | Future Years | Total Programmed |
| PE | OTHER LOCAL | \$ 200 | | | | | | \$ 200 |
| ROW | OTHER LOCAL | | \$ 590 | | | | | \$ 590 |
| CON | PRIVATE | | | \$ 2,000 | | | | \$ 2,000 |
| Total Pr | ogrammed Funding: | \$ 200 | \$ 590 | \$ 2,000 | | | | \$ 2,790 |

TIP ID: **SF-150012** County: San Francisco System: Transit RTP ID: 240681 CTIPS ID: 20600005967

Sponsor: San Francisco County Transport Authority (SFCTA) Implementing Agency: Bay Area Rapid Transit District (BART)

Project Name: San Francisco Travel Smart Rewards Pilot Program

Description: In San Francisco: Undertake a pilot program to mitigate congestion on BART by incentivizing riders to shift travel times

Air Quality Exempt Code: 4.02 - EXEMPT (40 CFR 93.126) - Grants for training and research programs

Route: Post Mile From: Post Mile To: Toll Credits:

| | All funding in thousand | ds of dollars | | | | | | |
|----------|-------------------------|---------------|------------|------------|------------|------------|--------------|------------------|
| Phase | Fund Source | Prior Years | FY 2016/17 | FY 2017/18 | FY 2018/19 | FY 2019/20 | Future Years | Total Programmed |
| CON | OTHER LOCAL | \$ 127 | | | | | | \$ 127 |
| CON | VPPP | \$ 508 | | | | | | \$ 508 |
| Total Pr | ogrammed Funding: | \$ 635 | | | | | | \$ 635 |

TIP ID: **SCL090019** County: Santa Clara System: Transit RTP ID: 21922 CTIPS ID: 20600004268

Sponsor: San Jose Implementing Agency: San Jose

Project Name: San Jose International Airport People Mover

Description: In San Jose: Provide an automated transit service that connects the San Jose Mineta International Airport to VTA's Gudalupe

LRT, Caltrain and future BART stations as well as provide circulation within the Airport.

Air Quality Exempt Code: NON-EXEMPT

Route: Post Mile From: Post Mile To: Toll Credits:

| | All funding in thousands of | dollars | | | | | | |
|-----------|-----------------------------------|-------------|------------|------------|------------|------------|--------------|------------------|
| Phase | Fund Source | Prior Years | FY 2016/17 | FY 2017/18 | FY 2018/19 | FY 2019/20 | Future Years | Total Programmed |
| PE | SALESTAX-MEASURE | \$ 2,075 | | | | | | \$ 2,075 |
| PSE | RTP-LRP | | | | | | \$ 51,500 | \$ 51,500 |
| PSE | SALESTAX-MEASURE | | | \$ 2,000 | | | | \$ 2,000 |
| ROW | RTP-LRP | | | | | | \$ 33,400 | \$ 33,400 |
| CON | RTP-LRP | | | | | | \$ 419,025 | \$ 419,025 |
| Total Pro | Total Programmed Funding: \$2,075 | | | \$ 2,000 | | | \$ 503,925 | \$ 508,000 |



Draft 2017 TIP \$4 -58 June 17,2016

Various Transit Agencies

TIP ID: **SON030012** County: Sonoma System: Transit RTP ID: 21017 CTIPS ID: 20600002869

Sponsor: Santa Rosa City Bus Implementing Agency: Santa Rosa City Bus

Project Name: Santa Rosa City Bus: Transit Enhancements

Description: Santa Rosa: Various Locations: Upgrade and improve transit facilities including amenities, accessibility, ADA compliance,

pedestrian and bicycle access

Air Quality Exempt Code: 2.07 - EXEMPT (40 CFR 93.126) - Construction of small passenger shelters and information kiosks

Route: Post Mile From: Post Mile To: Toll Credits:

| | All funding in thousands of dollars | | | | | | | |
|----------|-------------------------------------|-------------|------------|------------|------------|------------|--------------|------------------|
| Phase | Fund Source | Prior Years | FY 2016/17 | FY 2017/18 | FY 2018/19 | FY 2019/20 | Future Years | Total Programmed |
| CON | 5307 | \$ 362 | | | | | | \$ 362 |
| CON | OTHER LOCAL | \$ 89 | | | | | | \$ 89 |
| CON | TDA | \$ 29 | | | | | | \$ 29 |
| Total Pr | Total Programmed Funding: \$481 | | | | | | | \$ 481 |

TIP ID: **SON070020** County: Sonoma System: Transit RTP ID: 21017 CTIPS ID: 20600004212

Sponsor: Santa Rosa City Bus Implementing Agency: Santa Rosa

Project Name: Santa Rosa City Bus Replacement Bus Purchase

Description: Santa Rosa CityBus: Purchase 5 Hybrid Electric Replacement Buses and 4 clean diesel buses to replace aging fixed route

buses to replace fixed route buses

Air Quality Exempt Code: 2.03 - EXEMPT (40 CFR 93.126) - Rehabilitation of transit vehicles

Route: Post Mile From: Post Mile To: Toll Credits:

| | All funding in thousand | s of dollars | | | | | | |
|-----------|-----------------------------------|--------------|------------|------------|------------|------------|--------------|------------------|
| Phase | Fund Source | Prior Years | FY 2016/17 | FY 2017/18 | FY 2018/19 | FY 2019/20 | Future Years | Total Programmed |
| CON | 5307 | \$ 2,171 | | | | | | \$ 2,171 |
| CON | 5339 | \$ 753 | | | | | | \$ 753 |
| CON | OTHER LOCAL | \$ 886 | | | | | | \$ 886 |
| CON | PROP | \$ 1,490 | | | | | | \$ 1,490 |
| CON | ST-STP | \$ 313 | | | | | | \$ 313 |
| Total Pro | Total Programmed Funding: \$5,613 | | | | | | | \$ 5,613 |

TIP ID: **SON090023** County: Sonoma System: Transit RTP ID: 21017 CTIPS ID: 20600004555

Sponsor: Santa Rosa City Bus Implementing Agency: Santa Rosa City Bus

Project Name: Santa Rosa CityBus: Operating Assistance

Description: Santa Rosa CityBus: Operating Assistance to Transit Agency

Air Quality Exempt Code: 2.01 - EXEMPT (40 CFR 93.126) - Operating assistance to transit agencies

Route: Post Mile From: Post Mile To: Toll Credits:

| | All funding in thousand | ls of dollars | | | | | | |
|----------|------------------------------------|---------------|------------|------------|------------|------------|--------------|------------------|
| Phase | Fund Source | Prior Years | FY 2016/17 | FY 2017/18 | FY 2018/19 | FY 2019/20 | Future Years | Total Programmed |
| CON | 5307 | \$ 11,622 | | | | | | \$ 11,622 |
| CON | OTHER LOCAL | \$ 10,304 | | | | | | \$ 10,304 |
| CON | TDA | \$ 1,318 | | | | | | \$ 1,318 |
| Total Pr | Total Programmed Funding: \$23,244 | | | | | | | \$ 23,244 |

TIP ID: **SON090024** County: Sonoma System: Transit RTP ID: 21017 CTIPS ID: 20600004561

Sponsor: Santa Rosa City Bus Implementing Agency: Santa Rosa City Bus

Project Name: Santa Rosa CityBus: Preventative Maintenance

Description: Santa Rosa CityBus: Preventative Maintenance program for agency fleet
Air Quality Exempt Code: 2.03 - EXEMPT (40 CFR 93.126) - Rehabilitation of transit vehicles

| | All funding in thousa | nds of dollars | | | | | | |
|----------|------------------------------------|----------------|------------|------------|------------|------------|--------------|------------------|
| Phase | Fund Source | Prior Years | FY 2016/17 | FY 2017/18 | FY 2018/19 | FY 2019/20 | Future Years | Total Programmed |
| CON | 5307 | \$ 8,039 | | | | | | \$ 8,039 |
| CON | OTHER LOCAL | \$ 1,386 | | | | | | \$ 1,386 |
| CON | TDA | \$ 882 | | | | | | \$ 882 |
| Total Pr | Total Programmed Funding: \$10,307 | | | | | | | \$ 10,307 |



Various Transit Agencies

TIP ID: **SON150008** County: Sonoma System: Transit RTP ID: 21017 CTIPS ID: 20600005919

Sponsor: Santa Rosa City Bus Implementing Agency: Santa Rosa City Bus

Project Name: SantaRosa Bus: Bus Replacement Purchase

Description: SantaRosa Bus: 40' Fixed Route Vehicle: Replace an aging 40' fixed route diesel bus for operation purposes.

Air Quality Exempt Code: 2.10 - EXEMPT (40 CFR 93.126) - Purchase of new buses and rail cars to replace existing vehicles or for minor

expansions of the fleet

Route: Post Mile From: Post Mile To: Toll Credits:

| | All funding in thousan | ds of dollars | | | | | | |
|----------|-----------------------------------|---------------|------------|------------|------------|------------|--------------|------------------|
| Phase | Fund Source | Prior Years | FY 2016/17 | FY 2017/18 | FY 2018/19 | FY 2019/20 | Future Years | Total Programmed |
| CON | 5307 | \$ 238 | | | | | | \$ 238 |
| CON | 5339 | \$ 273 | | | | | | \$ 273 |
| CON | OTHER LOCAL | \$ 1,475 | | | | | | \$ 1,475 |
| Total Pr | Total Programmed Funding: \$1,986 | | | | | | | \$ 1,986 |

TIP ID: SON150017 County: Sonoma System: Transit RTP ID: 21017 CTIPS ID: null

Sponsor: Santa Rosa City Bus Implementing Agency: Santa Rosa City Bus

Project Name: SRCityBus Non-Revenue Vehicle and Capital Equipmnt

Description: Santa Rosa City Bus: At Transit Mall: Implement transit enhancements and purchase a replacement non-revenue vehicle

Air Quality Exempt Code: 2.02 - EXEMPT (40 CFR 93.126) - Purchase of support vehicles

Route: Post Mile From: Post Mile To: Toll Credits:

| | All funding in thousan | nds of dollars | | | | | | |
|-----------|--------------------------------|----------------|------------|------------|------------|------------|--------------|------------------|
| Phase | Fund Source | Prior Years | FY 2016/17 | FY 2017/18 | FY 2018/19 | FY 2019/20 | Future Years | Total Programmed |
| CON | 5307 | \$ 56 | | | | | | \$ 56 |
| CON | OTHER LOCAL | \$ 14 | | | | | | \$ 14 |
| Total Pro | Total Programmed Funding: \$70 | | | | | | | \$ 70 |

TIP ID: SON150018 County: Sonoma System: Transit RTP ID: 21017 CTIPS ID: null

Sponsor: Santa Rosa City Bus Implementing Agency: Santa Rosa City Bus

Project Name: SR City Bus: Garage Hoist for Bus Repairs

Description: Santa Rosa City Bus: Purchase a garage hoist for repairs of the buses

Air Quality Exempt Code: 2.04 - EXEMPT (40 CFR 93.126) - Purchase of office, shop, and operating equipment for existing facilities

Route: Post Mile From: Post Mile To: Toll Credits:

| | All funding in thousands of dollars | | | | | | | |
|----------------------------------|-------------------------------------|-------------|------------|------------|------------|------------|--------------|------------------|
| Phase | Fund Source | Prior Years | FY 2016/17 | FY 2017/18 | FY 2018/19 | FY 2019/20 | Future Years | Total Programmed |
| CON | 5307 | \$ 288 | | | | | | \$ 288 |
| CON | OTHER LOCAL | \$ 72 | | | | | | \$ 72 |
| Total Programmed Funding: \$ 360 | | | | | | | \$ 360 | |

TIP ID: SON150019 County: Sonoma System: Transit RTP ID: 21017 CTIPS ID: null

Sponsor: Santa Rosa City Bus Implementing Agency: Santa Rosa City Bus

Project Name: Implementation of Reimagining CityBus

Description: Santa Rosa CityBus: Systemwide: Operating Assistance for implementing Reimagining CityBus Air Quality Exempt Code: 2.01 - EXEMPT (40 CFR 93.126) - Operating assistance to transit agencies

Route: Post Mile From: Post Mile To: Toll Credits:

| | All funding in thousands of doll | lars | | | | | | |
|---------------------------|----------------------------------|-------------|------------|------------|------------|------------|--------------|------------------|
| Phase | Fund Source | Prior Years | FY 2016/17 | FY 2017/18 | FY 2018/19 | FY 2019/20 | Future Years | Total Programmed |
| CON | CMAQ | | \$ 156 | | | | | \$ 156 |
| CON | OTHER LOCAL | | \$ 20 | | | | | \$ 20 |
| Total Programmed Funding: | | \$ 177 | | | | | \$ 177 | |

TIP ID: **SOL070032** County: Solano System: Transit RTP ID: 94683 CTIPS ID: 20600004192

Sponsor: Solano County Transit (SolTrans) Implementing Agency: Solano County Transit (SolTrans)

Project Name: SolTrans: Preventive Maintenance

Description: SolTrans: Preventive maintenance of vehicles and equipment necessary for the maintenance of federally funded assets.

Air Quality Exempt Code: 2.03 - EXEMPT (40 CFR 93.126) - Rehabilitation of transit vehicles

| | All funding in thousands of dollars | | | | | | | |
|----------|-------------------------------------|-------------|------------|------------|------------|------------|--------------|------------------|
| Phase | Fund Source | Prior Years | FY 2016/17 | FY 2017/18 | FY 2018/19 | FY 2019/20 | Future Years | Total Programmed |
| CON | 5307 | \$ 1,333 | | | | | | \$ 1,333 |
| CON | OTHER LOCAL | \$ 688 | | | | | | \$ 688 |
| CON | STP | \$ 1,000 | | | | | | \$ 1,000 |
| Total Pr | Total Programmed Funding: \$3,021 | | | | | | | \$ 3,021 |



Various Transit Agencies

TIP ID: **SOL090033** County: Solano System: Transit RTP ID: 94683 CTIPS ID: 20600004776

Sponsor: Solano County Transit (SolTrans) Implementing Agency: Solano County Transit (SolTrans)

Project Name: SolTrans: Bus Maintenance Facility Renovation

Description: SolTrans: Bus Maintenance Facility SolTrans: Bus Maintenance Facility Renovation, Construction of Compressed Natural

Gas Facility and Upgrading electrical infrastructure for future electric bus charging stations.

Air Quality Exempt Code: 2.08 - EXEMPT (40 CFR 93.126) - Reconstruction or renovation of transit buildings and structures (e.g., rail or

bus buildings, storage and maintenance facilities, stations, terminals, and ancillary structures)
Post Mile From: Post Mile To: Toll Credits:

All funding in thousands of dollars FY 2016/17 FY 2017/18 FY 2018/19 FY 2019/20 Total Programmed Phase Prior Years Future Years Fund Source CON 5307 \$ 2,950 \$ 2.950 CON 5339 \$ 387 \$ 387 OTHER LOCAL CON \$ 834 \$ 834 \$4172 Total Programmed Funding: \$ 4,172

TIP ID: **SOL090034** County: Solano System: Transit RTP ID: 94683 CTIPS ID: 20600004788

Sponsor: Solano County Transit (SolTrans) Implementing Agency: Solano County Transit (SolTrans)

Project Name: Bus Replacement (Alternative Fuel)

Route:

Description: SolTrans: Replace eight 45' MCI commuter coaches as they reach their useful life.

Air Quality Exempt Code: 2.10 - EXEMPT (40 CFR 93.126) - Purchase of new buses and rail cars to replace existing vehicles or for minor

expansions of the fleet

Route: Post Mile From: Post Mile To: Toll Credits:

All funding in thousands of dollars FY 2016/17 FY 2017/18 FY 2018/19 FY 2019/20 Total Programmed Phase Fund Source Prior Years Future Years CON 5307 \$ 2,884 \$ 2,884 CON 5309 \$ 1.260 \$ 1.260 CON 5339 \$ 361 \$ 361 CON OTHER LOCAL \$ 891 \$ 891 CON PROP \$ 1.559 \$1,559 \$ 6.955 Total Programmed Funding: \$ 6 955

TIP ID: **SOL110025** County: Solano System: Transit RTP ID: 94683 CTIPS ID: 20600005262

Sponsor: Solano County Transit (SolTrans) Implementing Agency: Solano County Transit (SolTrans)

Project Name: SolTrans: ADA Paratransit Operating Subsidy Description: SolTrans: ADA Paratransit Operating Subsidy

Air Quality Exempt Code: 2.01 - EXEMPT (40 CFR 93.126) - Operating assistance to transit agencies

Route: Post Mile From: Post Mile To: Toll Credits:

| | All funding in thousa | nds of dollars | | | | | | |
|----------|------------------------------------|----------------|------------|------------|------------|------------|--------------|------------------|
| Phase | Fund Source | Prior Years | FY 2016/17 | FY 2017/18 | FY 2018/19 | FY 2019/20 | Future Years | Total Programmed |
| CON | 5307 | \$ 2,152 | \$ 324 | | | | | \$ 2,477 |
| CON | OTHER LOCAL | \$ 538 | \$ 81 | | | | | \$ 619 |
| Total Pr | Total Programmed Funding: \$ 2,690 | | \$ 405 | | | | | \$ 3,096 |

TIP ID: **SOL110040** County: Solano System: Transit RTP ID: 94683 CTIPS ID: 20600005513

Sponsor: Solano County Transit (SolTrans) Implementing Agency: Solano County Transit (SolTrans)

Project Name: SolTrans: Operating Assistance

Description: Solano County Transit: Operating Assistance

Air Quality Exempt Code: 2.01 - EXEMPT (40 CFR 93.126) - Operating assistance to transit agencies

Route: Post Mile From: Post Mile To: Toll Credits:

All funding in thousands of dollars Phase Fund Source Prior Years FY 2016/17 FY 2017/18 FY 2018/19 FY 2019/20 Future Years Total Programmed CON 5307 \$ 13,089 \$ 13.089 CON OTHER LOCAL \$ 13,089 \$ 13,089 Total Programmed Funding: \$ 26,178 \$ 26,178



Various Transit Agencies

TIP ID: **SOL130019** County: Solano System: Transit RTP ID: 94683 CTIPS ID: 20600005816

Sponsor: Solano County Transit (SolTrans) Implementing Agency: Solano County Transit (SolTrans)

Project Name: Bus Replacement (Commuter)

Description: SolTrans: Replace 45' diesel commuter buses which have reached the end of their useful service life with 45' compressed

natural gas buses.

Air Quality Exempt Code: 2.10 - EXEMPT (40 CFR 93.126) - Purchase of new buses and rail cars to replace existing vehicles or for minor

expansions of the fleet

Route: Post Mile From: Post Mile To: Toll Credits:

| Phase | All funding in thousar Fund Source | nds of dollars Prior Years | FY 2016/17 | FY 2017/18 | FY 2018/19 | FY 2019/20 | Future Years | Total Programmed |
|----------|---------------------------------------|----------------------------|------------|------------|------------|------------|--------------|------------------|
| CON | 5307 | \$ 975 | | | | | | \$ 975 |
| CON | 5339 | \$ 768 | | | | | | \$ 768 |
| CON | OTHER LOCAL | \$ 436 | | | | | | \$ 436 |
| Total Pr | Total Programmed Funding: \$ 2,178 | | | | | | | \$ 2,178 |

TIP ID: **SON030005** County: Sonoma System: Transit RTP ID: 21017 CTIPS ID: 20600002450

Sponsor: Sonoma County Transit Implementing Agency: Sonoma County Transit

Project Name: Sonoma Co Transit: Preventive Maintenance Program

Description: Sonoma County Transit: Preventive maintenance program for agency fleet.

Air Quality Exempt Code: 2.03 - EXEMPT (40 CFR 93.126) - Rehabilitation of transit vehicles

Route: Post Mile From: Post Mile To: Toll Credits:

| | All funding in thousan | ds of dollars | | | | | | |
|----------|-------------------------------------|---------------|------------|------------|------------|------------|--------------|------------------|
| Phase | Fund Source | Prior Years | FY 2016/17 | FY 2017/18 | FY 2018/19 | FY 2019/20 | Future Years | Total Programmed |
| CON | 5307 | \$ 12,558 | | | | | | \$ 12,558 |
| CON | OTHER LOCAL | \$ 3,811 | | | | | | \$ 3,811 |
| Total Pr | Total Programmed Funding: \$ 16,369 | | | | | | | \$ 16,369 |

TIP ID: **SON050021** County: Sonoma System: Transit RTP ID: 21017 CTIPS ID: 20600003642

Sponsor: Sonoma County Transit Implementing Agency: Sonoma County Transit

Project Name: Sonoma County Transit: Bus Stop Improvement

Description: Sonoma County Transit: Throughout the service area: Acquire and install new bus stop shelters plus other improvements to

bus stops

Air Quality Exempt Code: 2.07 - EXEMPT (40 CFR 93.126) - Construction of small passenger shelters and information kiosks

Route: Post Mile From: Post Mile To: Toll Credits:

| | All funding in thousand | s of dollars | | | | | | |
|----------------------------------|-------------------------|--------------|------------|------------|------------|------------|--------------|------------------|
| Phase | Fund Source | Prior Years | FY 2016/17 | FY 2017/18 | FY 2018/19 | FY 2019/20 | Future Years | Total Programmed |
| CON | 5307 | \$ 119 | | | | | | \$ 119 |
| CON | OTHER LOCAL | \$ 33 | | | | | | \$ 33 |
| Total Programmed Funding: \$ 152 | | | | | | | \$ 152 | |

TIP ID: **SON110049** County: Sonoma System: Transit RTP ID: 21017 CTIPS ID: 20600005443

Sponsor: Sonoma County Transit Implementing Agency: Sonoma County Transit

Project Name: Sonoma County Transit: Replacement Bus Purchase

Description: Sonoma County Transit: Replace five 40' Orion V CNG transit coaches with five 40' CNG Low-Floor transit coaches.

Air Quality Exempt Code: 2.10 - EXEMPT (40 CFR 93.126) - Purchase of new buses and rail cars to replace existing vehicles or for minor

expansions of the fleet

| Phase | All funding in thousand | s of dollars Prior Years | FY 2016/17 | FY 2017/18 | FY 2018/19 | FY 2019/20 | Future Years | Total Programmed |
|----------|-----------------------------------|-----------------------------|------------|------------|------------|------------|--------------|------------------|
| CON | 5307 | \$ 852 | | | | | | \$ 852 |
| CON | 5339 | \$ 630 | | | | | | \$ 630 |
| CON | OTHER LOCAL | \$ 577 | | | | | | \$ 577 |
| Total Pr | Total Programmed Funding: \$2,059 | | | | | | | \$ 2,059 |



Various Transit Agencies

TIP ID: **SON150012** County: Sonoma System: Transit RTP ID: 240735 CTIPS ID: 20600005961

Sponsor: Sonoma County Transit Implementing Agency: Sonoma County Transit

Project Name: Sonoma County Transit: Replacement CNG Buses

Description: Sonoma County Transit: Replace two 40-foot compressed natural gas (CNG)-fueled buses.

Air Quality Exempt Code: 2.10 - EXEMPT (40 CFR 93.126) - Purchase of new buses and rail cars to replace existing vehicles or for minor

expansions of the fleet

Route: Post Mile From: Post Mile To: Toll Credits:

| | All funding in thousands | s of dollars | | | | | | |
|-----------|---------------------------|--------------|------------|------------|------------|------------|--------------|------------------|
| Phase | Fund Source | Prior Years | FY 2016/17 | FY 2017/18 | FY 2018/19 | FY 2019/20 | Future Years | Total Programmed |
| CON | OTHER LOCAL | | \$ 128 | | | | | \$ 128 |
| CON | PROP | | \$ 373 | | | | | \$ 373 |
| CON | STP | | \$ 115 | | | | | \$ 115 |
| CON | TDA | | \$ 212 | | | | | \$ 212 |
| Total Pro | Total Programmed Funding: | | \$ 827 | | | | | \$ 827 |

TIP ID: SON150013 County: Sonoma System: Transit RTP ID: 21017 CTIPS ID: null

Sponsor: Sonoma County Transit Implementing Agency: Sonoma County Transit

Project Name: Sonoma County Transit: Replace 2006 CNG Buses

Description: Sonoma County Transit: Replace Two 40-foot CNG-fueled buses.

Air Quality Exempt Code: 2.10 - EXEMPT (40 CFR 93.126) - Purchase of new buses and rail cars to replace existing vehicles or for minor

expansions of the fleet

Route: Post Mile From: Post Mile To: Toll Credits:

| | All funding in thousand | s of dollars | | | | | | |
|----------|-----------------------------------|--------------|------------|------------|------------|------------|--------------|------------------|
| Phase | Fund Source | Prior Years | FY 2016/17 | FY 2017/18 | FY 2018/19 | FY 2019/20 | Future Years | Total Programmed |
| CON | 5307 | \$ 467 | | | | | | \$ 467 |
| CON | 5339 | \$ 176 | | | | | | \$ 176 |
| CON | OTHER LOCAL | \$ 369 | \$ 11 | | | | | \$ 380 |
| CON | STP | | \$ 85 | | | | | \$ 85 |
| Total Pr | Total Programmed Funding: \$1,013 | | \$ 96 | | | | | \$ 1,109 |

TIP ID: **SON090002** County: Various System: Transit RTP ID: 240736 CTIPS ID: 20600004354

Sponsor: Sonoma Marin Area Rail Transit (SMART) Implementing Agency: Sonoma Marin Area Rail Transit

Project Name: Sonoma Marin Area Rail Corridor

Description: Between Sonoma and Marin Counties: Implement passenger rail service and non-motorized pathway on NWP rail line.

Project also references RTP ID 22001
Air Quality Exempt Code: NON-EXEMPT

| | All funding in thousands of | dollare | | | | | | |
|----------|-----------------------------|-------------|------------|------------|------------|------------|--------------|------------------|
| Phase | Fund Source | Prior Years | FY 2016/17 | FY 2017/18 | FY 2018/19 | FY 2019/20 | Future Years | Total Programmed |
| ENV | SALESTAX-MEASURE | \$ 350 | | | | | | \$ 350 |
| ENV | TCRP | \$ 12,050 | | | | | | \$ 12,050 |
| PE | 5309 | \$ 4,460 | | | | | | \$ 4,460 |
| PE | 5339 | \$ 428 | | | | | | \$ 428 |
| PSE | AB1171-AB144 | \$ 750 | | | | | | \$ 750 |
| PSE | P116 | \$ 5,000 | | | | | | \$ 5,000 |
| PSE | SALESTAX-MEASURE | \$ 22,556 | | | | | | \$ 22,556 |
| PSE | TCRP | \$ 24,800 | | | | | | \$ 24,800 |
| ROW | SALESTAX-MEASURE | \$ 16,600 | | | | | | \$ 16,600 |
| ROW | TCRP | \$ 150 | | | | | | \$ 150 |
| CON | 5309 | \$ 20,000 | | | | | | \$ 20,000 |
| CON | AB1171-AB144 | \$ 9,400 | | | | | | \$ 9,400 |
| CON | BT | \$ 58,999 | | | | | | \$ 58,999 |
| CON | CMAQ | \$ 6,100 | | | | | | \$ 6,100 |
| CON | EARMARK | \$ 10,850 | | | | | | \$ 10,850 |
| CON | OTHER STATE | \$ 700 | | | | | | \$ 700 |
| CON | P116 | \$ 23,000 | | | | | | \$ 23,000 |
| CON | PROP | \$ 8,322 | | | | | | \$ 8,322 |
| CON | RIP | \$ 4,043 | | | | | | \$ 4,043 |
| CON | SALESTAX-MEASURE | \$ 350,016 | | | | | | \$ 350,016 |
| Total Pr | ogrammed Funding: | \$ 578,573 | | | | | | \$ 578,573 |



Various Transit Agencies

TIP ID: SF-010015 County: San Francisco System: Transit RTP ID: 21342 CTIPS ID: 20600002080

Sponsor: Transbay Joint Powers Authority (TBJPA) Transbay Joint Powers Authority Implementing Agency:

Transbay Term/Caltrain Downtown Ext - Ph.1

Description: San Francisco: Transbay Transit Center; Replacement and expansion of the terminal at the present site.

Air Quality Exempt Code: **NON-EXEMPT**

Route: Post Mile From: Post Mile To: Toll Credits:

| D. | All funding in thousands of | | FY 2016/17 | FY 2017/18 | FY 2018/19 | FY 2019/20 | 5. V | T. 15 |
|-----------|-----------------------------|--------------|------------|------------|------------|------------|--------------|------------------|
| Phase | Fund Source | Prior Years | FY 2016/17 | FY 2017/18 | FY 2018/19 | FY 2019/20 | Future Years | Total Programmed |
| PE | 5309 | \$ 21,252 | | | | | | \$ 21,252 |
| PE | BT | \$ 43,731 | | | | | | \$ 43,731 |
| PE | EARMARK | \$ 8,796 | | | | | | \$ 8,796 |
| PE | OTHER LOCAL | \$ 799 | | | | | | \$ 799 |
| PE | SALESTAX-MEASURE | \$ 28,737 | | | | | | \$ 28,737 |
| PSE | 5309 | \$ 7,885 | | | | | | \$ 7,885 |
| PSE | AB1171-AB144 | \$ 39,200 | | | | | | \$ 39,200 |
| PSE | BT | \$ 20,419 | | | | | | \$ 20,419 |
| PSE | EARMARK | \$ 24,459 | | | | | | \$ 24,459 |
| PSE | FED-DISC | \$ 40,000 | | | | | | \$ 40,000 |
| PSE | OTHER LOCAL | \$ 143,966 | | | | | | \$ 143,966 |
| PSE | RIP | \$ 6,762 | | | | | | \$ 6,762 |
| PSE | SALESTAX-MEASURE | \$ 17,893 | | | | | | \$ 17,893 |
| ROW | BT | \$ 52,745 | | | | | | \$ 52,745 |
| ROW | OTHER LOCAL | \$ 37 | | | | | | \$ 37 |
| ROW | RIP | \$ 3,391 | | | | | | \$ 3,391 |
| ROW | SALESTAX-MEASURE | \$ 27,865 | | | | | | \$ 27,865 |
| CON | AB1171-AB144 | \$ 110,800 | | | | | | \$ 110,800 |
| CON | BT | \$ 80,522 | | | | | | \$ 80,522 |
| CON | CMAQ | \$ 6,000 | | | | | | \$ 6,000 |
| CON | EARMARK | \$ 2,650 | | | | | | \$ 2,650 |
| CON | FED-DISC | \$ 360,000 | | | | | | \$ 360,000 |
| CON | OTHER LOCAL | \$ 615,642 | \$ 360,000 | | | | | \$ 975,642 |
| CON | SALESTAX-MEASURE | \$ 64,850 | | | | | | \$ 64,850 |
| CON | TIFIA | \$ 171,000 | | | | | | \$ 171,000 |
| Total Pro | ogrammed Funding: | \$ 1,899,400 | \$ 360,000 | | | | | \$ 2,259,400 |

TIP ID: SF-050002 RTP ID: 230290 CTIPS ID: 20600002941 County: San Francisco System: Transit Sponsor: Transbay Joint Powers Authority (TBJPA) Implementing Agency: Transbay Joint Powers Authority

Proiect Name: Transbay Terminal/Caltrain Downtown Ext: Ph. 2

Description: San Francisco: Transbay Terminal; Extend Caltrain commuter rail service from Fourth/Townsend to Transbay Transit Center.

Air Quality Exempt Code: NON-EXEMPT

Route: Post Mile From: Post Mile To: Toll Credits: All funding in thousands of dollars FY 2016/17 FY 2017/18 Total Programmed Phase Fund Source Prior Years FY 2018/19 FY 2019/20 Future Years 5339 \$1,240 \$1,240 PE \$ 6,983 ВТ \$ 6.983 SALESTAX-MEASURE PE \$ 23,109 \$ 23,109 SALESTAX-MEASURE ROW \$ 45,083 \$ 45,083 OTHER LOCAL \$ 185,396 CON \$ 185,396 \$ 1,286,600 RTP-LRP \$ 377,000 CON \$1,663,600 \$ 1,286,600 \$ 1,925,411

SF-070029 TIP ID: County: San Francisco System: Transit RTP ID: 21342 CTIPS ID: 20600004037

\$ 377,000

Implementing Agency: Sponsor: Transbay Joint Powers Authority (TBJPA) Transbay Joint Powers Authority

Project Name: Transbay Transit Center - TIFIA Loan Debt Service

\$ 76,415

Description: San Francisco, Transbay Transit Center: TIFIA Loan debt service for Phase 1 & 2. Update annual debt service amounts

based on TIFIA loan agreement.

Air Quality Exempt Code: 4.01 - EXEMPT (40 CFR 93.126) - Planning and technical studies

Route: Post Mile From: Post Mile To: Toll Credits:

\$ 185,396

| | All funding in thousands | of dollars | | | | | | |
|---------------------------|--------------------------|-------------|------------|------------|------------|------------|--------------|------------------|
| Phase | Fund Source | Prior Years | FY 2016/17 | FY 2017/18 | FY 2018/19 | FY 2019/20 | Future Years | Total Programmed |
| CON | TIFIA-DS | | | \$ 4,088 | \$ 8,177 | \$ 8,177 | \$ 1,054,619 | \$ 1,075,061 |
| Total Programmed Funding: | | | | \$ 4,088 | \$ 8,177 | \$ 8,177 | \$ 1,054,619 | \$ 1,075,061 |



Total Programmed Funding:

S4 -64 Draft 2017 TIP June 17,2016

Various Transit Agencies

TIP ID: ALA150046 County: Alameda System: Transit RTP ID: 21017 CTIPS ID: null

Sponsor: Union City Transit Implementing Agency: Union City Transit

Project Name: Union City Transit Rehab Two (2) Transit Buses

Description: Union City Transit: Rehabilitate two (2) compressed natural gas (CNG) buses from 2008 that are now at their mid-life service

expectancy. The vehicles have the potential to serve the transit agency longer with some rehabilitation to the vehicles.

Air Quality Exempt Code: 2.03 - EXEMPT (40 CFR 93.126) - Rehabilitation of transit vehicles

Route: Post Mile From: Post Mile To: Toll Credits:

| | All funding in thousands of dol | llars | | | | | | |
|---------------------------|---------------------------------|-------------|------------|------------|------------|------------|--------------|------------------|
| Phase | Fund Source | Prior Years | FY 2016/17 | FY 2017/18 | FY 2018/19 | FY 2019/20 | Future Years | Total Programmed |
| CON | 5307 | | \$ 410 | | | | | \$ 410 |
| CON | TDA | | \$ 102 | | | | | \$ 102 |
| Total Programmed Funding: | | \$ 512 | | | | | \$ 512 | |

TIP ID: ALA170003 County: Alameda System: Transit RTP ID: 240751 CTIPS ID: null

Sponsor: Union City Transit Implementing Agency: Union City Transit

Project Name: Union City Transit: Single Point Login Terminals

Description: Union City Transit: Systemwide Revenue Transit Vehicles: Implement Single Point Login Terminals, Including Equipment and

Programming for Clipper Card.

Air Quality Exempt Code: 2.05 - EXEMPT (40 CFR 93.126) - Purchase of operating equipment for vehicles (e.g., radios, fareboxes, lifts,

etc.)

Route: Post Mile From: Post Mile To: Toll Credits:

| | All funding in thousands of dollars | | | | | | | |
|---------------------------|-------------------------------------|-------------|------------|------------|------------|------------|--------------|------------------|
| Phase | Fund Source | Prior Years | FY 2016/17 | FY 2017/18 | FY 2018/19 | FY 2019/20 | Future Years | Total Programmed |
| CON | OTHER LOCAL | | \$3 | | | | | \$3 |
| CON | STP | | \$ 21 | | | | | \$ 21 |
| Total Programmed Funding: | | | \$ 23 | | | | | \$ 23 |

TIP ID: **SOL010007** County: Solano System: Transit RTP ID: 21017 CTIPS ID: 20600002030

Sponsor: Vacaville Implementing Agency: Vacaville

Project Name: Vacaville Transit: Operating Assistance
Description: Vacaville Transit: Operating Assistance

Air Quality Exempt Code: 2.01 - EXEMPT (40 CFR 93.126) - Operating assistance to transit agencies

Route: 80 Post Mile From: Post Mile To: Toll Credits:

| | All funding in thousand | s of dollars | | | | | | |
|----------|-------------------------|--------------|------------|------------|------------|------------|--------------|------------------|
| Phase | Fund Source | Prior Years | FY 2016/17 | FY 2017/18 | FY 2018/19 | FY 2019/20 | Future Years | Total Programmed |
| CON | 5307 | \$ 10,156 | | | | | | \$ 10,156 |
| CON | OTHER LOCAL | \$ 7,464 | | | | | | \$ 7,464 |
| CON | TDA | \$ 1,849 | | | | | | \$ 1,849 |
| Total Pr | ogrammed Funding: | \$ 19,469 | | | | | | \$ 19,469 |

TIP ID: **SOL110009** County: Solano System: Transit RTP ID: 230635 CTIPS ID: 20600004831

Sponsor: Vacaville Implementing Agency: Vacaville

Project Name: Vacaville Intermodal Station - Phase 2

Description: In Vacaville: Construction of a 137 stall surface parking lot.

Air Quality Exempt Code: NON-EXEMPT

Route: 80 Post Mile From: Post Mile To: Toll Credits:

| | All funding in thousand | ls of dollars | | | | | | |
|----------|-----------------------------------|---------------|------------|------------|------------|------------|--------------|------------------|
| Phase | Fund Source | Prior Years | FY 2016/17 | FY 2017/18 | FY 2018/19 | FY 2019/20 | Future Years | Total Programmed |
| PE | 5309 | \$ 975 | | | | | | \$ 975 |
| PE | CMAQ | \$ 975 | | | | | | \$ 975 |
| PE | OTHER LOCAL | \$ 127 | | | | | | \$ 127 |
| CON | RTP-LRP | | | | | | \$ 9,133 | \$ 9,133 |
| Total Pr | Total Programmed Funding: \$2,077 | | | | | | \$ 9,133 | \$ 11,210 |

TIP ID: **SOL130017** County: Solano System: Transit RTP ID: 240601 CTIPS ID: 20600005767

Sponsor: Vacaville Implementing Agency: Vacaville

Project Name: Transit Marketing and Public Outreach

Description: Vacaville: Citywide: Marketing and public outreach of City Coach transit benefits

Air Quality Exempt Code: 4.02 - EXEMPT (40 CFR 93.126) - Grants for training and research programs

Route: 80 Post Mile From: Post Mile To: Toll Credits:

| Phase | All funding in thousands of dolla | ars Prior Years | FY 2016/17 | FY 2017/18 | FY 2018/19 | FY 2019/20 | Future Years | Total Programmed |
|---------------------------|-----------------------------------|--------------------|------------|-------------|-------------|-------------|--------------|------------------|
| | | FIIUI TEAIS | | 1 1 2017/10 | 1 1 2010/13 | 1 1 2013/20 | Future rears | |
| CON | CMAQ | | \$ 171 | | | | | \$ 171 |
| CON | TDA | | \$ 44 | | | | | \$ 44 |
| Total Programmed Funding: | | \$ 215 | | | | | \$ 215 | |



Draft 2017 TIP S4 -65 June 17,2016

Various Transit Agencies

TIP ID: ALA110001 County: Alameda System: Transit RTP ID: 240014 CTIPS ID: 20600004769

Sponsor: Water Emergency Transportation Authority (WETA) Implementing Agency: Water Emergency Transportation

Project Name: Central Bay Operations and Maintenance Facility

Description: WETA: Construct a central bay operations and maintenance facility.

Air Quality Exempt Code: NON-EXEMPT

Route: Post Mile From: Post Mile To: Toll Credits:

| | All funding in thousands | of dollars | | | | | | |
|----------|------------------------------------|-------------|------------|------------|------------|------------|--------------|------------------|
| Phase | Fund Source | Prior Years | FY 2016/17 | FY 2017/18 | FY 2018/19 | FY 2019/20 | Future Years | Total Programmed |
| PE | PROP | \$ 1,156 | | | | | | \$ 1,156 |
| CON | 5309 | \$ 7,500 | | | | | | \$ 7,500 |
| CON | OTHER FEDERAL | | \$ 3,000 | | | | | \$ 3,000 |
| CON | PROP | \$ 42,240 | \$ 16,000 | | | | | \$ 58,240 |
| Total Pr | Total Programmed Funding: \$50,896 | | \$ 19,000 | | | | | \$ 69,896 |

TIP ID: **CC-070062** County: Contra Costa System: Transit RTP ID: 22122 CTIPS ID: 20600003793

Sponsor: Water Emergency Transportation Authority (WETA) Implementing Agency: Water Emergency Transportation

Project Name: Richmond Ferry Service

Description: WETA: Implement new ferry transit service between Richmond and San Francisco.

Air Quality Exempt Code: NON-EXEMPT

Route: Post Mile From: Post Mile To: Toll Credits:

| | All funding in thousar | nds of dollars | | | | | | |
|----------|-------------------------------------|----------------|------------|------------|------------|------------|--------------|------------------|
| Phase | Fund Source | Prior Years | FY 2016/17 | FY 2017/18 | FY 2018/19 | FY 2019/20 | Future Years | Total Programmed |
| PE | 5309 | \$ 2,500 | | | | | | \$ 2,500 |
| PE | PROP | \$ 1,871 | | | | | | \$ 1,871 |
| CON | BT | \$ 12,000 | | | | | | \$ 12,000 |
| CON | PROP | \$ 44,000 | \$ 1,000 | | | | | \$ 45,000 |
| Total Pr | Total Programmed Funding: \$ 60,371 | | \$ 1,000 | | | | | \$ 61,371 |

TIP ID: **MTC050027** County: Regional System: Transit RTP ID: 22511 CTIPS ID: 20600003417

Sponsor: Water Emergency Transportation Authority (WETA) Implementing Agency: Water Emergency Transportation

Project Name: Ferry Service - Berkeley/Albany

Description: WETA: Berkeley/Albany: Provide ferry service from Berkeley/Albany to San Francisco.

Air Quality Exempt Code: NON-EXEMPT

Route: Post Mile From: Post Mile To: Toll Credits:

| | All funding in thousan | ds of dollars | | | | | | |
|----------|-----------------------------------|---------------|------------|------------|------------|------------|--------------|------------------|
| Phase | Fund Source | Prior Years | FY 2016/17 | FY 2017/18 | FY 2018/19 | FY 2019/20 | Future Years | Total Programmed |
| ENV | BT | \$ 2,615 | | | | | | \$ 2,615 |
| CON | 1064 | | | | \$ 5,032 | | | \$ 5,032 |
| CON | PROP | \$ 2,684 | | | | | | \$ 2,684 |
| Total Pr | Total Programmed Funding: \$5,299 | | | | \$ 5,032 | | | \$ 10,331 |

TIP ID: MTC050029 County: Regional System: Transit RTP ID: 230581 CTIPS ID: 20600003419

Sponsor: Water Emergency Transportation Authority (WETA) Implementing Agency: Water Emergency Transportation

Project Name: SF Ferry Terminal/Berthing Facilities

Description: WETA: San Francisco: At the Ferry Terminal; Construct additional ferry docking/berthing facilities in the South Basin to

improve ferry access and support WETA berthing/maintenance operational needs. Project is phased.

Air Quality Exempt Code: NON-EXEMPT

Route: Post Mile From: Post Mile To: Toll Credits:

| | All funding in thousands of | dollars | | | | | | |
|----------|-----------------------------------|-------------|------------|------------|------------|------------|--------------|------------------|
| Phase | Fund Source | Prior Years | FY 2016/17 | FY 2017/18 | FY 2018/19 | FY 2019/20 | Future Years | Total Programmed |
| PE | 5309 | \$ 2,500 | | | | | | \$ 2,500 |
| CON | BT | \$ 21,968 | | | | | | \$ 21,968 |
| CON | OTHER FEDERAL | | \$ 4,908 | | | | | \$ 4,908 |
| CON | PROP | \$ 49,500 | | | | | | \$ 49,500 |
| CON | SALESTAX-MEASURE | \$ 1,100 | | | | | | \$ 1,100 |
| Total Pr | otal Programmed Funding: \$75,068 | | \$ 4,908 | | | | | \$ 79,976 |



Draft 2017 TIP S4 -66 June 17,2016

Various Transit Agencies

TIP ID: **REG070003** County: Regional System: Transit RTP ID: 22509 CTIPS ID: 20600003836

Sponsor: Water Emergency Transportation Authority (WETA) Implementing Agency: Water Emergency Transportation

Project Name: Treasure Island Ferry Service

Description: Treasurer Island: Implement new ferry transit service between Treasure Island and San Francisco/East Bay locations.

Air Quality Exempt Code: NON-EXEMPT

Route:

Route: Post Mile From: Post Mile To: Toll Credits:

| | All funding in thousar | nds of dollars | | | | | | |
|-----------------------------------|------------------------|----------------|------------|------------|------------|------------|--------------|------------------|
| Phase | Fund Source | Prior Years | FY 2016/17 | FY 2017/18 | FY 2018/19 | FY 2019/20 | Future Years | Total Programmed |
| CON | OTHER LOCAL | \$ 1,000 | | | | | | \$ 1,000 |
| Total Programmed Funding: \$1,000 | | | | | | | \$ 1,000 | |

TIP ID: REG090054 County: Regional System: Transit RTP ID: 21017 CTIPS ID: 20600004487

Sponsor: Water Emergency Transportation Authority (WETA) Implementing Agency: Water Emergency Transportation

Project Name: WETA: Ferry Channel & Berth Dredging

Post Mile From:

Description: WETA: Various service areas: Dredge ferry channel, ferry basin and berth

Air Quality Exempt Code: 2.09 - EXEMPT (40 CFR 93.126) - Rehabilitation or reconstruction of track structures, track, and trackbed in

existing rights-of-way

All funding in thousands of dollars Phase Prior Years FY 2016/17 FY 2017/18 FY 2018/19 FY 2019/20 Future Years Total Programmed Fund Source CON 5307 \$1,036 \$ 1.036 CON 5337 \$ 1,600 \$ 1.600 CON OTHER LOCAL \$ 659 \$ 659 \$ 3.295 Total Programmed Funding: \$ 3,295

Toll Credits:

TIP ID: REG090055 County: Regional System: Transit RTP ID: 21017 CTIPS ID: 20600004484

Sponsor: Water Emergency Transportation Authority (WETA) Implementing Agency: Water Emergency Transportation

Project Name: WETA: Ferry Propulsion System Replacement

Description: WETA: Ongoing: A mid-life overhaul is scheduled when a ferry reaches approximately 12.5 years of service life. Equipment

service hours and specific vessel needs may affect the timing of the projects.

Air Quality Exempt Code: 2.03 - EXEMPT (40 CFR 93.126) - Rehabilitation of transit vehicles

Post Mile To:

Route: Post Mile From: Post Mile To: Toll Credits:

All funding in thousands of dollars FY 2016/17 FY 2017/18 FY 2018/19 FY 2019/20 Total Programmed Prior Years Future Years Phase Fund Source CON 5307 \$ 19,484 \$ 19,484 CON 5337 \$ 2,288 \$ 2.880 \$5.168 CON ВТ \$ 572 \$ 720 \$1,292 CON OTHER LOCAL \$ 4.873 \$ 4.873 \$ 27,217 \$ 3,600 \$ 30.817 Total Programmed Funding:

TIP ID: REG090057 County: Regional System: Transit RTP ID: 21017 CTIPS ID: 20600004486

Sponsor: Water Emergency Transportation Authority (WETA) Implementing Agency: Water Emergency Transportation

Project Name: WETA: Ferry Major Component Rehab/Replacement

Description: WETA: Ferry vessels are required to undergo periodic haul-out and rehabilitation work to remain in working order over their

25-year life.

Air Quality Exempt Code: 2.03 - EXEMPT (40 CFR 93.126) - Rehabilitation of transit vehicles

| | All funding in thousands of o | dollars | | | | | | |
|-----------|-------------------------------|-------------|------------|------------|------------|------------|--------------|------------------|
| Phase | Fund Source | Prior Years | FY 2016/17 | FY 2017/18 | FY 2018/19 | FY 2019/20 | Future Years | Total Programmed |
| CON | 5307 | \$ 3,539 | \$ 5 | | | | | \$ 3,544 |
| CON | 5309 | \$ 1,655 | | | | | | \$ 1,655 |
| CON | 5337 | \$ 3,496 | \$ 5,400 | \$ 2,512 | | | | \$ 11,408 |
| CON | BT | \$ 1,371 | \$ 1,150 | \$ 628 | | | | \$ 3,149 |
| CON | OTHER LOCAL | \$ 678 | | | | | | \$ 678 |
| CON | SALESTAX-MEASURE | \$ 144 | \$ 201 | | | | | \$ 345 |
| Total Pro | ogrammed Funding: | \$ 10,884 | \$ 6,756 | \$ 3,140 | | | | \$ 20,780 |



Various Transit Agencies

CTIPS ID: 20600004772 TIP ID: REG090067 County: Regional System: Transit RTP ID: 21017

Sponsor: Water Emergency Transportation Authority (WETA) Implementing Agency: Water Emergency Transportation

WETA: Fixed Guideway Connectors

Description: WETA: Various locations: This project will replace/rehab fixed guideway connectors such as floats, floating barges, ramps and

gangways throughout the system.

2.08 - EXEMPT (40 CFR 93.126) - Reconstruction or renovation of transit buildings and structures (e.g., rail or Air Quality Exempt Code:

bus buildings, storage and maintenance facilities, stations, terminals, and ancillary structures) Route: Post Mile From: Post Mile To:

| | All funding in thousands of | dollars | | | | | | |
|-----------|-----------------------------|-------------|------------|------------|------------|------------|--------------|------------------|
| Phase | Fund Source | Prior Years | FY 2016/17 | FY 2017/18 | FY 2018/19 | FY 2019/20 | Future Years | Total Programmed |
| CON | 5307 | \$ 3,077 | \$5 | | | | | \$ 3,083 |
| CON | 5309 | \$ 2,166 | | | | | | \$ 2,166 |
| CON | 5337 | \$ 371 | \$ 80 | | | | | \$ 451 |
| CON | BT | \$ 400 | | | | | | \$ 400 |
| CON | OTHER LOCAL | \$ 1,005 | | | | | | \$ 1,005 |
| CON | SALESTAX-MEASURE | | \$ 21 | | | | | \$ 21 |
| Total Pro | ogrammed Funding: | \$ 7,019 | \$ 106 | | | | | \$ 7,126 |

TIP ID: REG110020 County: Regional System: Transit RTP ID: 21017 CTIPS ID: 20600005209

Sponsor: Water Emergency Transportation Authority (WETA) Water Emergency Transportation Implementing Agency:

Project Name: WETA: Facilities Rehabilitation

Description: WETA: Various Locations: Rehabilitate ferry facilities in order to maintain existing transit services.

Air Quality Exempt Code: 2.08 - EXEMPT (40 CFR 93.126) - Reconstruction or renovation of transit buildings and structures (e.g., rail or

bus buildings, storage and maintenance facilities, stations, terminals, and ancillary structures)

Route: Post Mile From: Post Mile To:

| | All funding in thousand | ds of dollars | | | | | | |
|---------------------------------|-------------------------|---------------|------------|------------|------------|------------|--------------|------------------|
| Phase | Fund Source | Prior Years | FY 2016/17 | FY 2017/18 | FY 2018/19 | FY 2019/20 | Future Years | Total Programmed |
| CON | 5307 | \$ 264 | | | | | | \$ 264 |
| CON | OTHER LOCAL | \$ 66 | | | | | | \$ 66 |
| Total Programmed Funding: \$331 | | | | | | | \$ 331 | |

TIP ID: SF-110053 County: San Francisco System: Transit RTP ID: 21017 CTIPS ID: 20600005487

Sponsor: Water Emergency Transportation Authority (WETA) Implementing Agency: Water Emergency Transportation

Project Name: WETA: Replace Ferry Vessels

Description: WETA: Fund the replacement of all existing ferry vessels for WETA when the vessels reach the end of their useful life of 25

Air Quality Exempt Code: 2.10 - EXEMPT (40 CFR 93.126) - Purchase of new buses and rail cars to replace existing vehicles or for minor

expansions of the fleet

Post Mile From: Toll Credits: Route: Post Mile To:

| | All funding in thousand | ds of dollars | | | | | |
|----------|-------------------------------------|---------------|------------|------------|------------|------------|-------------------------------|
| Phase | Fund Source | Prior Years | FY 2016/17 | FY 2017/18 | FY 2018/19 | FY 2019/20 | Future Years Total Programmed |
| CON | 5307 | \$ 15,549 | | | | | \$ 15,549 |
| CON | 5337 | \$ 5,392 | \$ 11,450 | | | | \$ 16,842 |
| CON | OTHER LOCAL | \$ 5,235 | | | | | \$ 5,235 |
| CON | PROP | | \$ 2,862 | | | | \$ 2,862 |
| Total Pr | Total Programmed Funding: \$ 26,177 | | \$ 14,312 | | | | \$ 40,489 |

TIP ID: SM-110002 RTP ID: 22120 CTIPS ID: 20600004622 County: San Mateo System: Transit

Sponsor: Water Emergency Transportation Authority (WETA) Implementing Agency: Water Emergency Transportation

Proiect Name: WETA: Redwood City Ferry Service

WETA: Redwood City; Implement ferry transit service between Redwood City and San Francisco Description:

Air Quality Exempt Code: **NON-EXEMPT**

Route: Post Mile From: Post Mile To: Toll Credits:

| | All funding in thousands of dollars | | | | | | | |
|-------------------------------------|-------------------------------------|-------------|------------|------------|------------|------------|--------------|------------------|
| Phase | Fund Source | Prior Years | FY 2016/17 | FY 2017/18 | FY 2018/19 | FY 2019/20 | Future Years | Total Programmed |
| CON | SALESTAX-MEASURE | \$ 15,000 | | | | | | \$ 15,000 |
| Total Programmed Funding: \$ 15,000 | | | | | | | \$ 15,000 | |



S4 -68 Draft 2017 TIP June 17,2016

Various Transit Agencies

TIP ID: **CC-030025** County: Contra Costa System: Transit RTP ID: 21017 CTIPS ID: 20600002703

Sponsor: Western Contra Costa Transit Authority (WestCAT) Implementing Agency: Western Contra Costa Transit Authority

Project Name: WCCTA: Preventive Maintenance Program

Description: WestCat: Operating assistance to aid agency with preventive maintenance activities of its fleet.

Air Quality Exempt Code: 2.01 - EXEMPT (40 CFR 93.126) - Operating assistance to transit agencies

Route: Post Mile From: Post Mile To: Toll Credits:

| | All funding in thousan | ds of dollars | | | | | | |
|------------------------------------|------------------------|---------------|------------|------------|------------|------------|--------------|------------------|
| Phase | Fund Source | Prior Years | FY 2016/17 | FY 2017/18 | FY 2018/19 | FY 2019/20 | Future Years | Total Programmed |
| CON | 5307 | \$ 1,868 | | | | | | \$ 1,868 |
| CON | OTHER LOCAL | \$ 641 | | | | | | \$ 641 |
| Total Programmed Funding: \$ 2,509 | | | | | | | \$ 2,509 | |

TIP ID: **CC-150001** County: Contra Costa System: Transit RTP ID: 21017 CTIPS ID: 20600005886

Sponsor: Western Contra Costa Transit Authority (WestCAT) Implementing Agency: Western Contra Costa Transit Authority

Project Name: WestCAT: Replacement of (10) Paratransit Cut-Aways

Description: WestCat: Paratransit vans: Replace (10) 2008 29ft cutaway style Paratransit Vans with (10) similar style vans

Air Quality Exempt Code: 2.10 - EXEMPT (40 CFR 93.126) - Purchase of new buses and rail cars to replace existing vehicles or for minor

expansions of the fleet

Route: Post Mile From: Post Mile To: Toll Credits:

| | All funding in thousand | s of dollars | | | | | | |
|-----------------------------------|-------------------------|--------------|------------|------------|------------|------------|--------------|------------------|
| Phase | Fund Source | Prior Years | FY 2016/17 | FY 2017/18 | FY 2018/19 | FY 2019/20 | Future Years | Total Programmed |
| CON | 5307 | \$ 984 | | | | | | \$ 984 |
| CON | OTHER LOCAL | \$ 246 | | | | | | \$ 246 |
| Total Programmed Funding: \$1,230 | | | | | | | \$ 1,230 | |

TIP ID: CC-150002 County: Contra Costa System: Transit RTP ID: 21017 CTIPS ID: 20600005887

Sponsor: Western Contra Costa Transit Authority (WestCAT) Implementing Agency: Western Contra Costa Transit Authority

Project Name: WestCAT: Purchase of (10) Radio systems

Description: WestCat: Radio systems: Purchase of (10) Radio systems for (10) Cut Away Van's

Air Quality Exempt Code: 2.05 - EXEMPT (40 CFR 93.126) - Purchase of operating equipment for vehicles (e.g., radios, fareboxes, lifts,

etc.)

Route: Post Mile From: Post Mile To: Toll Credits:

| Di | All funding in thousand | | FY 2016/17 | FY 2017/18 | FY 2018/19 | FY 2019/20 | 5 . V | T. (15) |
|--------------------------------|-------------------------|-------------|------------|------------|------------|------------|--------------|------------------|
| Phase | Fund Source | Prior Years | F1 2010/17 | F1 2017/10 | F1 2016/19 | F1 2019/20 | Future Years | Total Programmed |
| CON | 5307 | \$8 | | | | | | \$8 |
| CON | OTHER LOCAL | \$ 2 | | | | | | \$ 2 |
| Total Programmed Funding: \$10 | | | | | | | \$ 10 | |

TIP ID: **CC-150003** County: Contra Costa System: Transit RTP ID: 21017 CTIPS ID: 20600005888

Sponsor: Western Contra Costa Transit Authority (WestCAT) Implementing Agency: Western Contra Costa Transit Authority

Project Name: WestCAT: Purchase of (2) Electronic Fareboxes

Description: WestCat: Fareboxes: Purchase of (2) Fast Fare Electronic Fareboxes

Air Quality Exempt Code: 2.05 - EXEMPT (40 CFR 93.126) - Purchase of operating equipment for vehicles (e.g., radios, fareboxes, lifts,

etc.)

Route: Post Mile From: Post Mile To: Toll Credits:

| | All funding in thousands | s of dollars | | | | | | |
|---------------------------------|--------------------------|--------------|------------|------------|------------|------------|--------------|------------------|
| Phase | Fund Source | Prior Years | FY 2016/17 | FY 2017/18 | FY 2018/19 | FY 2019/20 | Future Years | Total Programmed |
| CON | 5307 | \$ 28 | | | | | | \$ 28 |
| CON | OTHER LOCAL | \$ 7 | | | | | | \$ 7 |
| Total Programmed Funding: \$ 36 | | | | _ | _ | | \$ 36 | |

TIP ID: **CC-150004** County: Contra Costa System: Transit RTP ID: 21017 CTIPS ID: 20600005903

Sponsor: Western Contra Costa Transit Authority (WestCAT) Implementing Agency: Western Contra Costa Transit Authority

Project Name: WestCAT: Replace (1) 2003 40ft Revenue Vehicle

Description: WestCAT: Replace (1) 2003 40 foot revenue vehicle with similar (1) 40 foot revenue vehicle

Air Quality Exempt Code: 2.10 - EXEMPT (40 CFR 93.126) - Purchase of new buses and rail cars to replace existing vehicles or for minor

expansions of the fleet

Route: Post Mile From: Post Mile To: Toll Credits:

| Phase | All funding in thousands Fund Source | of dollars Prior Years | FY 2016/17 | FY 2017/18 | FY 2018/19 | FY 2019/20 | Future Years | Total Programmed |
|---------------------------------|---|---------------------------|------------|------------|------------|------------|--------------|------------------|
| CON | 5307 | \$ 427 | | | | | | \$ 427 |
| CON | OTHER LOCAL | \$ 107 | | | | | | \$ 107 |
| Total Programmed Funding: \$534 | | | | | | | \$ 534 | |



Draft 2017 TIP S4 -69 June 17,2016

Various Transit Agencies

TIP ID: **CC-150005** County: Contra Costa System: Transit RTP ID: 21017 CTIPS ID: 20600005904

Sponsor: Western Contra Costa Transit Authority (WestCAT) Implementing Agency: Western Contra Costa Transit Authority

Project Name: WestCAT: Replace (1) 40ft Rev. Vehicle with 45ft

Description: WestCat: Replace (1) 2003 40 foot Revenue Vehicle with (1) 45 foot vehicle

Air Quality Exempt Code: 2.10 - EXEMPT (40 CFR 93.126) - Purchase of new buses and rail cars to replace existing vehicles or for minor

expansions of the fleet

Route: Post Mile From: Post Mile To: Toll Credits:

| | All funding in thousar | nds of dollars | | | | | | |
|----------------------------------|------------------------|----------------|------------|------------|------------|------------|--------------|------------------|
| Phase | Fund Source | Prior Years | FY 2016/17 | FY 2017/18 | FY 2018/19 | FY 2019/20 | Future Years | Total Programmed |
| CON | 5307 | \$ 498 | | | | | | \$ 498 |
| CON | OTHER LOCAL | \$ 124 | | | | | | \$ 124 |
| Total Programmed Funding: \$ 622 | | | | | | | \$ 622 | |

TIP ID: CC-150014 County: Contra Costa System: Transit RTP ID: 21017 CTIPS ID: null

Sponsor: Western Contra Costa Transit Authority (WestCAT) Implementing Agency: Western Contra Costa Transit Authority

Project Name: WestCAT: Replace (1) 1998 40 ft Vehicle

Description: WCCTA: Replace (1) 1998 Revenue Vehicle with (1) 40 ft Revenue Vehicle

Air Quality Exempt Code: 2.10 - EXEMPT (40 CFR 93.126) - Purchase of new buses and rail cars to replace existing vehicles or for minor

expansions of the fleet

Route: 80 Post Mile From: Post Mile To: Toll Credits:

| | All funding in thousand | ds of dollars | | | | | | |
|-----------|---------------------------------|---------------|------------|------------|------------|------------|--------------|------------------|
| Phase | Fund Source | Prior Years | FY 2016/17 | FY 2017/18 | FY 2018/19 | FY 2019/20 | Future Years | Total Programmed |
| CON | 5307 | \$ 435 | | | | | | \$ 435 |
| CON | OTHER LOCAL | \$ 95 | | | | | | \$ 95 |
| Total Pro | Total Programmed Funding: \$530 | | | | | | | \$ 530 |

TIP ID: CC-150015 County: Contra Costa System: Transit RTP ID: 21017 CTIPS ID: null

Sponsor: Western Contra Costa Transit Authority (WestCAT) Implementing Agency: Western Contra Costa Transit Authority

Project Name: WestCAT: Purchase (1) Fast Fare Electronic Farebox

Description: WestCAT: Purchase and Install (1) FastFare Electronic Farebox for (1) 40 ft Revenue Vehicle

Air Quality Exempt Code: 2.05 - EXEMPT (40 CFR 93.126) - Purchase of operating equipment for vehicles (e.g., radios, fareboxes, lifts,

etc.)

Route: 80 Post Mile From: Post Mile To: Toll Credits:

All funding in thousands of dollars Prior Years FY 2016/17 FY 2017/18 FY 2018/19 FY 2019/20 Phase Fund Source Future Years Total Programmed CON 5307 \$ 14 \$ 14 OTHER LOCAL CON \$4 \$4 \$ 18 Total Programmed Funding: \$ 18

TIP ID: CC-150021 County: Contra Costa System: Transit RTP ID: 21017 CTIPS ID: null

Sponsor: Western Contra Costa Transit Authority (WestCAT) Implementing Agency: Western Contra Costa Transit Authority

Project Name: WestCAT - AVL System with APC Element.

Description: Western Contra Costa Transit Authority (WestCAT): Systemwide: Purchase and install a new AVL system including automatic

passenger counting (APC)

Air Quality Exempt Code: 2.05 - EXEMPT (40 CFR 93.126) - Purchase of operating equipment for vehicles (e.g., radios, fareboxes, lifts,

etc.)

Route: Post Mile From: Post Mile To: Toll Credits:

| Phase | All funding in thousands of dolla Fund Source | rs Prior Years | FY 2016/17 | FY 2017/18 | FY 2018/19 | FY 2019/20 | Future Years | Total Programmed |
|-----------|---|-------------------|------------|------------|------------|------------|--------------|------------------|
| CON | OTHER LOCAL | | \$ 50 | | | | | \$ 50 |
| CON | STP | | \$ 345 | | | | | \$ 345 |
| Total Pro | Total Programmed Funding: | | \$ 395 | | | | | \$ 395 |

TIP ID: **CC-990045** County: Contra Costa System: Transit RTP ID: 21017 CTIPS ID: 20600000908

Sponsor: Western Contra Costa Transit Authority (WestCAT) Implementing Agency: Western Contra Costa Transit Authority

Project Name: WestCat: ADA Paratransit Operating Subsidy
Description: WestCat: ADA Paratransit Operating Subsidy

Air Quality Exempt Code: 2.01 - EXEMPT (40 CFR 93.126) - Operating assistance to transit agencies

Route: Post Mile From: Post Mile To: Toll Credits:

| | All funding in thousand | ds of dollars | | | | | | |
|------------------------------------|-------------------------|---------------|------------|------------|------------|------------|--------------|------------------|
| Phase | Fund Source | Prior Years | FY 2016/17 | FY 2017/18 | FY 2018/19 | FY 2019/20 | Future Years | Total Programmed |
| CON | 5307 | \$ 1,645 | | | | | | \$ 1,645 |
| CON | OTHER LOCAL | \$ 796 | | | | | | \$ 796 |
| Total Programmed Funding: \$ 2,442 | | | | | | | \$ 2,442 | |

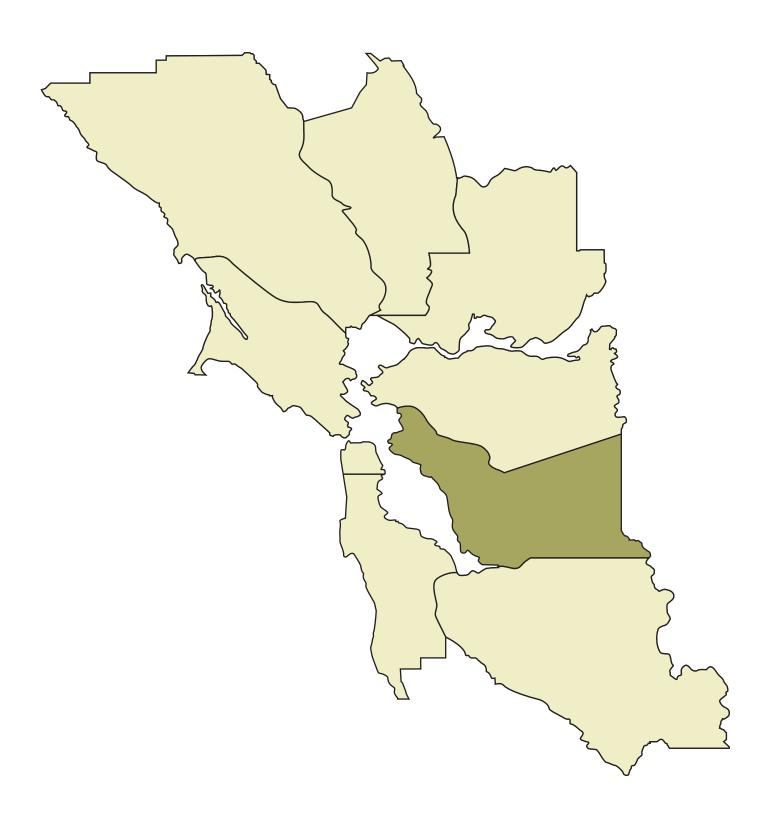
End of section



Draft 2017 TIP S4 -70 June 17,2016

Roadway Project Listings

Alameda County



Alameda County

State Highway Projects

TIP ID: ALA050079 County: Alameda System: State Highway RTP ID: 21144 CTIPS ID: 20600003665

Sponsor: Berkeley Implementing Agency: Alameda County Transportation

Project Name: I-80 Gilman Interchange Reconfiguration

Description: Berkeley: On Gilman Avenue at I-80; Reconfigure interchange providing dual roundabout at the entrance & exits from I-80 as

well as the Eastshore Highway and West Frontage Road.

Air Quality Exempt Code: 5.04 - EXEMPT (40 CFR 93.127) - Changes in vertical and horizontal alignment

Route: 80 Post Mile From: 6.62 Post Mile To: 6.62 Toll Credits:

| | All funding in thousands of o | dollars | | | | | | |
|----------|-------------------------------|-------------|------------|------------|------------|------------|--------------|------------------|
| Phase | Fund Source | Prior Years | FY 2016/17 | FY 2017/18 | FY 2018/19 | FY 2019/20 | Future Years | Total Programmed |
| ENV | OTHER LOCAL | \$ 740 | | | | | | \$ 740 |
| PE | EARMARK | \$ 1,080 | | | | | | \$ 1,080 |
| PE | OTHER LOCAL | \$ 300 | | | | | | \$ 300 |
| PE | OTHER STATE | \$ 12 | | | | | | \$ 12 |
| PE | SALESTAX-MEASURE | \$ 2,165 | | | | | | \$ 2,165 |
| PSE | SALESTAX-MEASURE | | | \$ 3,671 | | | | \$ 3,671 |
| ROW | SALESTAX-MEASURE | | | \$ 1,475 | | | | \$ 1,475 |
| CON | RTP-LRP | | | | | | \$ 8,418 | \$ 8,418 |
| CON | SALESTAX-MEASURE | | | | | | \$ 8,271 | \$ 8,271 |
| Total Pr | ogrammed Funding: | \$ 4,297 | | \$ 5,146 | | | \$ 16,689 | \$ 26,132 |

TIP ID: ALA050014 County: Alameda System: State Highway RTP ID: 22776 CTIPS ID: 20600002800

Sponsor: Alameda County Transportation Commission (ACTC) Implementing Agency: Alameda County Transportation

Project Name: SR 84 Expressway Widening

Description: In Livermore: Widen Route 84 from Jack London Blvd. to Pigeon Pass.

Air Quality Exempt Code: NON-EXEMPT

Route: 84 Post Mile From: 22.3 Post Mile To: 27.3 Toll Credits: \$4,247,341

| | All funding in thousands of | | | | | | | |
|-----------|-----------------------------|-------------|------------|------------|------------|------------|--------------|------------------|
| Phase | Fund Source | Prior Years | FY 2016/17 | FY 2017/18 | FY 2018/19 | FY 2019/20 | Future Years | Total Programmed |
| ENV | XTRAN | \$ 3,000 | | | | | | \$ 3,000 |
| PSE | XTRAN | \$ 9,000 | | | | | | \$ 9,000 |
| ROW | SALESTAX-MEASURE | | \$ 7,311 | | | | | \$ 7,311 |
| ROW | XTRAN | \$ 17,510 | | | | | | \$ 17,510 |
| CON-CT | XTRAN | \$ 3,852 | | | | | | \$ 3,852 |
| CON | PROP | \$ 20,000 | | | | | | \$ 20,000 |
| CON | RIP | \$ 42,130 | | | | | | \$ 42,130 |
| CON | SALESTAX-MEASURE | | \$ 2,689 | | | | | \$ 2,689 |
| CON | XTRAN | \$ 9,927 | | | | | | \$ 9,927 |
| CON-CE | RIP | \$ 4,900 | | | | | | \$ 4,900 |
| Total Pro | grammed Funding: | \$ 110.319 | \$ 10,000 | | | | | \$ 120,319 |

TIP ID: ALA150001 County: Alameda System: State Highway RTP ID: 240062 CTIPS ID: 20600005814

Sponsor: Alameda County Transportation Commission (ACTC) Implementing Agency: Alameda County Transportation

Project Name: Route 84 widening, Pigeon Pass to I-680

Description: In Alameda County: On SR-84 from Pigeon Pass to I-680 (PM 17.9/22.0): Widen roadway from 2 lanes to 4 lanes; On I-680

from SR 84 to north of Andrade Creek: Construct aux lane; On I-680: extend NB express lane to north of Koopman Road (PM

13.3)

Air Quality Exempt Code: NON-EXEMPT

| | All funding in thousands of | dollars | | | | | | |
|-----------|-----------------------------------|-------------|------------|------------|------------|------------|--------------|------------------|
| Phase | Fund Source | Prior Years | FY 2016/17 | FY 2017/18 | FY 2018/19 | FY 2019/20 | Future Years | Total Programmed |
| ENV | OTHER LOCAL | \$ 2,940 | | | | | | \$ 2,940 |
| ENV | SALESTAX-MEASURE | \$ 5,000 | | | | | | \$ 5,000 |
| PE | RTP-LRP | | | | | | \$ 13,650 | \$ 13,650 |
| PE | SALESTAX-MEASURE | | | \$ 2,000 | | | | \$ 2,000 |
| ROW | RTP-LRP | | | | | | \$ 28,500 | \$ 28,500 |
| ROW | SALESTAX-MEASURE | | | \$ 2,000 | | | | \$ 2,000 |
| CON | RTP-LRP | | | | | | \$ 165,910 | \$ 165,910 |
| Total Pro | Total Programmed Funding: \$7,940 | | | \$ 4,000 | | | \$ 208,060 | \$ 220,000 |

Alameda County

State Highway Projects

TIP ID: ALA978004 County: Alameda System: State Highway RTP ID: 94506 CTIPS ID: 10600000445

Sponsor: Alameda County Transportation Commission (ACTC) Implementing Agency: Alameda County Transportation

Project Name: East-West Connector in Fremont & Union City

Description: In Fremont & Union City: From I-880 to Route 238; Construct new 4-lane roadway and widen existing roadways. Project is

phased

Air Quality Exempt Code: NON-EXEMPT

Route: 84 Post Mile From: Post Mile To: Toll Credits: \$1,376,400

| | All funding in thousands of | dollars | | | | | | |
|----------|-----------------------------|-------------|------------|------------|------------|------------|--------------|------------------|
| Phase | Fund Source | Prior Years | FY 2016/17 | FY 2017/18 | FY 2018/19 | FY 2019/20 | Future Years | Total Programmed |
| PE | SALESTAX-MEASURE | \$ 5,290 | | | | | | \$ 5,290 |
| PSE | SALESTAX-MEASURE | \$ 15,798 | | | | | | \$ 15,798 |
| ROW | SALESTAX-MEASURE | \$ 35,455 | | | | | | \$ 35,455 |
| CON | RIP | | | | | | \$ 12,000 | \$ 12,000 |
| CON | RTP-LRP | | | | | | \$ 125,537 | \$ 125,537 |
| CON | SALESTAX-MEASURE | | | | \$ 2,000 | | | \$ 2,000 |
| Total Pr | ogrammed Funding: | \$ 56,543 | | | \$ 2,000 | | \$ 137,537 | \$ 196,080 |

TIP ID: ALA090016 County: Alameda System: State Highway RTP ID: 240562 CTIPS ID: 20600004341

Sponsor: Hayward Implementing Agency: Hayward

Project Name: Rt 92/Clawiter/Whitesell Interchange Improvements

Description: Hayward: Rt 92/Clawiter Rd. Upgrade existing Clawiter interchange. Add ramps and overcrossing for Whitesell St. extension.

Signalize ramp intersections.

Air Quality Exempt Code: NON-EXEMPT

Route: 92 Post Mile From: Post Mile To: Toll Credits:

| | All funding in thousand | ls of dollars | | | | | | |
|----------|-------------------------------------|---------------|------------|------------|------------|------------|--------------|------------------|
| Phase | Fund Source | Prior Years | FY 2016/17 | FY 2017/18 | FY 2018/19 | FY 2019/20 | Future Years | Total Programmed |
| PE | OTHER LOCAL | \$ 4,200 | | | | | | \$ 4,200 |
| ROW | OTHER LOCAL | \$ 6,600 | | | | | | \$ 6,600 |
| CON | OTHER LOCAL | | | | | \$ 1,900 | | \$ 1,900 |
| CON | RTP-LRP | | | | | | \$ 42,300 | \$ 42,300 |
| Total Pr | Total Programmed Funding: \$ 10,800 | | | | | \$ 1,900 | \$ 42,300 | \$ 55,000 |

TIP ID: ALA090019 County: Alameda System: State Highway RTP ID: 230091 CTIPS ID: 20600004261

Sponsor: Alameda County Transportation Commission (ACTC) Implementing Agency: Alameda County Transportation

Project Name: Corridor Mobility Program & Adaptive Ramp Metering

Description: Central Alameda County: I-880/ I-238/ I-580. Install monitoring and signalization I-880, I-238 and I-580.

Air Quality Exempt Code: NON-EXEMPT

Route: 238 Post Mile From: Post Mile To: Toll Credits:

| | All funding in thousands | of dollars | | | | | | |
|----------|---------------------------|-------------|------------|------------|------------|------------|--------------|------------------|
| Phase | Fund Source | Prior Years | FY 2016/17 | FY 2017/18 | FY 2018/19 | FY 2019/20 | Future Years | Total Programmed |
| PE | OTHER LOCAL | | \$ 146 | | | | | \$ 146 |
| CON | OTHER LOCAL | | | | | \$ 7,283 | | \$ 7,283 |
| CON | RTP-LRP | | | | | | \$ 39,571 | \$ 39,571 |
| Total Pr | Total Programmed Funding: | | \$ 146 | | | \$ 7,283 | \$ 39,571 | \$ 47,000 |

TIP ID: ALA170001 County: Alameda System: State Highway RTP ID: 230110 CTIPS ID: null

Sponsor: Alameda County Transportation Commission (ACTC) Implementing Agency: Alameda County Transportation

Project Name: State Route 262 (Mission Blvd) Improvements

Description: In Fremont: Mission Blvd/I-680 IC: widen Mission Blvd to 3 lanes each direction through IC, rebuild the NB and SB I-680 on

and off ramps

Air Quality Exempt Code: NON-EXEMPT

| | All funding in thousands of | dollars | | | | | | |
|----------|-----------------------------|-------------|------------|------------|------------|------------|--------------|------------------|
| Phase | Fund Source | Prior Years | FY 2016/17 | FY 2017/18 | FY 2018/19 | FY 2019/20 | Future Years | Total Programmed |
| ENV | SALESTAX-MEASURE | \$ 1,500 | | | | | | \$ 1,500 |
| PE | SALESTAX-MEASURE | | | \$ 2,000 | | | | \$ 2,000 |
| ROW | RTP-LRP | | | | | | \$ 400 | \$ 400 |
| CON | RTP-LRP | | | | | | \$ 16,220 | \$ 16,220 |
| Total Pr | ogrammed Funding: | \$ 1,500 | | \$ 2,000 | | | \$ 16,620 | \$ 20,120 |

Alameda County

State Highway Projects

TIP ID: ALA170008 County: Alameda System: State Highway RTP ID: 230684 CTIPS ID: null

Sponsor: Alameda County Transportation Commission (ACTC)

Implementing Agency: Alameda County Transportation

Alameda County Transportation

Project Name: I-580/680 Interchange HOV/HOT Widening

Description: Alameda County: On I-580 between Hacienda Dr. and San Ramon/Foothill Road and on I-680 between Stoneridge Dr. and

Amado: Widen to add one HOV/HOT lane for WB 580 to SB 680 and NB 680 to EB 580 movements at connector and to

Tassajara Road

Air Quality Exempt Code: NON-EXEMPT

Route: 580 Post Mile From: 18.8 Post Mile To: 21.4 Toll Credits:

| | All funding in thousands of | dollars | | | | | | |
|-----------|-----------------------------|-------------|------------|------------|------------|------------|--------------|------------------|
| Phase | Fund Source | Prior Years | FY 2016/17 | FY 2017/18 | FY 2018/19 | FY 2019/20 | Future Years | Total Programmed |
| ENV | SALESTAX-MEASURE | \$ 1,000 | | | | | | \$ 1,000 |
| PE | OTHER LOCAL | | | \$ 2,000 | | | | \$ 2,000 |
| PE | RTP-LRP | | | | | | \$ 8,000 | \$ 8,000 |
| PSE | RTP-LRP | | | | | | \$ 20,000 | \$ 20,000 |
| ROW | RTP-LRP | | | | | | \$ 5,000 | \$ 5,000 |
| CON | RTP-LRP | | | | | | \$ 150,000 | \$ 150,000 |
| Total Pro | ogrammed Funding: | \$ 1,000 | | \$ 2,000 | | | \$ 183,000 | \$ 186,000 |

TIP ID: ALA130034 County: Alameda System: State Highway RTP ID: 22042 CTIPS ID: 20600005815

Sponsor: Alameda County Transportation Commission (ACTC) Implementing Agency: Alameda County Transportation

Project Name: I-680 NB HOV/HOT Lane

Description: Route I-680: from South of Auto Mall Parkway to State Route 84 in Alameda County, construct NB HOV/HOT Lane.

Air Quality Exempt Code: NON-EXEMPT

Route: 680 Post Mile From: Post Mile To: Toll Credits:

| | All funding in thousands of | dollars | | | | | | |
|-----------|-----------------------------|-------------|------------|------------|------------|------------|--------------|------------------|
| Phase | Fund Source | Prior Years | FY 2016/17 | FY 2017/18 | FY 2018/19 | FY 2019/20 | Future Years | Total Programmed |
| ENV | SALESTAX-MEASURE | \$ 8,500 | | | | | | \$ 8,500 |
| PE | RTP-LRP | | | | | | \$ 7,000 | \$ 7,000 |
| PE | SALESTAX-MEASURE | \$ 8,270 | | | | | | \$ 8,270 |
| ROW | SALESTAX-MEASURE | \$ 6,000 | | | | | | \$ 6,000 |
| CON | RTP-LRP | | | | | | \$ 71,198 | \$ 71,198 |
| CON | SALESTAX-MEASURE | | \$ 71,330 | | | | | \$ 71,330 |
| CON-CE | RTP-LRP | | \$ 25,180 | | | | | \$ 25,180 |
| ROW- | SALESTAX-MEASURE | \$ 720 | | | | | | \$ 720 |
| Total Pro | grammed Funding: | \$ 23,490 | \$ 96,510 | | | | \$ 78,198 | \$ 198,198 |

TIP ID: ALA070009 County: Alameda System: State Highway RTP ID: 98207 CTIPS ID: 20600003678

Sponsor: ACTC/Oakland/Alameda Implementing Agency: Project Name: Oakland/Alameda Freeway Access Project

Description: Oakland: Between Oak Street and Union Street; Reconfigure interchange and intersections to improve connections between

I-880, the Posey and Webster tubes and the downtown Oakland area.

Air Quality Exempt Code: 5.04 - EXEMPT (40 CFR 93.127) - Changes in vertical and horizontal alignment

| | All funding in thousands of d | ollars | | | | | | |
|----------|-----------------------------------|-------------|------------|------------|------------|------------|--------------|------------------|
| Phase | Fund Source | Prior Years | FY 2016/17 | FY 2017/18 | FY 2018/19 | FY 2019/20 | Future Years | Total Programmed |
| PE | OTHER LOCAL | | | \$ 2,500 | | | | \$ 2,500 |
| PE | SALESTAX-MEASURE | \$ 5,600 | | | | | | \$ 5,600 |
| ROW | RTP-LRP | | | | | | \$ 8,200 | \$ 8,200 |
| ROW | SALESTAX-MEASURE | | | | | \$ 2,000 | | \$ 2,000 |
| CON | RTP-LRP | | | | | | \$ 64,700 | \$ 64,700 |
| Total Pr | Total Programmed Funding: \$5,600 | | | \$ 2,500 | | \$ 2,000 | \$ 72,900 | \$ 83,000 |

Alameda County

State Highway Projects

TIP ID: ALA070042 County: Alameda System: State Highway RTP ID: 22670 CTIPS ID: 20600003994

Caltrans

Sponsor: Alameda County Transportation Commission (ACTC) Implementing Agency:

Project Name: I-880 SB HOV Lanes - Marina Blvd to Hegenberger

Description: I-880 Corridor: From Marina Blvd in San Leandro to Hegenberger in Oakland; Construct new SB HOV lanes and

reconstruction of interchanges at Marina Blvd and Davis St. and soundwall construction.

Air Quality Exempt Code: NON-EXEMPT

Route: 880 Post Mile From: 22.6 Post Mile To: 25.5 Toll Credits:

| | All funding in thousands of o | dollars | | | | | | |
|-----------|-------------------------------|-------------|------------|------------|------------|------------|--------------|------------------|
| Phase | Fund Source | Prior Years | FY 2016/17 | FY 2017/18 | FY 2018/19 | FY 2019/20 | Future Years | Total Programmed |
| ENV | OTHER LOCAL | \$ 2,096 | | | | | | \$ 2,096 |
| PE | CMAQ | \$ 7,582 | | | | | | \$ 7,582 |
| PE | OTHER LOCAL | \$ 4,120 | | | | | | \$ 4,120 |
| PE | SALESTAX-MEASURE | \$ 55 | | | | | | \$ 55 |
| PE | STP | \$ 198 | | | | | | \$ 198 |
| PSE | RIP-TE | \$ 400 | | | | | | \$ 400 |
| ROW | OTHER LOCAL | \$ 1,603 | | | | | | \$ 1,603 |
| CON-CT | OTHER LOCAL | \$ 620 | | | | | | \$ 620 |
| CON-CT | PROP | \$ 10,900 | | | | | | \$ 10,900 |
| CON | EARMARK | | \$ 540 | | | | | \$ 540 |
| CON | OTHER LOCAL | \$ 4,800 | \$ 500 | | | | | \$ 5,300 |
| CON | PROP | \$ 83,700 | | | | | | \$ 83,700 |
| Total Pro | grammed Funding: | \$ 116,074 | \$ 1,040 | | | | | \$ 117,114 |

TIP ID: ALA090012 County: Alameda System: State Highway RTP ID: 230066 CTIPS ID: 20600004257

Sponsor: San Leandro Implementing Agency: San Leandro

Project Name: I-880/Marina Blvd Interchange and Overcrossing Rep

Description: San Leandro: I-880/ Marina Blvd. Replace overcrossing and widening roadway plus ramp interchange reconfiguration,

intersection improvements including interchange landscaping and bridge architectural features.

Air Quality Exempt Code: NON-EXEMPT

Route: 880 Post Mile From: Post Mile To: Toll Credits:

| | All funding in thousands of | dollars | | | | | | |
|----------|-----------------------------|-------------|------------|------------|------------|------------|--------------|------------------|
| Phase | Fund Source | Prior Years | FY 2016/17 | FY 2017/18 | FY 2018/19 | FY 2019/20 | Future Years | Total Programmed |
| PE | OTHER LOCAL | \$ 1,000 | | | | | | \$ 1,000 |
| ROW | OTHER LOCAL | \$ 500 | | | | | | \$ 500 |
| CON | SALESTAX-MEASURE | \$ 22,400 | \$ 2,000 | | | | | \$ 24,400 |
| Total Pr | ogrammed Funding: | \$ 23,900 | \$ 2,000 | | | | | \$ 25,900 |

TIP ID: **ALA090020** County: Alameda System: State Highway RTP ID: 230054 CTIPS ID: 20600004262

Sponsor: Hayward Implementing Agency: Alameda County Transportation

Project Name: I-880 Auxiliary lanes at Industrial Parkway

Description: Hayward: Construct auxiliary lanes on I-880. NB between Industrial Pkwy and Alameda Creek and SB between Industrial

Pkwy and Whipple Rd

Air Quality Exempt Code: NON-EXEMPT

Route: 880 Post Mile From: 14.537 Post Mile To: 13.669 Toll Credits:

| | All funding in thousands | of dollars | | | | | | |
|----------|---------------------------|-------------|------------|------------|------------|------------|--------------|------------------|
| Phase | Fund Source | Prior Years | FY 2016/17 | FY 2017/18 | FY 2018/19 | FY 2019/20 | Future Years | Total Programmed |
| PE | OTHER LOCAL | | | | \$ 1,510 | | | \$ 1,510 |
| ROW | RTP-LRP | | | | | | \$ 250 | \$ 250 |
| CON | RTP-LRP | | | | | | \$ 8,040 | \$ 8,040 |
| Total Pr | Total Programmed Funding: | | | | \$ 1,510 | \$ 8,290 | \$ 9,800 | |

TIP ID: ALA090021 County: Alameda System: State Highway RTP ID: 230052 CTIPS ID: 20600004263

Sponsor: Hayward Implementing Agency: Alameda County Transportation

Project Name: I-880 NB and SB Auxiliary lanes

Description: Hayward: NB and SB I-880 between West A and Winton. NB I-880 between A St and Paseo Grande.

Air Quality Exempt Code: NON-EXEMPT

| | All funding in thousands | of dollars | | | | | | |
|----------|---------------------------|-------------|------------|------------|------------|------------|--------------|------------------|
| Phase | Fund Source | Prior Years | FY 2016/17 | FY 2017/18 | FY 2018/19 | FY 2019/20 | Future Years | Total Programmed |
| PE | OTHER LOCAL | | | | \$ 2,000 | | | \$ 2,000 |
| ROW | RTP-LRP | | | | | | \$ 2,257 | \$ 2,257 |
| CON | RTP-LRP | | | | | | \$ 17,860 | \$ 17,860 |
| Total Pr | Total Programmed Funding: | | | | \$ 2,000 | | \$ 20,117 | \$ 22,117 |

Alameda County

State Highway Projects

TIP ID: ALA110002 County: Alameda System: State Highway RTP ID: 240025 CTIPS ID: 20600004623

Caltrans

Sponsor: Alameda County Transportation Commission (ACTC) Implementing Agency:

Project Name: I-880/Industrial Parkway West Interchange

Description: At I-880/Industrial Parkway West , reconstruct interchange, add on/off-ramp lanes, widen ramp lanes, provide HOV bypass

lanes and routine accommodation for bicyclists and pedestrians.

Air Quality Exempt Code: NON-EXEMPT

Route: 880 Post Mile From: Post Mile To: Toll Credits:

| | All funding in thousands of d | ollars | | | | | | |
|-----------|-------------------------------|-------------|------------|------------|------------|------------|--------------|------------------|
| Phase | Fund Source | Prior Years | FY 2016/17 | FY 2017/18 | FY 2018/19 | FY 2019/20 | Future Years | Total Programmed |
| PE | RTP-LRP | | | | | | \$ 4,500 | \$ 4,500 |
| PE | SALESTAX-MEASURE | | \$ 2,500 | | | | | \$ 2,500 |
| ROW | RTP-LRP | | | | | | \$ 7,175 | \$ 7,175 |
| CON | RTP-LRP | | | | | | \$ 32,966 | \$ 32,966 |
| CON-CE | RTP-LRP | | | | | | \$ 6,000 | \$ 6,000 |
| ROW- | SALESTAX-MEASURE | | | | | \$ 500 | | \$ 500 |
| Total Pro | grammed Funding: | | \$ 2,500 | | | \$ 500 | \$ 50,641 | \$ 53,641 |

TIP ID: ALA170004 County: Alameda System: State Highway RTP ID: 240037 CTIPS ID: null

Sponsor: Alameda County Transportation Commission (ACTC) Implementing Agency: Alameda County Transportation

Project Name: I-880/West Winton Avenue Interchange

Description: In Hayward: At I-880/West Winton Avenue I/C: Reconstruct I/C including reconfiguration of eastbound to southbound on ramp

and new connection to Southland Mall Drive

Air Quality Exempt Code: NON-EXEMPT

Route: 880 Post Mile From: Post Mile To: Toll Credits:

| | All funding in thousands of | dollars | | | | | | |
|----------|-----------------------------|-------------|------------|------------|------------|------------|--------------|------------------|
| Phase | Fund Source | Prior Years | FY 2016/17 | FY 2017/18 | FY 2018/19 | FY 2019/20 | Future Years | Total Programmed |
| PE | SALESTAX-MEASURE | | \$ 1,500 | | \$ 2,000 | | | \$ 3,500 |
| ROW | OTHER LOCAL | | | | | \$ 1,500 | | \$ 1,500 |
| CON | RTP-LRP | | | | | | \$ 16,000 | \$ 16,000 |
| Total Pr | Total Programmed Funding: | | \$ 1,500 | | \$ 2,000 | \$ 1,500 | \$ 16,000 | \$ 21,000 |

TIP ID: ALA170010 County: Alameda System: State Highway RTP ID: 230088 CTIPS ID: null

Sponsor: Alameda County Transportation Commission (ACTC) Implementing Agency: Alameda County Transportation

Project Name: I-880 NB HOV/HOT: North of Hacienda to Hegenberger

Description: Alameda County: I-880 in the northbound direction from north of Hacienda Ave to Hegenberger Road: Widen to provide one

HOV/express lane

Air Quality Exempt Code: NON-EXEMPT

| | All funding in thousands of | dollars | | | | | | |
|----------|-----------------------------|-------------|------------|------------|------------|------------|--------------|------------------|
| Phase | Fund Source | Prior Years | FY 2016/17 | FY 2017/18 | FY 2018/19 | FY 2019/20 | Future Years | Total Programmed |
| ENV | SALESTAX-MEASURE | | \$ 1,500 | | | | | \$ 1,500 |
| PE | RTP-LRP | | | | | | \$ 10,000 | \$ 10,000 |
| PSE | RTP-LRP | | | | | | \$ 20,000 | \$ 20,000 |
| ROW | RTP-LRP | | | | | | \$ 15,000 | \$ 15,000 |
| CON | RTP-LRP | | | | | | \$ 174,500 | \$ 174,500 |
| Total Pr | Total Programmed Funding: | | \$ 1,500 | | | | \$ 219,500 | \$ 221,000 |

Alameda County

State Highway Projects

TIP ID: ALA978027 County: Alameda System: State Highway RTP ID: 240745 CTIPS ID: 10600000168

Sponsor: Caltrans Implementing Agency: Caltrans

Project Name: I-880/SR 262 I/C and HOV lanes

Description: I880 corridor: I-880 btw Santa Clara Co. line & Alvarado-Niles; Construct 2 HOV lanes, reconstruct I-880/Warren Ave/SR 262

I/C

Air Quality Exempt Code: NON-EXEMPT

Route: 880 Post Mile From: 0 Post Mile To: 2.9 Toll Credits:

| | All funding in thousands | of dollars | | | | | | |
|-----------|--------------------------|-------------|------------|------------|------------|------------|--------------|------------------|
| Phase | Fund Source | Prior Years | FY 2016/17 | FY 2017/18 | FY 2018/19 | FY 2019/20 | Future Years | Total Programmed |
| ENV | EARMARK | \$ 898 | | | | | | \$ 898 |
| ENV | OTHER LOCAL | \$ 728 | | | | | | \$ 728 |
| PSE | EARMARK | \$ 2,378 | | | | | | \$ 2,378 |
| PSE | GFSTIP | \$ 3,378 | | | | | | \$ 3,378 |
| PSE | OTHER LOCAL | \$ 788 | | | | | | \$ 788 |
| PSE | STP | \$ 500 | | | | | | \$ 500 |
| PSE | XGEN | \$ 4,480 | | | | | | \$ 4,480 |
| ROW-CT | GFSTIP | \$ 1,075 | | | | | | \$ 1,075 |
| ROW | EARMARK | \$ 7,036 | | | | | | \$ 7,036 |
| ROW | OTHER LOCAL | \$ 26,305 | | | | | | \$ 26,305 |
| ROW | RIP | \$ 11,047 | | | | | | \$ 11,047 |
| ROW | XGEN | \$ 1,800 | | | | | | \$ 1,800 |
| CON-CT | GFSTIP | \$ 4,534 | | | | | | \$ 4,534 |
| CON-CT | XGEN | \$ 1,000 | | | | | | \$ 1,000 |
| CON | GFSTIP | \$ 15,020 | | | | | | \$ 15,020 |
| CON | OTHER LOCAL | \$ 13,500 | | | | | | \$ 13,500 |
| CON | XGEN | \$ 36,837 | | | | | | \$ 36,837 |
| Total Pro | grammed Funding: | \$ 131,304 | | | | | | \$ 131,304 |

TIP ID: ALA050019 County: Alameda System: State Highway RTP ID: 22769 CTIPS ID: 20600003326

Sponsor: Alameda County Transportation Commission (ACTC) Implementing Agency: Alameda County Transportation

Project Name: I-880 North Safety Improvements

Description: Oakland: I-880 between 23rd Ave to 29th Ave; Reconfigure Interchange, including new ramps.

Air Quality Exempt Code: NON-EXEMPT

Route: Post Mile From: Post Mile To: Toll Credits: \$ 504,680 All funding in thousands of dollars FY 2017/18 FY 2019/20 FY 2016/17 FY 2018/19 Phase Fund Source Prior Years Future Years Total Programmed FNV BT \$ 4,100 \$ 4,100 PE EARMARK \$ 1,787 \$ 1.787 PSF \$ 3,810 BT \$3,810 PSE RIP \$ 2,000 \$2,000 ROW AC \$ 4.400 \$ 4,400 ROW BT \$ 750 \$ 750 ROW OTHER LOCAL \$2,300 \$ 2 300 SALESTAX-MEASURE ROW \$5,000 \$5.000 ROW XTRAN \$ 8,049 \$ 8,049 CON ВТ \$ 1.340 \$1,340 OTHER LOCAL CON \$ 1,661 \$ 1,661 CON PROP \$ 73,433 \$ 73,433

TIP ID: ALA070014 County: Alameda System: State Highway RTP ID: 22100 CTIPS ID: 20600003682

\$ 108,630

Sponsor: San Leandro Implementing Agency: Alameda County Transportation
Project Name: I-880/SR 112 Overcrossing Replacement

\$ 1,661

Description: San Leandro: at the I-880/SR 112 (Davis St.); Replace overcrossing and widening roadway including interchange landscaping

and bridge architectural features.

\$ 106,969

Air Quality Exempt Code: NON-EXEMPT

Total Programmed Funding:

Route: Post Mile From: Post Mile To: Toll Credits:

| | All funding in thousand | s of dollars | | | | | | |
|----------|-------------------------|--------------|------------|------------|------------|------------|--------------|------------------|
| Phase | Fund Source | Prior Years | FY 2016/17 | FY 2017/18 | FY 2018/19 | FY 2019/20 | Future Years | Total Programmed |
| PE | OTHER LOCAL | \$ 150 | | | | | | \$ 150 |
| PE | RIP-TE | \$ 400 | | | | | | \$ 400 |
| PSE | EARMARK | | \$ 539 | | | | | \$ 539 |
| PSE | OTHER LOCAL | | \$ 134 | | | | | \$ 134 |
| CON | OTHER LOCAL | \$ 4,500 | \$ 2,000 | | | | | \$ 6,500 |
| Total Pr | ogrammed Funding: | \$ 5,050 | \$ 2,673 | | | | | \$ 7,723 |



Draft 2017 TIP S4 -76 June 17,2016

Alameda County

State Highway Projects

TIP ID: **ALA090018** County: Alameda System: State Highway RTP ID: 240394 CTIPS ID: 20600004260

Sponsor: Alameda County Transportation Commission (ACTC) Implementing Agency: Alameda County Transportation

Project Name: Truck Parking Facilities in North County (Phase I)

Description: Alameda County: Provide safe parking facilities in north part of Alameda County.

Air Quality Exempt Code: NON-EXEMPT

Route: Post Mile From: Post Mile To: Toll Credits:

| | All funding in thousand | ds of dollars | | | | | | |
|----------|---------------------------|---------------|------------|------------|------------|------------|--------------|------------------|
| Phase | Fund Source | Prior Years | FY 2016/17 | FY 2017/18 | FY 2018/19 | FY 2019/20 | Future Years | Total Programmed |
| PE | OTHER LOCAL | | \$ 1,000 | | | | | \$ 1,000 |
| ROW | OTHER LOCAL | | | | \$ 500 | | | \$ 500 |
| CON | OTHER LOCAL | | | | \$ 500 | | | \$ 500 |
| Total Pr | Total Programmed Funding: | | \$ 1,000 | | \$ 1,000 | | | \$ 2,000 |

TIP ID: ALA170009 County: Alameda System: State Highway RTP ID: 240059 CTIPS ID: null

Sponsor: Alameda County Transportation Commission (ACTC) Implementing Agency: Alameda County Transportation

Project Name: Widen I-680 NB and SB for EL from SR-84 to Alcosta

Description: Alameda County: Northbound and southbound I-680 from Route 84 to Alcosta Boulevard: Widen for express lanes

Air Quality Exempt Code: NON-EXEMPT

Route: Post Mile From: Post Mile To: Toll Credits:

| | All funding in thousands of o | dollars | | | | | | |
|-----------|-------------------------------|-------------|------------|------------|------------|------------|--------------|------------------|
| Phase | Fund Source | Prior Years | FY 2016/17 | FY 2017/18 | FY 2018/19 | FY 2019/20 | Future Years | Total Programmed |
| PE | RTP-LRP | | | | | | \$ 40,000 | \$ 40,000 |
| PE | SALESTAX-MEASURE | | \$ 1,500 | | | | | \$ 1,500 |
| ROW | RTP-LRP | | | | | | \$ 5,000 | \$ 5,000 |
| CON | RTP-LRP | | | | | | \$ 275,500 | \$ 275,500 |
| Total Pro | ogrammed Funding: | | \$ 1,500 | | | | \$ 320,500 | \$ 322,000 |



Draft 2017 TIP S4 -77 June 17,2016

Alameda County

State Highway Projects

The page left Intentionally blank



Alameda County

Local Road Projects

TIP ID: ALA130022 County: Alameda System: Local Road RTP ID: 240386 CTIPS ID: 20600005582

Sponsor: Alameda (City) Implementing Agency: Alameda (City)

Project Name: Alameda City Complete Streets

Description: City of Alameda: Various Locations: Rehabilitate pavement and make minor improvements to stormwater, bike/ped, and

transit facilities

Air Quality Exempt Code: 1.10 - EXEMPT (40 CFR 93.126) - Pavement resurfacing and/or rehabilitation

Route: Post Mile From: Post Mile To: Toll Credits:

| | All funding in thousan | ids of dollars | | | | | | |
|----------|------------------------|----------------|------------|------------|------------|------------|--------------|------------------|
| Phase | Fund Source | Prior Years | FY 2016/17 | FY 2017/18 | FY 2018/19 | FY 2019/20 | Future Years | Total Programmed |
| PE | OTHER LOCAL | \$ 40 | | | | | | \$ 40 |
| PE | STP | \$ 130 | | | | | | \$ 130 |
| CON | OTHER LOCAL | \$ 154 | | | | | | \$ 154 |
| CON | STP | \$ 505 | | | | | | \$ 505 |
| Total Pr | ogrammed Funding: | \$ 829 | | | | | | \$ 829 |

TIP ID: ALA010003 County: Alameda System: Local Road RTP ID: 240094 CTIPS ID: 10600000723

Sponsor: Alameda County Implementing Agency: Alameda County

Project Name: Crow Canyon Safety Improvements

Description: Alameda County: On Crow Canyon Road: from I-580 north to the Alameda/Contra Costa County line; Safety improvements,

shoulder widening and curve realignment.

Air Quality Exempt Code: 1.04 - EXEMPT (40 CFR 93.126) - Shoulder improvements

Route: Post Mile From: Post Mile To: Toll Credits:

| | All funding in thousands of dollars | | | | | | | |
|----------|-------------------------------------|-------------|------------|------------|------------|------------|--------------|------------------|
| Phase | Fund Source | Prior Years | FY 2016/17 | FY 2017/18 | FY 2018/19 | FY 2019/20 | Future Years | Total Programmed |
| ENV | RIP | \$ 500 | | | | | | \$ 500 |
| PSE | OTHER LOCAL | \$ 450 | | | | | | \$ 450 |
| ROW | OTHER LOCAL | \$ 550 | | | | | | \$ 550 |
| CON | OTHER LOCAL | | | \$ 1,500 | | | | \$ 1,500 |
| Total Pr | Total Programmed Funding: \$1,500 | | | \$ 1,500 | | | | \$ 3,000 |

TIP ID: **ALA030002** County: Alameda System: Local Road RTP ID: 240386 CTIPS ID: 20600002386

Sponsor: Alameda County Implementing Agency: Alameda County

Project Name: Alameda: Vasco Road Safety Improvements

Description: Livermore: On Vasco Road from 1,000' South of Dalton Ave to CC County line; Realign roadway, provide standard shoulder

widths, install median barriers and add truck-climbing lanes. (Total length of truck lanes is .9 miles). Project is phased.

Air Quality Exempt Code: 1.17 - EXEMPT (40 CFR 93.126) - Truck climbing lanes outside the urbanized area

| | All funding in thousands | of dollars | | | | | | |
|----------|--------------------------|-------------|------------|------------|------------|------------|--------------|------------------|
| Phase | Fund Source | Prior Years | FY 2016/17 | FY 2017/18 | FY 2018/19 | FY 2019/20 | Future Years | Total Programmed |
| ENV | OTHER LOCAL | \$ 337 | | | | | | \$ 337 |
| ENV | TCRP | \$ 150 | | | | | | \$ 150 |
| PE | EARMARK | \$ 755 | | | | | | \$ 755 |
| PE | OTHER LOCAL | \$ 120 | | | | | | \$ 120 |
| PE | STP | \$ 480 | | | | | | \$ 480 |
| PSE | OTHER LOCAL | \$ 510 | | | | | | \$ 510 |
| ROW | OTHER LOCAL | \$ 80 | | \$ 2,000 | | | | \$ 2,080 |
| ROW | STP | \$ 3,900 | | | | | | \$ 3,900 |
| ROW | XTRAN | \$ 1,500 | | | | | | \$ 1,500 |
| CON | AC | \$ 320 | | | | | | \$ 320 |
| CON | OTHER LOCAL | \$ 8,121 | | | | | | \$ 8,121 |
| CON | RIP | \$ 4,600 | | | | | | \$ 4,600 |
| CON | RTP-LRP | | | | | | \$ 19,000 | \$ 19,000 |
| CON | STP | \$ 8,635 | | | | | | \$ 8,635 |
| CON | TCRP | \$ 6,350 | | | | | | \$ 6,350 |
| Total Pr | ogrammed Funding: | \$ 35,858 | | \$ 2,000 | | | \$ 19,000 | \$ 56,858 |

Alameda County

Local Road Projects

TIP ID: ALA090022 County: Alameda System: Local Road RTP ID: 240389 CTIPS ID: 20600004264

Sponsor: Alameda County Implementing Agency: Alameda County

Project Name: Estuary Bridges Seismic Retrofit and Repairs

Description: Oakland: Seismic retrofit and repairs of 3 Oakland Estuary bridges

Air Quality Exempt Code: 1.19 - EXEMPT (40 CFR 93.126) - Widening narrow pavements or reconstructing bridges (no additional travel

lanes)

Route: Post Mile From: Post Mile To: Toll Credits:

| | All funding in thousar | nds of dollars | | | | | | |
|----------|------------------------|----------------|------------|------------|------------|------------|--------------|------------------|
| Phase | Fund Source | Prior Years | FY 2016/17 | FY 2017/18 | FY 2018/19 | FY 2019/20 | Future Years | Total Programmed |
| PE | OTHER LOCAL | \$ 400 | | | | | | \$ 400 |
| ROW | OTHER LOCAL | \$ 300 | | | | | | \$ 300 |
| CON | BR-SEISMIC | | \$ 3,400 | | | | | \$ 3,400 |
| CON | OTHER LOCAL | | \$ 300 | | | | | \$ 300 |
| Total Pr | ogrammed Funding: | \$ 700 | \$ 3,700 | | | | | \$ 4,400 |

TIP ID: ALA090023 County: Alameda System: Local Road RTP ID: 240389 CTIPS ID: 20600004265

Sponsor: Alameda County Implementing Agency: Alameda County

Project Name: Fruitvale Ave Roadway Bridge Retrofit

Description: Alameda County: Retrofit Fruitvale Roadway Bridge a lifeline facility

Air Quality Exempt Code: 1.19 - EXEMPT (40 CFR 93.126) - Widening narrow pavements or reconstructing bridges (no additional travel

lanes)

Route: Post Mile From: Post Mile To: Toll Credits:

| | All funding in thousands of dollars | | | | | | | |
|----------|-------------------------------------|-------------|------------|------------|------------|------------|--------------|------------------|
| Phase | Fund Source | Prior Years | FY 2016/17 | FY 2017/18 | FY 2018/19 | FY 2019/20 | Future Years | Total Programmed |
| PE | OTHER LOCAL | \$ 1,000 | \$ 500 | | | | | \$ 1,500 |
| ROW | OTHER LOCAL | | | | \$ 500 | | | \$ 500 |
| CON | OTHER LOCAL | | | | | \$ 500 | | \$ 500 |
| Total Pr | Total Programmed Funding: \$1,000 | | \$ 500 | | \$ 500 | \$ 500 | | \$ 2,500 |

TIP ID: **ALA130018** County: Alameda System: Local Road RTP ID: 240386 CTIPS ID: 20600005630

Sponsor: Alameda County Implementing Agency: Alameda County

Project Name: Alameda Co-Various Streets and Roads Preservation

Description: Unincorporated Alameda County: Various roadways including Grove Way,Lake Chabot Rd,A St,Vasco Rd, and Liberty St:

Rehabilitate pavement

Air Quality Exempt Code: 1.10 - EXEMPT (40 CFR 93.126) - Pavement resurfacing and/or rehabilitation

Route: Post Mile From: Post Mile To: Toll Credits:

| | All funding in thousand | s of dollars | | | | | | |
|----------|-----------------------------------|--------------|------------|------------|------------|------------|--------------|------------------|
| Phase | Fund Source | Prior Years | FY 2016/17 | FY 2017/18 | FY 2018/19 | FY 2019/20 | Future Years | Total Programmed |
| PE | OTHER LOCAL | \$ 13 | | | | | | \$ 13 |
| PE | STP | \$ 100 | | | | | | \$ 100 |
| CON | OTHER LOCAL | \$ 234 | | | | | | \$ 234 |
| CON | STP | \$ 1,800 | | | | | | \$ 1,800 |
| Total Pr | Total Programmed Funding: \$2,147 | | | | | | | \$ 2,147 |

TIP ID: **ALA150002** County: Alameda System: Local Road RTP ID: 240386 CTIPS ID: 20600005840

Sponsor: Alameda County Implementing Agency: Alameda County

Project Name: Niles Canyon Rd (SR 84)/Pleas-Sunol Rd Inter. Imps

Description: In Sunol Area: At Niles Canyon Rd(SR 84), Pleasanton Sunol Rd and Paloma Rd intersection: intersection improvements at

the four corners includeing installation of a traffic signal, shoulder improvements and a right lane modification

Air Quality Exempt Code: 5.02 - EXEMPT (40 CFR 93.127) - Intersection signalization projects at individual intersections

Route: Post Mile From: Post Mile To: Toll Credits:

| Phase | All funding in thousand Fund Source | ls of dollars Prior Years | FY 2016/17 | FY 2017/18 | FY 2018/19 | FY 2019/20 | Future Years | Total Programmed |
|----------------------------------|--|------------------------------|------------|------------|------------|------------|--------------|------------------|
| PE | OTHER LOCAL | \$ 500 | | | | | | \$ 500 |
| ROW | OTHER LOCAL | | \$ 300 | | | | | \$ 300 |
| CON | OTHER LOCAL | | \$ 1,700 | | | | | \$ 1,700 |
| Total Programmed Funding: \$ 500 | | \$ 2,000 | | | | | \$ 2,500 | |



Draft 2017 TIP S4 -80 June 17,2016

Alameda County

Local Road Projects

TIP ID: ALA150049 County: Alameda System: Local Road RTP ID: 240393 CTIPS ID: null

Sponsor: Berkeley Implementing Agency: Berkeley

Project Name: goBerkeley Residential Shared Parking Pilot

In Berkeley: In residential areas adjacent to Southside/Telegraph and Elmwood goBerkeley program areas: Implement Description:

parking pricing pilot; In pilot areas: Implement TDM strategies and outreach focused on businesses and residents

Air Quality Exempt Code: 4.02 - EXEMPT (40 CFR 93.126) - Grants for training and research programs

Route: Post Mile From: Post Mile To: Toll Credits:

| | All funding in thousands | of dollars | | | | | | |
|----------|---------------------------|-------------|------------|------------|------------|------------|--------------|------------------|
| Phase | Fund Source | Prior Years | FY 2016/17 | FY 2017/18 | FY 2018/19 | FY 2019/20 | Future Years | Total Programmed |
| CON | CMAQ | | \$ 950 | | | | | \$ 950 |
| CON | OTHER LOCAL | | \$ 470 | | | | | \$ 470 |
| Total Pr | Total Programmed Funding: | | \$ 1,420 | | | | | \$ 1,420 |

TIP ID: ALA130012 County: Alameda System: Local Road RTP ID: 240386 CTIPS ID: 20600005681

Sponsor: Dublin Implementing Agency: Dublin

Project Name: **Dublin Boulevard Preservation**

Description: In Dublin: Dublin Boulevard between San Ramon Road and Village Parkway, Dublin Boulevard between San Ramon Road

and Village Parkway: Pavement preservation

Air Quality Exempt Code: 1.10 - EXEMPT (40 CFR 93.126) - Pavement resurfacing and/or rehabilitation

Route: Post Mile From: Post Mile To: Toll Credits:

| | All funding in thousan | ds of dollars | | | | | | |
|----------|----------------------------------|---------------|------------|------------|------------|------------|--------------|------------------|
| Phase | Fund Source | Prior Years | FY 2016/17 | FY 2017/18 | FY 2018/19 | FY 2019/20 | Future Years | Total Programmed |
| PE | OTHER LOCAL | \$ 91 | | | | | | \$ 91 |
| CON | OTHER LOCAL | \$ 168 | | | | | | \$ 168 |
| CON | STP | \$ 470 | | | | | | \$ 470 |
| Total Pr | Total Programmed Funding: \$ 729 | | | | | | | \$ 729 |

TIP ID: ALA130021 CTIPS ID: 20600005687 County: Alameda System: Local Road RTP ID: 240386

Sponsor: Emeryville Implementing Agency: Emeryville

Project Name: Emeryville - Hollis Street Preservation

Emeryville: Hollis Street north of Powell Street, Hollis Street (63rd Street to Ocean Avenue), Hollis Street (65th Street to 66th Description:

Street), Hollis Street (66th Street to north of 67th Street [City Limits]): Rehabilitate Pavement 1.10 - EXEMPT (40 CFR 93.126) - Pavement resurfacing and/or rehabilitation Air Quality Exempt Code:

Post Mile From: Post Mile To: Route:

Toll Credits:

| | All funding in thousands of dollars | | | | | | | |
|----------|-------------------------------------|-------------|------------|------------|------------|------------|--------------|------------------|
| Phase | Fund Source | Prior Years | FY 2016/17 | FY 2017/18 | FY 2018/19 | FY 2019/20 | Future Years | Total Programmed |
| PE | OTHER LOCAL | \$ 10 | | | | | | \$ 10 |
| ROW | OTHER LOCAL | \$ 1 | | | | | | \$ 1 |
| CON | OTHER LOCAL | | \$ 601 | | | | | \$ 601 |
| CON | STP | | \$ 100 | | | | | \$ 100 |
| Total Pr | Total Programmed Funding: \$11 | | \$ 701 | | | | | \$ 712 |

TIP ID: ALA130001 CTIPS ID: 20600005725 County: Alameda System: Local Road RTP ID: 21484

Sponsor: Fremont Implementing Agency: Fremont

Proiect Name: Widen Kato Rd from Warren Avenue to Milmont Drive

Description: In Fremont: Widen Kato Road from Warren Avenue to Milmont Drive. Widen Kato Road to four lanes and install bike lanes on

both sides of the roadway and modify traffic signal at Kato Rd/Milmont Ave.

Air Quality Exempt Code: NON-EXEMPT

| | All funding in thousand | s of dollars | | | | | | |
|----------|----------------------------------|--------------|------------|------------|------------|------------|--------------|------------------|
| Phase | Fund Source | Prior Years | FY 2016/17 | FY 2017/18 | FY 2018/19 | FY 2019/20 | Future Years | Total Programmed |
| ENV | OTHER LOCAL | \$ 50 | | | | | | \$ 50 |
| PE | OTHER LOCAL | \$ 100 | | | | | | \$ 100 |
| PSE | OTHER LOCAL | \$ 250 | | | | | | \$ 250 |
| CON | OTHER LOCAL | | | | | \$ 2,000 | | \$ 2,000 |
| CON | RTP-LRP | | | | | | \$ 10,290 | \$ 10,290 |
| Total Pr | Total Programmed Funding: \$ 400 | | | | | \$ 2,000 | \$ 10,290 | \$ 12,690 |

Alameda County

Local Road Projects

TIP ID: ALA130025 County: Alameda System: Local Road RTP ID: 240391 CTIPS ID: 20600005686

Sponsor: Fremont Implementing Agency: Fremont

Project Name: Fremont City Center Multi-Modal Improvements

Description: Fremont: Capital Ave from State St to Fremont Blvd: Construct roadway extension; Various locations around Fremont City

Center and Fremont BART Station: Implement multi-modal improvements to enhance bike/ped connections. Project is phased

Air Quality Exempt Code: Non-Exempt NRS - NON-EXEMPT - Not Regionally Significant Project

Route: Post Mile From: Post Mile To: Toll Credits:

| | All funding in thousan | ds of dollars | | | | | | |
|----------|------------------------|---------------|------------|------------|------------|------------|--------------|------------------|
| Phase | Fund Source | Prior Years | FY 2016/17 | FY 2017/18 | FY 2018/19 | FY 2019/20 | Future Years | Total Programmed |
| PE | OTHER LOCAL | \$ 943 | | | | | | \$ 943 |
| ROW | OTHER LOCAL | \$ 5,300 | | | | | | \$ 5,300 |
| CON | OTHER LOCAL | \$ 2,244 | | | | | | \$ 2,244 |
| CON | STP | \$ 5,855 | | | | | | \$ 5,855 |
| Total Pr | ogrammed Funding: | \$ 14,342 | | | | | | \$ 14,342 |

TIP ID: ALA130013 County: Alameda System: Local Road RTP ID: 240386 CTIPS ID: 20600005591

Sponsor: Hayward Implementing Agency: Hayward

Project Name: Hayward - Industrial Boulevard Preservation

Description: Hayward: Industrial Boulevard from Clawiter Road to 659 ft south of Depot Road: Pavement rehabilitation

Air Quality Exempt Code: 1.10 - EXEMPT (40 CFR 93.126) - Pavement resurfacing and/or rehabilitation

Route: Post Mile From: Post Mile To: Toll Credits:

| | All funding in thousan | ds of dollars | | | | | | |
|----------|-----------------------------------|---------------|------------|------------|------------|------------|--------------|------------------|
| Phase | Fund Source | Prior Years | FY 2016/17 | FY 2017/18 | FY 2018/19 | FY 2019/20 | Future Years | Total Programmed |
| PE | OTHER LOCAL | \$ 10 | | | | | | \$ 10 |
| PE | STP | \$ 70 | | | | | | \$ 70 |
| CON | OTHER LOCAL | \$ 164 | | | | | | \$ 164 |
| CON | STP | \$ 1,265 | | | | | | \$ 1,265 |
| Total Pr | Total Programmed Funding: \$1,509 | | | | | | | \$ 1,509 |

TIP ID: **ALA150022** County: Alameda System: Local Road RTP ID: 230550 CTIPS ID: 20600005931

Sponsor: Hayward Implementing Agency: Hayward

Project Name: City of Hayward Car Sharing Services

Description: Hayward: Various locations: Obtain car sharing services in downtown Hayward and possible additional locations through a

competitive RFP process.

Air Quality Exempt Code: Non-Exempt NRS - NON-EXEMPT - Not Regionally Significant Project

Route: Post Mile From: Post Mile To: Toll Credits:

| | All funding in thousands of do | llars | | | | | | |
|----------|--------------------------------|-------------|------------|------------|------------|------------|--------------|------------------|
| Phase | Fund Source | Prior Years | FY 2016/17 | FY 2017/18 | FY 2018/19 | FY 2019/20 | Future Years | Total Programmed |
| CON | CMAQ | | \$ 200 | | | | | \$ 200 |
| CON | OTHER LOCAL | | \$ 45 | | | | | \$ 45 |
| Total Pr | ogrammed Funding: | | \$ 246 | | | | | \$ 246 |

TIP ID: ALA150051 County: Alameda System: Local Road RTP ID: 240382 CTIPS ID: null

Sponsor: Livermore Amador Valley Transit (LAVTA) Implementing Agency: Livermore Amador Valley Transit

Project Name: Wheels Individualized Marketing Program

Description: LAVTA: Systemwide: Implement a multi-pronged marketing program directed at key subsets of the riding public with the goal

of converting non-users to public transit passengers

Air Quality Exempt Code: 4.12 - EXEMPT (40 CFR 93.126) - Transportation enhancement activities (except rehabilitation and operation of

historic transportation buildings, structures, or facilities)

Route: Post Mile From: Post Mile To: Toll Credits:

| | All funding in thousar | nds of dollars | | | | | | |
|----------|------------------------|----------------|------------|------------|------------|------------|--------------|------------------|
| Phase | Fund Source | Prior Years | FY 2016/17 | FY 2017/18 | FY 2018/19 | FY 2019/20 | Future Years | Total Programmed |
| CON | CMAQ | | \$ 424 | | | | | \$ 424 |
| CON | OTHER LOCAL | | \$ 55 | | | | | \$ 55 |
| Total Pr | ogrammed Funding: | | \$ 479 | | | | | \$ 479 |

June 17,2016



Alameda County

Local Road Projects

TIP ID: ALA170007 County: Alameda System: Local Road RTP ID: 22425 CTIPS ID: null

Sponsor: Metropolitan Transportation Commission (MTC) Implementing Agency: Alameda County Transportation

Project Name: Regional Planning Activities and PPM - Alameda

Description: Alameda: Regional Planning Activities and Planning, Programming and Monitoring (PPM)

Air Quality Exempt Code: 4.01 - EXEMPT (40 CFR 93.126) - Planning and technical studies

Route: Post Mile From: Post Mile To: Toll Credits:

| | All funding in thousand | s of dollars | | | | | | |
|----------|-------------------------|--------------|------------|------------|------------|------------|--------------|------------------|
| Phase | Fund Source | Prior Years | FY 2016/17 | FY 2017/18 | FY 2018/19 | FY 2019/20 | Future Years | Total Programmed |
| ENV | RIP | | \$ 886 | \$ 750 | \$ 565 | | | \$ 2,201 |
| PE | OTHER LOCAL | | | \$ 711 | | | | \$ 711 |
| PE | STP | | | \$ 5,489 | | | | \$ 5,489 |
| Total Pr | ogrammed Funding: | | \$ 886 | \$ 6,950 | \$ 565 | | | \$ 8,401 |

TIP ID: ALA010052 County: Alameda System: Local Road RTP ID: 21103 CTIPS ID: 20600002173

Sponsor: Newark Implementing Agency: Newark

Project Name: Central Avenue Railroad Overpass at UPRR

Description: Newark: On Central Avenue at the Union Pacific Railroad tracks; Construct grade separation. No new lanes. Project is phased

Air Quality Exempt Code: 1.01 - EXEMPT (40 CFR 93.126) - Railroad/highway crossing

Route: Post Mile From: Post Mile To: Toll Credits:

| | All funding in thousands of | dollars | | | | | | |
|----------|-----------------------------|-------------|------------|------------|------------|------------|--------------|------------------|
| Phase | Fund Source | Prior Years | FY 2016/17 | FY 2017/18 | FY 2018/19 | FY 2019/20 | Future Years | Total Programmed |
| ENV | XGEN | \$ 145 | | | | | | \$ 145 |
| PE | EARMARK | \$ 567 | | | | | | \$ 567 |
| PE | SALESTAX-MEASURE | \$ 2,765 | | | | | | \$ 2,765 |
| PSE | OTHER LOCAL | \$ 238 | | | | | | \$ 238 |
| PSE | XGEN | \$ 485 | | | | | | \$ 485 |
| ROW | SALESTAX-MEASURE | \$ 2,235 | | | | | | \$ 2,235 |
| CON | OTHER LOCAL | \$ 146 | | | | | | \$ 146 |
| CON | RTP-LRP | | | | | | \$ 1,735 | \$ 1,735 |
| CON | SALESTAX-MEASURE | \$ 10,765 | | | | | | \$ 10,765 |
| Total Pr | ogrammed Funding: | \$ 17,346 | | | | | \$ 1,735 | \$ 19,081 |

TIP ID: ALA130015 County: Alameda System: Local Road RTP ID: 240381 CTIPS ID: 20600005657

Sponsor: Oakland Implementing Agency: Oakland

Project Name: Lake Merritt BART Bikeways

Description: Oakland: Various Streets near the Lake Merritt BART Station: Implement road diets, install high quality bikeways and curb

ramps, and resurface the street

Air Quality Exempt Code: Non-Exempt NRS - NON-EXEMPT - Not Regionally Significant Project

Route: Post Mile From: Post Mile To: Toll Credits:

| Phase | All funding in thousands of Fund Source | dollars Prior Years | FY 2016/17 | FY 2017/18 | FY 2018/19 | FY 2019/20 | Future Years | Total Programmed |
|----------|--|---------------------|--------------|-------------|-------------|-------------|--------------|---------------------|
| rnase | runa source | FIIUI TEAIS | 1 1 20 10/11 | 1 1 2017/10 | 1 1 2010/10 | 1 1 2010/20 | Fuluie feats | Total Flograffified |
| PE | SALESTAX-MEASURE | \$ 305 | | | | | | \$ 305 |
| CON | STP | \$ 571 | | | | | | \$ 571 |
| CON | VRF | \$ 1,913 | | | | | | \$ 1,913 |
| Total Pr | ogrammed Funding: | \$ 2,789 | | | | | | \$ 2,789 |

TIP ID: ALA150023 County: Alameda System: Local Road RTP ID: 230550 CTIPS ID: 20600005932

Sponsor: Oakland Implementing Agency: Oakland

Project Name: Oakland Car Share and Outreach Program

Description: Oakland: Citywide: Oakland's car sharing program will extend dedicated car sharing spaces into public right of way and

conduct outreach to disadvantaged communities and low-income groups

Air Quality Exempt Code: 3.01 - EXEMPT (40 CFR 93.126) - Continuation of ride-sharing and van-pooling promotion activities at current

levels

| | All funding in thousand | | | | | | | |
|----------------------------------|-------------------------|-------------|------------|------------|------------|------------|--------------|------------------|
| Phase | Fund Source | Prior Years | FY 2016/17 | FY 2017/18 | FY 2018/19 | FY 2019/20 | Future Years | Total Programmed |
| CON | CMAQ | \$ 321 | | | | | | \$ 321 |
| CON | OTHER LOCAL | \$ 53 | | | | | | \$ 53 |
| Total Programmed Funding: \$ 373 | | | | | | | \$ 373 | |

Alameda County

Local Road Projects

TIP ID: ALA150050 County: Alameda System: Local Road RTP ID: 240393 CTIPS ID: null

Sponsor: Oakland Implementing Agency: Oakland

Project Name: Oakland Parking and Mobility Management Project

Description: Oakland: Montclair and select areas of Downtown: Implement demand-responsive parking management and transportation

demand management initiatives

Air Quality Exempt Code: 4.02 - EXEMPT (40 CFR 93.126) - Grants for training and research programs

Route: Post Mile From: Post Mile To: Toll Credits:

| | All funding in thousands of do | ollars | | | | | | |
|----------|--------------------------------|-------------|------------|------------|------------|------------|-------------|--------------------|
| Phase | Fund Source | Prior Years | FY 2016/17 | FY 2017/18 | FY 2018/19 | FY 2019/20 | Future Year | s Total Programmed |
| CON | CMAQ | | \$ 1,300 | | | | | \$ 1,300 |
| CON | OTHER LOCAL | | \$ 284 | | | | | \$ 284 |
| Total Pr | ogrammed Funding: | | \$ 1,584 | | | | | \$ 1,584 |

TIP ID: ALA130019 County: Alameda System: Local Road RTP ID: 240386 CTIPS ID: 20600005664

Sponsor: Piedmont Implementing Agency: Piedmont

Project Name: Piedmont Complete Streets (CS)

Description: Piedmont: Highland Ave (Sierra to Mountain) and Moraga Ave (Pala to City Limits): Rehabilitate pavement and upgrade

pedestrian, bicycle and transit facilities within the project boundaries

Air Quality Exempt Code: 1.10 - EXEMPT (40 CFR 93.126) - Pavement resurfacing and/or rehabilitation

Route: Post Mile From: Post Mile To: Toll Credits:

| | All funding in thousan | ds of dollars | | | | | | |
|----------|----------------------------------|---------------|------------|------------|------------|------------|--------------|------------------|
| Phase | Fund Source | Prior Years | FY 2016/17 | FY 2017/18 | FY 2018/19 | FY 2019/20 | Future Years | Total Programmed |
| PE | OTHER LOCAL | \$ 27 | | | | | | \$ 27 |
| CON | OTHER LOCAL | \$ 404 | | | | | | \$ 404 |
| CON | STP | \$ 129 | | | | | | \$ 129 |
| Total Pr | Total Programmed Funding: \$ 560 | | | | | | | \$ 560 |

TIP ID: ALA130009 County: Alameda System: Local Road RTP ID: 240386 CTIPS ID: 20600005620

Sponsor: Pleasanton Implementing Agency: Pleasanton

Project Name: Pleasanton Complete Streets

Description: Pleasanton: Valley Avenue from Bernal Ave to Hopyard Road and Hopyard Road from Black Avenue to Del Val Parkway:

rehabilitate and resurface pavement and installing pedestrian improvements including bike lanes and ADA ramps

Air Quality Exempt Code: 1.10 - EXEMPT (40 CFR 93.126) - Pavement resurfacing and/or rehabilitation

Route: Post Mile From: Post Mile To: Toll Credits:

| | All funding in thousand | s of dollars | | | | | | |
|----------|--------------------------------|--------------|------------|------------|------------|------------|--------------|------------------|
| Phase | Fund Source | Prior Years | FY 2016/17 | FY 2017/18 | FY 2018/19 | FY 2019/20 | Future Years | Total Programmed |
| PE | OTHER LOCAL | \$ 55 | | | | | | \$ 55 |
| CON | OTHER LOCAL | | \$ 183 | | | | | \$ 183 |
| CON | STP | | \$ 832 | | | | | \$ 832 |
| Total Pr | Total Programmed Funding: \$55 | | \$ 1,015 | | | | | \$ 1,070 |

TIP ID: **ALA050002** County: Alameda System: Local Road RTP ID: 21451 CTIPS ID: 20600002788

Sponsor: San Leandro Implementing Agency: San Leandro

Project Name: SR 185- E. 14th St/ Hesperian Blvd/150th Ave

Description: San Leandro: 150th/E. 14th/Hesperian; construct NB left turn Ln from Hesperian to E.14th, EB left turn Ln from E.14th to

150th Av & SB Ln from Hesperian to 150th and other traffic circulation improvements.

Air Quality Exempt Code: NON-EXEMPT

Route: 185 Post Mile From: Post Mile To: Toll Credits:

| | All funding in thousands of o | dollars | | | | | | |
|----------|-------------------------------|-------------|------------|------------|------------|------------|--------------|------------------|
| Phase | Fund Source | Prior Years | FY 2016/17 | FY 2017/18 | FY 2018/19 | FY 2019/20 | Future Years | Total Programmed |
| ENV | OTHER LOCAL | \$ 180 | | | | | | \$ 180 |
| ENV | XTRAN | \$ 65 | | | | | | \$ 65 |
| PE | OTHER LOCAL | \$ 20 | | | | | | \$ 20 |
| PE | XTRAN | \$ 69 | | | | | | \$ 69 |
| PSE | OTHER LOCAL | \$ 50 | | | | | | \$ 50 |
| PSE | XTRAN | \$ 300 | | | | | | \$ 300 |
| ROW | OTHER LOCAL | \$ 500 | | | | | | \$ 500 |
| ROW | XTRAN | \$ 300 | | | | | | \$ 300 |
| CON | OTHER LOCAL | \$ 1,189 | | | | | | \$ 1,189 |
| CON | SALESTAX-MEASURE | \$ 466 | | | | | | \$ 466 |
| CON | XTRAN | \$ 261 | | | | | | \$ 261 |
| Total Pr | ogrammed Funding: | \$ 3,400 | | | | | | \$ 3,400 |

June 17,2016

Alameda County

Local Road Projects

TIP ID: **ALA150029** County: Alameda System: Local Road RTP ID: 22425 CTIPS ID: 20600005969

Sponsor: University of California, Berkeley Implementing Agency: University of California, Berkeley

Project Name: UC Berkeley Parking Price Auction Study

Description: Berkeley: UC Berkeley: Conduct study to determine the real value of parking of current parking permit holders who pay a

discounted rate relative to commercially available parking

Air Quality Exempt Code: 4.01 - EXEMPT (40 CFR 93.126) - Planning and technical studies

Route: Post Mile From: Post Mile To: Toll Credits:

All funding in thousands of dollars Fund Source OTHER LOCAL Prior Years FY 2016/17 FY 2017/18 FY 2018/19 FY 2019/20 Future Years Total Programmed Phase \$ 42 \$ 42 PE VPPP \$ 169 \$ 169 Total Programmed Funding: \$ 211 \$ 211



Draft 2017 TIP S4 -85 June 17,2016

Alameda County

Local Road Projects

The page left Intentionally blank



Alameda County

Bike/Pedestrian Projects

TIP ID: ALA170002 County: Alameda System: State Highway RTP ID: 240318 CTIPS ID: null

Sponsor: Alameda County Transportation Commission (ACTC) Implementing Agency: Alameda County Transportation

Project Name: I-80/Ashby Avenue Interchange Improvements

Description: Alameda County: I-80/Ashby IC: Reconstruct the interchange including constructing new bridge, two roundabouts and

bike/ped improvements

Air Quality Exempt Code: 5.03 - EXEMPT (40 CFR 93.127) - Interchange reconfiguration projects

Route: 80 Post Mile From: Post Mile To: Toll Credits:

| | All funding in thousands of | dollars | | | | | | |
|----------|-----------------------------------|-------------|------------|------------|------------|------------|--------------|------------------|
| Phase | Fund Source | Prior Years | FY 2016/17 | FY 2017/18 | FY 2018/19 | FY 2019/20 | Future Years | Total Programmed |
| PE | SALESTAX-MEASURE | \$ 4,000 | | | \$ 2,000 | | | \$ 6,000 |
| ROW | SALESTAX-MEASURE | | | | \$ 1,500 | | | \$ 1,500 |
| CON | RTP-LRP | | | | | | \$ 46,060 | \$ 46,060 |
| Total Pr | Total Programmed Funding: \$4,000 | | | | \$ 3,500 | | \$ 46,060 | \$ 53,560 |

TIP ID: ALA170005 County: Alameda System: State Highway RTP ID: 240052 CTIPS ID: null

Sponsor: Alameda County Transportation Commission (ACTC) Implementing Agency: Alameda County Transportation

Project Name: I-880/Whipple Road Interchange Improvements

Description: In Union City/Hayward: at I-880/Whipple Rd Interchange: Implement full interchange improvements including northbound off-

ramp, surface street improvements and realignment, and bike/ped improvements

Air Quality Exempt Code: NON-EXEMPT

Route: 880 Post Mile From: Post Mile To: Toll Credits:

| | All funding in thousands of d | dollars | | | | | | |
|-----------|-------------------------------|-------------|------------|------------|------------|------------|--------------|------------------|
| Phase | Fund Source | Prior Years | FY 2016/17 | FY 2017/18 | FY 2018/19 | FY 2019/20 | Future Years | Total Programmed |
| PE | RTP-LRP | | | | | | \$ 6,000 | \$ 6,000 |
| PE | SALESTAX-MEASURE | | \$ 1,000 | | | | | \$ 1,000 |
| ROW | RTP-LRP | | | | | | \$ 1,325 | \$ 1,325 |
| ROW | SALESTAX-MEASURE | | | | | \$ 2,000 | | \$ 2,000 |
| CON | RTP-LRP | | | | | | \$ 49,675 | \$ 49,675 |
| Total Pro | Total Programmed Funding: | | \$ 1,000 | | | \$ 2,000 | \$ 57,000 | \$ 60,000 |

TIP ID: **ALA150007** County: Alameda System: Local Road RTP ID: 240381 CTIPS ID: 20600005867

Sponsor: Alameda (City) Implementing Agency: Alameda (City)

Project Name: Cross Alameda Trail (includes SRTS component)

Description: City of Alameda: between Webster St and Sherman St: construct a new trail with an on-street portion.

Air Quality Exempt Code: 3.02 - EXEMPT (40 CFR 93.126) - Bicycle and pedestrian facilities

Route: Post Mile From: Post Mile To: Toll Credits:

| | All funding in thousands of o | dollars | | | | | | |
|----------|-------------------------------|-------------|------------|------------|------------|------------|--------------|------------------|
| Phase | Fund Source | Prior Years | FY 2016/17 | FY 2017/18 | FY 2018/19 | FY 2019/20 | Future Years | Total Programmed |
| PSE | ATP-REG | \$ 226 | | | | | | \$ 226 |
| PSE | OTHER LOCAL | \$ 24 | | | | | | \$ 24 |
| PSE | SALESTAX-MEASURE | \$6 | | | | | | \$ 6 |
| CON | ATP-REG | \$ 2,005 | | | | | | \$ 2,005 |
| CON | OTHER LOCAL | \$ 207 | | | | | | \$ 207 |
| CON | SALESTAX-MEASURE | \$ 53 | | | | | | \$ 53 |
| Total Pr | ogrammed Funding: | \$ 2,521 | | | | | | \$ 2,521 |

TIP ID: **ALA050035** County: Alameda System: Local Road RTP ID: 240381 CTIPS ID: 20600003368

Sponsor: Alameda County Implementing Agency: Alameda County

Project Name: Cherryland/Ashland/CastroValley/Fairview SidwlkImp

Description: Cherryland, Ashland, Castro Valley, Fairview, San Lorenzo and other Unincorporated Areas of Alameda County: Sidewalk

improvements in the vicinity of Schools within unincorporated Alameda County area.

Air Quality Exempt Code: 3.02 - EXEMPT (40 CFR 93.126) - Bicycle and pedestrian facilities

Route: Post Mile From: Post Mile To: Toll Credits:

| | All funding in thousands | of dollars | | | | | | |
|----------|--------------------------|-------------|------------|------------|------------|------------|--------------|------------------|
| Phase | Fund Source | Prior Years | FY 2016/17 | FY 2017/18 | FY 2018/19 | FY 2019/20 | Future Years | Total Programmed |
| ENV | OTHER LOCAL | | \$ 24 | \$5 | | | | \$ 29 |
| PE | CMAQ | \$ 130 | | | | | | \$ 130 |
| PE | EARMARK | \$ 1,059 | | | | | | \$ 1,059 |
| PE | OTHER LOCAL | \$ 95 | | | | | | \$ 95 |
| PSE | ATP-REG | | | \$ 650 | | | | \$ 650 |
| PSE | OTHER LOCAL | | \$ 130 | \$ 75 | | | | \$ 205 |
| ROW | OTHER LOCAL | | \$ 25 | \$ 12 | | | | \$ 37 |
| CON | ATP-REG | \$ 858 | | | \$ 375 | | | \$ 1,233 |
| CON | CMAQ | \$ 300 | | | | | | \$ 300 |
| CON | EARMARK | \$ 3,330 | | | | | | \$ 3,330 |
| CON | OTHER LOCAL | \$ 369 | | | \$ 80 | | | \$ 449 |
| CON | RIP-TE | \$ 1,150 | | | | | | \$ 1,150 |
| Total Pr | ogrammed Funding: | \$ 7,291 | \$ 179 | \$ 742 | \$ 455 | | | \$ 8,667 |



Draft 2017 TIP S4 -87 June 17,2016

Alameda County

Bike/Pedestrian Projects

TIP ID: ALA150006 County: Alameda System: Local Road RTP ID: 240381 CTIPS ID: 20600005864

Sponsor: Alameda County Implementing Agency: Alameda County

Project Name: Be Oakland, Be Active

Description: Oakland: Citywide: Promote walking and cycling in 41 of Oakland Unified School District's most disdavantaged schools.

Air Quality Exempt Code: 4.12 - EXEMPT (40 CFR 93.126) - Transportation enhancement activities (except rehabilitation and operation of

historic transportation buildings, structures, or facilities)

Route: Post Mile From: Post Mile To: Toll Credits:

| | All funding in thousar | ids of dollars | | | | | | |
|----------------------------------|------------------------|----------------|------------|------------|------------|------------|--------------|------------------|
| Phase | Fund Source | Prior Years | FY 2016/17 | FY 2017/18 | FY 2018/19 | FY 2019/20 | Future Years | Total Programmed |
| CON | ATP-REG | \$ 988 | | | | | | \$ 988 |
| Total Programmed Funding: \$ 988 | | | | | | | \$ 988 | |

TIP ID: ALA150026 County: Alameda System: Local Road RTP ID: 240381 CTIPS ID: 20600005951

Sponsor: Alameda County Implementing Agency: Alameda County

Project Name: Safe Routes to School, Unincorporated Alameda Co.

Description: In Unincorporated Alameda County: Various schools: Bicycle and pedestrian education for children walking and biking to

school.

Air Quality Exempt Code: 4.02 - EXEMPT (40 CFR 93.126) - Grants for training and research programs

Route: Post Mile From: Post Mile To: Toll Credits:

| | All funding in thousands of dollars | | | | | | | |
|----------------------------------|-------------------------------------|-------------|------------|------------|------------|------------|--------------|------------------|
| Phase | Fund Source | Prior Years | FY 2016/17 | FY 2017/18 | FY 2018/19 | FY 2019/20 | Future Years | Total Programmed |
| CON | ATP-REG | \$ 668 | | | | | | \$ 668 |
| Total Programmed Funding: \$ 668 | | | | | | | \$ 668 | |

TIP ID: ALA150028 County: Alameda System: Local Road RTP ID: 240381 CTIPS ID: 20600005954

Sponsor: Alameda County Implementing Agency: Alameda County

Project Name: Ashland Avenue Bicycle/Ped Improvements

Description: Ashland, Unincorporated Alameda County: Ashland Avenue between E.Lewelling Blvd and East 14th St: Widen sidewalk,

Install Class II Bicycle lanes and ped lighting

Air Quality Exempt Code: 3.02 - EXEMPT (40 CFR 93.126) - Bicycle and pedestrian facilities

Route: Post Mile From: Post Mile To: Toll Credits: All funding in thousands of dollars FY 2016/17 FY 2017/18 FY 2018/19 FY 2019/20 Phase Fund Source Prior Years Future Years Total Programmed PE OTHER LOCAL \$ 105 \$ 105 CON ATP-REG \$ 708 \$ 708 OTHER LOCAL CON \$ 97 \$ 97 Total Programmed Funding: \$ 910 \$ 910

TIP ID: **ALA110033** County: Alameda System: Local Road RTP ID: 240393 CTIPS ID: 20600004908

Sponsor: Alameda County Transportation Commission (ACTC) Implementing Agency: Alameda County Transportation

Project Name: Alameda County Safe Routes to School

Description: Alameda County: Countywide SR2S Program including education & outreach in various K-12 schools, ridesharing, & project

development.

Air Quality Exempt Code: 4.02 - EXEMPT (40 CFR 93.126) - Grants for training and research programs

| | All funding in thousand | s of dollars | | | | | | |
|----------|-----------------------------------|--------------|------------|------------|------------|------------|--------------|------------------|
| Phase | Fund Source | Prior Years | FY 2016/17 | FY 2017/18 | FY 2018/19 | FY 2019/20 | Future Years | Total Programmed |
| CON | CMAQ | \$ 6,962 | \$ 1,073 | | | | | \$ 8,035 |
| CON | OTHER LOCAL | \$ 1,569 | \$ 140 | | | | | \$ 1,709 |
| CON | STP | \$ 1,400 | | | | | | \$ 1,400 |
| Total Pr | Total Programmed Funding: \$9,931 | | \$ 1,213 | | | | | \$ 11,144 |

Alameda County

Bike/Pedestrian Projects

TIP ID: ALA150008 County: Alameda System: Public Lands/Trails RTP ID: 240347 CTIPS ID: 20600005868

Sponsor: Alameda County Transportation Commission (ACTC) Implementing Agency: Alameda County Transportation

Project Name: East Bay Greenway

Description: Alameda County: BART alignment from Lake Merritt BART station to the South Hayward BART station. Install a primarily

Class I facility that generally follows BART alignment, a distance of approximately 16 miles.

Air Quality Exempt Code: 3.02 - EXEMPT (40 CFR 93.126) - Bicycle and pedestrian facilities

Route: Post Mile From: Post Mile To: Toll Credits:

| | All funding in thousands of | dollars | | | | | | |
|-----------|-----------------------------|-------------|------------|------------|------------|------------|--------------|------------------|
| Phase | Fund Source | Prior Years | FY 2016/17 | FY 2017/18 | FY 2018/19 | FY 2019/20 | Future Years | Total Programmed |
| ENV | ATP-ST | \$ 2,656 | | | | | | \$ 2,656 |
| ENV | SALESTAX-MEASURE | \$ 3,844 | | | | | | \$ 3,844 |
| PSE | RTP-LRP | | | | | | \$ 5,000 | \$ 5,000 |
| ROW | OTHER LOCAL | | | | \$ 1,250 | | | \$ 1,250 |
| CON | RTP-LRP | | | | | | \$ 25,000 | \$ 25,000 |
| CON-CE | RTP-LRP | | | | | | \$ 2,500 | \$ 2,500 |
| Total Pro | ogrammed Funding: | \$ 6,500 | | | \$ 1,250 | | \$ 32,500 | \$ 40,250 |

TIP ID: ALA150011 County: Alameda System: Local Road RTP ID: 21011 CTIPS ID: 20600005879

Sponsor: Albany Implementing Agency: Albany

Project Name: Complete Streets for San Pablo Ave/Buchanan St.

Description: Albany: San Pablo Ave and Buchanan St: Implement Complete Streets elements including curb extensions, high visibility

crosswalks, medians, pedestrian signals and gateway improvements

Air Quality Exempt Code: 3.02 - EXEMPT (40 CFR 93.126) - Bicycle and pedestrian facilities

Route: 123 Post Mile From: 4.764 Post Mile To: 5.171 Toll Credits:

| | All funding in thousand | ds of dollars | | | | | | |
|----------|----------------------------------|---------------|------------|------------|------------|------------|--------------|------------------|
| Phase | Fund Source | Prior Years | FY 2016/17 | FY 2017/18 | FY 2018/19 | FY 2019/20 | Future Years | Total Programmed |
| ENV | OTHER LOCAL | \$ 20 | | | | | | \$ 20 |
| PSE | ATP-ST | \$ 335 | | | | | | \$ 335 |
| PSE | OTHER LOCAL | \$ 65 | | | | | | \$ 65 |
| ROW | OTHER LOCAL | \$ 20 | | | | | | \$ 20 |
| CON | RTP-LRP | | | | | | \$ 3,087 | \$ 3,087 |
| Total Pr | Total Programmed Funding: \$ 440 | | | | | | \$ 3,087 | \$ 3,527 |

TIP ID: ALA130026 County: Alameda System: Local Road RTP ID: 240391 CTIPS ID: 20600005722

Sponsor: Berkeley Implementing Agency: Berkeley

Project Name: Shattuck Complete Streets and De-couplet

Description: Berkeley: Shattuck Ave, Shattuck Square and Berkeley Square from Allston Way to University Ave intersection: Reconfigure

travel lanes and parking, repair pavement and make other improvements

Air Quality Exempt Code: Non-Exempt NRS - NON-EXEMPT - Not Regionally Significant Project

Route: Post Mile From: Post Mile To: Toll Credits:

| | All funding in thousand | ds of dollars | | | | | | |
|----------|---------------------------------|---------------|------------|------------|------------|------------|--------------|------------------|
| Phase | Fund Source | Prior Years | FY 2016/17 | FY 2017/18 | FY 2018/19 | FY 2019/20 | Future Years | Total Programmed |
| PE | OTHER LOCAL | \$ 610 | | | | | | \$ 610 |
| CON | OTHER LOCAL | | \$ 375 | | | | | \$ 375 |
| CON | STP | | \$ 2,777 | | | | | \$ 2,777 |
| Total Pr | Total Programmed Funding: \$610 | | \$ 3,152 | | | | | \$ 3,762 |

TIP ID: ALA130028 County: Alameda System: Local Road RTP ID: 240381 CTIPS ID: 20600005732

Sponsor: Berkeley Implementing Agency: Berkeley

Project Name: Hearst Avenue Complete Streets

Description: In Berkeley: Hearst St from Shattuck Ave to Gayley/La Loma: Implement access and safety improvements to Downtown

Berkeley PDA for all modes, includes a road diet from Shattuck Ave to Euclid Ave
Air Quality Exempt Code: Non-Exempt NRS - NON-EXEMPT - Not Regionally Significant Project

Route: Post Mile From: Post Mile To: Toll Credits:

All funding in thousands of dollars Fund Source Prior Years FY 2016/17 FY 2017/18 FY 2018/19 FY 2019/20 Future Years Total Programmed Phase OTHER LOCAL \$ 545 \$ 545 CON OTHER LOCAL \$710 \$710 CON STP \$ 2,156 \$ 2,156 Total Programmed Funding: \$ 3.411 \$ 3.411

Alameda County

Bike/Pedestrian Projects

TIP ID: ALA130035 County: Alameda System: Public Lands/Trails RTP ID: 240381 CTIPS ID: 20600005834

Sponsor: Berkeley Implementing Agency: Berkeley

Project Name: Bay Trail Shoreline Access Staging Area Project

Description: City of Berkeley: Berkeley Marina, construct segment 3 of Bay Trail Extension, construct new public restroom, and renovate

existing public parking area and windsurf staging area.

Air Quality Exempt Code: 3.02 - EXEMPT (40 CFR 93.126) - Bicycle and pedestrian facilities

Route: 80 Post Mile From: Post Mile To: Toll Credits:

| | All funding in thousan | ds of dollars | | | | | | |
|----------|----------------------------------|---------------|------------|------------|------------|------------|--------------|------------------|
| Phase | Fund Source | Prior Years | FY 2016/17 | FY 2017/18 | FY 2018/19 | FY 2019/20 | Future Years | Total Programmed |
| PE | OTHER LOCAL | \$ 77 | | | | | | \$ 77 |
| PE | OTHER STATE | \$ 204 | | | | | | \$ 204 |
| CON | OTHER LOCAL | | \$ 903 | | | | | \$ 903 |
| CON | OTHER STATE | | \$ 456 | | | | | \$ 456 |
| CON | STP | | \$ 500 | | | | | \$ 500 |
| Total Pr | Total Programmed Funding: \$ 281 | | \$ 1,859 | | | | | \$ 2,140 |

TIP ID: ALA150005 County: Alameda System: Local Road RTP ID: 240197 CTIPS ID: 20600005863

Sponsor: Berkeley Implementing Agency: Berkeley

Project Name: LeConte Elementary Safe Routes to School Imps

Description: Berkeley: Shattuck Ave between Ward St and Russell St: Pedestrian crossing improvements near LeConte School.

Air Quality Exempt Code: 3.02 - EXEMPT (40 CFR 93.126) - Bicycle and pedestrian facilities

Route: Post Mile From: Post Mile To: Toll Credits:

| | All funding in thousan | ids of dollars | | | | | | |
|----------|----------------------------------|----------------|------------|------------|------------|------------|--------------|------------------|
| Phase | Fund Source | Prior Years | FY 2016/17 | FY 2017/18 | FY 2018/19 | FY 2019/20 | Future Years | Total Programmed |
| PSE | ATP-REG | \$ 82 | | | | | | \$ 82 |
| PSE | OTHER LOCAL | \$ 11 | | | | | | \$ 11 |
| CON | ATP-REG | \$ 600 | | | | | | \$ 600 |
| CON | OTHER LOCAL | \$ 78 | | | | | | \$ 78 |
| Total Pr | Total Programmed Funding: \$ 771 | | | | | | | \$ 771 |

TIP ID: ALA150048 County: Alameda System: Public Lands/Trails RTP ID: 240381 CTIPS ID: null

Sponsor: Berkeley Implementing Agency: Berkeley

Project Name: 9th St Bicycle Blvd Extension Pathway Ph II

Description: In Berkeley: Between the 9th Street Bicycle Boulevard (south of Heinz Avenue) and Murray Street: Install a shared-use path

Air Quality Exempt Code: 3.02 - EXEMPT (40 CFR 93.126) - Bicycle and pedestrian facilities

Route: Post Mile From: Post Mile To: Toll Credits:

| | All funding in thousands of | dollars | | | | | | |
|-----------|-----------------------------|-------------|------------|------------|------------|------------|--------------|------------------|
| Phase | Fund Source | Prior Years | FY 2016/17 | FY 2017/18 | FY 2018/19 | FY 2019/20 | Future Years | Total Programmed |
| ENV | ATP-ST | | \$ 20 | | | | | \$ 20 |
| ENV | OTHER LOCAL | | \$ 1 | | | | | \$ 1 |
| PSE | ATP-ST | | \$ 125 | | | | | \$ 125 |
| PSE | OTHER LOCAL | | \$7 | | | | | \$ 7 |
| CON | ATP-ST | | | \$ 705 | | | | \$ 705 |
| CON | OTHER LOCAL | | | \$ 37 | | | | \$ 37 |
| Total Pro | ogrammed Funding: | | \$ 153 | \$ 742 | | | | \$ 895 |

TIP ID: ALA130005 County: Alameda System: Local Road RTP ID: 240038 CTIPS ID: 20600005726

Sponsor: Dublin Implementing Agency: Dublin

Project Name: Dougherty Road widening

Description: Dublin: Dougherty Road from Sierra Lane to North City Limit: Widen from 4 lanes to 6 lanes

Air Quality Exempt Code: NON-EXEMPT

| | All funding in thousands of dollars | | EV 2046/47 | EV 2047/40 | FY 2018/19 | FV 2040/20 | | |
|----------|-------------------------------------|-------------|------------|------------|------------|------------|--------------|------------------|
| Phase | Fund Source | Prior Years | FY 2016/17 | FY 2017/18 | FY 2018/19 | FY 2019/20 | Future Years | Total Programmed |
| PE | OTHER LOCAL | \$ 2,150 | | | | | | \$ 2,150 |
| ROW | OTHER LOCAL | | \$ 1,240 | | | | | \$ 1,240 |
| CON | OTHER LOCAL | | | \$ 1,817 | | | | \$ 1,817 |
| CON | SALESTAX-MEASURE | | | \$ 13,783 | | | | \$ 13,783 |
| Total Pr | Total Programmed Funding: \$ 2,150 | | \$ 1,240 | \$ 15,600 | | | | \$ 18,990 |

Alameda County

Bike/Pedestrian Projects

TIP ID: ALA130006 County: Alameda System: Local Road RTP ID: 240250 CTIPS ID: 20600005729

Sponsor: Dublin Implementing Agency: Dublin

Project Name: Dublin Boulevard widening

Description: In Dublin: Dublin Blvd between Sierra Court and Dublin Court: Widenfrom 4 lanes to 6 lanes.

Air Quality Exempt Code: NON-EXEMPT

Route: Post Mile From: Post Mile To: Toll Credits:

| | All funding in thousands of o | dollars | | | | | | |
|-----------|----------------------------------|-------------|------------|------------|------------|------------|--------------|------------------|
| Phase | Fund Source | Prior Years | FY 2016/17 | FY 2017/18 | FY 2018/19 | FY 2019/20 | Future Years | Total Programmed |
| ENV | OTHER LOCAL | \$ 262 | | | | | | \$ 262 |
| PE | OTHER LOCAL | \$ 419 | | | | | | \$ 419 |
| ROW | OTHER LOCAL | | \$ 381 | | | | | \$ 381 |
| CON | OTHER LOCAL | | \$ 268 | | | | | \$ 268 |
| CON | SALESTAX-MEASURE | | \$ 3,000 | | | | | \$ 3,000 |
| Total Pro | Total Programmed Funding: \$ 681 | | \$ 3,649 | | | | | \$ 4,330 |

TIP ID: ALA150003 County: Alameda System: Local Road RTP ID: 21473 CTIPS ID: 20600005846

Sponsor: Dublin Implementing Agency: Dublin

Project Name: Dublin Blvd. - North Canyons Pkwy Extension

Description: Dublin: Between Dublin Boulevard and North Canyons Parkway: Build roadway extension

Air Quality Exempt Code: NON-EXEMPT

Route: Post Mile From: Post Mile To: Toll Credits:

| | All funding in thousands | of dollars | | | | | | |
|---------------------------|--------------------------|-------------|------------|------------|------------|------------|--------------|------------------|
| Phase | Fund Source | Prior Years | FY 2016/17 | FY 2017/18 | FY 2018/19 | FY 2019/20 | Future Years | Total Programmed |
| PE | OTHER LOCAL | | \$ 400 | | | | | \$ 400 |
| CON | RTP-LRP | | | | | | \$ 12,000 | \$ 12,000 |
| Total Programmed Funding: | | \$ 400 | | | | \$ 12,000 | \$ 12,400 | |

TIP ID: ALA110120 County: Alameda System: Local Road RTP ID: 240726 CTIPS ID: 20600005434

Sponsor: Livermore Implementing Agency: Livermore

Project Name: Livermore TOD Study at I-580/SR84

Description: In Livermore: Near I-580/SR84 I/C: Create a community-based transit-oriented development plan for local land uses and

access improvements to complement a planned Phase 1 extension of the BART system to Livermore

Air Quality Exempt Code: 4.01 - EXEMPT (40 CFR 93.126) - Planning and technical studies

Route: 580 Post Mile From: Post Mile To: Toll Credits:

| | All funding in thousands of dolla | ars | | | | | | |
|----------|-----------------------------------|-------------|------------|------------|------------|------------|--------------|------------------|
| Phase | Fund Source | Prior Years | FY 2016/17 | FY 2017/18 | FY 2018/19 | FY 2019/20 | Future Years | Total Programmed |
| PE | FED-DISC | | \$ 286 | | | | | \$ 286 |
| PE | OTHER LOCAL | | \$ 211 | | | | | \$ 211 |
| Total Pr | Total Programmed Funding: | | \$ 497 | | | | | \$ 497 |

TIP ID: **ALA150009** County: Alameda System: Local Road RTP ID: 240381 CTIPS ID: 20600005871

Sponsor: Livermore Implementing Agency: Livermore

Project Name: Livermore Marylin Avenue Safe Routes to School

Description: Livermore: Marylin Avenue Elementary School: Safe Routes to School infrastructure improvements surrounding Marylin

Avenue Elementary School.

Air Quality Exempt Code: 3.02 - EXEMPT (40 CFR 93.126) - Bicycle and pedestrian facilities

| | All funding in thousand | ds of dollars | | | | | | |
|-----------|----------------------------------|---------------|------------|------------|------------|------------|--------------|------------------|
| Phase | Fund Source | Prior Years | FY 2016/17 | FY 2017/18 | FY 2018/19 | FY 2019/20 | Future Years | Total Programmed |
| ENV | OTHER LOCAL | \$ 1 | | | | | | \$ 1 |
| PSE | ATP-REG | \$ 83 | | | | | | \$ 83 |
| PSE | OTHER LOCAL | \$ 11 | | | | | | \$ 11 |
| CON | ATP-REG | \$ 275 | | | | | | \$ 275 |
| CON | OTHER LOCAL | \$ 36 | | | | | | \$ 36 |
| Total Pro | Total Programmed Funding: \$ 405 | | | | | | | \$ 405 |

Alameda County

Bike/Pedestrian Projects

TIP ID: ALA110104 County: Alameda System: Local Road RTP ID: 21013 CTIPS ID: 20600005353

Caltrans

Sponsor: Metropolitan Transportation Commission (MTC) Implementing Agency:

Project Name: Bay Bridge Park

Description: Bay Bridge Park in Alameda County, in Oakland at the Oakland Touchdown of the new East Span of the Bay Bridge (Project

previously titled "SFOBB Gateway Park")

Air Quality Exempt Code: NON-EXEMPT

Route: 80 Post Mile From: 1.2 Post Mile To: 2.5 Toll Credits:

| | All funding in thousa | nds of dollars | | | | | | |
|----------|-----------------------|----------------|------------|------------|------------|------------|--------------|------------------|
| Phase | Fund Source | Prior Years | FY 2016/17 | FY 2017/18 | FY 2018/19 | FY 2019/20 | Future Years | Total Programmed |
| ENV | BT | \$ 2,000 | | | | | | \$ 2,000 |
| PSE | BT | \$ 2,500 | | | | | | \$ 2,500 |
| PSE | OTHER LOCAL | \$ 1,000 | | | | | | \$ 1,000 |
| CON | BT | | \$ 6,000 | | | | | \$ 6,000 |
| CON | OTHER LOCAL | | \$ 5,000 | | | | | \$ 5,000 |
| Total Pr | ogrammed Funding: | \$ 5.500 | \$ 11.000 | | | | | \$ 16,500 |

TIP ID: ALA130030 County: Alameda System: Local Road RTP ID: 240381 CTIPS ID: 20600005751

Sponsor: Metropolitan Transportation Commission (MTC) Implementing Agency: Caltrans

Project Name: Improved Bike/Ped Access to East Span of SFOBB

Description: In Oakland: In the vicinity of the East Span of the San Francisco-Oakland Bay Bridge: Construct improved bicycle and

pedestrian access. Project is phased.

Air Quality Exempt Code: 3.02 - EXEMPT (40 CFR 93.126) - Bicycle and pedestrian facilities

Route: Post Mile From: Post Mile To: Toll Credits:

| | All funding in thousan | ds of dollars | | | | | | |
|----------|-----------------------------------|---------------|------------|------------|------------|------------|--------------|------------------|
| Phase | Fund Source | Prior Years | FY 2016/17 | FY 2017/18 | FY 2018/19 | FY 2019/20 | Future Years | Total Programmed |
| ENV | BT | \$ 1,000 | | | | | | \$ 1,000 |
| PSE | BT | \$ 3,500 | | | | | | \$ 3,500 |
| CON | BT | | | | | \$ 2,000 | | \$ 2,000 |
| CON | RIP | | | | | | \$ 15,000 | \$ 15,000 |
| CON | ST-STP | | | | | | \$ 15,000 | \$ 15,000 |
| Total Pr | Total Programmed Funding: \$4,500 | | | | | \$ 2,000 | \$ 30,000 | \$ 36,500 |

TIP ID: ALA130027 County: Alameda System: Local Road RTP ID: 240386 CTIPS ID: 20600005734

Sponsor: Newark Implementing Agency: Newark

Project Name: Enterprise Drive Complete Streets and Road Diet

Description: Newark: Enterprise Drive between Filbert Street and approximately 350 feet west of Wells Avenue adjacent to the Dumbarton

Transit Oriented Development plan area: Implement Road Diet and rehabilitate pavement

Air Quality Exempt Code: Non-Exempt NRS - NON-EXEMPT - Not Regionally Significant Project

Route: Post Mile From: Post Mile To: Toll Credits:

| | All funding in thousan | ds of dollars | | | | | | |
|-----------|------------------------|---------------|------------|------------|------------|------------|-----------|----------------------|
| Phase | Fund Source | Prior Years | FY 2016/17 | FY 2017/18 | FY 2018/19 | FY 2019/20 | Future Ye | ars Total Programmed |
| PE | OTHER LOCAL | \$ 10 | | | | | | \$ 10 |
| ROW | OTHER LOCAL | \$2 | | | | | | \$ 2 |
| CON | OTHER LOCAL | | \$ 294 | | | | | \$ 294 |
| CON | STP | | \$ 454 | | | | | \$ 454 |
| Total Pro | ogrammed Funding: | \$ 12 | \$ 748 | | | | | \$ 760 |

TIP ID: ALA070039 County: Alameda System: Local Road RTP ID: 240347 CTIPS ID: 20600003991

Sponsor: Oakland Implementing Agency: Oakland

Project Name: Oakland Waterfront Bay Trail

Description: Oakland: From Emeryville border to San Leandro border; Construct new segments of the Bay Trail.

Air Quality Exempt Code: 3.02 - EXEMPT (40 CFR 93.126) - Bicycle and pedestrian facilities

| | All funding in thousands of | of dollars | | | | | | |
|-----------|-----------------------------------|-------------|------------|------------|------------|------------|--------------|------------------|
| Phase | Fund Source | Prior Years | FY 2016/17 | FY 2017/18 | FY 2018/19 | FY 2019/20 | Future Years | Total Programmed |
| PE | OTHER LOCAL | \$ 3,738 | | | | | | \$ 3,738 |
| PSE | OTHER LOCAL | \$ 230 | \$ 100 | \$ 100 | | | | \$ 430 |
| CON | CMAQ | \$ 899 | | | | | | \$ 899 |
| CON | OTHER FEDERAL | \$ 643 | | | | | | \$ 643 |
| CON | OTHER LOCAL | \$ 625 | \$ 200 | \$ 200 | | | | \$ 1,025 |
| CON | OTHER STATE | \$ 1,664 | | | | | | \$ 1,664 |
| CON | RTP-LRP | | | | | | \$ 30,000 | \$ 30,000 |
| Total Pro | Total Programmed Funding: \$7,799 | | \$ 300 | \$ 300 | | | \$ 30,000 | \$ 38,399 |

Alameda County

Bike/Pedestrian Projects

TIP ID: ALA110072 County: Alameda System: Local Road RTP ID: 240381 CTIPS ID: 20600005171

Sponsor: Oakland Oakland Implementing Agency:

Project Name: Lake Merritt Improvement Project

Description: In Oakland: Adjacent to Lake Merritt: Reconfigure roadways and construct paths, walls, structures, lighting, parking and

landscaping; no added capacity

Air Quality Exempt Code: 3.02 - EXEMPT (40 CFR 93.126) - Bicycle and pedestrian facilities

Post Mile From: Post Mile To: Toll Credits:

| | All funding in thousands | of dollars | | | | | | |
|----------|---------------------------|-------------|------------|------------|------------|------------|--------------|------------------|
| Phase | Fund Source | Prior Years | FY 2016/17 | FY 2017/18 | FY 2018/19 | FY 2019/20 | Future Years | Total Programmed |
| CON | EARMARK | | \$ 828 | | | | | \$ 828 |
| Total Pr | Total Programmed Funding: | | \$ 828 | | | | | \$ 828 |

TIP ID: ALA130003 County: Alameda System: Local Road RTP ID: 240227 CTIPS ID: 20600005361

Sponsor: Oakland Implementing Agency: Oakland

Project Name: Lake Merritt to Bay Trail Bike/Ped Bridge

Oakland: Over Embarcadero and UPRR tracks under I880 between the Estuary and Lake Merritt along the Channel: Description:

Construct ADA accessible bicycle pedestrian bridge to link Bay Trail to Lake Merritt.

3.02 - EXEMPT (40 CFR 93.126) - Bicycle and pedestrian facilities Air Quality Exempt Code: Post Mile From: Post Mile To:

All funding in thousands of dollars FY 2016/17 FY 2017/18 FY 2018/19 FY 2019/20 Phase Fund Source Prior Years Future Years Total Programmed OTHER LOCAL ENV \$ 833 \$ 833 PSE ATP-REG \$ 2,885 \$ 2.885 ROW ATP-REG \$ 325 \$ 325 OTHER STATE CON \$ 1,000 \$ 1,000 \$ 11,169 CON RTP-LRP \$ 11,169 Total Programmed Funding: \$ 4.043 \$ 11,169 \$ 16,212 \$ 1,000

TIP ID: ALA130014 County: Alameda System: Local Road RTP ID: 240381 CTIPS ID: 20600005674

Sponsor: Oakland Implementing Agency: Oakland

Project Name: 7th Street West Oakland Transit Village, Phase II

Description: In Oakland: On 7th Street between Wood Street and Peralta Street. Project includes road diet, bicycle lanes, sidewalk

enhancement, pedestrian amenities, traffic signal mods, street and pedestrian lights, storm drain system mods, and street

Toll Credits:

resurfacing

Route:

Air Quality Exempt Code: Non-Exempt NRS - NON-EXEMPT - Not Regionally Significant Project

Route: Post Mile From: Post Mile To: Toll Credits:

| | All funding in thousands of | dollars | | | | | | |
|----------|---------------------------------|-------------|------------|------------|------------|------------|--------------|------------------|
| Phase | Fund Source | Prior Years | FY 2016/17 | FY 2017/18 | FY 2018/19 | FY 2019/20 | Future Years | Total Programmed |
| PE | OTHER LOCAL | \$ 352 | | | | | | \$ 352 |
| CON | SALESTAX-MEASURE | | \$ 456 | | | | | \$ 456 |
| CON | STP | | \$ 3,288 | | | | | \$ 3,288 |
| Total Pr | Total Programmed Funding: \$352 | | \$ 3,744 | | | | | \$ 4,096 |

TIP ID: ALA130016 County: Alameda System: Local Road RTP ID: 240386 CTIPS ID: 20600005623

Sponsor: Oakland Implementing Agency: Oakland

Project Name: Oakland Complete Streets

In Oakland: Various federal aid eligible streets: Resurfacing and preventive maintenance including installation of ADA-Description:

compliant curb ramps, and installation (or reinstallation) of bikeway facilities recommended by the City's Bicycle Master Plan.

Air Quality Exempt Code 1.10 - EXEMPT (40 CFR 93.126) - Pavement resurfacing and/or rehabilitation

| | All funding in thousands | s of dollars | | | | | | |
|----------|--------------------------|--------------|------------|------------|------------|------------|--------------|------------------|
| Phase | Fund Source | Prior Years | FY 2016/17 | FY 2017/18 | FY 2018/19 | FY 2019/20 | Future Years | Total Programmed |
| PE | OTHER LOCAL | \$ 61 | | | | | | \$ 61 |
| PE | STP | \$ 467 | | | | | | \$ 467 |
| CON | OTHER LOCAL | \$ 439 | | | | | | \$ 439 |
| CON | STP | \$ 3,384 | | | | | | \$ 3,384 |
| Total Pr | ogrammed Funding: | \$ 4,351 | | | | | | \$ 4,351 |

Alameda County

Bike/Pedestrian Projects

TIP ID: ALA130017 County: Alameda System: Local Road RTP ID: 240381 CTIPS ID: 20600005659

Sponsor: Oakland Implementing Agency: Oakland

Project Name: Oakland - Peralta and MLK Blvd Streetscape Phase I

Description: Oakland: Peralta St from 3rd St to 36th St and MLK Jr. Blvd. from West Grand to 40th St: Phase 1 components include bike

lanes and racks, street lights, landscaping, new sidewalks and pedestrian amenities. Implement Road Diet on MLK Blvd

segment.

Air Quality Exempt Code: Non-Exempt NRS - NON-EXEMPT - Not Regionally Significant Project

Route: Post Mile From: Post Mile To: Toll Credits:

| | All funding in thousands of o | dollars | | | | | | |
|----------|-------------------------------|-------------|------------|------------|------------|------------|--------------|------------------|
| Phase | Fund Source | Prior Years | FY 2016/17 | FY 2017/18 | FY 2018/19 | FY 2019/20 | Future Years | Total Programmed |
| PE | OTHER LOCAL | \$ 480 | | | | | | \$ 480 |
| CON | CMAQ | \$ 5,452 | | | | | | \$ 5,452 |
| CON | SALESTAX-MEASURE | \$ 707 | | | | | | \$ 707 |
| Total Pr | rogrammed Funding: | \$ 6,639 | | | | | | \$ 6,639 |

TIP ID: ALA130024 County: Alameda System: Local Road RTP ID: 240381 CTIPS ID: 20600005593

Sponsor: Oakland Implementing Agency: Oakland

Project Name: Lakeside Complete Streets and Road Diet

Description: Oakland: Along Harrison Street and Lakeside Drive between 19th Street and Grand Avenue: implement road diet and install

bike and pedestrian facilities

Air Quality Exempt Code: Non-Exempt NRS - NON-EXEMPT - Not Regionally Significant Project

Route: Post Mile From: Post Mile To: Toll Credits:

| | All funding in thousands of o | dollars | | | | | | |
|-----------|-------------------------------|-------------|------------|------------|------------|------------|--------------|------------------|
| Phase | Fund Source | Prior Years | FY 2016/17 | FY 2017/18 | FY 2018/19 | FY 2019/20 | Future Years | Total Programmed |
| PE | OTHER LOCAL | \$ 965 | | | | | | \$ 965 |
| CON | CMAQ | \$ 4,754 | | | | | | \$ 4,754 |
| CON | OTHER LOCAL | \$ 3,340 | | | | | | \$ 3,340 |
| CON | SALESTAX-MEASURE | \$ 200 | | | | | | \$ 200 |
| CON | STP | \$ 4,446 | | | | | | \$ 4,446 |
| Total Pro | ogrammed Funding: | \$ 13,705 | | | | | | \$ 13,705 |

TIP ID: ALA150010 County: Alameda System: Local Road RTP ID: 240381 CTIPS ID: 20600005876

Sponsor: Oakland Implementing Agency: Oakland

Project Name: International Boulevard Improvement Project

Description: Oakland: International Boulevard and East 12th Street corridor from 1st Avenue to Durant Avenue: Install pedestrian scale

lighting along the corridor, repair sidewalk damage, and install curb ramps.

Air Quality Exempt Code: 1.18 - EXEMPT (40 CFR 93.126) - Lighting improvements

Route: Post Mile From: Post Mile To: Toll Credits:

| | All funding in thousands of | dollars | | | | | | |
|----------|----------------------------------|-------------|------------|------------|------------|------------|--------------|------------------|
| Phase | Fund Source | Prior Years | FY 2016/17 | FY 2017/18 | FY 2018/19 | FY 2019/20 | Future Years | Total Programmed |
| PSE | SALESTAX-MEASURE | \$ 279 | | | | | | \$ 279 |
| CON | ATP-ST | | \$ 2,481 | | | | | \$ 2,481 |
| CON | OTHER LOCAL | | \$ 3,494 | | | | | \$ 3,494 |
| CON | SALESTAX-MEASURE | | \$ 500 | | | | | \$ 500 |
| Total Pr | Total Programmed Funding: \$ 279 | | \$ 6,475 | | | | | \$ 6,754 |

TIP ID: ALA150012 County: Alameda System: Local Road RTP ID: 240381 CTIPS ID: 20600005880

Sponsor: Oakland Implementing Agency: Oakland

Project Name: Laurel Access to Mills, Maxwell Park and Seminary

Description: Oakland: MacArthur Boulevard from High St to Simmons St: Implement bicycle and pedestrian improvements

Air Quality Exempt Code: 5.01 - EXEMPT (40 CFR 93.127) - Intersection channelization projects

| | All funding in thousands of | dollars | | | | | | |
|----------|---------------------------------|-------------|------------|------------|------------|------------|--------------|------------------|
| Phase | Fund Source | Prior Years | FY 2016/17 | FY 2017/18 | FY 2018/19 | FY 2019/20 | Future Years | Total Programmed |
| PSE | SALESTAX-MEASURE | \$ 530 | | | | | | \$ 530 |
| ROW | SALESTAX-MEASURE | \$ 50 | | | | | | \$ 50 |
| CON | ATP-ST | | \$ 3,598 | | | | | \$ 3,598 |
| CON | SALESTAX-MEASURE | | \$ 39 | | | | | \$ 39 |
| Total Pr | Total Programmed Funding: \$580 | | \$ 3,637 | | | | | \$ 4,217 |

Alameda County

Bike/Pedestrian Projects

TIP ID: ALA150024 County: Alameda System: Local Road RTP ID: 240391 CTIPS ID: 20600005948

Sponsor: Oakland Implementing Agency: Oakland

Project Name: Oakland: High/Ygnacio/Courtland Bike/Ped Imprvmnts

Description: In Oakland: Intersection of High Street, Courtland Avenue and Ygnacio Avenue: Implement improvements for pedestrian and

bicyclist safety

Air Quality Exempt Code: 3.02 - EXEMPT (40 CFR 93.126) - Bicycle and pedestrian facilities

Route: Post Mile From: Post Mile To: \$129,382

| | All funding in thousan | ds of dollars | | | | | | |
|-----------------------------------|------------------------|---------------|------------|------------|------------|------------|--------------|------------------|
| Phase | Fund Source | Prior Years | FY 2016/17 | FY 2017/18 | FY 2018/19 | FY 2019/20 | Future Years | Total Programmed |
| PE | OTHER LOCAL | \$ 113 | | | | | | \$ 113 |
| CON | ATP-REG | \$ 1,128 | | | | | | \$ 1,128 |
| Total Programmed Funding: \$1,241 | | | | | | | \$ 1,241 | |

TIP ID: ALA150025 County: Alameda System: Local Road RTP ID: 240381 CTIPS ID: 20600005949

Sponsor: Oakland Implementing Agency: Oakland

Project Name: Oakland Safe Routes to Schools Various Locations

Description: In Oakland: At six school locations: Implement crossing and access improvements for pedestrians and bicyclist

Air Quality Exempt Code: 3.02 - EXEMPT (40 CFR 93.126) - Bicycle and pedestrian facilities

Route: Post Mile From: Post Mile To: Toll Credits: \$ 141,769 All funding in thousands of dollars FY 2016/17 FY 2017/18 FY 2018/19 FY 2019/20 Phase Fund Source OTHER LOCAL Prior Years Future Years Total Programmed \$ 260 \$ 260 CON ATP-REG \$ 1,236 \$ 1,236 \$ 1,496 Total Programmed Funding \$ 1.496

TIP ID: ALA150042 County: Alameda System: Local Road RTP ID: 240746 CTIPS ID: null

Sponsor: Oakland Implementing Agency: Oakland

Project Name: Oakland: Telegraph Ave Bike/Ped Imps and Road Diet

Description: HSIP7-04-014: In Oakland: Telegraph Ave from 29th to 45th St: Install crosswalk enhancements, painted bulb-outs, and

painted median refuges; from 29th to 41st St: Implement road diet with buffered bike lanes; Telegraph at 29th and 45th St:

modify signals

Air Quality Exempt Code: Non-Exempt NRS - NON-EXEMPT - Not Regionally Significant Project

Route: Post Mile From: Post Mile To: Toll Credits:

| | All funding in thousands of | dollars | | | | | | |
|----------|-----------------------------|-------------|------------|------------|------------|------------|--------------|------------------|
| Phase | Fund Source | Prior Years | FY 2016/17 | FY 2017/18 | FY 2018/19 | FY 2019/20 | Future Years | Total Programmed |
| PE | HSIP | | \$ 199 | | | | | \$ 199 |
| PE | OTHER LOCAL | | \$ 22 | | | | | \$ 22 |
| CON | HSIP | | \$ 1,145 | | | | | \$ 1,145 |
| CON | OTHER LOCAL | | \$ 127 | | | | | \$ 127 |
| Total Pr | ogrammed Funding: | | \$ 1 494 | | | | | \$ 1,494 |

TIP ID: ALA150043 County: Alameda System: Local Road RTP ID: 240746 CTIPS ID: null

Sponsor: Oakland Implementing Agency: Oakland

Project Name: Oakland: Shattuck and Claremont Bike/Ped Imps

Description: HSIP7-04-016 Oakland: On Claremont from Telegraph to Clifton: Implement road diet with bike lanes; Shattuck at 49th,

51St, 59th St, Alactraz: Construct crosswalk enhancements, RRFBs, bulb-out, and/or median refuges; at Shattuck/Alcatraz:

prot. left-turn

Air Quality Exempt Code: Non-Exempt NRS - NON-EXEMPT - Not Regionally Significant Project

| | All funding in thousand | s of dollars | | | | | | |
|-----------|-------------------------|--------------|------------|------------|------------|------------|--------------|------------------|
| Phase | Fund Source | Prior Years | FY 2016/17 | FY 2017/18 | FY 2018/19 | FY 2019/20 | Future Years | Total Programmed |
| PE | HSIP | | | \$ 181 | | | | \$ 181 |
| PE | OTHER LOCAL | | | \$ 20 | | | | \$ 20 |
| CON | HSIP | | | \$ 1,223 | | | | \$ 1,223 |
| CON | OTHER LOCAL | | | \$ 136 | | | | \$ 136 |
| Total Pro | ogrammed Funding: | | | \$ 1,560 | | | | \$ 1,560 |

Alameda County

Bike/Pedestrian Projects

TIP ID: ALA150044 County: Alameda System: Local Road RTP ID: 240381 CTIPS ID: null

Sponsor: Oakland Implementing Agency: Oakland

Project Name: 19th St BART to Lake Merritt Urban Greenway

Description: In Oakland: Between Broadway and Harrison Street: Improvements include sidewalk widening and bulbouts, ped crossing

improvements, bikelanes, new traffic signals and signal mods, street/ped lighting, signage, and landscape improvements.

Air Quality Exempt Code: 5.02 - EXEMPT (40 CFR 93.127) - Intersection signalization projects at individual intersections

Route: Post Mile From: Post Mile To: Toll Credits: \$525,670

| | All funding in thousan | ds of dollars | | | | | | |
|----------|------------------------|---------------|------------|------------|------------|------------|--------------|------------------|
| Phase | Fund Source | Prior Years | FY 2016/17 | FY 2017/18 | FY 2018/19 | FY 2019/20 | Future Years | Total Programmed |
| ENV | ATP-ST | | \$ 150 | | | | | \$ 150 |
| PSE | ATP-ST | | | \$ 550 | | | | \$ 550 |
| CON | ATP-ST | | | | \$ 3,883 | | | \$ 3,883 |
| CON | OTHER LOCAL | | | | \$ 100 | | | \$ 100 |
| Total Pr | ogrammed Funding: | | \$ 150 | \$ 550 | \$ 3,983 | | | \$ 4,683 |

TIP ID: ALA150047 County: Alameda System: Local Road RTP ID: 240381 CTIPS ID: null

Sponsor: Oakland Implementing Agency: Oakland

Project Name: Oakland: Telegraph Avenue Complete Streets

Description: In Oakland, on Telegraph Avenue between 20th St and 41st St, implement complete street project inc. road diet, buffered bike

lanes, ped crossing improvements, bulbouts, bus boarding islands, traffic signal improvements, and pavement repair.

Air Quality Exempt Code: Non-Exempt NRS - NON-EXEMPT - Not Regionally Significant Project

Route: Post Mile From: Post Mile To: Toll Credits: \$421,752

| Phase | All funding in thousands of doll Fund Source | ars Prior Years | FY 2016/17 | FY 2017/18 | FY 2018/19 | FY 2019/20 | Future Years | Total Programmed |
|----------|---|--------------------|------------|------------|------------|------------|--------------|------------------|
| ENV | ATP-REG | | \$ 175 | | | | | \$ 175 |
| PSE | ATP-REG | | | \$ 702 | | | | \$ 702 |
| CON | ATP-REG | | | | \$ 3,677 | | | \$ 3,677 |
| CON | OTHER LOCAL | | | | \$ 360 | | | \$ 360 |
| Total Pr | Total Programmed Funding: | | \$ 175 | \$ 702 | \$ 4,037 | | | \$ 4,914 |

TIP ID: **ALA991081** County: Alameda System: Local Road RTP ID: 230170 CTIPS ID: 20600000762

Sponsor: Oakland Implementing Agency: Oakland

Project Name: 42nd Ave. & High St. I-880 Access Improv.

Description: Oakland: Widening and re-alignment of local streets in the vicinity of the I-880/42nd & High interchange. Includes modified

traffic signals and intersection improvements.

Air Quality Exempt Code: NON-EXEMPT

Route: 77 Post Mile From: 27.4 Post Mile To: 28 Toll Credits:

| | All funding in thousands of | dollars | | | | | | |
|----------|-----------------------------|-------------|------------|------------|------------|------------|--------------|------------------|
| Phase | Fund Source | Prior Years | FY 2016/17 | FY 2017/18 | FY 2018/19 | FY 2019/20 | Future Years | Total Programmed |
| ENV | OTHER LOCAL | \$ 800 | | | | | | \$ 800 |
| PSE | RIP | \$ 1,000 | | | | | | \$ 1,000 |
| ROW | RIP | \$ 5,990 | | | | | | \$ 5,990 |
| CON | SALESTAX-MEASURE | | \$ 10,000 | | | | | \$ 10,000 |
| Total Pr | ogrammed Funding: | \$ 7,790 | \$ 10,000 | | | | | \$ 17,790 |

TIP ID: ALA090027 County: Alameda System: Local Road RTP ID: 22082 CTIPS ID: 20600004413

Sponsor: Port of Oakland Implementing Agency: Alameda County Transportation

Project Name: Port of Oakland: Roads, Rails and Tech (GoPort!)

Description: In Oakland: OAB: Implement Go Port! Program: (1)7th St. Grade Separation & Roadway Improvements, separating truck

traffic on 7th St from rail movements; (2) Middle Harbor Roadway Improvements; and (3) Port/Freight related ITS deployment

and coordination.

Air Quality Exempt Code: NON-EXEMPT

| | All funding in thousands of o | dollars | | | | | | |
|----------|-------------------------------|-------------|------------|------------|------------|------------|--------------|------------------|
| Phase | Fund Source | Prior Years | FY 2016/17 | FY 2017/18 | FY 2018/19 | FY 2019/20 | Future Years | Total Programmed |
| PE | OTHER LOCAL | | \$ 448 | | | | | \$ 448 |
| PE | SALESTAX-MEASURE | | \$ 24,552 | | | | | \$ 24,552 |
| ROW | OTHER LOCAL | | \$ 1,000 | | | | | \$ 1,000 |
| CON | OTHER LOCAL | | | \$ 2,000 | | | | \$ 2,000 |
| CON | RTP-LRP | | | | | | \$ 209,000 | \$ 209,000 |
| Total Pr | Total Programmed Funding: | | \$ 26,000 | \$ 2,000 | | | \$ 209,000 | \$ 237,000 |

Alameda County

Bike/Pedestrian Projects

TIP ID: ALA130008 County: Alameda System: Local Road RTP ID: 240386 CTIPS ID: 20600005695

Sponsor: San Leandro Implementing Agency: San Leandro

Project Name: San Leandro Boulevard Preservation

Description: San Leandro: San Leandro Blvd from Williams St to Hudson Ln: Pavement Preservation
Air Quality Exempt Code: 1.10 - EXEMPT (40 CFR 93.126) - Pavement resurfacing and/or rehabilitation

Route: Post Mile From: Post Mile To: Toll Credits:

| | All funding in thousan | ds of dollars | | | | | | |
|----------|-----------------------------------|---------------|------------|------------|------------|------------|--------------|------------------|
| Phase | Fund Source | Prior Years | FY 2016/17 | FY 2017/18 | FY 2018/19 | FY 2019/20 | Future Years | Total Programmed |
| PE | OTHER LOCAL | \$ 71 | | | | | | \$ 71 |
| CON | OTHER LOCAL | \$ 672 | | | | | | \$ 672 |
| CON | STP | \$ 804 | | | | | | \$ 804 |
| Total Pr | Total Programmed Funding: \$1,547 | | | | | | | \$ 1,547 |



Draft 2017 TIP S4 -97 June 17,2016

Alameda County

Bike/Pedestrian Projects

The page left Intentionally blank



Alameda County

Port, Freight and Rail Projects

TIP ID: ALA110046 County: Alameda System: Port/Freight-Rail RTP ID: 240024 CTIPS ID: 20600005081

Sponsor: Oakland Implementing Agency: Oakland

Project Name: Oakland Army Base Infrastructure Improvements

Description: In Oakland: At former Oakland Army Base: Implementing Army Base Infrastructure Master Plan including TCIF funded OHIT

improvements implemented by City of Oakland. For the related Port project, see ALA090026. Project also references RTP ID

22760

Air Quality Exempt Code: NON-EXEMPT

Route: Post Mile From: Post Mile To: Toll Credits:

| | All funding in thousands of o | dollars | | | | | | |
|----------|-------------------------------|-------------|------------|------------|------------|------------|--------------|------------------|
| Phase | Fund Source | Prior Years | FY 2016/17 | FY 2017/18 | FY 2018/19 | FY 2019/20 | Future Years | Total Programmed |
| ENV | OTHER LOCAL | \$ 4,269 | | | | | | \$ 4,269 |
| PE | OTHER LOCAL | \$ 3,770 | | | | | | \$ 3,770 |
| PE | FED-DISC | \$ 2,000 | | | | | | \$ 2,000 |
| PSE | OTHER LOCAL | \$ 3,000 | | | | | | \$ 3,000 |
| PSE | PRIVATE | \$ 13,200 | | | | | | \$ 13,200 |
| CON | OTHER LOCAL | \$ 18,000 | | | | | | \$ 18,000 |
| CON | PROP | \$ 176,341 | | | | | | \$ 176,341 |
| CON | RTP-LRP | | | | | | \$ 22,000 | \$ 22,000 |
| CON | SALESTAX-MEASURE | | \$ 5,000 | \$ 7,000 | \$ 17,000 | \$ 17,000 | | \$ 46,000 |
| Total Pr | ogrammed Funding: | \$ 220,580 | \$ 5,000 | \$ 7,000 | \$ 17,000 | \$ 17,000 | \$ 22,000 | \$ 288,580 |

TIP ID: ALA070054 County: Alameda System: Port/Freight-Rail RTP ID: 22425 CTIPS ID: 20600004082

Sponsor: Port of Oakland Implementing Agency: Alameda County Transportation

Project Name: California Inter-regional Rail Intermodal Study

Description: Port of Oakland: Study to determine the feasibility of a freight rail shuttle system between the Port and inland points in the

Central Valley.

Post Mile From:

Route:

Air Quality Exempt Code: 4.05 - EXEMPT (40 CFR 93.126) - Engineering to assess social, economic, and environmental effects of the

proposed action or alternatives to that action rom:

Post Mile To:

All funding in thousands of dollars FY 2016/17 Phase Fund Source Prior Years FY 2017/18 FY 2018/19 FY 2019/20 Future Years Total Programmed EARMARK \$ 984 SALESTAX-MEASURE PE \$ 250 \$ 250 \$ 1,234 \$1,234 Total Programmed Funding:

TIP ID: ALA090026 County: Alameda System: Port/Freight-Rail RTP ID: 22760 CTIPS ID: 20600004414

Sponsor: Port of Oakland Implementing Agency: Port of Oakland

Project Name: Outer Harbor Intermodal Terminals (OHIT)

Description: In Oakland: OHIT, a proposed intermodal rail complex, will be located on the former Oakland Army Base and adjacent land.

This listing only includes segments implemented by the Port of Oakland. For City of Oakland segments, see ALA110046.

Toll Credits:

Air Quality Exempt Code: NON-EXEMPT

Route: Post Mile From: Post Mile To: Toll Credits:

| | All funding in thousand | s of dollars | | | | | | |
|----------|--------------------------------------|--------------|------------|------------|------------|------------|--------------|------------------|
| Phase | Fund Source | Prior Years | FY 2016/17 | FY 2017/18 | FY 2018/19 | FY 2019/20 | Future Years | Total Programmed |
| ENV | OTHER LOCAL | \$ 100 | | | | | | \$ 100 |
| PSE | OTHER LOCAL | \$ 13,700 | | | | | | \$ 13,700 |
| CON | OTHER LOCAL | \$ 11,400 | | | | | | \$ 11,400 |
| CON | PROP | \$ 65,800 | | | | | | \$ 65,800 |
| CON | FED-DISC | \$ 15,000 | | | | | | \$ 15,000 |
| Total Pr | Total Programmed Funding: \$ 106,000 | | | | | | | \$ 106,000 |



Draft 2017 TIP S4 -99 June 17,2016

Alameda County

Port, Freight and Rail Projects

The page left Intentionally blank



Contra Costa County



Contra Costa County

State Highway Projects

TIP ID: CC-070053 County: Contra Costa System: State Highway RTP ID: 230206 CTIPS ID: 20600003784

Sponsor: Contra Costa Transportation Authority (CCTA)

Implementing Agency: Contra Costa Transportation Authority

Project Name: SR4: Balfour Road Interchange

Description: Brentwood: Balfour Road/SR4; Construct new interchange.

Air Quality Exempt Code: NON-EXEMPT

Route: 4 Post Mile From: Post Mile To: Toll Credits:

| | All funding in thousands of | dollars | | | | | | |
|-----------|-----------------------------|-------------|------------|------------|------------|------------|--------------|------------------|
| Phase | Fund Source | Prior Years | FY 2016/17 | FY 2017/18 | FY 2018/19 | FY 2019/20 | Future Years | Total Programmed |
| PE | ECCRFA | \$ 5,850 | | | | | | \$ 5,850 |
| ROW | SALESTAX-MEASURE | | \$ 14,750 | | | | | \$ 14,750 |
| CON | ECCRFA | | \$ 10,150 | | | | | \$ 10,150 |
| CON | OTHER LOCAL | | \$ 1,600 | | | | | \$ 1,600 |
| CON | SALESTAX-MEASURE | | \$ 14,050 | | | | | \$ 14,050 |
| Total Pro | ogrammed Funding: | \$ 5,850 | \$ 40,550 | | | | | \$ 46,400 |

TIP ID: CC-130046 County: Contra Costa System: State Highway RTP ID: 21205 CTIPS ID: 20600005791

Sponsor: Contra Costa Transportation Authority (CCTA) Implementing Agency: Contra Costa Transportation Authority

Project Name: I-680 / SR 4 Interchange Reconstruction - Phase 3

Description: In Pacheco: At the I 680/Route 4 interchange: Widen SR4 in the median to provide a third lane in each direction from Morello

Avenue to Port Chicago (SR242). Work includes widening of bridges within project limits.

Air Quality Exempt Code: NON-EXEMPT

Route: 4 Post Mile From: 20.2 Post Mile To: 22.2 Toll Credits:

| | All funding in thousands of | dollars | | | | | | |
|----------|-----------------------------|-------------|------------|------------|------------|------------|--------------|------------------|
| Phase | Fund Source | Prior Years | FY 2016/17 | FY 2017/18 | FY 2018/19 | FY 2019/20 | Future Years | Total Programmed |
| ENV | SALESTAX-MEASURE | \$ 2,780 | | | | | | \$ 2,780 |
| PSE | SALESTAX-MEASURE | | \$ 8,700 | | | | | \$ 8,700 |
| ROW | RIP | | | \$ 5,100 | | | | \$ 5,100 |
| ROW | SALESTAX-MEASURE | | \$ 7,000 | | | | | \$ 7,000 |
| CON | RTP-LRP | | | | | | \$ 34,700 | \$ 34,700 |
| CON | SALESTAX-MEASURE | | | \$ 6,810 | | | | \$ 6,810 |
| Total Pr | ogrammed Funding: | \$ 2,780 | \$ 15,700 | \$ 11,910 | | | \$ 34,700 | \$ 65,090 |

TIP ID: CC-050076 County: Contra Costa System: State Highway RTP ID: 22355 CTIPS ID: 20600003731

Sponsor: Richmond Implementing Agency: Contra Costa Transportation Authority

Project Name: I-80/Central Avenue Interchange Modification

Description: I-80/Central Ave; Ph1 Construct new signals and CMS's to redirect I-80 WB on-ramp traffic during weekend peak periods to I-

580. Ph2 connect Pierce to San Mateo to relocate signal at Pierce/Central Ave to the San Mateo/Central Ave intersection, and

other.

Air Quality Exempt Code: NON-EXEMPT

| | All funding in thousands of | dollars | | | | | | |
|-----------|-----------------------------|-------------|------------|------------|------------|------------|--------------|------------------|
| Phase | Fund Source | Prior Years | FY 2016/17 | FY 2017/18 | FY 2018/19 | FY 2019/20 | Future Years | Total Programmed |
| ENV | EARMARK | \$ 1,070 | | | | | | \$ 1,070 |
| ENV | SALESTAX-MEASURE | \$ 375 | | | | | | \$ 375 |
| PSE | SALESTAX-MEASURE | \$ 400 | | | | | | \$ 400 |
| ROW | RIP | | | | | | \$ 2,000 | \$ 2,000 |
| CON | EARMARK | | \$ 1,874 | | | | | \$ 1,874 |
| CON | RTP-LRP | | | | | | \$ 10,741 | \$ 10,741 |
| CON | SALESTAX-MEASURE | | \$ 1,800 | | | \$ 6,400 | | \$ 8,200 |
| Total Pro | ogrammed Funding: | \$ 1,845 | \$ 3,674 | | | \$ 6,400 | \$ 12,741 | \$ 24,660 |



Contra Costa County

State Highway Projects

TIP ID: CC-070035 County: Contra Costa System: State Highway RTP ID: 22360 CTIPS ID: 20600003766

Sponsor: Contra Costa Transportation Authority (CCTA) Implementing Agency: Contra Costa Transportation Authority

Project Name: Reconstruct I-80/San Pablo Dam Rd Interchange

Description: San Pablo: I-80/San Pablo Dam Rd I/C: Reconstruct I/C-relocating WB EI Portal on-ramp to the full I/C northwards, providing

access to McBryde through a new road from SPDR I/C, and replacing Riverside ped OC. CON is phased. Proj. also incl RTP

22360/21225

Air Quality Exempt Code: NON-EXEMPT

Route: 80 Post Mile From: Post Mile To: Toll Credits: \$802,900

| | All funding in thousands of o | dollars | | | | | | |
|----------|-------------------------------|-------------|------------|------------|------------|------------|--------------|------------------|
| Phase | Fund Source | Prior Years | FY 2016/17 | FY 2017/18 | FY 2018/19 | FY 2019/20 | Future Years | Total Programmed |
| ENV | SALESTAX-MEASURE | \$ 2,369 | | | | | | \$ 2,369 |
| PSE | BT | \$ 583 | | | | | | \$ 583 |
| PSE | OTHER LOCAL | \$ 2,417 | | | | | | \$ 2,417 |
| PSE | RTP-LRP | | | | | | \$ 1,936 | \$ 1,936 |
| PSE | SALESTAX-MEASURE | \$ 3,906 | | | | | | \$ 3,906 |
| ROW | BT | \$ 7,417 | | | | | | \$ 7,417 |
| ROW | RIP | | | \$ 9,200 | | | | \$ 9,200 |
| ROW | RTP-LRP | | | | | | \$ 4,254 | \$ 4,254 |
| ROW | SALESTAX-MEASURE | \$ 801 | | | | | | \$ 801 |
| CON | ATP-REG | \$ 2,000 | | | | | | \$ 2,000 |
| CON | OTHER LOCAL | \$ 583 | | | | \$ 7,100 | | \$ 7,683 |
| CON | RIP | \$ 15,000 | | | | | | \$ 15,000 |
| CON | RTP-LRP | | | | | | \$ 57,718 | \$ 57,718 |
| CON | SALESTAX-MEASURE | \$ 3,644 | | | | | | \$ 3,644 |
| Total Pr | ogrammed Funding: | \$ 38,720 | | \$ 9,200 | | \$ 7,100 | \$ 63,908 | \$ 118,928 |

TIP ID: CC-110066 County: Contra Costa System: State Highway RTP ID: 22400 CTIPS ID: 20600005268

Sponsor: Contra Costa Transportation Authority (CCTA) Implementing Agency: Contra Costa Transportation Authority

Project Name: SR 239 - New State Highway Study

Description: SR 239 between SR4 in Brentwood and I-205 in Tracy: Conduct environmental and design studies to create a new alignment

for SR239 and develop corridor improvements from Brentwood to Tracy.

Air Quality Exempt Code: 4.03 - EXEMPT (40 CFR 93.126) - Planning activities conducted pursuant to titles 23 and 49 U.S.C

Route: 239 Post Mile From: Post Mile To: Toll Credits:

| | All funding in thousands of dollars | | | | | | | |
|----------|-------------------------------------|-------------|------------|------------|------------|------------|--------------|------------------|
| Phase | Fund Source | Prior Years | FY 2016/17 | FY 2017/18 | FY 2018/19 | FY 2019/20 | Future Years | Total Programmed |
| PE | EARMARK | \$ 8,209 | \$ 4,697 | | | | | \$ 12,906 |
| PE | OTHER LOCAL | \$ 2,164 | \$ 1,174 | | | | | \$ 3,338 |
| PE | RTP-LRP | | | | | | \$ 13,000 | \$ 13,000 |
| Total Pr | Total Programmed Funding: \$10,373 | | \$ 5,871 | | | | \$ 13,000 | \$ 29,244 |

TIP ID: CC-010023 County: Contra Costa System: State Highway RTP ID: 21205 CTIPS ID: 20600002120

Sponsor: Contra Costa Transportation Authority (CCTA) Implementing Agency: Contra Costa Transportation Authority

Project Name: I-680/SR 4 I/C Reconstruction - Phases1, 2, 4 & 5

Description: At I-680/SR4: Reconstruct I-680/SR4 I/C, provide 2 lane direct connector from NB 680 to WB SR4 w/slip ramps at Pacheco

Blvd, and 2 lane direct EB SR4 to SB I-680. Phases 1, 2, 4 & 5. Env Doc covers all phases.

Air Quality Exempt Code: NON-EXEMPT

Route: 680 Post Mile From: 20.2 Post Mile To: 22.2 Toll Credits:

| | All funding in thousands of o | dollars | | | | | | |
|----------|-------------------------------|-------------|------------|------------|------------|------------|--------------|------------------|
| Phase | Fund Source | Prior Years | FY 2016/17 | FY 2017/18 | FY 2018/19 | FY 2019/20 | Future Years | Total Programmed |
| ENV | XGEN | \$ 320 | | | | | | \$ 320 |
| PSE | RTP-LRP | | | | | | \$ 20,649 | \$ 20,649 |
| PSE | SALESTAX-MEASURE | | | \$ 3,629 | | | \$ 4,462 | \$ 8,091 |
| ROW | RTP-LRP | | | | | | \$ 4,870 | \$ 4,870 |
| ROW | SALESTAX-MEASURE | | | | | \$ 500 | | \$ 500 |
| ROW | XGEN | \$ 236 | | | | | | \$ 236 |
| CON | RTP-LRP | | | | | | \$ 334,650 | \$ 334,650 |
| Total Pr | ogrammed Funding: | \$ 556 | | \$ 3,629 | | \$ 500 | \$ 364,631 | \$ 369,316 |



Contra Costa County

State Highway Projects

TIP ID: CC-050028 County: Contra Costa System: State Highway RTP ID: 22353 CTIPS ID: 20600003388

Sponsor: Contra Costa Transportation Authority (CCTA) Implementing Agency: Contra Costa Transportation Authority

Project Name: I-680 SB HOV Lane Completion

Description: Contra Costa County: I-680 from North Main Street to Livorna in the southbound direction: Construct a HOV lane

Air Quality Exempt Code: NON-EXEMPT

Route: 680 Post Mile From: Post Mile To: Toll Credits: \$637,388

| | All funding in thousands of o | dollars | | | | | | |
|----------|-------------------------------|-------------|------------|------------|------------|------------|--------------|------------------|
| Phase | Fund Source | Prior Years | FY 2016/17 | FY 2017/18 | FY 2018/19 | FY 2019/20 | Future Years | Total Programmed |
| ENV | BT | \$ 6,742 | | | | | | \$ 6,742 |
| PSE | BT | \$ 1,743 | | | | | | \$ 1,743 |
| ROW | BT | \$ 1,000 | | | | | | \$ 1,000 |
| CON | BT | | | | | \$ 4,700 | | \$ 4,700 |
| CON | RIP | | | | | \$ 15,557 | | \$ 15,557 |
| CON | SALESTAX-MEASURE | | | | | \$ 36,900 | | \$ 36,900 |
| CON | TOLLS | | | | | \$ 15,100 | | \$ 15,100 |
| Total Pr | ogrammed Funding: | \$ 9,485 | | | | \$ 72,257 | | \$ 81,742 |

TIP ID: CC-070022 County: Contra Costa System: State Highway RTP ID: 22351 CTIPS ID: 20600003753

Sponsor: Contra Costa Transportation Authority (CCTA) Implementing Agency: Contra Costa Transportation Authority

Project Name: I-680 NB HOV Lane Extension

Description: Walnut Creek/Pleasant Hill/Concord: On I-680 between Main St and SR242; Extend Northbound HOV lanes.

Air Quality Exempt Code: NON-EXEMPT

Route: 680 Post Mile From: 15.6 Post Mile To: 18.7 Toll Credits:

| | All funding in thousands of | dollars | | | | | | |
|----------|-----------------------------|-------------|------------|------------|------------|------------|--------------|------------------|
| Phase | Fund Source | Prior Years | FY 2016/17 | FY 2017/18 | FY 2018/19 | FY 2019/20 | Future Years | Total Programmed |
| ENV | SALESTAX-MEASURE | | | | \$ 2,000 | | | \$ 2,000 |
| PSE | SALESTAX-MEASURE | | | | \$ 4,000 | | | \$ 4,000 |
| ROW | SALESTAX-MEASURE | | | | \$ 1,000 | | | \$ 1,000 |
| CON | RTP-LRP | | | | | | \$ 41,000 | \$ 41,000 |
| Total Pr | Total Programmed Funding: | | \$ 7,000 | | | | \$ 41,000 | \$ 48,000 |



Draft 2017 TIP S4 -103 June 17,2016

Contra Costa County

State Highway Projects

The page left Intentionally blank



Contra Costa County

Local Road Projects

TIP ID: CC-070008 County: Contra Costa System: Local Road RTP ID: 22607 CTIPS ID: 20600003739

Sponsor: Antioch Implementing Agency: Antioch

Project Name: Laurel Road Extension

Description: Antioch: On Laurel Road between Hillcrest and SR4 Bypass; Construct new 4 lane divided extension.

Air Quality Exempt Code: NON-EXEMPT

Route: Post Mile From: Post Mile To: Toll Credits:

| | All funding in thousand | ds of dollars | | | | | | |
|----------|----------------------------------|---------------|------------|------------|------------|------------|--------------|------------------|
| Phase | Fund Source | Prior Years | FY 2016/17 | FY 2017/18 | FY 2018/19 | FY 2019/20 | Future Years | Total Programmed |
| ENV | OTHER LOCAL | \$ 300 | | | | | | \$ 300 |
| PSE | OTHER LOCAL | \$ 600 | | | | | | \$ 600 |
| ROW | OTHER LOCAL | | \$ 50 | | | | | \$ 50 |
| CON | RTP-LRP | | | | | | \$ 5,000 | \$ 5,000 |
| Total Pr | Total Programmed Funding: \$ 900 | | \$ 50 | | | | \$ 5,000 | \$ 5,950 |

TIP ID: CC-070009 County: Contra Costa System: Local Road RTP ID: 22607 CTIPS ID: 20600003740

Sponsor: Antioch Implementing Agency: Antioch

Project Name: Slatten Ranch Road Extension

Description: Antioch: On Slatten Ranch Road between Hillcrest Avenue to Wicklow Road; Construct new 4 lane road.

Air Quality Exempt Code: NON-EXEMPT

Route: 4 Post Mile From: Post Mile To: Toll Credits:

| | All funding in thousand | ds of dollars | | | | | | |
|---------|---------------------------------|---------------|------------|------------|------------|------------|--------------|------------------|
| Phase | Fund Source | Prior Years | FY 2016/17 | FY 2017/18 | FY 2018/19 | FY 2019/20 | Future Years | Total Programmed |
| ENV | OTHER LOCAL | \$ 50 | | | | | | \$ 50 |
| PSE | OTHER LOCAL | \$ 300 | | | | | | \$ 300 |
| CON | OTHER LOCAL | | | | \$ 1,000 | | | \$ 1,000 |
| Total P | Total Programmed Funding: \$350 | | | | \$ 1,000 | | | \$ 1,350 |

TIP ID: CC-070011 County: Contra Costa System: Local Road RTP ID: 230250 CTIPS ID: 20600003742

Sponsor: Brentwood Implementing Agency: Brentwood

Project Name: SR4/Brentwood Boulevard Widening - North (Phase I)

Description: Brentwood: Widen SR4/Brentwood Boulevard from 2 to 4 lanes; Phase I: From Havenwood Avenue to Homecoming Way,

including widening of bridge over Marsh Creek. traffic signal modifications, and utilities undergrounding.

Air Quality Exempt Code: NON-EXEMPT

Route: 4 Post Mile From: 39.4 Post Mile To: 39.6 Toll Credits:

| | All funding in thousan | ds of dollars | | | | | | |
|----------|---------------------------------|---------------|------------|------------|------------|------------|--------------|------------------|
| Phase | Fund Source | Prior Years | FY 2016/17 | FY 2017/18 | FY 2018/19 | FY 2019/20 | Future Years | Total Programmed |
| ENV | OTHER LOCAL | \$ 35 | | | | | | \$ 35 |
| PSE | OTHER LOCAL | | \$ 600 | | | | | \$ 600 |
| ROW | OTHER LOCAL | | \$ 169 | | | | | \$ 169 |
| CON | OTHER LOCAL | | \$ 5,892 | | | | | \$ 5,892 |
| Total Pr | Total Programmed Funding: \$ 35 | | \$ 6,661 | | | | | \$ 6,696 |

TIP ID: CC-070013 County: Contra Costa System: Local Road RTP ID: 230249 CTIPS ID: 20600003744

Sponsor: Brentwood Implementing Agency: Brentwood

Project Name: Lone Tree Way Undercrossing

Description: Brentwood: On Lone Tree Way at the UPRR track; Construct 6-lane grade separation undercrossing.

Air Quality Exempt Code: 1.01 - EXEMPT (40 CFR 93.126) - Railroad/highway crossing

| | All funding in thousands of dollars | | | | | | | |
|----------|-------------------------------------|-------------|------------|------------|------------|------------|--------------|------------------|
| Phase | Fund Source | Prior Years | FY 2016/17 | FY 2017/18 | FY 2018/19 | FY 2019/20 | Future Years | Total Programmed |
| PSE | OTHER LOCAL | \$ 2,010 | | | | | | \$ 2,010 |
| ROW | OTHER LOCAL | \$ 1,500 | | | | | | \$ 1,500 |
| CON | RTP-LRP | | | | | | \$ 15,480 | \$ 15,480 |
| Total Pr | Total Programmed Funding: \$ 3,510 | | | | | _ | \$ 15,480 | \$ 18,990 |

Contra Costa County

Local Road Projects

TIP ID: CC-070078 County: Contra Costa System: Local Road RTP ID: 22607 CTIPS ID: 20600004007

Sponsor: Brentwood Implementing Agency: Brentwood

Project Name: John Muir Parkway Extension: Ph. II

Description: Contra Costa County: John Muir Parkway northerly from Briones Valley Rd to a logical termini on Concord Avenue: Extend

roadway(1 lane + 1 bike lane per direction).

Air Quality Exempt Code: NON-EXEMPT

Route: Post Mile From: Post Mile To: Toll Credits:

| | All funding in thousan | ds of dollars | | | | | | |
|----------|-----------------------------------|---------------|------------|------------|------------|------------|--------------|------------------|
| Phase | Fund Source | Prior Years | FY 2016/17 | FY 2017/18 | FY 2018/19 | FY 2019/20 | Future Years | Total Programmed |
| ENV | OTHER LOCAL | \$ 150 | | | | | | \$ 150 |
| PSE | OTHER LOCAL | \$ 255 | | | | | | \$ 255 |
| CON | EARMARK | \$ 735 | | | | | | \$ 735 |
| CON | OTHER LOCAL | \$ 3,760 | | | | | | \$ 3,760 |
| Total Pr | Total Programmed Funding: \$4,900 | | | | | | | \$ 4,900 |

TIP ID: CC-130030 County: Contra Costa System: Local Road RTP ID: 240744 CTIPS ID: 20600005690

Sponsor: Clayton Implementing Agency: Clayton

Project Name: Clayton Various Streets Preservation

Description: Clayton: Keller Ridge Dr from Eagle Peak Ave to Elk Dr.: Rehabilitate roadway

Air Quality Exempt Code: 1.10 - EXEMPT (40 CFR 93.126) - Pavement resurfacing and/or rehabilitation

Route: Post Mile From: Post Mile To: Toll Credits:

| | All funding in thousands of dollars | | | | | | | |
|----------|-------------------------------------|-------------|------------|------------|------------|------------|--------------|------------------|
| Phase | Fund Source | Prior Years | FY 2016/17 | FY 2017/18 | FY 2018/19 | FY 2019/20 | Future Years | Total Programmed |
| PE | OTHER LOCAL | \$ 40 | | | | | | \$ 40 |
| CON | OTHER LOCAL | | \$ 51 | | | | | \$ 51 |
| CON | STP | | \$ 386 | | | | | \$ 386 |
| Total Pr | Total Programmed Funding: \$40 | | \$ 437 | | | | | \$ 477 |

TIP ID: **CC-070026** County: Contra Costa System: Local Road RTP ID: 98194 CTIPS ID: 20600003757

Sponsor: Concord Implementing Agency: Concord

Project Name: Commerce Avenue Extension

Description: Concord: Commerce Avenue over Pine Creek to Waterworld Parkway; Extend roadway.

Air Quality Exempt Code: NON-EXEMPT

Route: Post Mile From: Post Mile To: Toll Credits:

| | All funding in thousands of o | dollars | | | | | | |
|----------|----------------------------------|-------------|------------|------------|------------|------------|--------------|------------------|
| Phase | Fund Source | Prior Years | FY 2016/17 | FY 2017/18 | FY 2018/19 | FY 2019/20 | Future Years | Total Programmed |
| ENV | OTHER LOCAL | \$ 315 | | | | | | \$ 315 |
| ENV | XGEN | \$ 659 | | | | | | \$ 659 |
| PSE | OTHER LOCAL | \$ 150 | | | | | | \$ 150 |
| PSE | XGEN | \$ 510 | | | | | | \$ 510 |
| ROW | OTHER LOCAL | \$ 1,155 | | | | | | \$ 1,155 |
| CON | EARMARK | \$ 1,510 | | | | | | \$ 1,510 |
| CON | OTHER LOCAL | \$ 482 | | | | | | \$ 482 |
| CON | SALESTAX-MEASURE | \$ 3,719 | | | | | | \$ 3,719 |
| Total Pr | otal Programmed Funding: \$8,500 | | | | | | | \$ 8,500 |

TIP ID: CC-090023 County: Contra Costa System: Local Road RTP ID: 230212 CTIPS ID: 20600004309

Sponsor: Concord Implementing Agency: Concord

Project Name: Concord Clayton Road/Treat Blvd Intersection Imps.

Description: Concord: Clayton Rd and Treat Blvd: Constructing geometric improvements and upgrade traffic signal to improve operational

efficiency and increase capacity

Air Quality Exempt Code: NON-EXEMPT

| | All funding in thousands of | dollars | | | | | | |
|----------|------------------------------------|-------------|------------|------------|------------|------------|--------------|------------------|
| Phase | Fund Source | Prior Years | FY 2016/17 | FY 2017/18 | FY 2018/19 | FY 2019/20 | Future Years | Total Programmed |
| ENV | SALESTAX-MEASURE | \$ 120 | | | | | | \$ 120 |
| PSE | SALESTAX-MEASURE | \$ 160 | | | | | | \$ 160 |
| ROW | SALESTAX-MEASURE | \$ 300 | | | | | | \$ 300 |
| CON | OTHER LOCAL | \$ 800 | | | | | | \$ 800 |
| CON | SALESTAX-MEASURE | \$ 1,300 | | | | | | \$ 1,300 |
| Total Pr | Total Programmed Funding: \$ 2,680 | | | | | | | \$ 2,680 |



Contra Costa County

Local Road Projects

TIP ID: CC-090026 County: Contra Costa System: Local Road RTP ID: 98115 CTIPS ID: 20600004381

Sponsor: Concord Implementing Agency: Concord

Project Name: Ygnacio Valley/Kirker Pass Roads Widening

Description: Concord: Ygnacio Valley / Kirker Pass Roads from Michigan Boulevard to Cowell Road: widen from 4 lanes to 6 lanes

Air Quality Exempt Code: NON-EXEMPT

Route: Post Mile From: Post Mile To: Toll Credits:

| | All funding in thousands of | f dollars | | | | | | |
|----------|-----------------------------|-------------|------------|------------|------------|------------|--------------|------------------|
| Phase | Fund Source | Prior Years | FY 2016/17 | FY 2017/18 | FY 2018/19 | FY 2019/20 | Future Years | Total Programmed |
| PE | OTHER LOCAL | | \$ 800 | | | | | \$ 800 |
| ROW | OTHER LOCAL | | | | \$ 1,000 | | | \$ 1,000 |
| CON | RTP-LRP | | | | | | \$ 10,200 | \$ 10,200 |
| Total Pr | Total Programmed Funding: | | \$ 800 | | \$ 1,000 | | \$ 10,200 | \$ 12,000 |

TIP ID: CC-050030 County: Contra Costa System: Local Road RTP ID: 98198 CTIPS ID: 20600003390

Sponsor: Contra Costa County Implementing Agency: Contra Costa County

Project Name: Vasco Road Safety Improvements

Description: Contra Costa County: Vasco Road from Walnut Blvd to the Alameda/Contra Costa County line: widen road and place

concrete median barrier for 2.5 miles. Phase 1 completed a 1 mile widening segment. Phase 2 will extend median barrier for

1.5 miles.

Air Quality Exempt Code: NON-EXEMPT

Route: Post Mile From: Post Mile To: Toll Credits:

| | All funding in thousands | of dollars | | | | | | |
|-----------|--------------------------|-------------|------------|------------|------------|------------|--------------|------------------|
| Phase | Fund Source | Prior Years | FY 2016/17 | FY 2017/18 | FY 2018/19 | FY 2019/20 | Future Years | Total Programmed |
| PE | OTHER LOCAL | \$ 3,400 | \$ 1,000 | | | | | \$ 4,400 |
| ROW | OTHER LOCAL | \$ 100 | | | | | \$ 100 | \$ 200 |
| CON | EARMARK | \$ 496 | | | | | | \$ 496 |
| CON | OTHER LOCAL | | | | | \$ 1,500 | | \$ 1,500 |
| CON | RTP-LRP | | | | | | \$ 15,000 | \$ 15,000 |
| CON | ST-STP | \$ 635 | | | | | | \$ 635 |
| CON | STP | \$ 10,644 | | | | | | \$ 10,644 |
| CON | XGEN | \$ 654 | | | | | | \$ 654 |
| Total Pro | ogrammed Funding: | \$ 15,929 | \$ 1,000 | | | \$ 1,500 | \$ 15,100 | \$ 33,529 |

TIP ID: CC-070075 County: Contra Costa System: Local Road RTP ID: 230291 CTIPS ID: 20600004004

Sponsor: Contra Costa County Implementing Agency: Contra Costa County

Project Name: Kirker Pass Road NB Truck Climbing Lanes

Description: Unincorporated Contra Costa County: On Kirker Pass Road from Clearbrook Drive to approximately 1,000 feet beyond the

crest of Kirker Pass Road; Construct northbound truck climbing lane and paved shoulders

Air Quality Exempt Code: NON-EXEMPT

Route: Post Mile From: Post Mile To: Toll Credits:

| | All funding in thousands of | dollars | | | | | | |
|----------|-----------------------------------|-------------|------------|------------|------------|------------|--------------|------------------|
| Phase | Fund Source | Prior Years | FY 2016/17 | FY 2017/18 | FY 2018/19 | FY 2019/20 | Future Years | Total Programmed |
| PE | OTHER LOCAL | \$ 777 | | | | | | \$ 777 |
| PE | SALESTAX-MEASURE | \$ 2,438 | | | | | | \$ 2,438 |
| ROW | SALESTAX-MEASURE | | \$ 136 | | | | | \$ 136 |
| CON | OTHER LOCAL | | | | \$ 7,622 | | | \$ 7,622 |
| CON | RIP | | | | \$ 2,650 | | | \$ 2,650 |
| CON | SALESTAX-MEASURE | | | | \$ 3,777 | | | \$ 3,777 |
| Total Pr | otal Programmed Funding: \$ 3,215 | | \$ 136 | | \$ 14,049 | | | \$ 17,400 |

TIP ID: **CC-070081** County: Contra Costa System: Local Road RTP ID: 22607 CTIPS ID: 20600004010

Sponsor: Contra Costa County Implementing Agency: Contra Costa County

Project Name: Byron Highway - Vasco Road Connection

Description: Contra Costa County: between Byron Highway and Vasco Road: Construct an east-west connection road

Air Quality Exempt Code: NON-EXEMPT

| | All funding in thousands of dollars | | | | | | | |
|---------------------------|-------------------------------------|-------------|------------|------------|------------|------------|--------------|------------------|
| Phase | Fund Source | Prior Years | FY 2016/17 | FY 2017/18 | FY 2018/19 | FY 2019/20 | Future Years | Total Programmed |
| PE | OTHER LOCAL | | \$ 500 | | | | | \$ 500 |
| ROW | OTHER LOCAL | | | \$ 450 | | | | \$ 450 |
| CON | RTP-LRP | | | | | | \$ 3,700 | \$ 3,700 |
| Total Programmed Funding: | | | \$ 500 | \$ 450 | | | \$ 3,700 | \$ 4,650 |



Contra Costa County

Local Road Projects

TIP ID: CC-130004 County: Contra Costa System: Local Road RTP ID: 230693 CTIPS ID: 20600005585

Sponsor: Contra Costa County Implementing Agency: Contra Costa County

Project Name: Contra Costa County Various Streets & Road Preserv

Description: CC County: Pleasant Hill Road (northbound Rancho View Dr to Reliez Valley Rd), Vasco Road (Walnut Blvd to Frisk Creek

Bridge), and Byron Highway(Brentwood Blvd to Marsh Creek Rd): pavement preservation

Air Quality Exempt Code: 1.10 - EXEMPT (40 CFR 93.126) - Pavement resurfacing and/or rehabilitation

Route: Post Mile From: Post Mile To: Toll Credits:

| Phase | All funding in thousands | s of dollars Prior Years | FY 2016/17 | FY 2017/18 | FY 2018/19 | FY 2019/20 | Future Years | Total Programmed |
|----------|-----------------------------------|-----------------------------|------------|------------|------------|------------|--------------|------------------|
| PE | OTHER LOCAL | \$ 220 | | | | | | \$ 220 |
| CON | OTHER LOCAL | \$ 1,267 | | | | | | \$ 1,267 |
| CON | STP | \$ 1,941 | | | | | | \$ 1,941 |
| Total Pr | Total Programmed Funding: \$3,428 | | | | | | | \$ 3,428 |

TIP ID: **CC-150009** County: Contra Costa System: Local Road RTP ID: 230550 CTIPS ID: 20600005935

Sponsor: Contra Costa Transportation Authority (CCTA) Implementing Agency: City CarShare

Project Name: CCTA - Carshare 4 All

Description: Contra Costa and Alameda Counties: Richmond, El Cerrito, and Oakland: The program will expand carshare access at transit

locations. The expansion of round-trip carsharing services will reduce car usage, and improve the environment.

Air Quality Exempt Code: Non-Exempt NRS - NON-EXEMPT - Not Regionally Significant Project

Route: 80 Post Mile From: Post Mile To: Toll Credits:

| | All funding in thousands of o | dollars | | | | | | |
|-----------|-------------------------------|-------------|------------|------------|------------|------------|--------------|------------------|
| Phase | Fund Source | Prior Years | FY 2016/17 | FY 2017/18 | FY 2018/19 | FY 2019/20 | Future Years | Total Programmed |
| PE | CMAQ | | \$ 48 | | | | | \$ 48 |
| PE | OTHER LOCAL | | \$ 13 | | | | | \$ 13 |
| ROW | CMAQ | | \$ 26 | | | | | \$ 26 |
| ROW | OTHER LOCAL | | \$ 4 | | | | | \$ 4 |
| CON | CMAQ | | \$ 900 | | | | | \$ 900 |
| CON | OTHER LOCAL | | \$ 227 | | | | | \$ 227 |
| Total Pro | Total Programmed Funding: | | \$ 1,218 | | | | | \$ 1,218 |

TIP ID: CC-050075 County: Contra Costa System: Local Road RTP ID: 240386 CTIPS ID: 20600003730

Sponsor: Danville Implementing Agency: Danville

Project Name: Crow Canyon/Camino Tassajara Intersection Imps

Description: Danville: Camino Tassajara, fr Sycamore Valley Rd to Eastern Town limits & Crow Canyon, fr Camino Tassajara to Southern

town limits: pavement rehab incl. signal, drainage, spot Sidewalk, curb/gutter & improv. for ped/bike. Project will be done in

phases.

Air Quality Exempt Code: 1.10 - EXEMPT (40 CFR 93.126) - Pavement resurfacing and/or rehabilitation

Route: Post Mile From: Post Mile To: Toll Credits:

| | All founding in the consend | e of dellows | | | | | | |
|----------|-----------------------------------|--------------|------------|------------|------------|------------|----------------|------------------|
| DI | All funding in thousand | | FY 2016/17 | FY 2017/18 | FY 2018/19 | FY 2019/20 | Fortuna Walana | Total December 4 |
| Phase | Fund Source | Prior Years | F1 2010/17 | F1 2017/10 | F1 2016/19 | FT 2019/20 | Future Years | Total Programmed |
| PE | EARMARK | \$ 497 | | | | | | \$ 497 |
| PE | OTHER LOCAL | \$ 104 | | | | | | \$ 104 |
| ROW | OTHER LOCAL | \$ 5 | | | | | | \$ 5 |
| CON | EARMARK | \$ 3,597 | \$ 1,157 | | | | | \$ 4,754 |
| CON | OTHER LOCAL | \$ 581 | \$ 151 | | | | | \$ 732 |
| Total Pr | Total Programmed Funding: \$4,783 | | \$ 1,308 | | | | | \$ 6,091 |

TIP ID: CC-090001 County: Contra Costa System: Local Road RTP ID: 230693 CTIPS ID: 20600004218

Sponsor: Danville Implementing Agency: Danville

Project Name: Diablo Road Imps. - Green Valley to Avenida Neuva

Description: On Diablo Road: add EB left turn pocket at Clydesdale Dr; drainage improvements; replacement of 1300 LF retaining wall

between Green Valley Rd and Clydesdale Dr; overlay; replace guardrail.

Air Quality Exempt Code: 5.01 - EXEMPT (40 CFR 93.127) - Intersection channelization projects

Route: Post Mile From: Post Mile To: Toll Credits:

| | All funding in thousan | ds of dollars | | | | | | |
|----------|---------------------------------|---------------|------------|------------|------------|------------|--------------|------------------|
| Phase | Fund Source | Prior Years | FY 2016/17 | FY 2017/18 | FY 2018/19 | FY 2019/20 | Future Years | Total Programmed |
| ENV | OTHER LOCAL | \$ 200 | | | | | | \$ 200 |
| PSE | OTHER LOCAL | \$ 400 | | | | | | \$ 400 |
| ROW | OTHER LOCAL | \$ 60 | | | | | | \$ 60 |
| CON | OTHER LOCAL | | | | \$ 3,500 | | | \$ 3,500 |
| Total Pr | Total Programmed Funding: \$660 | | | | \$ 3,500 | | \$ 4,160 | |

June 17,2016

Contra Costa County

Local Road Projects

TIP ID: CC-130023 County: Contra Costa System: Local Road RTP ID: 240744 CTIPS ID: 20600005684

Sponsor: Danville Implementing Agency: Danville

Project Name: Danville Various Streets and Roads Preservation

Description: Danville: Sycamore Valley Road from Camino Ramon to San Ramon Valley Boulevard including the bus loop within the adjoining Park-and-Ride Lot, and El Cerro Boulevard from El Pintado Road to La Gonda Way: Pavement Rehabilitation

Air Quality Exempt Code: 1.10 - EXEMPT (40 CFR 93.126) - Pavement resurfacing and/or rehabilitation

Route: Post Mile From: Post Mile To: Toll Credits:

| | All funding in thousan | ds of dollars | | | | | | |
|----------|----------------------------------|---------------|------------|------------|------------|------------|--------------|------------------|
| Phase | Fund Source | Prior Years | FY 2016/17 | FY 2017/18 | FY 2018/19 | FY 2019/20 | Future Years | Total Programmed |
| PE | OTHER LOCAL | \$ 19 | | | | | | \$ 19 |
| PE | STP | \$ 140 | | | | | | \$ 140 |
| CON | OTHER LOCAL | | \$ 103 | | | | | \$ 103 |
| CON | STP | | \$ 793 | | | | | \$ 793 |
| Total Pr | Total Programmed Funding: \$ 159 | | \$ 896 | | | | • | \$ 1,055 |

TIP ID: CC-070063 County: Contra Costa System: Local Road RTP ID: 22610 CTIPS ID: 20600003794

Sponsor: East Bay Regional Park District (EBRPD) Implementing Agency: East Bay Regional Park District

Project Name: Atlas Road - New Bridge and Roadway Extension

Description: Richmond. Point Pinole Regional Shoreline; Extend Atlas road and construct new 2 lane road bridge with a separated

ped/bike trail across UPRR tracks.

Air Quality Exempt Code: NON-EXEMPT

Route: Post Mile From: Post Mile To: Toll Credits:

| | All funding in thousands of dollars | | | | | | | |
|----------|-------------------------------------|-------------|------------|------------|------------|------------|--------------|------------------|
| Phase | Fund Source | Prior Years | FY 2016/17 | FY 2017/18 | FY 2018/19 | FY 2019/20 | Future Years | Total Programmed |
| ENV | OTHER LOCAL | \$ 529 | | | | | | \$ 529 |
| PSE | OTHER LOCAL | \$ 1,588 | | | | | | \$ 1,588 |
| CON | OTHER LOCAL | \$ 7,326 | | | | | | \$ 7,326 |
| CON | SALESTAX-MEASURE | | \$ 1,141 | | | | | \$ 1,141 |
| Total Pr | Total Programmed Funding: \$9,442 | | \$ 1,141 | | | | | \$ 10,583 |

TIP ID: CC-130040 County: Contra Costa System: Local Road RTP ID: 230693 CTIPS ID: 20600005599

Sponsor: Hercules Implementing Agency: Hercules

Project Name: Hercules-Refugio Valley Road Pavement Preservation

Description: In Hercules: Refugio Valley Road from Sycamore Avenue to Redwood Road: Resurface roadway Air Quality Exempt Code: 1.10 - EXEMPT (40 CFR 93.126) - Pavement resurfacing and/or rehabilitation

Route: 80 Post Mile From: Post Mile To: Toll Credits:

| | All funding in thousa | inds of dollars | | | | | | | |
|-----------|-----------------------|-----------------|------------|------------|------------|------------|---|-------------|------------------|
| Phase | Fund Source | Prior Years | FY 2016/17 | FY 2017/18 | FY 2018/19 | FY 2019/20 | F | uture Years | Total Programmed |
| PE | OTHER LOCAL | \$ 30 | | | | | | | \$ 30 |
| CON | OTHER LOCAL | \$ 400 | | | | | | | \$ 400 |
| CON | STP | \$ 702 | | | | | | | \$ 702 |
| CON-CE | OTHER LOCAL | \$ 50 | | | | | | | \$ 50 |
| Total Pro | grammed Funding: | \$ 1,182 | | | | | | | \$ 1,182 |

TIP ID: CC-170004 County: Contra Costa System: Local Road RTP ID: 22425 CTIPS ID: null Sponsor: Metropolitan Transportation Commission (MTC) Implementing Agency: Contra Costa Transportation Authority

Project Name: Regional Planning Activities and PPM - CC County

Description: Contra Costa: Regional Planning Activities and Planning, Programming and Monitoring (PPM)

Air Quality Exempt Code: 4.03 - EXEMPT (40 CFR 93.126) - Planning activities conducted pursuant to titles 23 and 49 U.S.C

| | All funding in thousands of | of dollars | | | | | | |
|-----------|-----------------------------|-------------|------------|------------|------------|------------|--------------|------------------|
| Phase | Fund Source | Prior Years | FY 2016/17 | FY 2017/18 | FY 2018/19 | FY 2019/20 | Future Years | Total Programmed |
| ENV | RIP | | \$ 609 | \$ 455 | \$ 454 | | | \$ 1,518 |
| PE | OTHER LOCAL | | | \$ 563 | | | | \$ 563 |
| PE | STP | | | \$ 4,342 | | | | \$ 4,342 |
| Total Pro | ogrammed Funding: | \$ 609 | \$ 5,360 | \$ 454 | | | \$ 6,423 | |

Contra Costa County

Local Road Projects

TIP ID: CC-130020 County: Contra Costa System: Local Road RTP ID: 240744 CTIPS ID: 20600005639

Sponsor: Moraga Implementing Agency: Moraga

Project Name: Moraga Various Streets and Roads Preservation

Description: Moraga: Moraga Road from St Marys Road to Draeger Drive: Perform pavement base repairs; mill and place 2" asphalt

concrete; adjust utility frame to grade; install shoulder backing; replace striping and pavement legends and replace traffic

signal loops.

Air Quality Exempt Code: 1.10 - EXEMPT (40 CFR 93.126) - Pavement resurfacing and/or rehabilitation

Route: Post Mile From: Post Mile To: Toll Credits: \$81,322

| | All funding in thousands of | dollars | | | | | | |
|----------|---------------------------------|-------------|------------|------------|------------|------------|--------------|------------------|
| Phase | Fund Source | Prior Years | FY 2016/17 | FY 2017/18 | FY 2018/19 | FY 2019/20 | Future Years | Total Programmed |
| PE | SALESTAX-MEASURE | \$ 92 | | | | | | \$ 92 |
| CON | STP | \$ 709 | | | | | | \$ 709 |
| Total Pr | Total Programmed Funding: \$801 | | | | | | | \$ 801 |

TIP ID: **CC-130031** County: Contra Costa System: Local Road RTP ID: 240744 CTIPS ID: 20600005691

Sponsor: Oakley Implementing Agency: Oakley

Project Name: Oakley Various Streets and Roads Preservation

Description: Oakley: Various streets and roadways: Rehabilitate roadway including striping

Air Quality Exempt Code: 1.10 - EXEMPT (40 CFR 93.126) - Pavement resurfacing and/or rehabilitation

Route: Post Mile From: Post Mile To: Toll Credits: \$ 118,256 All funding in thousands of dollars FY 2016/17 FY 2017/18 FY 2018/19 FY 2019/20 Phase Fund Source Prior Years Future Years Total Programmed OTHER LOCAL \$ 134 \$ 134 CON STP \$ 1.031 \$ 1.031 Total Programmed Funding: \$ 1,165 \$ 1,165

TIP ID: CC-130015 County: Contra Costa System: Local Road RTP ID: 240744 CTIPS ID: 20600005632

Sponsor: Pinole Implementing Agency: Pinole

Project Name: Pinole - San Pablo Avenue Preservation

Description: Pinole: San Pablo Avenue from Pinole Shores Drive to Sunnyview Drive: Pavement Resurface, and miscellaneous concrete

repairs to curbs and gutter

Air Quality Exempt Code: 1.10 - EXEMPT (40 CFR 93.126) - Pavement resurfacing and/or rehabilitation

Route: 123 Post Mile From: Post Mile To: Toll Credits:

| | All funding in thousands of dollars | | | | | | | |
|----------|-------------------------------------|-------------|------------|------------|------------|------------|--------------|------------------|
| Phase | Fund Source | Prior Years | FY 2016/17 | FY 2017/18 | FY 2018/19 | FY 2019/20 | Future Years | Total Programmed |
| PE | OTHER LOCAL | \$ 45 | | | | | | \$ 45 |
| ROW | OTHER LOCAL | \$ 10 | | | | | | \$ 10 |
| CON | OTHER LOCAL | \$ 297 | | | | | | \$ 297 |
| CON | STP | \$ 453 | | | | | | \$ 453 |
| Total Pr | Total Programmed Funding: \$805 | | | | | | | \$ 805 |

TIP ID: CC-130005 County: Contra Costa System: Local Road RTP ID: 240744 CTIPS ID: 20600005610

Sponsor: Pleasant Hill Implementing Agency: Pleasant Hill

Project Name: Golf Club Rd Roundabout and Bike/Ped Improvements

Description: Pleasant Hill: Golf Club Rd from CC Canal Regional Trail to east of Old Quarry Rd, Old Quarry Rd from Golf Club Rd to

Chilpancingo Pkwy: Install bike/ped imprvmnts, construct roundabout, and rehab pavement; conduct Road diet along Old

Quarry Road segment

Air Quality Exempt Code: Non-Exempt NRS - NON-EXEMPT - Not Regionally Significant Project

Route: Post Mile From: Post Mile To: Toll Credits:

| | All funding in thousands | of dollars | | | | | | |
|----------|--------------------------|-------------|------------|------------|------------|------------|--------------|------------------|
| Phase | Fund Source | Prior Years | FY 2016/17 | FY 2017/18 | FY 2018/19 | FY 2019/20 | Future Years | Total Programmed |
| PE | CMAQ | \$ 498 | | | | | | \$ 498 |
| PE | OTHER LOCAL | \$ 100 | | | | | | \$ 100 |
| PE | STP | \$ 79 | | | | | | \$ 79 |
| ROW | OTHER LOCAL | \$ 100 | | | | | | \$ 100 |
| CON | CMAQ | \$ 3,622 | | | | | | \$ 3,622 |
| CON | OTHER LOCAL | \$ 544 | | | | | | \$ 544 |
| CON | STP | \$ 571 | | | | | | \$ 571 |
| Total Pr | ogrammed Funding: | \$ 5,514 | | | | | | \$ 5,514 |



Draft 2017 TIP S4 -110 June 17,2016

Contra Costa County

Local Road Projects

TIP ID: CC-130026 County: Contra Costa System: Local Road RTP ID: 240744 CTIPS ID: 20600005581

Sponsor: Richmond Implementing Agency: Richmond

Project Name: Richmond Local Streets and Roads Preservation

Description: Richmond: Various Streets and Roads: Rehabilitate pavement and install curb ramps

Air Quality Exempt Code: 1.10 - EXEMPT (40 CFR 93.126) - Pavement resurfacing and/or rehabilitation

Route: Post Mile From: Post Mile To: Toll Credits:

| | All funding in thousan | ds of dollars | | | | | | |
|----------|-----------------------------------|---------------|------------|------------|------------|------------|--------------|------------------|
| Phase | Fund Source | Prior Years | FY 2016/17 | FY 2017/18 | FY 2018/19 | FY 2019/20 | Future Years | Total Programmed |
| PE | OTHER LOCAL | \$ 300 | | | | | | \$ 300 |
| CON | OTHER LOCAL | \$ 393 | | | | | | \$ 393 |
| CON | STP | \$ 3,030 | | | | | | \$ 3,030 |
| Total Pr | Total Programmed Funding: \$3,723 | | | | | | | \$ 3,723 |

TIP ID: CC-090019 County: Contra Costa System: Local Road RTP ID: 240629 CTIPS ID: 20600004307

Sponsor: San Ramon Implementing Agency: San Ramon

Project Name: Bollinger Canyon Road Widening (Alcosta to SRVB)

Description: San Ramon: Bollinger Canyon Road between Alcosta Blvd and San Ramon Valley Blvd: Widen from six to eight lanes.

Project is phased.

Air Quality Exempt Code: NON-EXEMPT

Route: Post Mile From: Post Mile To: Toll Credits:

| | All funding in thousand | ds of dollars | | | | | | |
|----------|-----------------------------------|---------------|------------|------------|------------|------------|--------------|------------------|
| Phase | Fund Source | Prior Years | FY 2016/17 | FY 2017/18 | FY 2018/19 | FY 2019/20 | Future Years | Total Programmed |
| PE | OTHER LOCAL | \$ 1,756 | | | | | | \$ 1,756 |
| ROW | OTHER LOCAL | \$ 235 | | | | | | \$ 235 |
| CON | OTHER LOCAL | \$ 6,914 | \$ 1,707 | | | | | \$ 8,621 |
| Total Pr | Total Programmed Funding: \$8,905 | | \$ 1,707 | | | | | \$ 10,613 |

TIP ID: **CC-130033** County: Contra Costa System: Local Road RTP ID: 240744 CTIPS ID: 20600005643

Sponsor: Walnut Creek Implementing Agency: Walnut Creek

Project Name: Walnut Creek - North Main Street Preservation

Description: Walnut Creek: North Main Street from San Luis Road to Geary Road: Rehabilitate roadway and upgrade traffic signal

equipment to detect bicycles

Air Quality Exempt Code: 1.10 - EXEMPT (40 CFR 93.126) - Pavement resurfacing and/or rehabilitation

Route: Post Mile From: Post Mile To: Toll Credits:

| | All funding in thousand | s of dollars | | | | | | |
|----------|----------------------------------|--------------|------------|------------|------------|------------|--------------|------------------|
| Phase | Fund Source | Prior Years | FY 2016/17 | FY 2017/18 | FY 2018/19 | FY 2019/20 | Future Years | Total Programmed |
| PE | OTHER LOCAL | \$ 70 | | | | | | \$ 70 |
| CON | OTHER LOCAL | \$ 196 | | | | | | \$ 196 |
| CON | STP | \$ 655 | | | | | | \$ 655 |
| Total Pr | Total Programmed Funding: \$ 921 | | | | | | | \$ 921 |

TIP ID: CC-150018 County: Contra Costa System: Local Road RTP ID: 230550 CTIPS ID: null

Sponsor: Walnut Creek Implementing Agency: Walnut Creek

Project Name: Walnut Creek-Parking Guidance System Pilot

Description: Walnut Creek: Downtown core area: Implement Parking Guidance System connected to all public parking in downtown core

area.

Air Quality Exempt Code: 4.11 - EXEMPT (40 CFR 93.126) - Directional and informational signs

Route: Post Mile From: Post Mile To: Toll Credits:

| | All funding in thousands of dolla | ars | | | | | | |
|---------------------------|-----------------------------------|-------------|------------|------------|------------|------------|------------|---------------------|
| Phase | Fund Source | Prior Years | FY 2016/17 | FY 2017/18 | FY 2018/19 | FY 2019/20 | Future Yea | rs Total Programmed |
| CON | CMAQ | | \$ 783 | | | | | \$ 783 |
| CON | OTHER LOCAL | | \$ 150 | | | | | \$ 150 |
| Total Programmed Funding: | | | \$ 933 | | | | | \$ 933 |



Draft 2017 TIP S4 -111 June 17,2016

Contra Costa County

Local Road Projects

The page left Intentionally blank



Contra Costa County

Bike/Pedestrian Projects

TIP ID: CC-070046 County: Contra Costa System: State Highway RTP ID: 230218 CTIPS ID: 20600003777

Sponsor: El Cerrito Implementing Agency: El Cerrito

Project Name: Del Norte Area TOD Complete Street Imps

Description: El Cerrito del Norte BART Station Area: Complete Streets improvements to access, circulation and safety for bicyclists,

pedestrians, local and regional bus, rapid bus, and automobile connections to BART and TOD/PDA development

Air Quality Exempt Code: NON-EXEMPT

Route: 123 Post Mile From: Post Mile To: Toll Credits:

| _ | | | | | | | | |
|----------|-------------------------|---------------|------------|------------|------------|------------|--------------|------------------|
| | All funding in thousand | ds of dollars | | | | | | |
| Phase | Fund Source | Prior Years | FY 2016/17 | FY 2017/18 | FY 2018/19 | FY 2019/20 | Future Years | Total Programmed |
| ENV | OTHER LOCAL | \$ 750 | | | | | | \$ 750 |
| PSE | OTHER LOCAL | | | \$ 126 | | | | \$ 126 |
| PSE | RTP-LRP | | | | | | \$ 974 | \$ 974 |
| ROW | OTHER LOCAL | | | \$ 50 | | | | \$ 50 |
| CON | OTHER LOCAL | | | | \$ 883 | | | \$ 883 |
| CON | RTP-LRP | | | | | | \$ 6,817 | \$ 6,817 |
| Total Pr | rogrammed Funding: | \$ 750 | | \$ 176 | \$ 883 | | \$ 7,791 | \$ 9,600 |

TIP ID: CC-130006 County: Contra Costa System: Local Road RTP ID: 240744 CTIPS ID: 20600005670

Sponsor: Concord Implementing Agency: Concord

Project Name: Concord BART Station Bike/Ped Access Improvements

Description: Concord: Near the Downtown Concord BART Station: Implement bike/ped access improvements including road diets,

buffered bike lanes (0.7 mi), Class 2 bike lanes (0.6 mi), and Class 3 bike routes (0.1 mi), and improvements at three un-

signalized crosswalks

Air Quality Exempt Code: Non-Exempt NRS - NON-EXEMPT - Not Regionally Significant Project

Route: Post Mile From: Post Mile To: Toll Credits:

| | All funding in thousan | nds of dollars | | | | | | |
|-----------|------------------------|----------------|------------|------------|------------|------------|--------------|------------------|
| Phase | Fund Source | Prior Years | FY 2016/17 | FY 2017/18 | FY 2018/19 | FY 2019/20 | Future Years | Total Programmed |
| PSE | OTHER LOCAL | \$ 25 | | | | | | \$ 25 |
| PSE | RIP | \$ 188 | | | | | | \$ 188 |
| ROW | OTHER LOCAL | \$ 20 | | | | | | \$ 20 |
| CON | OTHER LOCAL | | \$ 131 | | | | | \$ 131 |
| CON | RIP | | \$ 1,007 | | | | | \$ 1,007 |
| Total Pro | ogrammed Funding: | \$ 233 | \$ 1,138 | | | | | \$ 1,371 |

TIP ID: **CC-130011** County: Contra Costa System: Local Road RTP ID: 240744 CTIPS ID: 20600005671

Sponsor: Concord Implementing Agency: Concord

Project Name: Detroit Avenue Bicycle and Pedestrian Improvements

Description: Concord: Detroit Ave between Clayton Rd and Monument Blvd: Complete Streets improvements including bike lanes and bike

routes; pavement rehabilitation; street lighting improvements; sidewalk gap closures; and all-way stop signs & x-walk/ADA

improvements.

Air Quality Exempt Code: 5.02 - EXEMPT (40 CFR 93.127) - Intersection signalization projects at individual intersections Route: Post Mile From: Post Mile To: Toll Credits:

| _ | | | | | | | | |
|----------|-----------------------------------|---------------|------------|------------|------------|------------|--------------|------------------|
| | All funding in thousand | ds of dollars | | | | | | |
| Phase | Fund Source | Prior Years | FY 2016/17 | FY 2017/18 | FY 2018/19 | FY 2019/20 | Future Years | Total Programmed |
| PE | CMAQ | \$ 198 | | | | | | \$ 198 |
| PE | OTHER LOCAL | \$ 75 | | | | | | \$ 75 |
| ROW | OTHER LOCAL | \$ 156 | | | | | | \$ 156 |
| CON | CMAQ | \$ 767 | | | | | | \$ 767 |
| CON | OTHER LOCAL | \$ 254 | | | | | | \$ 254 |
| CON | RIP | \$ 1,189 | | | | | | \$ 1,189 |
| Total Pr | Fotal Programmed Funding: \$2,639 | | | | | | | \$ 2,639 |

TIP ID: **CC-130012** County: Contra Costa System: Local Road RTP ID: 240744 CTIPS ID: 20600005628

Sponsor: Concord Implementing Agency: Concord

Project Name: Concord Various Street Preservation

Description: Concord: Concord Blvd (Port Chicago Hwy to 6th Street) and Arnold Industrial Way (Port Chicago Hwy to approximately 1100

ft westerly) Grind and replace the top 2.5" of asphalt concrete and upgrade sidewalk/curb ramps

Air Quality Exempt Code: 1.10 - EXEMPT (40 CFR 93.126) - Pavement resurfacing and/or rehabilitation

Route: Post Mile From: Post Mile To: Toll Credits:

| | All funding in thousand | ds of dollars | | | | | | |
|----------|-----------------------------------|---------------|------------|------------|------------|------------|--------------|------------------|
| Phase | Fund Source | Prior Years | FY 2016/17 | FY 2017/18 | FY 2018/19 | FY 2019/20 | Future Years | Total Programmed |
| PE | OTHER LOCAL | \$ 103 | | | | | | \$ 103 |
| ROW | OTHER LOCAL | \$ 42 | | | | | | \$ 42 |
| CON | OTHER LOCAL | \$ 225 | | | | | | \$ 225 |
| CON | STP | \$ 757 | | | | | | \$ 757 |
| Total Pr | Total Programmed Funding: \$1,127 | | | | | | | \$ 1,127 |



Draft 2017 TIP S4 -113 June 17,2016

Contra Costa County

Bike/Pedestrian Projects

TIP ID: CC-130013 County: Contra Costa System: Local Road RTP ID: 240367 CTIPS ID: 20600005629

Sponsor: Concord Implementing Agency: Concord

Project Name: Concord New and Upgraded Signals at Various Loc

Description: Concord: Various Locations: Upgrade existing traffic signals, install new traffic signals, and related improvements including

ADA upgrades. Includes installing an actuated Bike/Ped Traffic Signal at Oak Grove Rd at Sierra Rd. Project is phased

Air Quality Exempt Code: 5.02 - EXEMPT (40 CFR 93.127) - Intersection signalization projects at individual intersections Route: Post Mile From: Post Mile To: Toll Credits:

| | All funding in thousand | ls of dollars | | | | | | |
|----------|-------------------------|---------------|------------|------------|------------|------------|--------------|------------------|
| Phase | Fund Source | Prior Years | FY 2016/17 | FY 2017/18 | FY 2018/19 | FY 2019/20 | Future Years | Total Programmed |
| PE | CMAQ | \$ 101 | | | | | | \$ 101 |
| PE | OTHER LOCAL | \$ 46 | | | | | | \$ 46 |
| PE | HSIP | \$ 254 | | | | | | \$ 254 |
| CON | CMAQ | \$ 404 | | | | | | \$ 404 |
| CON | OTHER LOCAL | \$ 52 | | | | | | \$ 52 |
| CON | HSIP | \$ 1,573 | | | | | | \$ 1,573 |
| CON | OTHER LOCAL | \$ 204 | | | | | | \$ 204 |
| Total Pr | ogrammed Funding: | \$ 2,633 | | | | | | \$ 2,633 |

TIP ID: **CC-110084** County: Contra Costa System: Local Road RTP ID: 21225 CTIPS ID: 20600005493

Sponsor: Contra Costa County Implementing Agency: Contra Costa County

Project Name: Canal Road Bicycle and Pedestrian Facilites

Description: CC County: Canal Rd from Bailey Rd to Loftus Rd: Construct east and west bound bike lanes and close sidewalk gaps (2,350

ft in total length) on the north side of Canal Rd, other improvements include curb ramps, speed feedback signs, and road

striping

Air Quality Exempt Code: 3.02 - EXEMPT (40 CFR 93.126) - Bicycle and pedestrian facilities

Route: Post Mile From: Post Mile To: Toll Credits:

| | All funding in thousand | ds of dollars | | | | | | |
|-----------|------------------------------------|---------------|------------|------------|------------|------------|--------------|------------------|
| Phase | Fund Source | Prior Years | FY 2016/17 | FY 2017/18 | FY 2018/19 | FY 2019/20 | Future Years | Total Programmed |
| PE | CMAQ | \$ 250 | | | | | | \$ 250 |
| PE | OTHER LOCAL | \$ 523 | | | | | | \$ 523 |
| PE | SR2S | \$ 112 | | | | | | \$ 112 |
| ROW | OTHER LOCAL | \$ 44 | | | | | | \$ 44 |
| CON | CMAQ | \$ 750 | | | | | | \$ 750 |
| CON | OTHER LOCAL | \$ 622 | | | | | | \$ 622 |
| CON | SR2S | \$ 338 | | | | | | \$ 338 |
| Total Pro | Total Programmed Funding: \$ 2,640 | | | | | | | \$ 2,640 |

TIP ID: **CC-130001** County: Contra Costa System: Local Road RTP ID: 21225 CTIPS ID: 20600005538

Sponsor: Contra Costa County Implementing Agency: Contra Costa County

Project Name: Bailey Road-State Route 4 Interchange

Description: In Bay Point: At the Bailey Road-State Route 4 interchange; modify ramps and Bailey Road to improve bicycle and pedestrian

circulation. Project is phased.

Air Quality Exempt Code: 5.03 - EXEMPT (40 CFR 93.127) - Interchange reconfiguration projects

| | All funding in thousands of | dollars | | | | | | |
|----------|-----------------------------|-------------|------------|------------|------------|------------|--------------|------------------|
| Phase | Fund Source | Prior Years | FY 2016/17 | FY 2017/18 | FY 2018/19 | FY 2019/20 | Future Years | Total Programmed |
| ENV | OTHER LOCAL | \$ 270 | | | | | | \$ 270 |
| ENV | SALESTAX-MEASURE | \$ 445 | | | | | | \$ 445 |
| PSE | ATP-ST | | \$ 720 | | | | | \$ 720 |
| PSE | OTHER LOCAL | | \$ 190 | | | | | \$ 190 |
| ROW | OTHER LOCAL | | \$ 10 | | | | | \$ 10 |
| CON | ATP-ST | | | \$ 60 | \$ 3,380 | | | \$ 3,440 |
| CON | OTHER LOCAL | | | | \$ 120 | | | \$ 120 |
| Total Pr | ogrammed Funding: | \$ 715 | \$ 920 | \$ 60 | \$ 3,500 | | | \$ 5,195 |

Contra Costa County

Bike/Pedestrian Projects

TIP ID: CC-130003 County: Contra Costa System: Local Road RTP ID: 21225 CTIPS ID: 20600005542

Sponsor: Contra Costa County Implementing Agency: Contra Costa County

Project Name: Bailey Road Bike and Pedestrian Improvements

Bay Point: Bailey Rd from Willow Pass Rd to SR 4: Improve bicycle and pedestrian accessibility. Improvements will expand Description:

sidewalks and construct uniform bike lanes to create a corridor conducive to all modes of travel. Project is phased

Air Quality Exempt Code: 3.02 - EXEMPT (40 CFR 93.126) - Bicycle and pedestrian facilities

Post Mile From: Post Mile To: Toll Credits: Route:

| | All funding in thousand | s of dollars | | | | | | |
|-----------|---------------------------|--------------|------------|------------|------------|------------|--------------|------------------|
| Phase | Fund Source | Prior Years | FY 2016/17 | FY 2017/18 | FY 2018/19 | FY 2019/20 | Future Years | Total Programmed |
| PE | OTHER LOCAL | | | \$ 1,123 | | | | \$ 1,123 |
| ROW | OTHER LOCAL | | | | \$ 115 | | | \$ 115 |
| CON | OTHER LOCAL | | | | | \$ 500 | | \$ 500 |
| CON | RTP-LRP | | | | | | \$ 3,036 | \$ 3,036 |
| Total Pro | Total Programmed Funding: | | | \$ 1,123 | \$ 115 | \$ 500 | \$ 3,036 | \$ 4,774 |

TIP ID: CC-130027 County: Contra Costa System: Local Road RTP ID: 240367 CTIPS ID: 20600005645

Sponsor: Contra Costa County Implementing Agency: Contra Costa County

Project Name: Port Chicago Hwy/Willow Pass Rd Bike Ped Upgrades

Description: Bay Point: Near the intersection of Port Chicago Hwy and Willow Pass Rd: Install bike lane, sidewalk, curb and gutter,

bike/ped access improvements, and intersection channelization

Air Quality Exempt Code: 5.01 - EXEMPT (40 CFR 93.127) - Intersection channelization projects

Route: Post Mile From: Post Mile To: Toll Credits: \$ 129,749

| | All funding in thousands of dollars | | | | | | | |
|----------|-------------------------------------|-------------|------------|------------|------------|------------|--------------|------------------|
| Phase | Fund Source | Prior Years | FY 2016/17 | FY 2017/18 | FY 2018/19 | FY 2019/20 | Future Years | Total Programmed |
| PE | CMAQ | \$ 110 | | | | | | \$ 110 |
| PE | OTHER LOCAL | \$ 481 | | | | | | \$ 481 |
| CON | ATP-REG | \$ 800 | | | | | | \$ 800 |
| CON | CMAQ | \$ 331 | | | | | | \$ 331 |
| Total Pr | Total Programmed Funding: \$1,723 | | | | | | | \$ 1,723 |

TIP ID: CC-150010 County: Contra Costa System: Local Road RTP ID: 21225 CTIPS ID: 20600005944

Sponsor: Contra Costa County Implementing Agency: Contra Costa County

Project Name: CC County - Rio Vista Elementary Ped Connection

Description:

Description: Contra Costa County: On Pacifica Avenue between Mariners Cove Drive and Wharf Drive: Install sidewalks, bike lanes,

flashing beacons, speed feedback sign, retaining wall and drainage improvements and repair and widen pavement.

Air Quality Exempt Code: 3.02 - EXEMPT (40 CFR 93.126) - Bicycle and pedestrian facilities

Route: Post Mile From: Post Mile To: Toll Credits:

| | All funding in thousan | ids of dollars | | | | | | |
|----------|------------------------|----------------|------------|------------|------------|------------|--------------|------------------|
| Phase | Fund Source | Prior Years | FY 2016/17 | FY 2017/18 | FY 2018/19 | FY 2019/20 | Future Years | Total Programmed |
| ENV | OTHER LOCAL | \$ 25 | | | | | | \$ 25 |
| PSE | OTHER LOCAL | \$ 155 | | | | | | \$ 155 |
| ROW | OTHER LOCAL | | \$ 125 | | | | | \$ 125 |
| CON | ATP-ST | | \$ 40 | \$ 560 | | | | \$ 600 |
| Total Pr | ogrammed Funding: | \$ 180 | \$ 165 | \$ 560 | | | | \$ 905 |

TIP ID: RTP ID: 21225 CTIPS ID: 20600003798 CC-070067 County: Contra Costa System: Local Road

Contra Costa Transportation Authority

Sponsor: Contra Costa Transportation Authority (CCTA) Implementing Agency:

Project Name: Mokelumne Trail Bike/Ped Overcrossing

Brentwood: Construct a pedestrian and bicycle overcrossing near the Mokelumne Trail at State Route 4 in Brentwood. Air Quality Exempt Code: 3.02 - EXEMPT (40 CFR 93.126) - Bicycle and pedestrian facilities

Route: Post Mile From: 33.5 Post Mile To: 33.5 Toll Credits:

| | All funding in thousands of | | EV 0040/47 | EV 0047/40 | E)/ 0040/40 | E)/ 0040/00 | | |
|----------|-----------------------------|-------------|------------|------------|-------------|-------------|--------------|------------------|
| Phase | Fund Source | Prior Years | FY 2016/17 | FY 2017/18 | FY 2018/19 | FY 2019/20 | Future Years | Total Programmed |
| PE | SALESTAX-MEASURE | | \$ 600 | | | | | \$ 600 |
| ROW | ECCRFA | | | \$ 1,000 | | | | \$ 1,000 |
| CON | RTP-LRP | | | | | | \$ 4,500 | \$ 4,500 |
| Total Pr | Total Programmed Funding: | | \$ 600 | \$ 1,000 | _ | | \$ 4,500 | \$ 6,100 |



Contra Costa County

Bike/Pedestrian Projects

TIP ID: CC-130038 County: Contra Costa System: Local Road RTP ID: 240367 CTIPS ID: 20600005604

Sponsor: Danville Implementing Agency: Danville

Project Name: Vista Grande Street Pedestrian Improvements/SR2S

Description: Danville: Vista Grande Street between Camino Tassajara and Diablo Road/Vista Grande Elmentary School: Construct

separated asphalt concrete pathway and safety enhancements to provide direct ped/bike access to Vista Grande Elementary

Air Quality Exempt Code: 3.02 - EXEMPT (40 CFR 93.126) - Bicycle and pedestrian facilities

Route: 680 Post Mile From: Post Mile To: Toll Credits:

| Phase | All funding in thousand | ds of dollars Prior Years | FY 2016/17 | FY 2017/18 | FY 2018/19 | FY 2019/20 | Future Years | Total Programmed |
|----------|--------------------------------|------------------------------|------------|------------|------------|------------|--------------|------------------|
| PE | OTHER LOCAL | \$ 29 | | | | | | \$ 29 |
| CON | CMAQ | | \$ 157 | | | | | \$ 157 |
| CON | OTHER LOCAL | | \$ 21 | | | | | \$ 21 |
| Total Pr | Total Programmed Funding: \$29 | | \$ 178 | | | | | \$ 207 |

TIP ID: CC-170001 County: Contra Costa System: Local Road RTP ID: 22613 CTIPS ID: null

Sponsor: Danville Implementing Agency: Danville

Project Name: San Ramon Valley Blvd Lane Addition and Overlay

Description: In Danville: On San Ramon Blvd between Jewel Terrace and Podva Rd; Lane addition and rehabilitate roadway.

Air Quality Exempt Code: NON-EXEMPT

Route: Post Mile From: Post Mile To: Toll Credits:

| | All funding in thousands of d | dollars | | | | | | |
|-----------|-------------------------------|-------------|------------|------------|------------|------------|--------------|------------------|
| Phase | Fund Source | Prior Years | FY 2016/17 | FY 2017/18 | FY 2018/19 | FY 2019/20 | Future Years | Total Programmed |
| PE | OTHER LOCAL | | \$ 10 | | | | | \$ 10 |
| PE | SALESTAX-MEASURE | | \$ 20 | | | | | \$ 20 |
| PSE | SALESTAX-MEASURE | | \$ 67 | | | | | \$ 67 |
| ROW | SALESTAX-MEASURE | | \$ 30 | | | | | \$ 30 |
| CON | OTHER LOCAL | | \$ 35 | | | | | \$ 35 |
| CON | SALESTAX-MEASURE | | \$ 791 | | | | | \$ 791 |
| Total Pro | Total Programmed Funding: | | \$ 953 | | | | | \$ 953 |

TIP ID: CC-070033 County: Contra Costa System: Public Lands/Trails RTP ID: 21225 CTIPS ID: 20600003764

Sponsor: East Bay Regional Park District (EBRPD) Implementing Agency: East Bay Regional Park District

Project Name: Conta Costa Parks Bike/Ped Trail Improvements

Description: Contra Costa County: Various County Parks; Various bicycle and pedestrian trail improvements. Construction will be done in

different phases.

Air Quality Exempt Code: 3.02 - EXEMPT (40 CFR 93.126) - Bicycle and pedestrian facilities

Route: Post Mile From: Post Mile To: Toll Credits:

| | All funding in thousands of dollars | | | | | | | |
|----------|-------------------------------------|-------------|------------|------------|------------|------------|-------------------|---------------|
| Phase | Fund Source | Prior Years | FY 2016/17 | FY 2017/18 | FY 2018/19 | FY 2019/20 | Future Years Tota | al Programmed |
| ENV | EARMARK | \$ 32 | | | | | | \$ 32 |
| ENV | OTHER LOCAL | \$ 10 | | | | | | \$ 10 |
| PSE | OTHER LOCAL | \$ 30 | | | | | | \$ 30 |
| CON | EARMARK | \$ 567 | \$ 121 | | | | | \$ 688 |
| CON | OTHER LOCAL | \$ 160 | \$ 31 | | | | | \$ 191 |
| Total Pr | otal Programmed Funding: \$ 799 | | \$ 152 | | | | | \$ 951 |

TIP ID: CC-130049 County: Contra Costa System: Public Lands/Trails RTP ID: 240731 CTIPS ID: 20600005831

Sponsor: East Bay Regional Park District (EBRPD) Implementing Agency: East Bay Regional Park District

Project Name: Breuner Marsh Restoration and Public Access

Description: City of Richmond: Breuner Marsh at Point Pinole Regional Shoreline Park: Implement public access improvements including a

staging area and associated bicyle and pedestrian access improvements

Air Quality Exempt Code: 3.02 - EXEMPT (40 CFR 93.126) - Bicycle and pedestrian facilities

| | All funding in thousands of dollars | | | | | | | |
|----------|-------------------------------------|-------------|------------|------------|------------|------------|--------------|------------------|
| Phase | Fund Source | Prior Years | FY 2016/17 | FY 2017/18 | FY 2018/19 | FY 2019/20 | Future Years | Total Programmed |
| PE | OTHER LOCAL | \$ 2,000 | | | | | | \$ 2,000 |
| CON | OTHER FEDERAL | \$ 498 | | | | | | \$ 498 |
| CON | OTHER LOCAL | \$ 1,366 | | | | | | \$ 1,366 |
| CON | OTHER STATE | \$ 1,081 | | | | | | \$ 1,081 |
| CON | STP | \$ 1,000 | | | | | | \$ 1,000 |
| Total Pr | Total Programmed Funding: \$5,945 | | | | | | | \$ 5,945 |

Contra Costa County

Bike/Pedestrian Projects

TIP ID: CC-130050 County: Contra Costa System: Public Lands/Trails RTP ID: 240731 CTIPS ID: 20600005832

Sponsor: East Bay Regional Park District (EBRPD) Implementing Agency: East Bay Regional Park District

Project Name: SF Bay Trail, Pinole Shores to Bay Front Park

Description: Pinole: Between Pinole Shores and Bayfront Park, approximately 0.5-mile: Construct a section of the San Francisco Bay Trail.

Project is phased

Air Quality Exempt Code: 3.02 - EXEMPT (40 CFR 93.126) - Bicycle and pedestrian facilities

Route: Post Mile From: Post Mile To: Toll Credits:

| | All funding in thousands | s of dollars | | | | | | |
|----------|-----------------------------------|--------------|------------|------------|------------|------------|--------------|------------------|
| Phase | Fund Source | Prior Years | FY 2016/17 | FY 2017/18 | FY 2018/19 | FY 2019/20 | Future Years | Total Programmed |
| PE | OTHER LOCAL | \$ 310 | | | | | | \$ 310 |
| CON | ATP-REG | | \$ 4,000 | | | | | \$ 4,000 |
| CON | OTHER FEDERAL | \$ 1,312 | | | | | | \$ 1,312 |
| CON | OTHER LOCAL | \$ 179 | \$ 1,701 | | | | | \$ 1,880 |
| CON | STP | | \$ 120 | | | | | \$ 120 |
| Total Pr | otal Programmed Funding: \$ 1,801 | | \$ 5,821 | | | | | \$ 7,622 |

TIP ID: CC-130024 County: Contra Costa System: Public Lands/Trails RTP ID: 240744 CTIPS ID: 20600005641

Sponsor: El Cerrito Implementing Agency: El Cerrito

Project Name: Ohlone Greenway Station Area Bike/Ped Improvements

Description: El Cerrito: On Ohlone Greenway at El Cerrito del Norte & Plaza BART Stations & at intersections of Hill, Cutting, Central &

Fairmount, widen path & improve ped & bike facilities; at three nodes along length of Greenway, expand existing surveillance

system

Air Quality Exempt Code: 3.02 - EXEMPT (40 CFR 93.126) - Bicycle and pedestrian facilities

Route: Post Mile From: Post Mile To: Toll Credits:

| | All funding in thousan | ds of dollars | | | | | | |
|------------------------------------|------------------------|---------------|------------|------------|------------|------------|--------------|------------------|
| Phase | Fund Source | Prior Years | FY 2016/17 | FY 2017/18 | FY 2018/19 | FY 2019/20 | Future Years | Total Programmed |
| PE | CMAQ | \$ 473 | | | | | | \$ 473 |
| PE | OTHER LOCAL | \$ 62 | | | | | | \$ 62 |
| CON | CMAQ | \$ 2,995 | | | | | | \$ 2,995 |
| CON | OTHER LOCAL | \$ 389 | | | | | | \$ 389 |
| Total Programmed Funding: \$ 3,919 | | | | | | | \$ 3,919 | |

TIP ID: CC-130025 County: Contra Costa System: Local Road RTP ID: 230693 CTIPS ID: 20600005580

Sponsor: Martinez Implementing Agency: Martinez

Project Name: Martinez Various Streets and Roads Preservation

Description: Martinez: Various Streets and Roads: Rehab and perform preventative pavement maintenance to roadways and modify curb

ramps to meet current ADA standards

Air Quality Exempt Code: 1.10 - EXEMPT (40 CFR 93.126) - Pavement resurfacing and/or rehabilitation

Route: Post Mile From: Post Mile To: Toll Credits:

| | All funding in thousands | s of dollars | | | | | | |
|----------------------------------|--------------------------|--------------|------------|------------|------------|------------|--------------|------------------|
| Phase | Fund Source | Prior Years | FY 2016/17 | FY 2017/18 | FY 2018/19 | FY 2019/20 | Future Years | Total Programmed |
| PE | OTHER LOCAL | \$ 100 | | | | | | \$ 100 |
| CON | OTHER LOCAL | | \$ 162 | | | | | \$ 162 |
| CON | STP | | \$ 1,023 | | | | | \$ 1,023 |
| Total Programmed Funding: \$ 100 | | \$ 1,185 | | | | | \$ 1,285 | |

TIP ID: CC-130037 County: Contra Costa System: Local Road RTP ID: 240367 CTIPS ID: 20600005677

Sponsor: Moraga Implementing Agency: Moraga

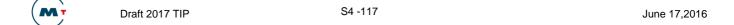
Project Name: Moraga Rd SRTS Bicycle and Ped Improvements

Description: In Moraga: On Moraga Road between Campolindo High School and St. Mary's Road: Install pedestrian and bicycle facilities,

including trails, sidewalks, crossings and bicycle facilities.

Air Quality Exempt Code: 3.02 - EXEMPT (40 CFR 93.126) - Bicycle and pedestrian facilities

| | All funding in thousands of dollars | | | | | | | |
|----------------------------------|-------------------------------------|-------------|------------|------------|------------|------------|--------------|------------------|
| Phase | Fund Source | Prior Years | FY 2016/17 | FY 2017/18 | FY 2018/19 | FY 2019/20 | Future Years | Total Programmed |
| PE | OTHER LOCAL | \$ 14 | | | | | | \$ 14 |
| CON | CMAQ | \$ 100 | | | | | | \$ 100 |
| CON | SALESTAX-MEASURE | \$ 13 | | | | | | \$ 13 |
| Total Programmed Funding: \$ 127 | | \$ 127 | | | | | | \$ 127 |



Contra Costa County

Bike/Pedestrian Projects

TIP ID: CC-070065 County: Contra Costa System: Local Road RTP ID: 94046 CTIPS ID: 20600003796

Sponsor: Oakley Implementing Agency: Oakley

Project Name: Main Street (Previously SR4) Realignment in Oakley

Description: Oakley: On Main St (previously State Route 4) from west of Vintage Parkway to east of 2nd St; Realign roadway, sidewalks,

curb, gutters, etc. including traffic calming and signals. No additional automobile travel lanes

Air Quality Exempt Code: 5.02 - EXEMPT (40 CFR 93.127) - Intersection signalization projects at individual intersections

Route: Post Mile From: Post Mile To: Toll Credits: \$292,200

| | All funding in thousan | ds of dollars | | | | | | |
|----------|---------------------------------|---------------|------------|------------|------------|------------|--------------|------------------|
| Phase | Fund Source | Prior Years | FY 2016/17 | FY 2017/18 | FY 2018/19 | FY 2019/20 | Future Years | Total Programmed |
| PE | OTHER LOCAL | \$ 300 | | | | | | \$ 300 |
| ROW | OTHER LOCAL | \$ 50 | | | | | | \$ 50 |
| CON | EARMARK | | \$ 1,461 | | | | | \$ 1,461 |
| CON | OTHER LOCAL | | \$ 500 | | | | | \$ 500 |
| Total Pr | Total Programmed Funding: \$350 | | \$ 1,961 | | | | | \$ 2,311 |

TIP ID: CC-130029 County: Contra Costa System: Local Road RTP ID: 240367 CTIPS ID: 20600005642

Sponsor: Pleasant Hill Implementing Agency: Pleasant Hill

Project Name: Boyd Road/Elinora Drive SRTS Sidewalk Installation

Description: Pleasant Hill: Along north side of Boyd Road (between Horten Ct and Liahona Ct) and east side of Elinora Dr (between

Gladys Dr to Gregory Ln): Install concrete sidewalk, new curb/gutter, driveway conform, ADA curb ramps, and landscape

mitigation work

Air Quality Exempt Code: 3.02 - EXEMPT (40 CFR 93.126) - Bicycle and pedestrian facilities

Route: Post Mile From: Post Mile To: Toll Credits:

| | All funding in thousands of dollars | | | | | | | |
|----------|-------------------------------------|-------------|------------|------------|------------|------------|--------------|------------------|
| Phase | Fund Source | Prior Years | FY 2016/17 | FY 2017/18 | FY 2018/19 | FY 2019/20 | Future Years | Total Programmed |
| PE | TDA | \$ 127 | | | | | | \$ 127 |
| CON | CMAQ | \$ 395 | | | | | | \$ 395 |
| CON | TDA | \$ 53 | | | | | | \$ 53 |
| Total Pr | Total Programmed Funding: \$ 575 | | | | | | | \$ 575 |

TIP ID: CC-150011 County: Contra Costa System: Local Road RTP ID: 21225 CTIPS ID: 20600005956

Sponsor: Pleasant Hill Implementing Agency: Pleasant Hill

Project Name: Contra Costa Blvd. Improvement (Beth to Harriet)

Description: HSIP5-04-015 In Pleasant Hill: On Contra Costa Blvd between Beth Drive and Harriet Drive: Installation of new sidewalk, bike

lanes, traffic signal, landscaping and street lighting.

Air Quality Exempt Code: 3.02 - EXEMPT (40 CFR 93.126) - Bicycle and pedestrian facilities

Route: Post Mile From: Post Mile To: Toll Credits:

| | All funding in thousand | ls of dollars | | | | | | |
|----------|-------------------------|---------------|------------|------------|------------|------------|--------------|------------------|
| Phase | Fund Source | Prior Years | FY 2016/17 | FY 2017/18 | FY 2018/19 | FY 2019/20 | Future Years | Total Programmed |
| PSE | OTHER LOCAL | \$ 144 | | | | | | \$ 144 |
| CON | ATP-REG | \$ 1,556 | | | | | | \$ 1,556 |
| CON | HSIP | \$ 900 | | | | | | \$ 900 |
| CON | OTHER LOCAL | \$ 262 | | | | | | \$ 262 |
| CON | TDA | \$ 90 | | | | | | \$ 90 |
| Total Pr | rogrammed Funding: | \$ 2.952 | | | | | | \$ 2,952 |

TIP ID: CC-110007 County: Contra Costa System: Local Road RTP ID: 240365 CTIPS ID: 20600004931

Sponsor: Richmond Implementing Agency: Richmond

Project Name: Richmond Transit Village: Nevin Imps BART-19th

Description: On Nevin Ave bet 19th St and the BART Station, ped and bicycle street enhancements incl reconstruction of east entrance to

the BART station, wide sidewalk, curb ramps, enhanced crosswalks, lighting, signage, trees, stairway, elevator and pedestrian

plaza.

Air Quality Exempt Code: 3.02 - EXEMPT (40 CFR 93.126) - Bicycle and pedestrian facilities

| Phase | All funding in thousand: Fund Source | s of dollars Prior Years | FY 2016/17 | FY 2017/18 | FY 2018/19 | FY 2019/20 | Future Years | Total Programmed |
|----------|---|-----------------------------|------------|------------|------------|------------|--------------|------------------|
| PE | OTHER LOCAL | \$ 615 | | | | | | \$ 615 |
| ROW | OTHER LOCAL | \$ 5 | | | | | | \$ 5 |
| CON | CMAQ | \$ 1,217 | | | | | | \$ 1,217 |
| CON | OTHER LOCAL | \$ 5,045 | | | | | | \$ 5,045 |
| CON | PROP | \$ 1,500 | | | | | | \$ 1,500 |
| Total Pr | Total Programmed Funding: \$8,382 | | | | | | | \$ 8,382 |



Contra Costa County

Bike/Pedestrian Projects

TIP ID: CC-130047 County: Contra Costa System: Local Road RTP ID: 240746 CTIPS ID: 20600005812

Sponsor: Richmond Implementing Agency: Richmond

Project Name: 37th Street Bicycle & Pedestrian Improvements

Description: Richmond: On 37th St from Cerritto Ave to Center Ave: Install bike lanes and pedestrian countdown heads and upgrade traffic

signals; On 37th from Barrett to Chanslor: Implement road diet with one lane each direction, center turn lane and bike lanes

Air Quality Exempt Code: Non-Exempt NRS - NON-EXEMPT - Not Regionally Significant Project

Route: Post Mile From: Post Mile To: Toll Credits: \$36,526

| | All funding in thousa | nds of dollars | | | | | | |
|----------|---------------------------------|----------------|------------|------------|------------|------------|--------------|------------------|
| Phase | Fund Source | Prior Years | FY 2016/17 | FY 2017/18 | FY 2018/19 | FY 2019/20 | Future Years | Total Programmed |
| PE | OTHER LOCAL | \$ 39 | | | | | | \$ 39 |
| ROW | OTHER LOCAL | \$ 5 | | | | | | \$ 5 |
| CON | HSIP | \$ 318 | | | | | | \$ 318 |
| CON | OTHER LOCAL | \$ 38 | | | | | | \$ 38 |
| Total Pr | Total Programmed Funding: \$400 | | | | | | | \$ 400 |

TIP ID: CC-150016 County: Contra Costa System: Local Road RTP ID: 21225 CTIPS ID: null

Sponsor: Richmond Implementing Agency: Richmond

Project Name: The Yellow Brick Road in Richmond's Iron Triangle

Description: Richmond: Various locations outlined in the Yellow Brick Road Plan: Implement bike/ped improvements

Air Quality Exempt Code: 3.02 - EXEMPT (40 CFR 93.126) - Bicycle and pedestrian facilities

Route: Post Mile From: Post Mile To: Toll Credits: \$106,901

| | All funding in thousands of | dollars | | | | | | |
|----------|-----------------------------|-------------|------------|------------|------------|------------|--------------|------------------|
| Phase | Fund Source | Prior Years | FY 2016/17 | FY 2017/18 | FY 2018/19 | FY 2019/20 | Future Years | Total Programmed |
| ENV | ATP-ST | | \$ 207 | | | | | \$ 207 |
| ENV | OTHER LOCAL | | \$7 | | | | | \$ 7 |
| PSE | ATP-ST | | \$ 725 | | | | | \$ 725 |
| PSE | OTHER LOCAL | | \$ 28 | | | | | \$ 28 |
| CON | ATP-ST | | | \$ 5,277 | | | | \$ 5,277 |
| CON | OTHER LOCAL | | | \$ 208 | | | | \$ 208 |
| Total Pr | ogrammed Funding: | | \$ 967 | \$ 5,485 | | | | \$ 6,452 |

TIP ID: CC-130032 County: Contra Costa System: Local Road RTP ID: 240744 CTIPS ID: 20600005678

Sponsor: San Pablo Implementing Agency: San Pablo

Project Name: San Pablo Avenue Bicycle and Ped Improvements

Description: San Pablo and Richmond: On San Pablo Avenue between Rumrill Blvd and Hilltop Drive: Construct sidewalks and bicycle

lanes, modify existing signals to accommodate new striping (no additional automobile travel lanes)

Air Quality Exempt Code: 3.02 - EXEMPT (40 CFR 93.126) - Bicycle and pedestrian facilities

Route: Post Mile From: Post Mile To: Toll Credits: \$685,677

| | All funding in thousands of dollars | | | | | | | |
|----------------------------------|-------------------------------------|-------------|------------|------------|------------|------------|--------------|------------------|
| Phase | Fund Source | Prior Years | FY 2016/17 | FY 2017/18 | FY 2018/19 | FY 2019/20 | Future Years | Total Programmed |
| PE | OTHER LOCAL | \$ 845 | | | | | | \$ 845 |
| CON | CMAQ | | \$ 5,978 | | | | | \$ 5,978 |
| Total Programmed Funding: \$ 845 | | \$ 5,978 | | | | | \$ 6,823 | |

TIP ID: CC-150017 County: Contra Costa System: Local Road RTP ID: 21225 CTIPS ID: null

Sponsor: San Pablo Implementing Agency: San Pablo

Project Name: Rumrill Blvd Complete Streets Improvements

Draft 2017 TIP

Description: In San Pablo: Along Rumrill Boulevard between San Pablo Avenue to the North and Costa Avenue to the South; Complete

Streets Improvements and road diet

Air Quality Exempt Code: Non-Exempt NRS - NON-EXEMPT - Not Regionally Significant Project

Route: Post Mile From: Post Mile To: Toll Credits:

| | All funding in thousands o | f dollars | | | | | | |
|-----------|----------------------------|-------------|------------|------------|------------|------------|--------------|------------------|
| Phase | Fund Source | Prior Years | FY 2016/17 | FY 2017/18 | FY 2018/19 | FY 2019/20 | Future Years | Total Programmed |
| ENV | OTHER LOCAL | | \$ 100 | | | | | \$ 100 |
| PSE | ATP-REG | | | \$ 300 | | | | \$ 300 |
| PSE | OTHER LOCAL | | | \$ 200 | | | | \$ 200 |
| CON | ATP-REG | | | | \$ 4,010 | | | \$ 4,010 |
| CON | OTHER LOCAL | | | | \$ 300 | | | \$ 300 |
| CON | PRIVATE | | | | \$ 700 | | | \$ 700 |
| Total Pro | ogrammed Funding: | | \$ 100 | \$ 500 | \$ 5,010 | | | \$ 5,610 |

S4 -119





June 17,2016

Contra Costa County

Bike/Pedestrian Projects

The page left Intentionally blank



Marin County



Marin County

State Highway Projects

TIP ID: MRN050034 County: Marin System: State Highway RTP ID: 240691 CTIPS ID: 20600003807

Sponsor: Transportation Authority of Marin (TAM) Implementing Agency: Transportation Authority of Marin

US 101 HOV Lanes - Marin-Sonoma Narrows (Marin)

Description: Marin and Sonoma Counties: From SR 37 in Novato to Old Redwood Highway in Petaluma; Convert expressway to freeway

and widen to 6 lanes for HOV lanes. Air Quality Exempt Code:

NON-EXEMPT

Route: 101 Post Mile From: 0 Post Mile To: 7.5 Toll Credits:

| | All funding in thousands | of dollars | | | | | | |
|-----------|--------------------------|-------------|------------|------------|------------|------------|--------------|------------------|
| Phase | Fund Source | Prior Years | FY 2016/17 | FY 2017/18 | FY 2018/19 | FY 2019/20 | Future Years | Total Programmed |
| ENV | EARMARK | \$ 842 | | | | | | \$ 842 |
| ENV | IIP | \$ 9,600 | | | | | | \$ 9,600 |
| ENV | TCRP | \$ 9,410 | | | | | | \$ 9,410 |
| PSE | IIP | \$ 13 | | | | | | \$ 13 |
| PSE | RIP | \$ 8,897 | | | | | | \$ 8,897 |
| PSE | TCRP | \$ 8,770 | | | | | | \$ 8,770 |
| ROW-CT | IIP | \$ 265 | | | | | | \$ 265 |
| ROW-CT | RIP | \$ 2,390 | | | | | | \$ 2,390 |
| ROW | EARMARK | \$ 16,312 | | | | | | \$ 16,312 |
| ROW | IIP | \$ 15,189 | | | | | | \$ 15,189 |
| ROW | RIP | \$ 7,128 | | | | | | \$ 7,128 |
| CON-CT | IIP | \$ 14,460 | | | | | | \$ 14,460 |
| CON-CT | PROP | \$ 7,550 | | | | | | \$ 7,550 |
| CON | IIP | \$ 52,113 | | | | | | \$ 52,113 |
| CON | PROP | \$ 58,968 | | | | | | \$ 58,968 |
| CON | RIP | \$ 20,355 | | | | | | \$ 20,355 |
| CON | RTP-LRP | | | | | | \$ 120,282 | \$ 120,282 |
| CON-CE | RIP | \$ 675 | | | | | | \$ 675 |
| Total Pro | grammed Funding: | \$ 232,937 | | | | | \$ 120,282 | \$ 353,219 |

CTIPS ID: 20600005342 TIP ID: MRN110034 RTP ID: 240729 County: Marin System: State Highway

Sponsor: Transportation Authority of Marin (TAM) Implementing Agency: Caltrans

Project Name: Highway 101 Landscaping for Gap Closure Project

In Marin County, On Highway 101, Landscaping for the Gap Closure Project. Description: 4.09 - EXEMPT (40 CFR 93.126) - Plantings, landscaping, etc Air Quality Exempt Code:

Route: 101 Post Mile From: Post Mile To: Toll Credits: \$ 461,668

| | All funding in thousand | ds of dollars | | | | | | |
|----------|------------------------------------|---------------|------------|------------|------------|------------|--------------|------------------|
| Phase | Fund Source | Prior Years | FY 2016/17 | FY 2017/18 | FY 2018/19 | FY 2019/20 | Future Years | Total Programmed |
| ENV | RIP | \$ 37 | | | | | | \$ 37 |
| PSE | RIP | \$ 343 | | | | | | \$ 343 |
| CON | RIP | \$ 1,275 | | | | | | \$ 1,275 |
| Total Pr | Total Programmed Funding: \$ 1,655 | | · | | | _ | | \$ 1,655 |



S4 -121 Draft 2017 TIP June 17,2016

Marin County

State Highway Projects

The page left Intentionally blank



Marin County

Local Road Projects

TIP ID: MRN070019 County: Marin System: Local Road RTP ID: 230105 CTIPS ID: 20600004116

Sponsor: Marin County Implementing Agency: Marin County

Project Name: Marin Parklands Visitor Access, Phase 2

Description: Marin Parklands: Pacific Way bridge at Big Lagoon: Reconstruct bridge and widen to add bike lanes. No added motor-vehicle

capacity

Route:

Total Programmed Funding:

Air Quality Exempt Code: 3.02 - EXEMPT (40 CFR 93.126) - Bicycle and pedestrian facilities

Route: Post Mile From: Post Mile To: Toll Credits:

| | All funding in thousand | | FY 2016/17 | FY 2017/18 | FY 2018/19 | FY 2019/20 | | |
|----------|-----------------------------------|-------------|------------|------------|------------|------------|--------------|------------------|
| Phase | Fund Source | Prior Years | FY 2016/17 | FY 2017/18 | F1 2018/19 | F1 2019/20 | Future Years | Total Programmed |
| PE | FLHP | \$ 490 | | | | | | \$ 490 |
| PSE | FLHP | \$ 546 | | | | | | \$ 546 |
| CON | OTHER LOCAL | | \$ 3,410 | | | | | \$ 3,410 |
| Total Pr | Total Programmed Funding: \$1,036 | | \$ 3,410 | | | | | \$ 4,446 |

TIP ID: **MRN110033** County: Marin System: Local Road RTP ID: 240678 CTIPS ID: 20600005318

Sponsor: Marin County Implementing Agency: Marin County

Project Name: Miller Creek Road Bike Lanes and Ped Improvements

Post Mile From:

Description: In Marin County:On Miller creek road, Add Class 2 Bicycle Lanes by restriping road and intersection improvements at Miller

Creek and Marinwood Avenue to enhance pedestrian and cyclist safety

Post Mile To:

Air Quality Exempt Code: 3.02 - EXEMPT (40 CFR 93.126) - Bicycle and pedestrian facilities

All funding in thousands of dollars FY 2017/18 FY 2016/17 Phase Fund Source FY 2018/19 FY 2019/20 Future Years Total Programmed PSE RIP-TE \$ 45 \$ 45 CON RIP \$ 362 \$ 362

Toll Credits:

\$ 46.683

\$ 407

TIP ID: MRN110035 County: Marin System: Local Road RTP ID: 240748 CTIPS ID: 20600005451

Sponsor: Marin County Implementing Agency: Marin County

Project Name: Mountain View Rd Bridge Replacement - 27C0154

\$ 407

Description: Marin County: On Mountain View Rd. over San Geronimo Creek (Bridge No. 27C0154) near the intersection with Sir Francis

Drake Blvd: Replace existing one-lane bridge with a new two-lane bridge

Air Quality Exempt Code: Non-Exempt NRS - NON-EXEMPT - Not Regionally Significant Project

Route: Post Mile From: Post Mile To: Toll Credits: \$170,572

| | All funding in thousand | ds of dollars | | | | | | |
|----------|---------------------------------|---------------|------------|------------|------------|------------|--------------|------------------|
| Phase | Fund Source | Prior Years | FY 2016/17 | FY 2017/18 | FY 2018/19 | FY 2019/20 | Future Years | Total Programmed |
| PE | HBP | \$ 504 | | | | | | \$ 504 |
| ROW | HBP | | | \$ 73 | | | | \$ 73 |
| CON | HBP | | | | | | \$ 911 | \$ 911 |
| Total Pr | Total Programmed Funding: \$504 | | | \$ 73 | | | \$ 911 | \$ 1,487 |

TIP ID: MRN130007 County: Marin System: Local Road RTP ID: 240678 CTIPS ID: 20600005700

Sponsor: Marin County Implementing Agency: Marin County

Project Name: North Civic Center Drive Improvements

Description: In San Rafael: On Civic Center Drive from Merrydale Overcrossing/Scettrini Drive to Judge Haley Drive: Construct bike/ped

improvements

Air Quality Exempt Code: 5.01 - EXEMPT (40 CFR 93.127) - Intersection channelization projects

Route: Post Mile From: Post Mile To: Toll Credits:

| | All funding in thousand | ls of dollars | | | | | | |
|----------|-----------------------------------|---------------|------------|------------|------------|------------|--------------|------------------|
| Phase | Fund Source | Prior Years | FY 2016/17 | FY 2017/18 | FY 2018/19 | FY 2019/20 | Future Years | Total Programmed |
| PE | OTHER LOCAL | \$ 840 | | | | | | \$ 840 |
| CON | EARMARK | \$ 401 | | | | | | \$ 401 |
| CON | OTHER LOCAL | \$ 909 | | | | | | \$ 909 |
| CON | RIP | \$ 407 | | | | | | \$ 407 |
| CON | STP | \$ 243 | | | | | | \$ 243 |
| Total Pr | Total Programmed Funding: \$2,800 | | | | | | | \$ 2,800 |

Draft 2017 TIP S4 -123 June 17,2016

Marin County

Local Road Projects

TIP ID: MRN170001 County: Marin System: Local Road RTP ID: 22425 CTIPS ID: null

Sponsor: Metropolitan Transportation Commission (MTC) Implementing Agency: Transportation Authority of Marin

Project Name: Regional Planning Activities and PPM - Marin

Description: Marin: Regional Planning Activities and Planning, Programming and Monitoring (PPM)

Air Quality Exempt Code: 4.03 - EXEMPT (40 CFR 93.126) - Planning activities conducted pursuant to titles 23 and 49 U.S.C

Route: Post Mile From: Post Mile To: Toll Credits:

| | All funding in thousands of | of dollars | | | | | | |
|----------|-----------------------------|-------------|------------|------------|------------|------------|--------------|------------------|
| Phase | Fund Source | Prior Years | FY 2016/17 | FY 2017/18 | FY 2018/19 | FY 2019/20 | Future Years | Total Programmed |
| ENV | RIP | | \$ 166 | \$ 246 | | | | \$ 412 |
| PE | OTHER LOCAL | | | \$ 495 | | | | \$ 495 |
| PE | STP | | | \$ 3,822 | | | | \$ 3,822 |
| Total Pr | Total Programmed Funding: | | \$ 166 | \$ 4,563 | | | | \$ 4,729 |

TIP ID: MRN070006 County: Marin System: Local Road RTP ID: 240039 CTIPS ID: 20600003813

Sponsor: Novato Implementing Agency: Novato

Project Name: Novato Boulevard Widening, Diablo to Grant

Description: Novato: Novato Blvd between Diablo and Grant Ave.: Improvements to roadway including including widening existing

two/three lanes to four lanes and adding turn lanes, bike lanes, curbs, and sidewalks.

Air Quality Exempt Code: NON-EXEMPT

Route: Post Mile From: Post Mile To: Toll Credits:

| | All funding in thousands of | dollars | | | | | | |
|----------|-----------------------------------|-------------|------------|------------|------------|------------|--------------|------------------|
| Phase | Fund Source | Prior Years | FY 2016/17 | FY 2017/18 | FY 2018/19 | FY 2019/20 | Future Years | Total Programmed |
| PE | SALESTAX-MEASURE | \$ 1,063 | | | | | | \$ 1,063 |
| CON | RTP-LRP | | | | | | \$ 5,911 | \$ 5,911 |
| CON | SALESTAX-MEASURE | | \$ 2,000 | | | | | \$ 2,000 |
| Total Pr | Total Programmed Funding: \$1,063 | | \$ 2,000 | | | | \$ 5,911 | \$ 8,974 |

TIP ID: MRN130006 County: Marin System: Local Road RTP ID: 240714 CTIPS ID: 20600005707

Sponsor: Ross Implementing Agency: Ross

Project Name: Bolinas Avenue and Sir Francis Drake Intersection

Description: Ross: On Sir Francis Drake Blvd from Winship Ave through the 100 block and on Bolinas Ave from Sir Francis Drake Blvd to

Shady Ln: Rehabilitate pavement and replace the traffic signal

Air Quality Exempt Code: 1.10 - EXEMPT (40 CFR 93.126) - Pavement resurfacing and/or rehabilitation

Route: Post Mile From: Post Mile To: Toll Credits:

| Phase | All funding in thousand Fund Source | ls of dollars Prior Years | FY 2016/17 | FY 2017/18 | FY 2018/19 | FY 2019/20 | Future Years | Total Programmed |
|----------|--|------------------------------|------------|------------|------------|------------|--------------|------------------|
| PE | OTHER LOCAL | \$ 30 | | | | | | \$ 30 |
| CON | OTHER LOCAL | | \$ 36 | | | | | \$ 36 |
| CON | STP | | \$ 274 | | | | | \$ 274 |
| Total Pr | Total Programmed Funding: \$ 30 | | \$ 310 | | | | | \$ 340 |

TIP ID: MRN110032 County: Marin System: Local Road RTP ID: 240714 CTIPS ID: 20600005336

Sponsor: San Anselmo Implementing Agency: San Anselmo

Project Name: San Anselmo - Center Blvd Bridge Replace (27C0079)

Description: San Anselmo: Center Blvd Bridge over San Anselmo Creek, at Sycamore Ave: Replace existing 2 lane bridge with 3 lane

bridge

Air Quality Exempt Code: Non-Exempt NRS - NON-EXEMPT - Not Regionally Significant Project

Route: Post Mile From: Post Mile To: Toll Credits:

| | All funding in thousand | s of dollars | | | | | | |
|-----------|-----------------------------------|--------------|------------|------------|------------|------------|--------------|------------------|
| Phase | Fund Source | Prior Years | FY 2016/17 | FY 2017/18 | FY 2018/19 | FY 2019/20 | Future Years | Total Programmed |
| PE | HBP | \$ 938 | | | | | | \$ 938 |
| PE | OTHER LOCAL | \$ 122 | | | | | | \$ 122 |
| ROW | HBP | | | \$ 1,107 | | | | \$ 1,107 |
| ROW | OTHER LOCAL | | | \$ 143 | | | | \$ 143 |
| CON | HBP | | | | \$ 3,105 | | | \$ 3,105 |
| CON | OTHER LOCAL | | | | \$ 402 | | | \$ 402 |
| Total Pro | Total Programmed Funding: \$1,060 | | | \$ 1,250 | \$ 3,507 | | | \$ 5,817 |

Marin County

Local Road Projects

TIP ID: MRN130004 County: Marin System: Local Road RTP ID: 240714 CTIPS ID: 20600005714

Sponsor: San Rafael Implementing Agency: San Rafael

Project Name: San Rafael Various Streets and Roads Preservation

Description: San Rafael: Point San Pedro Rd from 600' north of Biscayne Dr to Riviera Dr and Del Presidio Blvd from Manual T. Freitas

Parkway to Las Gallinas Ave: Resurface roadway

Air Quality Exempt Code: 1.10 - EXEMPT (40 CFR 93.126) - Pavement resurfacing and/or rehabilitation

Route: Post Mile From: Post Mile To: Toll Credits:

| | All funding in thousan | ds of dollars | | | | | | |
|----------|----------------------------------|---------------|------------|------------|------------|------------|--------------|------------------|
| Phase | Fund Source | Prior Years | FY 2016/17 | FY 2017/18 | FY 2018/19 | FY 2019/20 | Future Years | Total Programmed |
| PE | OTHER LOCAL | \$ 5 | | | | | | \$ 5 |
| PE | STP | \$ 37 | | | | | | \$ 37 |
| CON | OTHER LOCAL | \$ 132 | | | | | | \$ 132 |
| CON | STP | \$ 420 | | | | | | \$ 420 |
| Total Pr | Total Programmed Funding: \$ 594 | | | | | | | \$ 594 |

TIP ID: MRN110010 County: Marin System: Local Road RTP ID: 240678 CTIPS ID: 20600004947

Sponsor: Sausalito Implementing Agency: Sausalito

Project Name: Sausalito - Bridgeway/US 101 Off Ramp Bicycle Imps

Description: Sausalito: Highway 101 Off Ramp/Bridgeway/Gate 6 Intersection: Improve bicycle traffic

Air Quality Exempt Code: 3.02 - EXEMPT (40 CFR 93.126) - Bicycle and pedestrian facilities

Route: 101 Post Mile From: Post Mile To: Toll Credits:

| Phase | All funding in thousand Fund Source | ls of dollars Prior Years | FY 2016/17 | FY 2017/18 | FY 2018/19 | FY 2019/20 | Future Years | Total Programmed |
|----------|--|------------------------------|------------|------------|------------|------------|--------------|------------------|
| PE | CMAQ | \$ 88 | | | | | | \$ 88 |
| PE | OTHER LOCAL | \$ 12 | | | | | | \$ 12 |
| CON | OTHER LOCAL | | \$ 185 | | | | | \$ 185 |
| Total Pi | Total Programmed Funding: \$ 100 | | \$ 185 | | | | | \$ 285 |

TIP ID: MRN070017 County: Marin System: Local Road RTP ID: 240678 CTIPS ID: 20600004114

Sponsor: Transportation Authority of Marin (TAM) Implementing Agency: Transportation Authority of Marin

Project Name: TAM - Non-motorized Transportation Pilot Program

Description: Marin County: Construct infrastructure, network planning, & educational programs to ascertain whether bicycling and walking

can result in greater share of overall trips and reduce SOV usage.

Air Quality Exempt Code: 3.02 - EXEMPT (40 CFR 93.126) - Bicycle and pedestrian facilities

Route: Post Mile From: Post Mile To: Toll Credits:

| | All funding in thousand | s of dollars | | | | | | |
|----------|----------------------------------|--------------|------------|------------|------------|------------|--------------|------------------|
| Phase | Fund Source | Prior Years | FY 2016/17 | FY 2017/18 | FY 2018/19 | FY 2019/20 | Future Years | Total Programmed |
| PE | EARMARK | \$ 100 | | | | | | \$ 100 |
| CON | EARMARK | \$ 60 | | | | | | \$ 60 |
| Total Pr | Total Programmed Funding: \$ 160 | | | | | | | \$ 160 |

TIP ID: MRN150004 County: Marin System: Local Road RTP ID: 230550 CTIPS ID: 20600005930

Sponsor: Transportation Authority of Marin (TAM) Implementing Agency: Transportation Authority of Marin

Project Name: TAM - Car Share Canal

Description: Marin County: Car Share CANAL is a Pilot Project to Integrate Transit, focused on Environmental Justice, Mobility,

Immigration Support and Climate Protection Education. This is a non infrastructure project.

Air Quality Exempt Code: 3.01 - EXEMPT (40 CFR 93.126) - Continuation of ride-sharing and van-pooling promotion activities at current

levels

Route: Post Mile From: Post Mile To: Toll Credits:

| | All funding in thousan | ds of dollars | | | | | | |
|----------|------------------------|---------------|------------|------------|------------|------------|--------------|------------------|
| Phase | Fund Source | Prior Years | FY 2016/17 | FY 2017/18 | FY 2018/19 | FY 2019/20 | Future Years | Total Programmed |
| CON | CMAQ | \$ 125 | | | | | | \$ 125 |
| CON | OTHER LOCAL | \$ 19 | | | | | | \$ 19 |
| Total Pr | ogrammed Funding: | \$ 144 | | | | | | \$ 144 |



Draft 2017 TIP S4 -125 June 17,2016

Marin County Local Road Projects

The page left Intentionally blank



Marin County

Bike/Pedestrian Projects

TIP ID: MRN050001 County: Marin System: State Highway RTP ID: 21325 CTIPS ID: 20600002936

Sponsor: Transportation Authority of Marin (TAM) Implementing Agency: Transportation Authority of Marin

Project Name: US 101 / Greenbrae Interchange Corridor Impts.

Description: Marin: US 101 Greenbrae I/C Corridor Improvements: Sir Francis Drake To Tamalpais; Reconfigure interchange and close a

gap in the non-motorized transportation network

Air Quality Exempt Code: 3.02 - EXEMPT (40 CFR 93.126) - Bicycle and pedestrian facilities

Route: 101 Post Mile From: Post Mile To: Toll Credits:

| | All funding in thousan | nds of dollars | | | | | | |
|----------|------------------------------------|----------------|------------|------------|------------|------------|--------------|------------------|
| Phase | Fund Source | Prior Years | FY 2016/17 | FY 2017/18 | FY 2018/19 | FY 2019/20 | Future Years | Total Programmed |
| ENV | BT | \$ 11,533 | | | | | | \$ 11,533 |
| PSE | BT | \$ 1,500 | \$ 1,200 | | | | | \$ 2,700 |
| ROW | BT | | \$ 600 | | | | | \$ 600 |
| CON | BT | | \$ 8,000 | \$ 5,900 | | | | \$ 13,900 |
| CON | RTP-LRP | | | | | | \$ 126,067 | \$ 126,067 |
| Total Pr | Total Programmed Funding: \$13,033 | | \$ 9,800 | \$ 5,900 | | | \$ 126,067 | \$ 154,800 |

TIP ID: MRN130009 County: Marin System: Local Road RTP ID: 240724 CTIPS ID: 20600005750

Sponsor: Fairfax Implementing Agency: Fairfax

Project Name: Parkade Circulation and Safety Improvements

Description: Fairfax: Between Sir Francis Drake Boulevard, Pacheco Avenue, Claus Drive and Broadway: Improve bicycle, pedestrian,

transit, and vehicular circulation and safety around and through the Parkade in Downtown Fairfax

Air Quality Exempt Code: 5.06 - EXEMPT (40 CFR 93.127) - Bus terminals and transfer points

Route: Post Mile From: Post Mile To: Toll Credits:

| | All funding in thousan | ds of dollars | | | | | | |
|----------|---------------------------------|---------------|------------|------------|------------|------------|--------------|------------------|
| Phase | Fund Source | Prior Years | FY 2016/17 | FY 2017/18 | FY 2018/19 | FY 2019/20 | Future Years | Total Programmed |
| PE | OTHER LOCAL | \$ 45 | | | | | | \$ 45 |
| PSE | RIP | \$ 45 | | | | | | \$ 45 |
| CON | OTHER LOCAL | | | \$ 55 | | | | \$ 55 |
| CON | RIP | | | \$ 255 | | | | \$ 255 |
| Total Pr | Total Programmed Funding: \$ 90 | | | \$ 310 | | | | \$ 400 |

TIP ID: MRN050033 County: Marin System: Local Road RTP ID: 240678 CTIPS ID: 20600003806

Sponsor: Marin County Implementing Agency: Marin County

Project Name: Non-motorized Transp. Pilot Program - Marin County

Description: Marin County; Various locations; Lump sum Non-motorized Transportation Pilot Program. Project is consistent with 40 CFR

Part 93.126, 127, 128, Exempt Tables 2 & 3.

Air Quality Exempt Code: 3.02 - EXEMPT (40 CFR 93.126) - Bicycle and pedestrian facilities

Route: Post Mile From: Post Mile To: Toll Credits:

| | All funding in thousar | | | | | | | |
|------------------------------------|------------------------|-------------|------------|------------|------------|------------|--------------|------------------|
| Phase | Fund Source | Prior Years | FY 2016/17 | FY 2017/18 | FY 2018/19 | FY 2019/20 | Future Years | Total Programmed |
| PE | EARMARK | \$ 6,664 | | | | | | \$ 6,664 |
| CON | EARMARK | \$ 4,677 | | | | | | \$ 4,677 |
| Total Programmed Funding: \$11,341 | | | | | | | \$ 11,341 | |

TIP ID: MRN090049 County: Marin System: Local Road RTP ID: 240678 CTIPS ID: 20600004774

Sponsor: Marin County Implementing Agency: Marin County

Project Name: Non-motorized Transp. Projects - Marin County

Description: Marin County; Various locations; Bicycle & pedestrian improvement projects

Air Quality Exempt Code: 3.02 - EXEMPT (40 CFR 93.126) - Bicycle and pedestrian facilities

Route: Post Mile From: Post Mile To: Toll Credits:

| | All funding in thousa | nds of dollars | | | | | | |
|-----------------------------------|-----------------------|----------------|------------|------------|------------|------------|--------------|------------------|
| Phase | Fund Source | Prior Years | FY 2016/17 | FY 2017/18 | FY 2018/19 | FY 2019/20 | Future Years | Total Programmed |
| PE | EARMARK | \$ 1,238 | | | | | | \$ 1,238 |
| Total Programmed Funding: \$1,238 | | | | | | | \$ 1,238 | |



Draft 2017 TIP \$4 -127 June 17,2016

Marin County

Bike/Pedestrian Projects

TIP ID: **MRN130010** County: Marin System: Local Road RTP ID: 240744 CTIPS ID: 20600005757

Sponsor: Marin County Implementing Agency: Marin County

Project Name: Donahue Street Road Rehabilitation Project

Description: Marin County: Donahue St from Drake Ave. to Bridge Blvd. and Bridge Blvd. from Donahue St. to Bridgeway: Rehabilitate

roadway; Donahue St. at Terners Dr. and at Bridge Blvd: Upgrade traffic signal

Air Quality Exempt Code: 1.10 - EXEMPT (40 CFR 93.126) - Pavement resurfacing and/or rehabilitation

Route: Post Mile From: Post Mile To: Toll Credits:

| | All funding in thousar | nds of dollars | | | | | |
|----------|----------------------------------|----------------|------------|------------|------------|------------|-------------------------------|
| Phase | Fund Source | Prior Years | FY 2016/17 | FY 2017/18 | FY 2018/19 | FY 2019/20 | Future Years Total Programmed |
| PE | OTHER LOCAL | \$ 14 | | | | | \$ 14 |
| PE | STP | \$ 108 | | | | | \$ 108 |
| CON | OTHER LOCAL | | \$ 126 | | | | \$ 126 |
| CON | STP | | \$ 969 | | | | \$ 969 |
| Total Pr | Total Programmed Funding: \$ 122 | | \$ 1,095 | | | | \$ 1,217 |

TIP ID: MRN130014 County: Marin System: Public Lands/Trails RTP ID: 240715 CTIPS ID: 20600005763

Sponsor: Marin County Implementing Agency: Marin County

Project Name: Mill Valley-Sausalito Pathway Preservation

Description: Marin County: Mill Valley-Sausalito multiuse pathway from East Blithedale Avenue to Almonte Boulevard in Mill Valley:

Rehabilitate multi-use path

Air Quality Exempt Code: 3.02 - EXEMPT (40 CFR 93.126) - Bicycle and pedestrian facilities

Route: Post Mile From: Post Mile To: Toll Credits:

| | All funding in thousands of dollars hase Fund Source Prior Years | | FY 2016/17 | FY 2017/18 | FY 2018/19 | FY 2019/20 | | |
|----------|--|-------------|------------|------------|------------|------------|--------------|------------------|
| Phase | Fund Source | Prior Years | FY 2016/17 | F1 2017/16 | FY 2016/19 | F1 2019/20 | Future Years | Total Programmed |
| PE | OTHER LOCAL | \$ 205 | | | | | | \$ 205 |
| PE | STP | \$ 205 | | | | | | \$ 205 |
| CON | OTHER LOCAL | | \$ 115 | | | | | \$ 115 |
| CON | STP | | \$ 115 | | | | | \$ 115 |
| Total Pr | Total Programmed Funding: \$410 | | \$ 230 | | | | | \$ 640 |

TIP ID: **MRN070002** County: Marin System: Local Road RTP ID: 240714 CTIPS ID: 20600003809

Sponsor: Mill Valley Implementing Agency: Mill Valley

Project Name: Mill Valley - Miller Avenue Rehabilitation

Description: HSIP5-04-009 - Mill Valley: Miller Avenue between Sunnyside Ave and Almonte Blvd: Pavement resurfacing, reconstruction of

bicycle lanes, modifications to traffic islands, and improvements to sidewalk facilities.

Air Quality Exempt Code: 1.10 - EXEMPT (40 CFR 93.126) - Pavement resurfacing and/or rehabilitation

Route: Post Mile From: Post Mile To: Toll Credits:

| | All funding in thousands of | dollars | | | | | | |
|-----------|-----------------------------------|-------------|------------|------------|------------|------------|--------------|------------------|
| Phase | Fund Source | Prior Years | FY 2016/17 | FY 2017/18 | FY 2018/19 | FY 2019/20 | Future Years | Total Programmed |
| ENV | XGEN | \$ 200 | | | | | | \$ 200 |
| PE | SALESTAX-MEASURE | \$ 300 | | | | | | \$ 300 |
| PSE | TDA | \$ 100 | | | | | | \$ 100 |
| PSE | XGEN | \$ 500 | | | | | | \$ 500 |
| ROW | XGEN | \$ 300 | | | | | | \$ 300 |
| CON | BTA | \$ 500 | | | | | | \$ 500 |
| CON | HSIP | \$ 392 | | | | | | \$ 392 |
| CON | SALESTAX-MEASURE | \$ 4,858 | | | | | | \$ 4,858 |
| Total Pro | Total Programmed Funding: \$7,150 | | | | | | | \$ 7,150 |

TIP ID: MRN130012 County: Marin System: Public Lands/Trails RTP ID: 240715 CTIPS ID: 20600005760

Sponsor: Mill Valley Implementing Agency: Mill Valley

Project Name: Bayfront Park Recretional Bay Access Pier Rehab

Description: Mill Valley: Bayfront Park: Construct trail connector to Bay Trail and waterfront including a reconstruction of the pier

Air Quality Exempt Code: 3.02 - EXEMPT (40 CFR 93.126) - Bicycle and pedestrian facilities

Route: Post Mile From: Post Mile To: Toll Credits:

| | All funding in thousands of dollars | | | | | | | |
|-----------|-------------------------------------|-------------|------------|------------|------------|------------|--------------|------------------|
| Phase | Fund Source | Prior Years | FY 2016/17 | FY 2017/18 | FY 2018/19 | FY 2019/20 | Future Years | Total Programmed |
| PE | OTHER LOCAL | \$ 73 | | | | | | \$ 73 |
| CON | OTHER LOCAL | | \$ 50 | | | | | \$ 50 |
| CON | STP | | \$ 100 | | | | | \$ 100 |
| Total Pro | Total Programmed Funding: \$73 | | \$ 150 | | | | | \$ 223 |

Marin County

Bike/Pedestrian Projects

TIP ID: MRN130011 County: Marin System: Local Road RTP ID: 240714 CTIPS ID: 20600005758

Sponsor: Novato Implementing Agency: Novato

Project Name: DeLong Avenue and Ignacio Boulevard Resurfacing

Novato: At the DeLong Avenue and Ignacio Boulevard interchanges: Reconstruct the bridge deck approaches with Description:

appropriate conforms and improved pavement surfaces to improve vehicular, pedestrian and bicyclist safety.

Air Quality Exempt Code: 1.10 - EXEMPT (40 CFR 93.126) - Pavement resurfacing and/or rehabilitation

Post Mile From: Post Mile To: Toll Credits: Route:

| Phase | All funding in thousand Fund Source | s of dollars Prior Years | FY 2016/17 | FY 2017/18 | FY 2018/19 | FY 2019/20 | Future Years | Total Programmed |
|----------|-------------------------------------|-----------------------------|------------|------------|------------|------------|--------------|------------------|
| PE | OTHER LOCAL | \$ 95 | | | | | | \$ 95 |
| CON | OTHER LOCAL | \$ 101 | | | | | | \$ 101 |
| CON | STP | \$ 779 | | | | | | \$ 779 |
| Total Pr | Total Programmed Funding: \$ 975 | | | | | | | \$ 975 |

CTIPS ID: TIP ID: MRN170002 RTP ID: 240714 County: Marin System: Local Road null

Sponsor: Novato Novato Implementing Agency:

Project Name: Vineyard Road Improvements

Description: Novato: Vineyard Road from Wilson Avenue to Sutro Avenue: Perform pavement maintenance, install bicycle lanes, and

property owner-funded frontage improvements.

1.10 - EXEMPT (40 CFR 93.126) - Pavement resurfacing and/or rehabilitation Air Quality Exempt Code:

Route: Post Mile From: Post Mile To: Toll Credits:

| | All funding in thousa | nds of dollars | | | | | | |
|----------|--------------------------------|----------------|------------|------------|------------|------------|--------------|------------------|
| Phase | Fund Source | Prior Years | FY 2016/17 | FY 2017/18 | FY 2018/19 | FY 2019/20 | Future Years | Total Programmed |
| PE | OTHER LOCAL | \$ 84 | | | | | | \$ 84 |
| CON | OTHER LOCAL | | \$ 922 | | | | | \$ 922 |
| Total Pr | Total Programmed Funding: \$84 | | \$ 922 | | | | | \$ 1,006 |

TIP ID: MRN130013 County: Marin System: Public Lands/Trails RTP ID: 240715 CTIPS ID: 20600005762

Sponsor: San Anselmo Implementing Agency: San Anselmo

Project Name: Sunny Hill Ridge and Red Hill Trails

In San Anselmo: Near Sunny Hill and Red Hill: Construct three miles of hiking trails Description: 3.02 - EXEMPT (40 CFR 93.126) - Bicycle and pedestrian facilities Air Quality Exempt Code:

Route: Post Mile From: Post Mile To: Toll Credits:

| | All funding in thousand | ds of dollars | | | | | | |
|----------|--------------------------------|---------------|------------|------------|------------|------------|--------------|------------------|
| Phase | Fund Source | Prior Years | FY 2016/17 | FY 2017/18 | FY 2018/19 | FY 2019/20 | Future Years | Total Programmed |
| PE | OTHER LOCAL | \$ 40 | | | | | | \$ 40 |
| PE | STP | \$ 40 | | | | | | \$ 40 |
| CON | OTHER LOCAL | | \$ 40 | | | | | \$ 40 |
| CON | STP | | \$ 40 | | | | | \$ 40 |
| Total Pr | Total Programmed Funding: \$80 | | \$ 80 | | | | | \$ 160 |

MRN070009 TIP ID: CTIPS ID: 20600004106 County: Marin System: Local Road RTP ID: 240678

Sponsor: San Rafael Implementing Agency: San Rafael

San Rafael - Non-motorized Transport Pilot Program Project Name:

Description: San Rafael: Construct infrastructure, network planning, & educational programs to ascertain whether bicycling and walking

can result in greater share of overall trips and reduce SOV usage.

3.02 - EXEMPT (40 CFR 93.126) - Bicycle and pedestrian facilities Air Quality Exempt Code:

Post Mile From: Post Mile To: Toll Credits: Route:

| | All funding in thousan | ds of dollars | | | | | | |
|----------|------------------------|---------------|------------|------------|------------|------------|--------------|------------------|
| Phase | Fund Source | Prior Years | FY 2016/17 | FY 2017/18 | FY 2018/19 | FY 2019/20 | Future Years | Total Programmed |
| PE | EARMARK | \$ 1,258 | | | | | | \$ 1,258 |
| CON | EARMARK | \$ 1,797 | | | | | | \$ 1,797 |
| Total Pr | ogrammed Funding: | \$ 3,056 | | | | | | \$ 3,056 |

CTIPS ID: 20600005705 TIP ID: MRN130005 County: Marin System: Local Road RTP ID: 240678

Sponsor: San Rafael Implementing Agency: San Rafael

Project Name: San Rafael Transit Center Pedestrian Access Imps.

San Rafael: In the vicinity of the Bettini Transit Center and the future SMART station: Upgrade existing traffic signal Description:

equipment to be compliant with rail and improve pedestrian facilities

Air Quality Exempt Code: 5.02 - EXEMPT (40 CFR 93.127) - Intersection signalization projects at individual intersections

Post Mile From: Route: Post Mile To: Toll Credits:

| Phase | All funding in thousand Fund Source | ds of dollars Prior Years | FY 2016/17 | FY 2017/18 | FY 2018/19 | FY 2019/20 | Future Years | Total Programmed |
|----------|--|---------------------------|------------|------------|------------|------------|--------------|------------------|
| PE | OTHER LOCAL | \$ 475 | | | | | | \$ 475 |
| CON | CMAQ | \$ 1,900 | | | | | | \$ 1,900 |
| CON | OTHER LOCAL | \$ 300 | | | | | | \$ 300 |
| Total Pr | Total Programmed Funding: \$ 2,675 | | | | | | | \$ 2,675 |



S4 -129 Draft 2017 TIP June 17,2016

Marin County

Bike/Pedestrian Projects

TIP ID: **MRN150008** County: Marin System: Local Road RTP ID: 240678 CTIPS ID: 20600005964

Sponsor: San Rafael Implementing Agency: San Rafael

Project Name: Grand Avenue Bicycle Pedestrian Improvements

Description: San Rafael: Grand Ave accross the San Rafael Canal: Construct bridge and sidewalk improvements for bicyclists and

pedestrians

Air Quality Exempt Code: 3.02 - EXEMPT (40 CFR 93.126) - Bicycle and pedestrian facilities

Route: Post Mile From: Post Mile To: Toll Credits:

| | All funding in thousands of o | dollars | | | | | | |
|----------|--------------------------------|-------------|------------|------------|------------|------------|--------------|------------------|
| Phase | Fund Source | Prior Years | FY 2016/17 | FY 2017/18 | FY 2018/19 | FY 2019/20 | Future Years | Total Programmed |
| PE | SALESTAX-MEASURE | \$ 50 | | | | | | \$ 50 |
| CON | CMAQ | | \$ 791 | | | | | \$ 791 |
| CON | OTHER LOCAL | | \$ 431 | | | | | \$ 431 |
| CON | SALESTAX-MEASURE | | \$ 484 | | | | | \$ 484 |
| Total Pr | Total Programmed Funding: \$50 | | \$ 1,706 | | | | | \$ 1,756 |

TIP ID: MRN050014 County: Marin System: Local Road RTP ID: 240552 CTIPS ID: 20600003402

Sponsor: Transportation Authority of Marin (TAM) Implementing Agency: Transportation Authority of Marin

Project Name: Central Marin Ferry Access Improvements

Description: Central Marin: From the southern terminus of the Cal Park Hill path connecting to the east/west path adjacent to E. Sir Francis

Drake Blvd.

Air Quality Exempt Code: 3.02 - EXEMPT (40 CFR 93.126) - Bicycle and pedestrian facilities

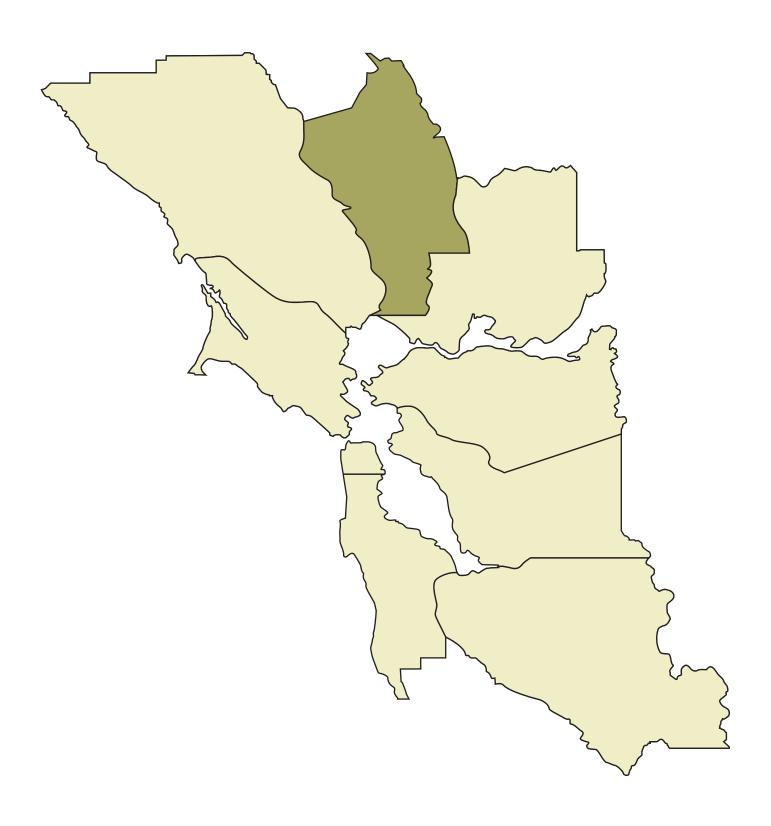
Route: Post Mile From: Post Mile To: Toll Credits:

| | All funding in thousands | of dollars | | | | | | |
|-----------|--------------------------|-------------|------------|------------|------------|------------|--------------|------------------|
| Phase | Fund Source | Prior Years | FY 2016/17 | FY 2017/18 | FY 2018/19 | FY 2019/20 | Future Years | Total Programmed |
| ENV | BT | \$ 2,000 | | | | | | \$ 2,000 |
| PSE | BT | \$ 1,000 | | | | | | \$ 1,000 |
| PSE | CMAQ | \$ 1,410 | | | | | | \$ 1,410 |
| CON | BT | \$ 5,860 | | | | | | \$ 5,860 |
| CON | CMAQ | \$ 1,500 | | | | | | \$ 1,500 |
| CON | EARMARK | \$ 4,700 | | | | | | \$ 4,700 |
| CON | TFCA | \$ 142 | | | | | | \$ 142 |
| Total Pro | ogrammed Funding: | \$ 16,612 | | | | | | \$ 16,612 |



Draft 2017 TIP S4 -130 June 17,2016

Napa County



Napa County

State Highway Projects

TIP ID: **NAP010008** County: Napa System: State Highway RTP ID: 94152 CTIPS ID: 20600002188

Sponsor: Caltrans Implementing Agency: Caltrans

Project Name: SR 12 (Jamieson Canyon Road) Widening

Description: In Napa and Solano Counties: SR 12 between SR 29 and I-80 (Jamieson Canyon): Rehab roadway and expand from two to

four lanes.

Air Quality Exempt Code: NON-EXEMPT

Route: 12 Post Mile From: 0 Post Mile To: 3.3 Toll Credits: \$97,495

| | All funding in thousand | ds of dollars | | | | | | |
|-----------|-------------------------|---------------|------------|------------|------------|------------|--------------|------------------|
| Phase | Fund Source | Prior Years | FY 2016/17 | FY 2017/18 | FY 2018/19 | FY 2019/20 | Future Years | Total Programmed |
| ENV | RIP | \$ 405 | | | | | | \$ 405 |
| ENV | STP | \$ 860 | | | | | | \$ 860 |
| ENV | TCRP | \$ 3,850 | | | | | | \$ 3,850 |
| PSE | IIP | \$ 2,000 | | | | | | \$ 2,000 |
| PSE | RIP | \$ 4,780 | | | | | | \$ 4,780 |
| PSE | STP | \$ 1,100 | | | | | | \$ 1,100 |
| PSE | TCRP | \$ 1,500 | | | | | | \$ 1,500 |
| ROW-CT | RIP | \$ 2,360 | | | | | | \$ 2,360 |
| ROW | EARMARK | \$ 5,841 | | | | | | \$ 5,841 |
| ROW | RIP | \$ 7,655 | | | | | | \$ 7,655 |
| CON-CT | IIP | \$ 5,100 | | | | | | \$ 5,100 |
| CON-CT | RIP | \$ 9,000 | | | | | | \$ 9,000 |
| CON | IIP | \$ 6,271 | | | | | | \$ 6,271 |
| CON | PROP | \$ 54,867 | | | | | | \$ 54,867 |
| CON | RIP | \$ 9,406 | | | | | | \$ 9,406 |
| CON-CE | RIP | \$ 140 | | | | | | \$ 140 |
| Total Pro | grammed Funding: | \$ 115,135 | | | | | | \$ 115,135 |

TIP ID: **NAP090003** County: Napa System: State Highway RTP ID: 94073 CTIPS ID: 20600004452

Sponsor: Napa Valley Transportation Authority Implementing Agency: Caltrans

Project Name: SR 12/29/221 Soscol Junction Interchange Study

Description: In Napa County, study alternatives to construct new southbound Route 221 to southbound Route 29 flyover (including auxiliary

lane to Route 12/Route 29). TIP project is for ENV and PSE only.

Air Quality Exempt Code: 4.01 - EXEMPT (40 CFR 93.126) - Planning and technical studies

Route: 29 Post Mile From: Post Mile To: Toll Credits:

| | All funding in thousan | ds of dollars | | | | | | |
|----------|-----------------------------------|---------------|------------|------------|------------|------------|--------------|------------------|
| Phase | Fund Source | Prior Years | FY 2016/17 | FY 2017/18 | FY 2018/19 | FY 2019/20 | Future Years | Total Programmed |
| ENV | RIP | \$ 4,800 | | | | | | \$ 4,800 |
| PSE | RIP | \$ 1,500 | | | | | | \$ 1,500 |
| Total Pr | Total Programmed Funding: \$6,300 | | | | | | | \$ 6,300 |



Draft 2017 TIP S4 -131 June 17,2016

Napa County

State Highway Projects

The page left Intentionally blank



Napa County

Local Road Projects

TIP ID: NAP170001 County: Napa System: Local Road RTP ID: 22425 CTIPS ID: null

Sponsor: Metropolitan Transportation Commission (MTC)

Implementing Agency: Napa Valley Transportation Authority

Project Name: Regional Planning Activities and PPM - Napa

Description: Napa: Regional Planning Activities and Planning, Programming and Monitoring (PPM)

Air Quality Exempt Code: 4.03 - EXEMPT (40 CFR 93.126) - Planning activities conducted pursuant to titles 23 and 49 U.S.C

Route: Post Mile From: Post Mile To: Toll Credits:

| | All funding in thousands | of dollars | | | | | | |
|----------|---------------------------|-------------|------------|------------|------------|------------|--------------|------------------|
| Phase | Fund Source | Prior Years | FY 2016/17 | FY 2017/18 | FY 2018/19 | FY 2019/20 | Future Years | Total Programmed |
| ENV | RIP | | \$ 110 | \$ 165 | | | | \$ 275 |
| PE | OTHER LOCAL | | | \$ 495 | | | | \$ 495 |
| PE | STP | | | \$ 3,822 | | | | \$ 3,822 |
| Total Pr | Total Programmed Funding: | | \$ 110 | \$ 4,482 | | | | \$ 4,592 |

TIP ID: NAP110028 County: Napa System: Local Road RTP ID: 22746 CTIPS ID: 20600005556

Sponsor: Napa (City) Implementing Agency: Caltrans

Project Name: California Boulevard Roundabouts

Description: City of Napa: At at First Street/ California Blvd. and Second Street/ California Blvd: Construct roundaboutsCaltrans: Construct

roundabout at Northbound off-ramp of SR 29 and First Street

Air Quality Exempt Code: 5.01 - EXEMPT (40 CFR 93.127) - Intersection channelization projects

Route: Post Mile From: Post Mile To: Toll Credits: \$625,574

| | All funding in thousands of doll | ars | | | | | | |
|-----------|----------------------------------|-------------|------------|------------|------------|------------|--------------|------------------|
| Phase | Fund Source | Prior Years | FY 2016/17 | FY 2017/18 | FY 2018/19 | FY 2019/20 | Future Years | Total Programmed |
| PE | OTHER LOCAL | \$ 460 | | | | | | \$ 460 |
| PSE | AC | | \$ 250 | | | | | \$ 250 |
| ROW | AC | | \$ 280 | | | | | \$ 280 |
| ROW | CMAQ | | \$ 723 | | | | | \$ 723 |
| ROW | OTHER LOCAL | \$ 150 | | | | | | \$ 150 |
| ROW | RIP | \$ 431 | | | | | | \$ 431 |
| CON | AC | | \$ 3,780 | | | | | \$ 3,780 |
| CON | CMAQ | | \$ 1,740 | | | | | \$ 1,740 |
| CON | OTHER LOCAL | | \$ 592 | | | | | \$ 592 |
| CON | RIP | | | \$ 1,070 | | | | \$ 1,070 |
| CON-CE | AC | | \$ 1,144 | | | | | \$ 1,144 |
| Total Pro | grammed Funding: | \$ 1,041 | \$ 8,509 | \$ 1,070 | | | | \$ 10,620 |

TIP ID: NAP110023 County: Napa System: Local Road RTP ID: 230695 CTIPS ID: 20600005334

Sponsor: Napa County Implementing Agency: Napa County

Project Name: Silverado Trail Phase H Rehab

Description: County of Napa: On Silverado Trail from Howell Mtn to Zinfandel (Phase H); rehabilitate roadway retaining existing Class II

bicycle lanes

Air Quality Exempt Code: 1.10 - EXEMPT (40 CFR 93.126) - Pavement resurfacing and/or rehabilitation

Route: Post Mile From: Post Mile To: Toll Credits:

| | All funding in thousands | s of dollars | | | | | | |
|----------|---------------------------------|--------------|------------|------------|------------|------------|--------------|------------------|
| Phase | Fund Source | Prior Years | FY 2016/17 | FY 2017/18 | FY 2018/19 | FY 2019/20 | Future Years | Total Programmed |
| PE | OTHER LOCAL | \$ 56 | | | | | | \$ 56 |
| CON | OTHER LOCAL | | \$ 833 | | | | | \$ 833 |
| CON | STP | | \$ 794 | | | | | \$ 794 |
| Total Pr | Total Programmed Funding: \$ 56 | | \$ 1,627 | | | | | \$ 1,683 |

TIP ID: NAP110026 County: Napa System: Local Road RTP ID: 240748 CTIPS ID: 20600005558

Sponsor: Napa County Implementing Agency: Napa County

Project Name: Hardin Rd Bridge Replacement - 21C0058

Description: Napa County: On Harding Rd at Maxwell Creek, 1.6M SE of Pope Cyn Rd: Replace existing one lane bridge with new 2-lane

bridge to meet standards

Air Quality Exempt Code: 1.02 - EXEMPT (40 CFR 93.126) - Projects that correct, improve, or eliminate a hazardous location or feature

Route: Post Mile From: Post Mile To: Toll Credits: \$447,330

| | All funding in thousands | of dollars | | | | | | |
|----------|--------------------------|-------------|------------|------------|------------|------------|--------------|------------------|
| Phase | Fund Source | Prior Years | FY 2016/17 | FY 2017/18 | FY 2018/19 | FY 2019/20 | Future Years | Total Programmed |
| PE | HBP | | | \$ 700 | | | | \$ 700 |
| ROW | HBP | | | | | \$ 200 | | \$ 200 |
| CON | HBP | | | | | | \$ 3,000 | \$ 3,000 |
| Total Pr | ogrammed Funding: | | \$ 700 | | \$ 200 | \$ 3,000 | \$ 3,900 | |

Napa County

Local Road Projects

TIP ID: NAP110027 County: Napa System: Local Road RTP ID: 240748 CTIPS ID: 20600005555

Sponsor: Napa County Implementing Agency: Napa County

Project Name: Loma Vista Dr Bridge Replacement - 21C0080

Description: Napa County: Loma Vista Dr over Soda Creek, 1.4 miles north of Silverado Trail: replace existing one lane bridge with new

two lane bridge to meet standards

Air Quality Exempt Code: 1.02 - EXEMPT (40 CFR 93.126) - Projects that correct, improve, or eliminate a hazardous location or feature Route: Post Mile From: Post Mile To: \$412,920

| Phase | All funding in thousands | of dollars Prior Years | FY 2016/17 | FY 2017/18 | FY 2018/19 | FY 2019/20 | Future Years | Total Programmed |
|----------|---------------------------|---------------------------|------------|------------|------------|----------------|---------------|------------------|
| | | FIIOI Teals | 20.0/ | | 20.0, .0 | 1 . 20 . 0, 20 | i utule reals | |
| PE | HBP | | | \$ 500 | | | | \$ 500 |
| ROW | HBP | | | | | \$ 100 | | \$ 100 |
| CON | HBP | | | | | | \$ 3,000 | \$ 3,000 |
| Total Pr | Total Programmed Funding: | | | \$ 500 | | \$ 100 | \$ 3,000 | \$ 3,600 |

TIP ID: **NAP130009** County: Napa System: Local Road RTP ID: 230695 CTIPS ID: 20600005828

Sponsor: Napa County Implementing Agency: Napa County

Project Name: Silverado Trail Phase G Rehab

Description: County of Napa: On Silverado Trail from Calistoga to Larkmead (Phase G); rehabilitate roadway retaining existing Class II

bicycle lanes

Air Quality Exempt Code: 1.10 - EXEMPT (40 CFR 93.126) - Pavement resurfacing and/or rehabilitation

Route: Post Mile From: Post Mile To: Toll Credits:

| | All funding in thousands of dollars | | | | | | | |
|----------|-------------------------------------|-------------|------------|------------|------------|------------|--------------|------------------|
| Phase | Fund Source | Prior Years | FY 2016/17 | FY 2017/18 | FY 2018/19 | FY 2019/20 | Future Years | Total Programmed |
| PE | OTHER LOCAL | \$ 95 | | | | | | \$ 95 |
| CON | OTHER LOCAL | \$ 1,627 | | | | | | \$ 1,627 |
| CON | STP | \$ 1,107 | | | | | | \$ 1,107 |
| Total Pr | Total Programmed Funding: \$2,829 | | | | | | | \$ 2,829 |

TIP ID: **NAP130010** County: Napa System: Local Road RTP ID: 230695 CTIPS ID: 20600005829

Sponsor: Napa County Implementing Agency: Napa County

Project Name: Silverado Trail Yountville-Napa Safety Improvement

Description: In Napa County: On Silverado Trail at Yountville Crossroad: Construct intersection safety improvements; On Silverado Trail

between Yountville and Napa: Install rumble strips

Air Quality Exempt Code: 5.01 - EXEMPT (40 CFR 93.127) - Intersection channelization projects

Route: Post Mile From: Post Mile To: Toll Credits:

| | All funding in thousan | ds of dollars | | | | | | |
|----------|----------------------------------|---------------|------------|------------|------------|------------|--------------|------------------|
| Phase | Fund Source | Prior Years | FY 2016/17 | FY 2017/18 | FY 2018/19 | FY 2019/20 | Future Years | Total Programmed |
| PE | OTHER LOCAL | \$6 | | | | | | \$ 6 |
| CON | OTHER LOCAL | \$ 19 | | | | | | \$ 19 |
| CON | STP | \$ 143 | | | | | | \$ 143 |
| Total Pr | Total Programmed Funding: \$ 168 | | | | | | | \$ 168 |

TIP ID: **NAP150002** County: Napa System: Local Road RTP ID: 240748 CTIPS ID: 20600005872

Sponsor: Napa County Implementing Agency: Napa County

Project Name: Garnett Bridge Greenwood Ave

Description: In Napa County: On Greenwood Avenue between Myrtledale Road and SR 29 over Garnett Creek; replace one lane bridge

damaged in earthquake with a two lane bridge

Air Quality Exempt Code: 1.02 - EXEMPT (40 CFR 93.126) - Projects that correct, improve, or eliminate a hazardous location or feature

Route: Post Mile From: Post Mile To: Toll Credits: \$693,935

| Phase | All funding in thousands | s of dollars Prior Years | FY 2016/17 | FY 2017/18 | FY 2018/19 | FY 2019/20 | Future Years | Total Programmed |
|----------|---------------------------------|-----------------------------|------------|------------|------------|------------|--------------|------------------|
| PE | HBP | \$ 650 | | | | | | \$ 650 |
| ROW | HBP | | | \$ 200 | | | | \$ 200 |
| CON | HBP | | | | | | \$ 5,200 | \$ 5,200 |
| Total Pr | Total Programmed Funding: \$650 | | | \$ 200 | | | \$ 5,200 | \$ 6,050 |



Draft 2017 TIP S4 -134 June 17,2016

Napa County

Bike/Pedestrian Projects

TIP ID: NAP130007 County: Napa System: State Highway RTP ID: 230381 CTIPS ID: 20600005810

Sponsor: Caltrans Implementing Agency: Caltrans

Project Name: Hwy 29 Grayson Ave. Signal Construction

Description: In St. Helena: At the intersection of Hwy 29 and Grayson Ave: Install three way signal with ADA ramp upgrades
Air Quality Exempt Code: 5.02 - EXEMPT (40 CFR 93.127) - Intersection signalization projects at individual intersections
Route: 29 Post Mile From: 27.9 Post Mile To: 28.1 Toll Credits:

| | All funding in thousands of dollars | | | | | | | |
|----------|-------------------------------------|-------------|------------|------------|------------|------------|--------------|------------------|
| Phase | Fund Source | Prior Years | FY 2016/17 | FY 2017/18 | FY 2018/19 | FY 2019/20 | Future Years | Total Programmed |
| ENV | OTHER LOCAL | \$ 72 | | | | | | \$ 72 |
| PSE | OTHER LOCAL | \$ 24 | | | | | | \$ 24 |
| ROW | OTHER LOCAL | \$ 10 | | | | | | \$ 10 |
| CON | OTHER LOCAL | \$ 60 | | | | | | \$ 60 |
| CON | RIP | \$ 300 | | | | | | \$ 300 |
| Total Pr | Total Programmed Funding: \$ 466 | | | | | | | \$ 466 |

TIP ID: **NAP150001** County: Napa System: State Highway RTP ID: 230518 CTIPS ID: 20600005841

Sponsor: Calistoga Implementing Agency: Calistoga

Project Name: SR 128 and Petrified Forest Intersection Imp

Description: In Calistoga: On SR 128 and Petrified Forest Road, convert 4-way stop controlled intersection to a traffic signal.

Air Quality Exempt Code: 5.02 - EXEMPT (40 CFR 93.127) - Intersection signalization projects at individual intersections

Route: 128 Post Mile From: 3.52 Post Mile To: 3.72 Toll Credits: \$66,527

| | All funding in thousands of do | llars | | | | | | |
|-----------|--------------------------------|-------------|------------|------------|------------|------------|--------------|------------------|
| Phase | Fund Source | Prior Years | FY 2016/17 | FY 2017/18 | FY 2018/19 | FY 2019/20 | Future Years | Total Programmed |
| PSE | OTHER LOCAL | | \$ 13 | | | | | \$ 13 |
| PSE | RIP | | \$ 105 | | | | | \$ 105 |
| ROW | OTHER LOCAL | | | \$ 6 | | | | \$ 6 |
| ROW | RIP | | | \$ 50 | | | | \$ 50 |
| CON | OTHER LOCAL | | | | \$ 51 | | | \$ 51 |
| CON | RIP | | | | \$ 425 | | | \$ 425 |
| Total Pro | ogrammed Funding: | | \$ 118 | \$ 56 | \$ 476 | | | \$ 650 |

TIP ID: NAP110029 County: Napa System: Local Road RTP ID: 240057 CTIPS ID: 20600005557

Sponsor: American Canyon Implementing Agency: American Canyon

Project Name: Eucalyptus Drive Realignment Complete Streets

Description: American Canyon: Eucalyptus Dr. from Theresa Rd to Hwy 29: Extend roadway and reconfigure intersection of Eucalyptus Dr

and Hwy 29 and Eucalyptus Drive and Theresa Road. Create complete street areas for pedestrians and bicyclist along the

extension.

Air Quality Exempt Code: Non-Exempt NRS - NON-EXEMPT - Not Regionally Significant Project

Route: Post Mile From: Post Mile To: Toll Credits:

| | All funding in thousand | ls of dollars | | | | | | |
|----------|---------------------------------|---------------|------------|------------|------------|------------|--------------|------------------|
| Phase | Fund Source | Prior Years | FY 2016/17 | FY 2017/18 | FY 2018/19 | FY 2019/20 | Future Years | Total Programmed |
| PE | OTHER LOCAL | \$ 528 | | | | | | \$ 528 |
| PSE | OTHER LOCAL | | | \$ 1,240 | | | | \$ 1,240 |
| ROW | OTHER LOCAL | | | \$ 776 | | | | \$ 776 |
| CON | OTHER LOCAL | | | | | | \$ 826 | \$ 826 |
| CON | RIP | | | | | | \$ 1,154 | \$ 1,154 |
| Total Pr | Fotal Programmed Funding: \$528 | | | \$ 2,016 | | | \$ 1,980 | \$ 4,524 |

TIP ID: NAP130006 County: Napa System: Local Road RTP ID: 230392 CTIPS ID: 20600005809

Sponsor: American Canyon Implementing Agency: American Canyon

Project Name: Devlin Road and Vine Trail Extension

Description: American Canyon: Devlin Road from the southern terminus 2,500 feet south to Green Island Road: Construct roadway

extension and Class I multipurpose path

Air Quality Exempt Code: Non-Exempt NRS - NON-EXEMPT - Not Regionally Significant Project

Route: Post Mile From: Post Mile To: Toll Credits:

| | All funding in thousands of dollars | | | | | | |
|-----------|-------------------------------------|-------------|------------|------------|------------|------------|-------------------------------|
| Phase | Fund Source | Prior Years | FY 2016/17 | FY 2017/18 | FY 2018/19 | FY 2019/20 | Future Years Total Programmed |
| ENV | RIP | \$ 297 | | | | | \$ 297 |
| ROW-C | Γ OTHER LOCAL | | \$ 800 | | | | \$ 800 |
| CON | OTHER LOCAL | | | \$ 1,785 | | | \$ 1,785 |
| Total Pro | ogrammed Funding: | \$ 297 | \$ 800 | \$ 1,785 | | | \$ 2,882 |

Napa County

Bike/Pedestrian Projects

TIP ID: NAP130004 County: Napa System: Public Lands/Trails RTP ID: 240083 CTIPS ID: 20600005764

Sponsor: Napa (City) Implementing Agency: Napa (City)

Project Name: Highway 29/Napa Creek Bicycle Path Upgrade

Description: Napa: On the North side of Napa Creek under Highway 29: Construct a Class 1 bicycle and pedestrian path

Air Quality Exempt Code: 3.02 - EXEMPT (40 CFR 93.126) - Bicycle and pedestrian facilities

Route: Post Mile From: Post Mile To: Toll Credits:

| | All funding in thousand | s of dollars | | | | | | |
|----------|--------------------------------|--------------|------------|------------|------------|------------|--------------|------------------|
| Phase | Fund Source | Prior Years | FY 2016/17 | FY 2017/18 | FY 2018/19 | FY 2019/20 | Future Years | Total Programmed |
| PE | BTA | \$ 25 | | | | | | \$ 25 |
| PE | OTHER LOCAL | \$ 3 | | | | | | \$ 3 |
| PE | TDA | \$ 72 | | | | | | \$ 72 |
| ROW | RTP-LRP | | | | | | \$ 40 | \$ 40 |
| CON | RTP-LRP | | | | | | \$ 385 | \$ 385 |
| Total Pr | otal Programmed Funding: \$100 | | | | | | \$ 425 | \$ 525 |

TIP ID: **NAP130003** County: Napa System: Local Road RTP ID: 230695 CTIPS ID: 20600005754

Sponsor: Napa County Implementing Agency: Napa County

Project Name: Airport Boulevard Rehabilitation

Description: In Napa County: On Airport Boulevard between SR 29 and Napa County Airport: Rehabilitate roadway and retrofit curb ramps

at 3 intersections, retaining existing Class II bicycle lanes.

Air Quality Exempt Code: 1.10 - EXEMPT (40 CFR 93.126) - Pavement resurfacing and/or rehabilitation

Route: Post Mile From: Post Mile To: Toll Credits:

| | All funding in thousands of | f dollars | | | | | | |
|----------|-----------------------------|-------------|------------|------------|------------|------------|--------------|------------------|
| Phase | Fund Source | Prior Years | FY 2016/17 | FY 2017/18 | FY 2018/19 | FY 2019/20 | Future Years | Total Programmed |
| PSE | OTHER LOCAL | | | | | | \$ 7 | \$ 7 |
| PSE | RIP | | | | | | \$ 57 | \$ 57 |
| CON | OTHER LOCAL | | | | | | \$ 578 | \$ 578 |
| CON | RIP | | | | | | \$ 1,275 | \$ 1,275 |
| Total Pr | Total Programmed Funding: | | | | | | \$ 1,916 | \$ 1,916 |

TIP ID: **NAP110014** County: Napa System: Local Road RTP ID: 240612 CTIPS ID: 20600004953

Sponsor: Napa Valley Transportation Authority Implementing Agency: Napa Valley Transportation Authority

Project Name: Napa Valley Vine Trail Design and Construction

Description: Napa County: Various locations: Design and construction of individual segments of Vine Trail.

Air Quality Exempt Code: 3.02 - EXEMPT (40 CFR 93.126) - Bicycle and pedestrian facilities

Route: Post Mile From: Post Mile To: Toll Credits:

| | All funding in thousands | of dollars | | | | | | |
|----------|--------------------------|-------------|------------|------------|------------|------------|--------------|------------------|
| Phase | Fund Source | Prior Years | FY 2016/17 | FY 2017/18 | FY 2018/19 | FY 2019/20 | Future Years | Total Programmed |
| PE | CMAQ | \$ 211 | | | | | | \$ 211 |
| PE | OTHER LOCAL | \$ 228 | | | | | | \$ 228 |
| PE | TCSP | \$ 800 | | | | | | \$ 800 |
| ROW | OTHER LOCAL | \$ 1 | | | | | | \$ 1 |
| ROW | TCSP | \$7 | | | | | | \$ 7 |
| CON | ATP-ST | \$ 3,600 | | | | | | \$ 3,600 |
| CON | OTHER LOCAL | \$ 1,728 | | | | | | \$ 1,728 |
| CON | TCSP | \$ 1,693 | | | | | | \$ 1,693 |
| CON | TDA | \$ 425 | | | | | | \$ 425 |
| Total Pr | ogrammed Funding: | \$ 8,693 | | | | | | \$ 8,693 |

TIP ID: NAP150003 County: Napa System: Local Road RTP ID: 240612 CTIPS ID: null

Sponsor: Napa Valley Transportation Authority Implementing Agency: Napa Valley Transportation Authority

Project Name: Napa Valley Vine Trail Calistoga-St. Helena Seg.

Description: In Napa County: From Calistoga to St. Helena: Construct multi-use trail

Air Quality Exempt Code: 3.02 - EXEMPT (40 CFR 93.126) - Bicycle and pedestrian facilities

Route: Post Mile From: Post Mile To: Toll Credits:

| | All funding in thousand | ls of dollars | | | | | | |
|----------|-------------------------|---------------|------------|------------|------------|------------|--------------|------------------|
| Phase | Fund Source | Prior Years | FY 2016/17 | FY 2017/18 | FY 2018/19 | FY 2019/20 | Future Years | Total Programmed |
| ENV | PRIVATE | \$ 200 | \$ 12 | | | | | \$ 212 |
| PSE | PRIVATE | \$ 100 | \$ 120 | | | | | \$ 220 |
| ROW | PRIVATE | \$ 50 | \$ 10 | | | | | \$ 60 |
| CON | ATP-REG | | | | \$ 6,106 | | | \$ 6,106 |
| CON | OTHER LOCAL | | | \$ 250 | \$ 500 | | | \$ 750 |
| CON | PRIVATE | | | \$ 1,054 | \$ 804 | | | \$ 1,858 |
| Total Pr | ogrammed Funding: | \$ 350 | \$ 142 | \$ 1,304 | \$ 7,410 | | | \$ 9,206 |



S4 -136

June 17,2016

Napa County

Bike/Pedestrian Projects

TIP ID: NAP130008 CTIPS ID: 20600005811 County: Napa System: Public Lands/Trails RTP ID: 240612

Sponsor: Yountville Implementing Agency: Yountville

Project Name: Hopper Creek Pedestrian Bridge and Path Project

Yountville: Along Hopper Creek from Oak Circle Open Space to Mission St: Construct multi-use pathway and a pedestrian Description:

bridge across Hopper Creek
at Code: 3.02 - EXEMPT (40 CFR 93.126) - Bicycle and pedestrian facilities Air Quality Exempt Code:

Post Mile From: Post Mile To: Toll Credits:

| Phase | All funding in thousands | of dollars Prior Years | FY 2016/17 | FY 2017/18 | FY 2018/19 | FY 2019/20 | Future Years | Total Programmed |
|-----------|---------------------------|---------------------------|------------|------------|------------|------------|--------------|------------------|
| PSE | RIP | | | | \$ 100 | | | \$ 100 |
| CON | RIP | | | | | \$ 400 | | \$ 400 |
| Total Pro | Total Programmed Funding: | | | | \$ 100 | \$ 400 | | \$ 500 |



S4 -137 Draft 2017 TIP June 17,2016

Napa County

Bike/Pedestrian Projects

The page left Intentionally blank



San Francisco County



San Francisco County

State Highway Projects

TIP ID: SF-070027 County: San Francisco System: State Highway RTP ID: 230555 CTIPS ID: 20600004036

Sponsor: San Francisco County Transport Authority (SFCTA) Implementing Agency: San Francisco County Transport

Project Name: Yerba Buena Island (YBI) Ramp Improvements

Description: San Francisco: On east side of the Yerba Buena Island Tunnel at SFOBB; Rehabilitate existing deficient bridges on the west

side of the Island.

Air Quality Exempt Code: 5.03 - EXEMPT (40 CFR 93.127) - Interchange reconfiguration projects

Route: 80 Post Mile From: 7.8 Post Mile To: 8.1 Toll Credits:

| | All funding in thousand | ds of dollars | | | | | | |
|-----------|--------------------------------------|---------------|------------|------------|------------|------------|--------------|------------------|
| Phase | Fund Source | Prior Years | FY 2016/17 | FY 2017/18 | FY 2018/19 | FY 2019/20 | Future Years | Total Programmed |
| PE | HBP | \$ 19,319 | | | | | | \$ 19,319 |
| PE | OTHER LOCAL | \$ 2,503 | | | | | | \$ 2,503 |
| ROW | BR-SEISMIC | \$ 579 | | \$ 34 | | | | \$ 614 |
| ROW | HBP | \$ 4,471 | | \$ 266 | | | | \$ 4,736 |
| CON | AC | \$ 30,139 | | \$ 41,556 | | | | \$ 71,695 |
| CON | BR-SEISMIC | \$ 7,579 | \$ 1,314 | | | | \$ 6,118 | \$ 15,011 |
| CON | HBP | \$ 58,500 | \$ 10,139 | | | | \$ 47,222 | \$ 115,862 |
| CON | OTHER LOCAL | \$ 3,905 | | \$ 5,384 | | | | \$ 9,289 |
| Total Pro | Total Programmed Funding: \$ 126,995 | | \$ 11,453 | \$ 47,240 | | | \$ 53,340 | \$ 239,029 |

TIP ID: SF-070030 County: San Francisco System: State Highway RTP ID: 98593 CTIPS ID: 20600004038

Sponsor: San Francisco Municipal Transport Agency (SFMTA) Implementing Agency: San Francisco Municipal Transport

Project Name: SFGO-Corridor Management

Description: Focused on the US 101 /Van Ness and Market Street corridors; Install new communications network and advanced traffic

signal control systems with elements citywide.

Air Quality Exempt Code: 5.07 - EXEMPT (40 CFR 93.128) - Traffic signal synchronization projects

Route: 101 Post Mile From: Post Mile To: Toll Credits:

| | All funding in thousands of | dollars | | | | | | |
|----------|-----------------------------|-------------|------------|------------|------------|------------|--------------|------------------|
| Phase | Fund Source | Prior Years | FY 2016/17 | FY 2017/18 | FY 2018/19 | FY 2019/20 | Future Years | Total Programmed |
| PE | AC | \$ 3,000 | | | | | | \$ 3,000 |
| PE | CMAQ | \$ 3,000 | | | | | | \$ 3,000 |
| PE | EARMARK | \$ 1,218 | | | | | | \$ 1,218 |
| PE | OTHER LOCAL | \$ 1,250 | | | | | | \$ 1,250 |
| PE | SALESTAX-MEASURE | \$ 389 | | | | | | \$ 389 |
| PE | XTRAN | \$ 353 | | | | | | \$ 353 |
| CON | AC | \$ 3,000 | | | | | | \$ 3,000 |
| CON | CMAQ | \$ 17,000 | | | | | | \$ 17,000 |
| CON | EARMARK | \$ 4,623 | | | | | | \$ 4,623 |
| CON | OTHER LOCAL | \$ 7,281 | \$ 2,000 | | | | | \$ 9,281 |
| CON | OTHER STATE | \$ 5,110 | | | | | | \$ 5,110 |
| CON | SALESTAX-MEASURE | \$ 1,555 | | | | | | \$ 1,555 |
| CON | XTRAN | \$ 7,093 | | | | | | \$ 7,093 |
| Total Pr | ogrammed Funding: | \$ 54,871 | \$ 2,000 | | | | | \$ 56,871 |

TIP ID: SF-130008 County: San Francisco System: State Highway RTP ID: 240523 CTIPS ID: 20600005551

Sponsor: San Francisco County Transport Authority (SFCTA) Implementing Agency: San Francisco County Transport

Project Name: HOV Lanes on US 101 in SF - Project Development

Description: San Francisco: US 101 from SF county line to Cesar Chavez: Planning, Preliminary Engineering, and Environmental to

convert one existing lane in each direction to HOV lanes

Air Quality Exempt Code: 4.01 - EXEMPT (40 CFR 93.126) - Planning and technical studies

Route: 101 Post Mile From: Post Mile To: Toll Credits:

| | All funding in thousands of | of dollars | | | | | | |
|---------------------------|-----------------------------|-------------|------------|------------|------------|------------|--------------|------------------|
| Phase | Fund Source | Prior Years | FY 2016/17 | FY 2017/18 | FY 2018/19 | FY 2019/20 | Future Years | Total Programmed |
| PE | OTHER LOCAL | | \$ 2,000 | | | | | \$ 2,000 |
| Total Programmed Funding: | | \$ 2,000 | | | | | \$ 2,000 | |

June 17,2016



San Francisco County

State Highway Projects

TIP ID: SF-991030 County: San Francisco System: State Highway RTP ID: 94089 CTIPS ID: 20600001448

Sponsor: San Francisco County Transport Authority (SFCTA) Implementing Agency: Caltrans

Project Name: US 101 Doyle Drive Replacement

Description: San Francisco: US 101 (Doyle Drive) from Lombard Street/Richardson Avenue to Route 1 Interchange; Replace/rehabilitate

roadway.

Air Quality Exempt Code: NON-EXEMPT

Route: 101 Post Mile From: 8.0 Post Mile To: 9.8 Toll Credits:

| Noute. | 101 1 031 101 | ile i ioiii. o.o | i OSt ivii | e 10. 3.0 | ' | | Ton Credits. | |
|-----------|--------------------------|------------------|------------|------------|------------|------------|--------------|------------------|
| | All funding in thousands | of dollars | | | | | | |
| Phase | Fund Source | Prior Years | FY 2016/17 | FY 2017/18 | FY 2018/19 | FY 2019/20 | Future Years | Total Programmed |
| ENV | EARMARK | \$ 5,437 | | | | | | \$ 5,437 |
| ENV | FLHP | \$ 7,200 | | | | | | \$ 7,200 |
| ENV | SALESTAX-MEASURE | \$ 5,874 | | | | | | \$ 5,874 |
| ENV | TCRP | \$ 9,000 | | | | | | \$ 9,000 |
| PSE | AC | \$ 20,240 | | | | | | \$ 20,240 |
| PSE | EARMARK | \$ 4,538 | | | | | | \$ 4,538 |
| PSE | FLHP | \$ 21,904 | | | | | | \$ 21,904 |
| PSE | RIP | \$ 6,374 | | | | | | \$ 6,374 |
| PSE | SALESTAX-MEASURE | \$ 3,004 | | | | | | \$ 3,004 |
| PSE | TCRP | \$ 4,700 | | | | | | \$ 4,700 |
| ROW-CT | AC | \$ 1,100 | | | | | | \$ 1,100 |
| ROW-CT | RIP | \$ 391 | | | | | | \$ 391 |
| ROW-CT | SALESTAX-MEASURE | \$ 6,000 | | | | | | \$ 6,000 |
| ROW | AC | \$ 32,300 | | | | | | \$ 32,300 |
| ROW | EARMARK | \$ 2,622 | | | | | | \$ 2,622 |
| ROW | FLHP | \$ 31,261 | | | | | | \$ 31,261 |
| ROW | RIP | \$ 10,101 | | | | | | \$ 10,101 |
| CON-CT | AB1171-AB144 | \$ 3,000 | | | | | | \$ 3,000 |
| CON-CT | AC | \$ 32,030 | | | | | | \$ 32,030 |
| CON-CT | ST-STP | \$ 10,863 | | | | | | \$ 10,863 |
| CON-CT | TCRP | \$ 1,300 | | | | | | \$ 1,300 |
| CON | AB1171-AB144 | \$ 77,000 | | | | | | \$ 77,000 |
| CON | AC | \$ 183,620 | | | | | | \$ 183,620 |
| CON | FLHP | \$ 3,704 | | | | | | \$ 3,704 |
| CON | OTHER LOCAL | \$ 75,000 | | | | | | \$ 75,000 |
| CON | PROP | \$ 19,366 | | | | | | \$ 19,366 |
| CON | RIP | \$ 72,235 | | | | | | \$ 72,235 |
| CON | SALESTAX-MEASURE | \$ 50,683 | | | | | | \$ 50,683 |
| CON | SHA | \$ 21,200 | \$ 21,200 | \$ 21,200 | \$ 21,200 | \$ 21,200 | \$ 1,024,070 | \$ 1,130,070 |
| CON | ST-STP | \$ 75,819 | | | | | | \$ 75,819 |
| CON | STP | \$ 34,000 | | | | | | \$ 34,000 |
| CON | TIGER | \$ 46,000 | | | | | | \$ 46,000 |
| Total Pro | grammed Funding: | \$ 877,867 | \$ 21,200 | \$ 21,200 | \$ 21,200 | \$ 21,200 | \$ 1,024,070 | \$ 1,986,737 |



Draft 2017 TIP S4 -140 June 17,2016

San Francisco County

Local Road Projects

TIP ID: SF-170002 County: San Francisco System: Local Road RTP ID: 22425 CTIPS ID: null

Sponsor: Metropolitan Transportation Commission (MTC) Implementing Agency: San Francisco County Transport

Project Name: Regional Planning Activities and PPM - SF County

Description: San Francisco: Regional Planning Activities and Planning, Programming and Monitoring (PPM)

Air Quality Exempt Code: 4.03 - EXEMPT (40 CFR 93.126) - Planning activities conducted pursuant to titles 23 and 49 U.S.C

Route: Post Mile From: Post Mile To: Toll Credits:

| | All funding in thousands | of dollars | | | | | | |
|----------|---------------------------|-------------|------------|------------|------------|------------|--------------|------------------|
| Phase | Fund Source | Prior Years | FY 2016/17 | FY 2017/18 | FY 2018/19 | FY 2019/20 | Future Years | Total Programmed |
| ENV | RIP | | \$ 447 | \$ 667 | | | | \$ 1,114 |
| PE | OTHER LOCAL | | | \$ 518 | | | | \$ 518 |
| PE | STP | | | \$ 3,997 | | | | \$ 3,997 |
| Total Pr | Total Programmed Funding: | | | \$ 5,182 | | | | \$ 5,629 |

TIP ID: SF-110011 County: San Francisco System: Local Road RTP ID: 240681 CTIPS ID: 20600004859

Sponsor: San Francisco County Transport Authority (SFCTA) Implementing Agency: San Francisco County Transport

Project Name: Integrated Public-Private Partnership TDM Program

Description: San Francisco: Implement pilot TDM strategies: (a) parking cash-out programs and TDM related approaches, and (b) Muni

Partners shuttle coordination and expansion. Includes program evaluation.

Air Quality Exempt Code: 3.01 - EXEMPT (40 CFR 93.126) - Continuation of ride-sharing and van-pooling promotion activities at current

levels

Route: Post Mile From: Post Mile To: Toll Credits:

| | All funding in thousands of dollars | | | | | | | |
|----------|-------------------------------------|-------------|------------|------------|------------|------------|--------------|------------------|
| Phase | Fund Source | Prior Years | FY 2016/17 | FY 2017/18 | FY 2018/19 | FY 2019/20 | Future Years | Total Programmed |
| CON | CMAQ | \$ 750 | | | | | | \$ 750 |
| CON | OTHER LOCAL | \$ 46 | \$ 10 | | | | | \$ 56 |
| CON | SALESTAX-MEASURE | \$ 79 | | | | | | \$ 79 |
| CON | TFCA | \$ 150 | | | | | | \$ 150 |
| Total Pr | Total Programmed Funding: \$1,025 | | \$ 10 | | | | | \$ 1,035 |

TIP ID: **SF-110049** County: San Francisco System: Local Road RTP ID: 240728 CTIPS ID: 20600005458

Sponsor: San Francisco County Transport Authority (SFCTA) Implementing Agency: San Francisco County Transport

Project Name: Treasure Island Congestion Pricing Program

Description: San Francisco: Treasure Island: Implement Congestion Pricing Program. project is phased

Air Quality Exempt Code: NON-EXEMPT

Route: Post Mile From: Post Mile To: Toll Credits:

| | All funding in thousands of o | dollars | | | | | | |
|-----------|-----------------------------------|-------------|------------|------------|------------|------------|--------------|------------------|
| Phase | Fund Source | Prior Years | FY 2016/17 | FY 2017/18 | FY 2018/19 | FY 2019/20 | Future Years | Total Programmed |
| PE | OTHER LOCAL | \$ 1,650 | \$ 500 | | | | \$ 696 | \$ 2,846 |
| PE | RTP-LRP | | | | | | \$ 326 | \$ 326 |
| PE | SALESTAX-MEASURE | \$ 250 | \$ 110 | | | | | \$ 360 |
| PE | VPPP | \$ 480 | | | | | | \$ 480 |
| PSE | OTHER LOCAL | | | \$ 500 | | | \$ 907 | \$ 1,407 |
| PSE | RTP-LRP | | | | | | \$ 728 | \$ 728 |
| CON | OTHER LOCAL | | | \$ 783 | \$ 217 | | \$ 722 | \$ 1,722 |
| CON | RTP-LRP | | | | | | \$ 866 | \$ 866 |
| Total Pro | Total Programmed Funding: \$2,380 | | \$ 610 | \$ 1,283 | \$ 217 | | \$ 4,245 | \$ 8,735 |

TIP ID: SF-130004 County: San Francisco System: Local Road RTP ID: 240400 CTIPS ID: 20600005543

Sponsor: San Francisco County Transport Authority (SFCTA) Implementing Agency: San Francisco County Transport

Project Name: Treasure Is/Yerba Buena Is Street Improvements

Description: On Treasure Island: Implement Treasure Island/Yerba Buena Island street network Project includes a new street network,

traffic calming, bike & pedestrian improvements, streetscape and transit/shuttle stops.

Air Quality Exempt Code: NON-EXEMPT

Route: Post Mile From: Post Mile To: Toll Credits:

| | All funding in thousands | of dollars | | | | | | |
|---------------------------------|--------------------------|-------------|------------|------------|------------|------------|--------------|------------------|
| Phase | Fund Source | Prior Years | FY 2016/17 | FY 2017/18 | FY 2018/19 | FY 2019/20 | Future Years | Total Programmed |
| PE | OTHER LOCAL | \$ 500 | | | | | | \$ 500 |
| ROW | OTHER LOCAL | | \$ 1,000 | | | | | \$ 1,000 |
| CON | PRIVATE | | | | \$ 1,000 | \$ 5,000 | \$ 40,460 | \$ 46,460 |
| Total Programmed Funding: \$500 | | \$ 1,000 | | \$ 1,000 | \$ 5,000 | \$ 40,460 | \$ 47,960 | |



San Francisco County

Local Road Projects

TIP ID: SF-130017 County: San Francisco System: Local Road RTP ID: 240728 CTIPS ID: 20600005716

Sponsor: San Francisco County Transport Authority (SFCTA)

Project Name: SF Downtown Congestion Pricing (NE Cordon)

Description: San Francisco: In the northeast part of the city bounded by Laguna, Guerrero, and 18th St: Implement or pilot a mobility

improvement and congestion pricing program charging a peak hour toll (capped at \$6/day) for drivers crossing into or out of

Implementing Agency:

Other

the area

Air Quality Exempt Code: NON-EXEMPT

Route: Post Mile From: Post Mile To: Toll Credits:

| | All funding in thousands of o | dollars | | | | | | |
|----------|----------------------------------|-------------|------------|------------|------------|------------|--------------|------------------|
| Phase | Fund Source | Prior Years | FY 2016/17 | FY 2017/18 | FY 2018/19 | FY 2019/20 | Future Years | Total Programmed |
| PE | OTHER LOCAL | \$ 100 | | | | | | \$ 100 |
| PE | SALESTAX-MEASURE | \$ 200 | | | | | | \$ 200 |
| CON | OTHER LOCAL | | \$ 2,000 | | | | | \$ 2,000 |
| CON | RTP-LRP | | | | | | \$ 101,900 | \$ 101,900 |
| Total Pr | Total Programmed Funding: \$ 300 | | \$ 2,000 | | | | \$ 101,900 | \$ 104,200 |

TIP ID: SF-090004 County: San Francisco System: Local Road RTP ID: 230490 CTIPS ID: 20600004275

Sponsor: San Francisco Dept of Public Works (SFDPW) Implementing Agency: San Francisco Dept of Public Works

Project Name: Harney Way Roadway Widening

Description: In San Francisco: Harney Way from US 101 to Jamestown:Improvements including right-of-way engineering, land acquisition

for future widening of roadway, design, landscaping and sidewalk improvements, roadway construction, and traffic signal

improvements.

Air Quality Exempt Code: NON-EXEMPT

Route: 101 Post Mile From: Post Mile To: Toll Credits:

| | All funding in thousands | of dollars | | | | | | |
|----------|--------------------------|-------------|------------|------------|------------|------------|--------------|------------------|
| Phase | Fund Source | Prior Years | FY 2016/17 | FY 2017/18 | FY 2018/19 | FY 2019/20 | Future Years | Total Programmed |
| ENV | OTHER LOCAL | \$ 300 | | | | | | \$ 300 |
| PE | EARMARK | \$ 63 | | | | | | \$ 63 |
| PE | OTHER LOCAL | \$ 37 | | | | | | \$ 37 |
| PE | PRIVATE | \$ 600 | | | | | | \$ 600 |
| ROW | EARMARK | \$ 475 | | | | | | \$ 475 |
| ROW | OTHER LOCAL | | \$ 205 | | | | | \$ 205 |
| CON | OTHER LOCAL | | | \$ 320 | | | | \$ 320 |
| CON | PRIVATE | | | \$ 12,000 | | | | \$ 12,000 |
| CON | RTP-LRP | | | | | | \$ 10,050 | \$ 10,050 |
| Total Pr | ogrammed Funding: | \$ 1,475 | \$ 205 | \$ 12,320 | | | \$ 10,050 | \$ 24,050 |

TIP ID: **SF-110005** County: San Francisco System: Local Road RTP ID: 240490 CTIPS ID: 20600004629

Sponsor: San Francisco Dept of Public Works (SFDPW) Implementing Agency: San Francisco Dept of Public Works

Project Name: Great Highway Restoration

Description: San Francisco: Great Highway: From Sloat to Skyline Hwy: Ph 1. Restore and stabilize roadway, stop bluff slides, and protect

infrastructure. Phase 2. Implement road diet by closing remaining SB lane and converting 2 NB lanes to 1 NB lane and 1 SB

lane.

Air Quality Exempt Code: 1.10 - EXEMPT (40 CFR 93.126) - Pavement resurfacing and/or rehabilitation

Route: Post Mile From: Post Mile To: Toll Credits:

| | All funding in thousands of dollars | | | | | | | |
|----------|-------------------------------------|-------------|------------|------------|------------|------------|--------------|------------------|
| Phase | Fund Source | Prior Years | FY 2016/17 | FY 2017/18 | FY 2018/19 | FY 2019/20 | Future Years | Total Programmed |
| PE | ERS | \$ 795 | | | | | | \$ 795 |
| PE | SALESTAX-MEASURE | \$ 103 | | | | | | \$ 103 |
| CON | ERS | \$ 2,898 | \$ 2,682 | | | | | \$ 5,580 |
| CON | SALESTAX-MEASURE | | \$ 347 | | | | | \$ 347 |
| Total Pr | Total Programmed Funding: \$3,796 | | \$ 3,030 | | | | | \$ 6,826 |

TIP ID: **SF-13006** County: San Francisco System: Local Road RTP ID: 240147 CTIPS ID: 20600005534

Sponsor: San Francisco Dept of Public Works (SFDPW) Implementing Agency: San Francisco Dept of Public Works

Project Name: Southeast Waterfront Transportation Improvements

Description: San Francisco: Between HP Shipyard and Candlestick Pt: improve roadways to facilitate 5-mile, multi-modal corridor,

connecting project area with the Bayshore Intermodal Station. Project development and AQ conformity analysis were part of

SF-010038

Air Quality Exempt Code: NON-EXEMPT

Route: Post Mile From: Post Mile To: Toll Credits:

| | All funding in thousand | s of dollars | | | | | | |
|----------|--------------------------------------|--------------|------------|------------|------------|------------|--------------|------------------|
| Phase | Fund Source | Prior Years | FY 2016/17 | FY 2017/18 | FY 2018/19 | FY 2019/20 | Future Years | Total Programmed |
| PE | OTHER LOCAL | \$ 200 | | | | | | \$ 200 |
| CON | OTHER LOCAL | \$ 1,804 | | | | \$ 100,049 | | \$ 101,853 |
| CON | PRIVATE | \$ 103,568 | | | | | | \$ 103,568 |
| CON | RTP-LRP | | | | | | \$ 47,703 | \$ 47,703 |
| Total Pr | Total Programmed Funding: \$ 105,572 | | | | | \$ 100,049 | \$ 47,703 | \$ 253,324 |



Draft 2017 TIP S4 -142 June 17,2016

San Francisco County

Local Road Projects

TIP ID: SF-110002 County: San Francisco System: Local Road RTP ID: 240358 CTIPS ID: 20600004709

Sponsor: San Francisco Municipal Transport Agency (SFMTA) Implementing Agency: San Francisco Municipal Transport

Project Name: Mission Bay/UCSF Multi-Modal Transportation Imps.

Description: San Francisco: Mission Bay: street additions, connections, realignments, improvements and enhancements; widen I-

280/Mariposa off-ramp; and construct a transit loop for the T-third light rail line.

Air Quality Exempt Code: NON-EXEMPT

Route: Post Mile From: Post Mile To: Toll Credits:

| | All funding in thousand | ds of dollars | | | | | | |
|----------|-------------------------|---------------|------------|------------|------------|------------|--------------|------------------|
| Phase | Fund Source | Prior Years | FY 2016/17 | FY 2017/18 | FY 2018/19 | FY 2019/20 | Future Years | Total Programmed |
| ENV | OTHER LOCAL | \$ 100 | | | | | | \$ 100 |
| PSE | OTHER LOCAL | \$ 1,445 | | | | | | \$ 1,445 |
| CON | OTHER LOCAL | \$ 10,345 | \$ 2,000 | | | | | \$ 12,345 |
| CON | PROP | \$ 1,382 | | | | | | \$ 1,382 |
| CON | RTP-LRP | | | | | | \$ 24,420 | \$ 24,420 |
| CON | FED-DISC | \$ 10,000 | | | | | | \$ 10,000 |
| Total Pr | ogrammed Funding: | \$ 23,272 | \$ 2,000 | | | | \$ 24,420 | \$ 49,692 |

TIP ID: SF-110037 County: San Francisco System: Local Road RTP ID: 240681 CTIPS ID: 20600005345

Sponsor: San Francisco Municipal Transport Agency (SFMTA) Implementing Agency: San Francisco Municipal Transport

Project Name: Linked Priced Electric Bikesharing

Description: In San Francisco and select Bay Area cities: Apply ITS technology and differential pricing with the colocation of shared electric

bicycles within City CarShare's existing systems

Air Quality Exempt Code: 3.02 - EXEMPT (40 CFR 93.126) - Bicycle and pedestrian facilities

Route: Post Mile From: Post Mile To: Toll Credits:

| | All funding in thousand | ds of dollars | | | | | | |
|----------|-------------------------|---------------|------------|------------|------------|------------|--------------|------------------|
| Phase | Fund Source | Prior Years | FY 2016/17 | FY 2017/18 | FY 2018/19 | FY 2019/20 | Future Years | Total Programmed |
| PE | OTHER LOCAL | \$ 84 | | | | | | \$ 84 |
| PE | VPPP | \$ 337 | | | | | | \$ 337 |
| CON | OTHER LOCAL | \$ 292 | | | | | | \$ 292 |
| CON | VPPP | \$ 1,167 | | | | | | \$ 1,167 |
| Total Pr | ogrammed Funding: | \$ 1,880 | | | | | | \$ 1,880 |

TIP ID: SF-130002 County: San Francisco System: Local Road RTP ID: 240399 CTIPS ID: 20600005536

Sponsor: San Francisco Municipal Transport Agency (SFMTA) Implementing Agency: San Francisco Municipal Transport

Project Name: Implement Parkmerced Street Network

Description: In San Francisco: Implement Parkmerced Street Network (includes a new street network, traffic calming, pedestrian

improvements, biking improvements, streetscape improvements, and transit/shuttle stops)

Air Quality Exempt Code: NON-EXEMPT

Route: Post Mile From: Post Mile To: Toll Credits:

| | All funding in thousand | ds of dollars | | | | | | |
|----------|---------------------------------|---------------|------------|------------|------------|------------|--------------|------------------|
| Phase | Fund Source | Prior Years | FY 2016/17 | FY 2017/18 | FY 2018/19 | FY 2019/20 | Future Years | Total Programmed |
| PE | OTHER LOCAL | \$ 500 | | | | | | \$ 500 |
| ROW | OTHER LOCAL | | | \$ 500 | | | | \$ 500 |
| CON | OTHER LOCAL | | | \$ 500 | | | | \$ 500 |
| CON | RTP-LRP | | | | | | \$ 46,460 | \$ 46,460 |
| Total Pr | Total Programmed Funding: \$500 | | | \$ 1,000 | | | \$ 46,460 | \$ 47,960 |

TIP ID: SF-150009 County: San Francisco System: Local Road RTP ID: 240488 CTIPS ID: 20600005933

Sponsor: San Francisco Municipal Transport Agency (SFMTA) Implementing Agency: San Francisco Municipal Transport

Project Name: San Francisco Citywide Bicycle Wayfinding

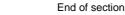
Description: San Francisco: Citywide: Implement an effective bicycle wayfinding signage system throughout San Francisco. This system

will increase ridership by improving both the comfort of riding and the ability to navigate the bicycle network.

Air Quality Exempt Code: 3.02 - EXEMPT (40 CFR 93.126) - Bicycle and pedestrian facilities

Route: Post Mile From: Post Mile To: Toll Credits:

| | All funding in thousands of | dollars | | | | | | |
|----------|-----------------------------|-------------|------------|------------|------------|------------|--------------|------------------|
| Phase | Fund Source | Prior Years | FY 2016/17 | FY 2017/18 | FY 2018/19 | FY 2019/20 | Future Years | Total Programmed |
| ENV | SALESTAX-MEASURE | \$ 55 | | | | | | \$ 55 |
| PSE | SALESTAX-MEASURE | \$ 144 | | | | | | \$ 144 |
| CON | ATP-REG | \$ 792 | | | | | | \$ 792 |
| CON | SALESTAX-MEASURE | \$ 154 | | | | | | \$ 154 |
| Total Pr | ogrammed Funding: | \$ 1,145 | | | | | | \$ 1,145 |





Draft 2017 TIP S4 -143 June 17,2016

San Francisco County

Local Road Projects

The page left Intentionally blank



San Francisco County

Bike/Pedestrian Projects

TIP ID: SF-150016 County: San Francisco System: State Highway RTP ID: 240543 CTIPS ID: null

Sponsor: San Francisco Dept of Public Works (SFDPW) Implementing Agency: San Francisco Dept of Public Works

Project Name: Lombard Street Vision Zero Project

Description: In San Francisco: On Lombard/US-101 between Broderick St and Franklin St; Install curb extensions and other pedestrian

safety and transit features. Project is phased.

Air Quality Exempt Code: 1.07 - EXEMPT (40 CFR 93.126) - Traffic control devices and operating assistance other than signalization

projects

Post Mile From: Post Mile To: Toll Credits: Route: 101 All funding in thousands of dollars FY 2016/17 FY 2017/18 FY 2018/19 FY 2019/20 Phase Fund Source Prior Years Future Years Total Programmed ENV OTHER LOCAL \$ 110 \$ 110 OTHER LOCAL **PSE** \$4,002 \$4,002 PSE SALESTAX-MEASURE \$ 613 \$613 CON ATP-REG \$ 2,507 \$ 2 507 CON OTHER LOCAL \$ 10 \$ 1,133 \$1,143 CON \$ 1,910 \$ 1,910 SALESTAX-MEASURE CON \$ 33 \$614 \$ 647 Total Programmed Funding: \$ 4,768 \$ 6,164 \$ 10,932

TIP ID: **SF-130021** County: San Francisco System: Local Road RTP ID: 240731 CTIPS ID: 20600005835

Sponsor: Port of San Francisco Implementing Agency: Port of San Francisco

Project Name: Pier 70 19th Street & Illinois Street Sidewalk

Description: San Francisco: 19th St from Illinois St to approximately 600' east: Construct new 19th St roadway and bike/ped

improvements; On Illinois Street from 18th and 19th: construct new sidewalk and other bike/ped improvements to support

Bay Trail gap closures.

Air Quality Exempt Code: Non-Exempt NRS - NON-EXEMPT - Not Regionally Significant Project

Route: Post Mile From: Post Mile To: Toll Credits:

| | All funding in thousar | nds of dollars | | | | | | |
|----------|------------------------|----------------|------------|------------|------------|------------|--------------|------------------|
| Phase | Fund Source | Prior Years | FY 2016/17 | FY 2017/18 | FY 2018/19 | FY 2019/20 | Future Years | Total Programmed |
| PE | OTHER LOCAL | \$ 370 | | | | | | \$ 370 |
| CON | OTHER LOCAL | | \$ 1,850 | | | | | \$ 1,850 |
| CON | STP | | \$ 1,000 | | | | | \$ 1,000 |
| Total Pr | ogrammed Funding: | \$ 370 | \$ 2,850 | | | | | \$ 3,220 |

TIP ID: SF-150008 County: San Francisco System: Local Road RTP ID: 240490 CTIPS ID: 20600005921

Sponsor: San Francisco County Transport Authority (SFCTA) Implementing Agency: San Francisco Dept of Public Works

Project Name: Quint-Jerrold Connector Road

Description: San Francisco: From Oakdale Ave to Jerrold Ave: Provide an alternate access route between Oakdale and Jerrold Avenues

and across the Caltrain tracks, to be coordinated with Caltrain's Quint Street Bridge Replacement project which will close

Quint Street.

Air Quality Exempt Code: Non-Exempt NRS - NON-EXEMPT - Not Regionally Significant Project

Route: Post Mile From: Post Mile To: Toll Credits:

| Phase | All funding in thousands of Fund Source | dollars Prior Years | FY 2016/17 | FY 2017/18 | FY 2018/19 | FY 2019/20 | Future Years | Total Programmed |
|----------|---|------------------------|------------|------------|------------|------------|--------------|------------------|
| ENV | SALESTAX-MEASURE | \$ 183 | | | | | | \$ 183 |
| PE | OTHER LOCAL | \$2 | | | | | | \$2 |
| PE | SALESTAX-MEASURE | \$ 598 | | | | | | \$ 598 |
| PSE | OTHER LOCAL | | \$ 107 | | | | | \$ 107 |
| PSE | SALESTAX-MEASURE | | \$ 376 | | | | | \$ 376 |
| ROW | SALESTAX-MEASURE | \$ 1,914 | | | | | | \$ 1,914 |
| CON | OTHER LOCAL | | | \$ 1,891 | | | | \$ 1,891 |
| CON | RTP-LRP | | | | | | \$ 851 | \$ 851 |
| CON | SALESTAX-MEASURE | \$ 4,000 | | \$ 118 | | | | \$ 4,118 |
| Total Pr | ogrammed Funding: | \$ 6,697 | \$ 483 | \$ 2,009 | | | \$ 851 | \$ 10,040 |

San Francisco County

Bike/Pedestrian Projects

TIP ID: SF-150013 County: San Francisco System: Local Road RTP ID: 240543 CTIPS ID: null

Sponsor: San Francisco County Transport Authority (SFCTA) Implementing Agency: San Francisco County Transport

Project Name: SB I-280 Off-Ramp at Ocean Ave Realignment

Description: San Francisco: I-280/Ocean Avenue Interchange: Realign the southbound I-280 off-ramp to Ocean Avenue into a T

intersection with a new signal on Ocean Avenue

Air Quality Exempt Code: 5.03 - EXEMPT (40 CFR 93.127) - Interchange reconfiguration projects

Route: 280 Post Mile From: Post Mile To: Toll Credits:

| | All funding in thousands of o | dollars | | | | | | |
|----------|----------------------------------|-------------|------------|------------|------------|------------|--------------|------------------|
| Phase | Fund Source | Prior Years | FY 2016/17 | FY 2017/18 | FY 2018/19 | FY 2019/20 | Future Years | Total Programmed |
| ENV | SALESTAX-MEASURE | \$ 750 | | | | | | \$ 750 |
| PSE | OTHER LOCAL | | \$ 500 | | | | | \$ 500 |
| CON | OTHER LOCAL | | | \$ 1,500 | | | | \$ 1,500 |
| CON | RTP-LRP | | | | | | \$ 2,850 | \$ 2,850 |
| Total Pr | Total Programmed Funding: \$ 750 | | \$ 500 | \$ 1,500 | | | \$ 2,850 | \$ 5,600 |

TIP ID: SF-130018 County: San Francisco System: Local Road RTP ID: 240747 CTIPS ID: 20600005747

Sponsor: San Francisco Depart of Public Health (SFDPH) Implementing Agency: San Francisco Depart of Public Health

Project Name: SF SRTS Non-Infrastructure Program

Description: In San Francisco: Countywide: Expansion of the existing San Francisco SRTS education and outreach program.

Air Quality Exempt Code: 4.02 - EXEMPT (40 CFR 93.126) - Grants for training and research programs

Route: Post Mile From: Post Mile To: Toll Credits: \$165,053

| | All funding in thousands of dollars | | | | | | | |
|----------|-------------------------------------|-------------|------------|------------|------------|------------|--------------|------------------|
| Phase | Fund Source | Prior Years | FY 2016/17 | FY 2017/18 | FY 2018/19 | FY 2019/20 | Future Years | Total Programmed |
| CON | CMAQ | \$ 1,439 | | | | | | \$ 1,439 |
| CON | OTHER LOCAL | | \$ 191 | | | | | \$ 191 |
| Total Pr | Total Programmed Funding: \$1,439 | | \$ 191 | | | | | \$ 1,630 |

TIP ID: SF-150003 County: San Francisco System: Local Road RTP ID: 240747 CTIPS ID: 20600005877

Sponsor: San Francisco Depart of Public Health (SFDPH) Implementing Agency: San Francisco Depart of Public Health

Project Name: San Francisco Safe Routes to School (ATP)

Description: San Francisco: Citywide: Implement effective policy, education, enforcement and outreach strategies to increase walking,

biking, transit, and carpooling for ALL students in school years 2015-17.

Air Quality Exempt Code: 4.12 - EXEMPT (40 CFR 93.126) - Transportation enhancement activities (except rehabilitation and operation of

historic transportation buildings, structures, or facilities)
Post Mile From: Post Mile To:

TIP ID: SF-150017 County: San Francisco System: Local Road RTP ID: 240747 CTIPS ID: null

Sponsor: San Francisco Depart of Public Health (SFDPH) Implementing Agency: San Francisco Depart of Public Health

Project Name: SF Safe Routes to School 2017-2019

Description: San Francisco: Citywide: Implement a pilot proposal that includes innovative educational, encouragement, and evaluation

activities and deliverables to increase safe walking and biking by schoolchildren and their families for school years 2017-

Toll Credits:

2019.

Air Quality Exempt Code: 4.02 - EXEMPT (40 CFR 93.126) - Grants for training and research programs

Route: Post Mile From: Post Mile To: Toll Credits: \$ 276,542

| | All funding in thousands of | dollars | | | | | | |
|-----------|-----------------------------|-------------|------------|------------|------------|------------|--------------|------------------|
| Phase | Fund Source | Prior Years | FY 2016/17 | FY 2017/18 | FY 2018/19 | FY 2019/20 | Future Years | Total Programmed |
| CON | ATP-REG | | \$ 2,411 | | | | | \$ 2,411 |
| CON | OTHER LOCAL | | | \$ 67 | \$ 67 | | | \$ 133 |
| Total Pro | Total Programmed Funding: | | \$ 2,411 | \$ 67 | \$ 67 | _ | | \$ 2,544 |



Route:

Draft 2017 TIP S4 -146 June 17,2016

San Francisco County

Bike/Pedestrian Projects

TIP ID: **SF-010038** County: San Francisco System: Local Road RTP ID: 21549 CTIPS ID: 20600002268

Sponsor: San Francisco Dept of Public Works (SFDPW) Implementing Agency: San Francisco Dept of Public Works

Project Name: Bayview Transportation Improvements

Description: In San Francisco: From US 101 to the Hunters Point Shipyard along: 25th, I280-Illinois; Cesar Chavez, US101-Illinois; Illinois,

25th-Cargo; Cargo, Illinois-Jennings; Jennings, Cargo-Evans; Evans, Cesar Chavez-Jennings: Implement direct access

routes

Air Quality Exempt Code: NON-EXEMPT

Route: Post Mile From: Post Mile To: Toll Credits:

| | All funding in thousand | ds of dollars | | | | | | |
|----------|------------------------------------|---------------|------------|------------|------------|------------|--------------|------------------|
| Phase | Fund Source | Prior Years | FY 2016/17 | FY 2017/18 | FY 2018/19 | FY 2019/20 | Future Years | Total Programmed |
| ENV | EARMARK | \$ 8,355 | | | | | | \$ 8,355 |
| PSE | OTHER LOCAL | \$ 500 | | | | | | \$ 500 |
| ROW | OTHER LOCAL | \$ 500 | | | \$ 288 | | | \$ 788 |
| CON | EARMARK | \$ 957 | | | | | | \$ 957 |
| CON | OTHER LOCAL | | \$ 712 | | | | | \$ 712 |
| CON | RTP-LRP | | | | | | \$ 24,838 | \$ 24,838 |
| Total Pr | Total Programmed Funding: \$10,312 | | \$ 712 | | \$ 288 | | \$ 24,838 | \$ 36,150 |

TIP ID: SF-110006 County: San Francisco System: Local Road RTP ID: 240163 CTIPS ID: 20600004631

Sponsor: San Francisco Dept of Public Works (SFDPW) Implementing Agency: San Francisco Dept of Public Works

Project Name: Hunters Pt Shipyard and Candlestick Pt Local Roads

Description: In San Francisco: Hunters Point Shipyard and Candlestick Point: Implement new local streets to support multi-modal mixed

use development. The project is phased.

Air Quality Exempt Code: NON-EXEMPT

Route: 101 Post Mile From: Post Mile To: Toll Credits:

| | All funding in thousand | ds of dollars | | | | | | |
|----------|-----------------------------------|---------------|------------|------------|------------|------------|--------------|------------------|
| Phase | Fund Source | Prior Years | FY 2016/17 | FY 2017/18 | FY 2018/19 | FY 2019/20 | Future Years | Total Programmed |
| PE | OTHER LOCAL | \$ 50 | | | | | | \$ 50 |
| PE | PRIVATE | \$ 2,000 | | | | | | \$ 2,000 |
| ROW | PRIVATE | | \$ 2,000 | | | | \$ 28,000 | \$ 30,000 |
| CON | PRIVATE | | | \$ 3,000 | | | \$ 303,100 | \$ 306,100 |
| Total Pr | Total Programmed Funding: \$2,050 | | \$ 2,000 | \$ 3,000 | | | \$ 331,100 | \$ 338,150 |

TIP ID: SF-130001 County: San Francisco System: Local Road RTP ID: 240155 CTIPS ID: 20600005552

Sponsor: San Francisco Dept of Public Works (SFDPW) Implementing Agency: San Francisco Dept of Public Works

Project Name: SF- Better Market Street Transportation Elements

Description: In San Francisco: Market St from Steuart St to Octavia Blvd: improve roadway, including resurfacing, sidewalk and transit

boarding improvements, transit connections, traffic signals, transportation circulation changes and utility relocation and

upgrade.

Air Quality Exempt Code: NON-EXEMPT

Route: Post Mile From: Post Mile To: Toll Credits:

| | All funding in thousands | s of dollars | | | | | | |
|----------|----------------------------------|--------------|------------|------------|------------|------------|--------------|------------------|
| Phase | Fund Source | Prior Years | FY 2016/17 | FY 2017/18 | FY 2018/19 | FY 2019/20 | Future Years | Total Programmed |
| ENV | OTHER LOCAL | \$ 500 | | | | | | \$ 500 |
| PSE | OTHER LOCAL | \$ 500 | | | | | | \$ 500 |
| ROW | OTHER LOCAL | | | \$ 500 | | | | \$ 500 |
| CON | OTHER LOCAL | | | | \$ 1,500 | | | \$ 1,500 |
| CON | RTP-LRP | | | | | | \$ 203,400 | \$ 203,400 |
| Total Pr | otal Programmed Funding: \$1,000 | | | \$ 500 | \$ 1,500 | | \$ 203,400 | \$ 206,400 |

TIP ID: SF-130007 County: San Francisco System: Local Road RTP ID: 240370 CTIPS ID: 20600005546

Sponsor: San Francisco Dept of Public Works (SFDPW) Implementing Agency: San Francisco Dept of Public Works

Project Name: HOPE SF Street Grid Phase 1

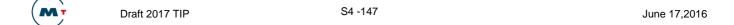
Description: In San Francisco: Hunters View in Southeast at the intersections of Evans and Middle Point Road: realign existing streets and

add new streets at public housing sites to improve transit, walking, and biking.

Air Quality Exempt Code: NON-EXEMPT

Route: Post Mile From: Post Mile To: Toll Credits:

| | All funding in thousand | s of dollars | | | | | | |
|----------|-----------------------------------|--------------|------------|------------|------------|------------|--------------|------------------|
| Phase | Fund Source | Prior Years | FY 2016/17 | FY 2017/18 | FY 2018/19 | FY 2019/20 | Future Years | Total Programmed |
| PE | OTHER LOCAL | \$ 2,000 | | | | | | \$ 2,000 |
| CON | OTHER LOCAL | \$ 6,000 | \$ 2,000 | | | | | \$ 8,000 |
| Total Pr | Total Programmed Funding: \$8,000 | | \$ 2,000 | | | | | \$ 10,000 |



San Francisco County

Bike/Pedestrian Projects

TIP ID: SF-130011 County: San Francisco System: Local Road RTP ID: 240490 CTIPS ID: 20600005708

Sponsor: San Francisco Dept of Public Works (SFDPW) Implementing Agency: San Francisco Dept of Public Works

Project Name: SF- Second Street Complete Streets and Road Diet

Description: In San Francisco: On Second Street between Market and King; Design and construct a complete streets project including the

removal of a vehicular travel lane from Market to Townsend

Air Quality Exempt Code: Non-Exempt NRS - NON-EXEMPT - Not Regionally Significant Project

Route: Post Mile From: Post Mile To: Toll Credits:

All funding in thousands of dollars

| | All funding in thousands of | dollars | | | | | | |
|----------|-----------------------------|-------------|------------|------------|------------|------------|--------------|------------------|
| Phase | Fund Source | Prior Years | FY 2016/17 | FY 2017/18 | FY 2018/19 | FY 2019/20 | Future Years | Total Programmed |
| PE | OTHER LOCAL | \$ 469 | | | | | | \$ 469 |
| PE | SALESTAX-MEASURE | \$ 173 | | | | | | \$ 173 |
| PE | STP | \$ 1,334 | | | | | | \$ 1,334 |
| CON | OTHER LOCAL | | \$ 1,781 | | | | | \$ 1,781 |
| CON | SALESTAX-MEASURE | | \$ 1,550 | | | | | \$ 1,550 |
| CON | STP | | \$ 9,182 | | | | | \$ 9,182 |
| Total Pr | ogrammed Funding: | \$ 1,976 | \$ 12,512 | | | | | \$ 14,488 |

TIP ID: SF-130014 County: San Francisco System: Local Road RTP ID: 240486 CTIPS ID: 20600005710

Sponsor: San Francisco Dept of Public Works (SFDPW) Implementing Agency: San Francisco Dept of Public Works

Project Name: SF- Broadway Chinatown Complete Streets

Description: In San Francisco: On Broadway between Columbus and the Broadway Tunnel; Design and construct a complete street

project.

Air Quality Exempt Code: 3.02 - EXEMPT (40 CFR 93.126) - Bicycle and pedestrian facilities

Route: Post Mile From: Post Mile To: Toll Credits:

| | All funding in thousands of | dollars | | | | | | |
|----------|-----------------------------|-------------|------------|------------|------------|------------|--------------|------------------|
| Phase | Fund Source | Prior Years | FY 2016/17 | FY 2017/18 | FY 2018/19 | FY 2019/20 | Future Years | Total Programmed |
| PE | SALESTAX-MEASURE | \$ 7 | | | | | | \$7 |
| PE | SR2S | \$ 63 | | | | | | \$ 63 |
| PE | STP | \$ 204 | | | | | | \$ 204 |
| PE | VRF | \$ 650 | | | | | | \$ 650 |
| CON | OTHER LOCAL | \$ 1,910 | | | | | | \$ 1,910 |
| CON | SALESTAX-MEASURE | \$ 738 | | | | | | \$ 738 |
| CON | SR2S | \$ 324 | | | | | | \$ 324 |
| CON | STP | \$ 3,274 | | | | | | \$ 3,274 |
| CON | VRF | \$ 1,030 | | | | | | \$ 1,030 |
| Total Pr | ogrammed Funding: | \$ 8,200 | | | | | | \$ 8,200 |

TIP ID: **SF-150001** County: San Francisco System: Local Road RTP ID: 240747 CTIPS ID: 20600005870

Sponsor: San Francisco Dept of Public Works (SFDPW) Implementing Agency: San Francisco Dept of Public Works

Project Name: John Yehall Chin Safe Routes to School

Description: In San Francisco: 4 intersections near 350 Broadway Street: Construct curb extensions and a raised crosswalk.

Air Quality Exempt Code: 3.02 - EXEMPT (40 CFR 93.126) - Bicycle and pedestrian facilities

Route: Post Mile From: Post Mile To: Toll Credits: \$58.956

| | All funding in thousands of o | dollars | | | | | | |
|----------|-------------------------------|-------------|------------|------------|------------|------------|-------------------------|----------|
| Phase | Fund Source | Prior Years | FY 2016/17 | FY 2017/18 | FY 2018/19 | FY 2019/20 | Future Years Total Prog | grammed |
| ENV | ATP-ST | \$ 21 | | | | | | \$ 21 |
| ENV | SALESTAX-MEASURE | \$ 40 | | | | | | \$ 40 |
| PSE | ATP-ST | \$ 337 | | | | | | \$ 337 |
| CON | OTHER LOCAL | | | \$ 1,497 | | | | \$ 1,497 |
| Total Pr | ogrammed Funding: | \$ 398 | | \$ 1,497 | | | | \$ 1,895 |

TIP ID: SF-130015 County: San Francisco System: Local Road RTP ID: 240486 CTIPS ID: 20600005702

Sponsor: San Francisco Municipal Transport Agency (SFMTA) Implementing Agency: San Francisco Dept of Public Works

Project Name: Mansell Corridor Complete Streets

Description: San Francisco: Mansell Ave from University to Brazil and Persia St from Brazil to Dublin: Implement complete streets

improvements, including reduced, separated and relocated vehicular lanes, and bike/ped enhancements

Air Quality Exempt Code: Non-Exempt NRS - NON-EXEMPT - Not Regionally Significant Project

Route: Post Mile From: Post Mile To: Toll Credits:

| | All funding in thousands of | dollars | | | | | | |
|-----------|-----------------------------|-------------|------------|------------|------------|------------|--------------|------------------|
| Phase | Fund Source | Prior Years | FY 2016/17 | FY 2017/18 | FY 2018/19 | FY 2019/20 | Future Years | Total Programmed |
| PE | SALESTAX-MEASURE | \$ 316 | | | | | | \$ 316 |
| PE | STP | \$ 211 | | | | | | \$ 211 |
| PE | VRF | \$ 202 | | | | | | \$ 202 |
| CON | OTHER LOCAL | \$ 1,213 | | | | | | \$ 1,213 |
| CON | SALESTAX-MEASURE | \$ 573 | | | | | | \$ 573 |
| CON | STP | \$ 1,552 | | | | | | \$ 1,552 |
| CON | VRF | \$ 2,489 | | | | | | \$ 2,489 |
| Total Pro | ogrammed Funding: | \$ 6,555 | | | | | | \$ 6,555 |



Draft 2017 TIP S4 -148 June 17,2016

San Francisco County

Bike/Pedestrian Projects

TIP ID: SF-130019 County: San Francisco System: Local Road RTP ID: 240544 CTIPS ID: 20600005808

Sponsor: San Francisco Municipal Transport Agency (SFMTA) Implementing Agency: San Francisco Municipal Transport

Project Name: Eddy and Ellis Traffic Calming Improvement Project

Description: San Francisco: On Eddy St between Leavenworth and Cyril Magnin and on Ellis St between Jones and Cyril Magnin: Convert

one-way streets to two-way streets and implement pedestrian and traffic calming improvements

Air Quality Exempt Code: Non-Exempt NRS - NON-EXEMPT - Not Regionally Significant Project

Route: Post Mile From: Post Mile To: Toll Credits:

| | All funding in thousands of | dollars | | | | | | |
|----------|-----------------------------|-------------|------------|------------|------------|------------|--------------|------------------|
| Phase | Fund Source | Prior Years | FY 2016/17 | FY 2017/18 | FY 2018/19 | FY 2019/20 | Future Years | Total Programmed |
| PE | SALESTAX-MEASURE | \$ 28 | | | | | | \$ 28 |
| PE | VRF | \$ 337 | | | | | | \$ 337 |
| CON | CMAQ | | \$ 1,175 | | | | | \$ 1,175 |
| CON | SALESTAX-MEASURE | | \$ 142 | | | | | \$ 142 |
| CON | VRF | | \$ 28 | | | | | \$ 28 |
| Total Pr | ogrammed Funding: | \$ 365 | \$ 1,345 | | | | | \$ 1,710 |

TIP ID: SF-130022 County: San Francisco System: Local Road RTP ID: 240731 CTIPS ID: 20600005836

Sponsor: San Francisco Municipal Transport Agency (SFMTA) Implementing Agency: San Francisco Municipal Transport

Project Name: Twin Peaks Connectivity Planning

Description: San Francisco: on Twin Peaks: Develop a conceptual design that will improve access for people who walk or bicycle on Twin

Peaks.

Air Quality Exempt Code: 4.01 - EXEMPT (40 CFR 93.126) - Planning and technical studies

Route: Post Mile From: Post Mile To: Toll Credits:

| | All funding in thousand | ls of dollars | | | | | | |
|----------|----------------------------------|---------------|------------|------------|------------|------------|--------------|------------------|
| Phase | Fund Source | Prior Years | FY 2016/17 | FY 2017/18 | FY 2018/19 | FY 2019/20 | Future Years | Total Programmed |
| PE | OTHER LOCAL | \$ 23 | | | | | | \$ 23 |
| PE | STP | \$ 168 | | | | | | \$ 168 |
| Total Pr | Total Programmed Funding: \$ 191 | | | | | | | \$ 191 |

TIP ID: SF-150002 County: San Francisco System: Local Road RTP ID: 240493 CTIPS ID: 20600005875

Sponsor: San Francisco Municipal Transport Agency (SFMTA) Implementing Agency: San Francisco Municipal Transport

Project Name: San Francisco Safer Streets Campaign

Description: San Francisco: Citywide: Provide high-visibility enforcement and education to reduce injuries and fatalities, caused by

vehicles speeding, to people who walk and bicycle, and increase the number of people who choose to walk and bike in San

Francisco.

Air Quality Exempt Code: 4.12 - EXEMPT (40 CFR 93.126) - Transportation enhancement activities (except rehabilitation and operation of

historic transportation buildings, structures, or facilities)

 Route:
 Post Mile From:
 Post Mile To:
 Toll Credits:
 \$ 229,400

 All funding in thousands of dollars
 Phase Fund Source Prior Years
 FY 2016/17 FY 2017/18 FY 2018/19 FY 2019/20
 Future Years
 Total Programmed

 CON ATP-ST
 \$ 2,000
 \$ 2,000
 \$ 2,000

 Phase Fund Source
 Prior Years
 FY 2016/17
 FY 2017/18
 FY 2018/19
 FY 2019/20
 Future Years
 Total Programmed

 CON ATP-ST
 \$ 2,000
 \$ 2,000
 \$ 2,000
 \$ 2,000
 \$ 2,000
 \$ 2,000
 \$ 2,000
 \$ 2,000
 \$ 2,000
 \$ 2,000
 \$ 2,000
 \$ 2,000
 \$ 2,000
 \$ 2,000
 \$ 2,000
 \$ 2,000
 \$ 2,000
 \$ 2,000
 \$ 2,000
 \$ 2,000
 \$ 2,000
 \$ 2,000
 \$ 2,000
 \$ 2,000
 \$ 2,000
 \$ 2,000
 \$ 2,000
 \$ 2,000
 \$ 2,000
 \$ 2,000
 \$ 2,000
 \$ 2,000
 \$ 2,000
 \$ 2,000
 \$ 2,000
 \$ 2,000
 \$ 2,000
 \$ 2,000
 \$ 2,000
 \$ 2,000
 \$ 2,000
 \$ 2,000
 \$ 2,000
 \$ 2,000
 \$ 2,000
 \$ 2,000
 \$ 2,000
 \$ 2,000
 \$ 2,000
 \$ 2,000
 \$ 2,000
 \$ 2,000
 \$ 2,000
 \$ 2,000
 \$ 2,000
 \$ 2,000
 \$ 2,000
 \$ 2,000
 \$ 2,000
 \$ 2,000
 \$ 2,000
 \$ 2,000
 \$ 2,000
 \$ 2,000
 \$ 2,000
 \$ 2,000
 \$ 2,000
 \$ 2,000
 \$ 2,000
 \$ 2,000</td

TIP ID: **SF-150004** County: San Francisco System: Local Road RTP ID: 240488 CTIPS ID: 20600005882 Sponsor: San Francisco Municipal Transport Agency (SFMTA) Implementing Agency: San Francisco Municipal Transport

Project Name: SFMTA Station-Area Ped and Bicycle Access Imp.

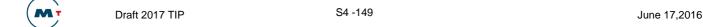
Description: San Francisco: Citywide within fixed guideway station area radii (per FTA eligibility): Improvements to pedestrian and bicycle

access to the transportation stop/station.

Air Quality Exempt Code: 3.02 - EXEMPT (40 CFR 93.126) - Bicycle and pedestrian facilities

Route: Post Mile From: Post Mile To: Toll Credits:

| | All funding in thousands of | dollars | | | | | | |
|----------|-----------------------------------|-------------|------------|------------|------------|------------|--------------|------------------|
| Phase | Fund Source | Prior Years | FY 2016/17 | FY 2017/18 | FY 2018/19 | FY 2019/20 | Future Years | Total Programmed |
| CON | 5307 | \$ 500 | | | | | | \$ 500 |
| CON | 5337 | \$ 500 | | | | | | \$ 500 |
| CON | SALESTAX-MEASURE | \$ 250 | | | | | | \$ 250 |
| Total Pr | Total Programmed Funding: \$1,250 | | | | | | | \$ 1,250 |



San Francisco County

Bike/Pedestrian Projects

TIP ID: **SF-150011** County: San Francisco System: Local Road RTP ID: 240486 CTIPS ID: 20600005950

Sponsor: San Francisco Municipal Transport Agency (SFMTA) Implementing Agency: San Francisco Municipal Transport

Project Name: San Francisco Vision Zero Safety Investment

Description: San Francisco: along the Van Ness Corridor: Implement pedestrian and safety improvements including pedestrian bulbouts,

pedestrian scale lighting, pedestrian countdown signals, ADA curb ramps, and pedestrian refuge islands

Air Quality Exempt Code: 3.02 - EXEMPT (40 CFR 93.126) - Bicycle and pedestrian facilities

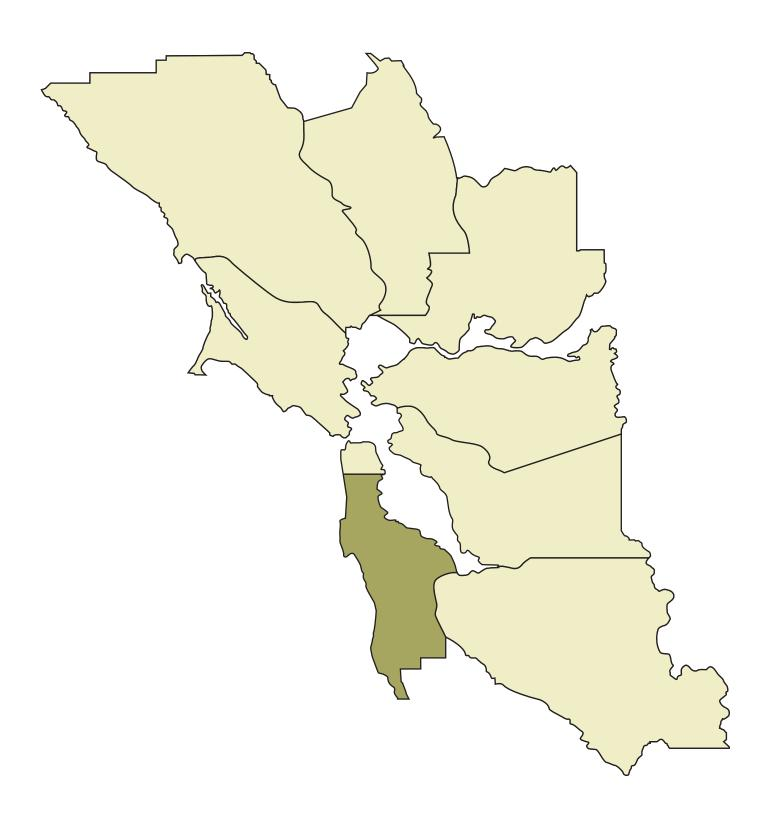
Route: Post Mile From: Post Mile To: Toll Credits:

| | All funding in thousand | ls of dollars | | | | | | |
|----------|-------------------------|---------------|------------|------------|------------|------------|--------------|------------------|
| Phase | Fund Source | Prior Years | FY 2016/17 | FY 2017/18 | FY 2018/19 | FY 2019/20 | Future Years | Total Programmed |
| PE | OTHER LOCAL | \$ 453 | | | | | | \$ 453 |
| CON | ATP-REG | | \$ 4,058 | | | | | \$ 4,058 |
| CON | OTHER LOCAL | | \$ 526 | | | | | \$ 526 |
| Total Pr | ogrammed Funding: | \$ 453 | \$ 4,584 | | | | | \$ 5,037 |



Draft 2017 TIP S4 -150 June 17,2016

San Mateo County



San Mateo County

State Highway Projects

TIP ID: SM-050001 County: San Mateo System: State Highway RTP ID: 98204 CTIPS ID: 20600002917

Sponsor: Pacifica Implementing Agency: Pacifica

Project Name: SR 1 - Fassler to Westport Drive Widening

Description: In Pacifica: Route 1 between Fassler Ave. & Westport Dr.; Add an additional lane in each direction.

Air Quality Exempt Code: NON-EXEMPT

Route: 1 Post Mile From: 41.7 Post Mile To: 43.0 Toll Credits: \$791,430

| | All funding in thousands of | dollars | | | | | | |
|-----------|-----------------------------|-------------|------------|------------|------------|------------|--------------|------------------|
| Phase | Fund Source | Prior Years | FY 2016/17 | FY 2017/18 | FY 2018/19 | FY 2019/20 | Future Years | Total Programmed |
| ENV | SALESTAX-MEASURE | \$ 4,000 | | | | | | \$ 4,000 |
| PSE | SALESTAX-MEASURE | | | \$ 5,573 | | | | \$ 5,573 |
| ROW | RIP | | | | \$ 6,900 | | | \$ 6,900 |
| ROW | SALESTAX-MEASURE | | | | \$ 200 | | | \$ 200 |
| CON | OTHER LOCAL | | | | | \$ 1,900 | | \$ 1,900 |
| CON | RTP-LRP | | | | | | \$ 31,477 | \$ 31,477 |
| ROW- | SALESTAX-MEASURE | | | | \$ 500 | | | \$ 500 |
| Total Pro | ogrammed Funding: | \$ 4,000 | | \$ 5,573 | \$ 7,600 | \$ 1,900 | \$ 31,477 | \$ 50,550 |

TIP ID: SM-090015 County: San Mateo System: State Highway RTP ID: 22751 CTIPS ID: 20600004351

Sponsor: Half Moon Bay Implementing Agency: San Mateo County Transportation

Project Name: Route 1 improvements in Half Moon Bay

Description: In Half Moon Bay: On Route 1; Improve safety on Route 1, including adding protected left and right turn lanes at Route 1,

adding through lanes on Route 1 at signalized intersections, and constructing new pedestrian/bicycle path

Air Quality Exempt Code: NON-EXEMPT

Route: 1 Post Mile From: Post Mile To: Toll Credits:

| | All funding in thousands of o | dollars | | | | | | |
|----------|--------------------------------|-------------|------------|------------|------------|------------|--------------|------------------|
| Phase | Fund Source | Prior Years | FY 2016/17 | FY 2017/18 | FY 2018/19 | FY 2019/20 | Future Years | Total Programmed |
| PE | SALESTAX-MEASURE | | \$ 600 | | | | | \$ 600 |
| ROW | OTHER LOCAL | \$ 50 | | | | | | \$ 50 |
| CON | RTP-LRP | | | | | | \$ 4,400 | \$ 4,400 |
| CON | SALESTAX-MEASURE | | | | | \$ 2,000 | | \$ 2,000 |
| Total Pr | Total Programmed Funding: \$50 | | \$ 600 | | | \$ 2,000 | \$ 4,400 | \$ 7,050 |

TIP ID: SM-170003 County: San Mateo System: State Highway RTP ID: 22271 CTIPS ID: null

Sponsor: San Bruno Implementing Agency: San Bruno

Project Name: SR-35 (Skyline Blvd) Widening from I-280 to Sneath

Description: Widens Skyline Blvd. (SR 35) between I-280 and Sneath Lane. It is currently the last portion of what is otherwise a four lane

roadway along Skyline Blvd. The project widens approximately 1.3 miles of the roadway into four lanes.

Air Quality Exempt Code: NON-EXEMPT

Route: 35 Post Mile From: Post Mile To: Toll Credits:

| | All funding in thousands of | dollars | | | | | | |
|----------|---------------------------------|-------------|------------|------------|------------|------------|--------------|------------------|
| Phase | Fund Source | Prior Years | FY 2016/17 | FY 2017/18 | FY 2018/19 | FY 2019/20 | Future Years | Total Programmed |
| ENV | SALESTAX-MEASURE | | \$ 500 | | | | | \$ 500 |
| PE | SALESTAX-MEASURE | \$ 350 | | | | | | \$ 350 |
| CON | RTP-LRP | | | | | | \$ 3,600 | \$ 3,600 |
| Total Pr | Total Programmed Funding: \$350 | | \$ 500 | | | | \$ 3,600 | \$ 4,450 |

TIP ID: SM-070029 County: San Mateo System: State Highway RTP ID: 21612 CTIPS ID: 20600004058

Sponsor: San Mateo CCAG Implementing Agency: San Mateo CCAG

Project Name: Dumbarton Bridge to US101 Connection Study

Description: East Palo Alto: Dumbarton Bridge at US 101; Study of various connections between the Dumbarton Bridge and Highway 101.

SAFETEA Earmark HPP #3062 (\$400K)

Air Quality Exempt Code: 4.01 - EXEMPT (40 CFR 93.126) - Planning and technical studies

Route: 84 Post Mile From: Post Mile To: Toll Credits:

| | All funding in thousands of dollars | | | | | | | |
|---------------------------|-------------------------------------|-------------|------------|------------|------------|------------|--------------|------------------|
| Phase | Fund Source | Prior Years | FY 2016/17 | FY 2017/18 | FY 2018/19 | FY 2019/20 | Future Years | Total Programmed |
| ENV | EARMARK | | \$ 378 | | | | | \$ 378 |
| ENV | OTHER LOCAL | | \$ 100 | | | | | \$ 100 |
| Total Programmed Funding: | | | \$ 478 | | | | | \$ 478 |

San Mateo County

State Highway Projects

TIP ID: SM-010002 County: San Mateo System: State Highway RTP ID: 21893 CTIPS ID: 10600000643

Sponsor: Half Moon Bay Implementing Agency: Half Moon Bay

Project Name: SR 92 Shoulder Widening & Curve Correction

Description: Half Moon Bay: Rte 92 btw eastern city limits and Pilarcitos Creek; Widen shoulders, straighten curves and improve vertical

sight distances. No additional travel lanes.

Air Quality Exempt Code: 1.04 - EXEMPT (40 CFR 93.126) - Shoulder improvements

Route: 92 Post Mile From: .7 Post Mile To: 5.3 Toll Credits:

| | All funding in thousands of | dollars | | | | | | |
|-----------|-----------------------------|-------------|------------|------------|------------|------------|--------------|------------------|
| Phase | Fund Source | Prior Years | FY 2016/17 | FY 2017/18 | FY 2018/19 | FY 2019/20 | Future Years | Total Programmed |
| PE | SALESTAX-MEASURE | | \$ 600 | | | | | \$ 600 |
| CON | RTP-LRP | | | | | | \$ 4,700 | \$ 4,700 |
| Total Pro | Total Programmed Funding: | | \$ 600 | | | | \$ 4,700 | \$ 5,300 |

TIP ID: SM-110047 County: San Mateo System: State Highway RTP ID: 21613 CTIPS ID: 20600005208

Sponsor: San Mateo (City) Implementing Agency: San Mateo (City)

Project Name: SR92/El Camino Real (SR82) Ramp Modifications

Description: San Mateo: At the SR92/El Camino Real (SR82) interchange: Modify existing on/off rampsto improve the ingress and egress

of the interchange.

Air Quality Exempt Code: 5.03 - EXEMPT (40 CFR 93.127) - Interchange reconfiguration projects

Route: 92 Post Mile From: 11.21 Post Mile To: 11.21 Toll Credits:

| | All funding in thousands of | dollars | | | | | | |
|-----------|-----------------------------|-------------|------------|------------|------------|------------|--------------|------------------|
| Phase | Fund Source | Prior Years | FY 2016/17 | FY 2017/18 | FY 2018/19 | FY 2019/20 | Future Years | Total Programmed |
| PE | EARMARK | \$ 980 | | | | | | \$ 980 |
| PE | OTHER LOCAL | \$ 125 | | | | | | \$ 125 |
| PE | SALESTAX-MEASURE | \$ 500 | | | | | | \$ 500 |
| PSE | EARMARK | \$ 1,000 | | | | | | \$ 1,000 |
| PSE | OTHER LOCAL | \$ 100 | | | | | | \$ 100 |
| PSE | SALESTAX-MEASURE | \$ 1,500 | | | | | | \$ 1,500 |
| CON | EARMARK | | \$ 865 | | | | | \$ 865 |
| CON | PRIVATE | | \$ 2,030 | | | | | \$ 2,030 |
| CON | RIP | | | \$ 2,000 | | | | \$ 2,000 |
| CON | SALESTAX-MEASURE | | \$ 16,000 | | | | | \$ 16,000 |
| CON-CE | RIP | | | \$ 3,000 | | | | \$ 3,000 |
| Total Pro | ogrammed Funding: | \$ 4,205 | \$ 18,895 | \$ 5,000 | | | | \$ 28,100 |

TIP ID: **SM-010047** County: San Mateo System: State Highway RTP ID: 21606 CTIPS ID: 20600002139

Sponsor: Menlo Park Implementing Agency: Caltrans

Project Name: US 101 / Willow Road Interchange Reconstruction

Description: Menlo Park: US 101 at Willow Road Interchange; Reconstruct and reconfigure interchange (No additional travel lanes).

Air Quality Exempt Code: 5.04 - EXEMPT (40 CFR 93.127) - Changes in vertical and horizontal alignment

Route: 101 Post Mile From: 1.7 Post Mile To: 2.1 Toll Credits: \$774,455

| | All funding in thousands of d | iollars | | | | | | |
|-----------|-------------------------------|-------------|------------|------------|------------|------------|--------------|------------------|
| Phase | Fund Source | Prior Years | FY 2016/17 | FY 2017/18 | FY 2018/19 | FY 2019/20 | Future Years | Total Programmed |
| ENV | RIP | \$ 3,534 | | | | | | \$ 3,534 |
| PSE | RIP | \$ 4,946 | | | | | | \$ 4,946 |
| ROW | RIP | \$ 2,217 | | | | | | \$ 2,217 |
| CON | SALESTAX-MEASURE | | | \$ 36,400 | | | | \$ 36,400 |
| CON-CE | RIP | \$ 855 | | \$ 8,000 | | | | \$ 8,855 |
| ROW- | SALESTAX-MEASURE | \$ 100 | | | | | | \$ 100 |
| Total Pro | ogrammed Funding: | \$ 11,652 | | \$ 44,400 | | | | \$ 56,052 |

TIP ID: SM-090004 County: San Mateo System: State Highway RTP ID: 22756 CTIPS ID: 20600004317

Sponsor: Brisbane Implementing Agency: Brisbane

Project Name: US 101/Candlestick Interchange

Description: In San Mateo County: U.S. 101/Candlestick Point Interchange - Reconfigure interchange to allow for safer and better flow of

traffic

Air Quality Exempt Code: NON-EXEMPT

Route: 101 Post Mile From: Post Mile To: Toll Credits:

| Phase | All funding in thousands of c | dollars Prior Years | FY 2016/17 | FY 2017/18 | FY 2018/19 | FY 2019/20 | Future Years | Total Programmed |
|----------------------------------|-------------------------------|------------------------|------------|------------|------------|------------|---|------------------|
| PE | OTHER LOCAL | \$ 490 | | | | | 1 3 3 3 3 3 3 3 3 3 3 3 3 3 3 3 3 3 3 3 | \$ 490 |
| PE | SALESTAX-MEASURE | | | \$ 400 | | | | \$ 400 |
| CON | OTHER LOCAL | | | | | | \$ 1,500 | \$ 1,500 |
| CON | RTP-LRP | | | | | | \$ 11,500 | \$ 11,500 |
| Total Programmed Funding: \$ 490 | | | \$ 400 | | | \$ 13,000 | \$ 13,890 | |

June 17,2016

San Mateo County

State Highway Projects

TIP ID: **SM-090008** County: San Mateo System: State Highway RTP ID: 230417 CTIPS ID: 20600004357

Sponsor: San Carlos Implementing Agency: San Carlos

Project Name: US101/Holly Interchange modification

Description: City of San Carlos: At Holly St./ 101 Interchange Modification; Widen east bound to north bound ramp to two lanes and

eliminate north bound to west bound loop

Air Quality Exempt Code: NON-EXEMPT

Route: 101 Post Mile From: Post Mile To: Toll Credits:

| | All funding in thousands of o | dollars | | | | | | |
|----------|-------------------------------|-------------|------------|------------|------------|------------|--------------|------------------|
| Phase | Fund Source | Prior Years | FY 2016/17 | FY 2017/18 | FY 2018/19 | FY 2019/20 | Future Years | Total Programmed |
| ENV | SALESTAX-MEASURE | \$ 1,500 | | | | | | \$ 1,500 |
| PE | OTHER LOCAL | \$ 500 | | | | | | \$ 500 |
| PSE | SALESTAX-MEASURE | \$ 1,500 | | | | | | \$ 1,500 |
| CON | OTHER LOCAL | | \$ 2,000 | | | | | \$ 2,000 |
| CON | SALESTAX-MEASURE | | \$ 10,700 | | | | | \$ 10,700 |
| Total Pr | ogrammed Funding: | \$ 3,500 | \$ 12,700 | | | | | \$ 16,200 |

TIP ID: SM-090009 County: San Mateo System: State Highway RTP ID: 21604 CTIPS ID: 20600004360

Sponsor: San Mateo County Transportation Authority Implementing Agency: San Mateo County Transportation

Project Name: US 101 Aux lanes from Sierra Point to SF Cnty Line

Description: San Mateo County: On US 101 from Sierra Point to SF County Line; Construct auxiliary lanes or managed lanes. Project also

references RTP ID 240060 for managed lanes

Air Quality Exempt Code: NON-EXEMPT

Route: 101 Post Mile From: Post Mile To: Toll Credits:

| | All funding in thousands of d | lollars | | | | | | |
|----------|----------------------------------|-------------|------------|------------|------------|------------|--------------|------------------|
| Phase | Fund Source | Prior Years | FY 2016/17 | FY 2017/18 | FY 2018/19 | FY 2019/20 | Future Years | Total Programmed |
| ENV | SALESTAX-MEASURE | | \$ 8,000 | | | | | \$ 8,000 |
| PE | SALESTAX-MEASURE | \$ 1,000 | | | | | | \$ 1,000 |
| PSE | OTHER LOCAL | | | \$ 800 | | | | \$ 800 |
| CON | RTP-LRP | | | | | | \$ 65,000 | \$ 65,000 |
| Total Pr | otal Programmed Funding: \$1,000 | | \$ 8,000 | \$ 800 | | | \$ 65,000 | \$ 74,800 |

TIP ID: **SM-090014** County: San Mateo System: State Highway RTP ID: 22282 CTIPS ID: 20600004322

Sponsor: San Mateo CCAG Implementing Agency: San Mateo County Transportation

Project Name: Improve US 101 operations near Rte 92

Description: City of San Mateo:On US 101; Operational improvements near Route 92

Air Quality Exempt Code: NON-EXEMPT

Route: 101 Post Mile From: Post Mile To: Toll Credits: \$ 276,542

| | All funding in thousands of o | dollars | | | | | | |
|----------|---------------------------------|-------------|------------|------------|------------|------------|--------------|------------------|
| Phase | Fund Source | Prior Years | FY 2016/17 | FY 2017/18 | FY 2018/19 | FY 2019/20 | Future Years | Total Programmed |
| ENV | RIP | | | | | \$ 2,411 | | \$ 2,411 |
| PE | SALESTAX-MEASURE | \$ 500 | | | | | | \$ 500 |
| PSE | RIP | | | | | | \$ 3,217 | \$ 3,217 |
| CON | RIP | | | | | | \$ 18,211 | \$ 18,211 |
| Total Pr | Total Programmed Funding: \$500 | | | | | \$ 2,411 | \$ 21,428 | \$ 24,339 |

TIP ID: **SM-110003** County: San Mateo System: State Highway RTP ID: 22279 CTIPS ID: 20600004708

Sponsor: South San Francisco Implementing Agency: South San Francisco

Project Name: US 101/Produce Avenue Interchange

Description: South San Francisco: On US Highway 101 from Utah Avenue on the east side to the vicinity of Produce Avenue on the west

side: Construct a local interchange

Air Quality Exempt Code: NON-EXEMPT

Route: 101 Post Mile From: Post Mile To: Toll Credits:

| | All funding in thousands of | dollars | | | | | | |
|----------|-----------------------------------|-------------|------------|------------|------------|------------|--------------|------------------|
| Phase | Fund Source | Prior Years | FY 2016/17 | FY 2017/18 | FY 2018/19 | FY 2019/20 | Future Years | Total Programmed |
| ENV | SALESTAX-MEASURE | \$ 3,050 | | | | | | \$ 3,050 |
| PE | OTHER LOCAL | \$ 1,040 | | | | | | \$ 1,040 |
| PE | SALESTAX-MEASURE | \$ 500 | | | | | | \$ 500 |
| CON | OTHER LOCAL | | | | \$ 2,000 | | | \$ 2,000 |
| CON | RTP-LRP | | | | | | \$ 123,500 | \$ 123,500 |
| Total Pr | Total Programmed Funding: \$4,590 | | | | \$ 2,000 | | \$ 123,500 | \$ 130,090 |

San Mateo County

State Highway Projects

TIP ID: SM-150017 County: San Mateo System: State Highway RTP ID: 240060 CTIPS ID: null

Sponsor: San Mateo CCAG Implementing Agency: Caltrans

Project Name: US 101 HOV/ HOT from Santa Clara to I-380

Description: In San Mateo County: On US 101 between the Santa Clara County Line (P.M. 20.6 in SCL) and I-380: Install an HOV or

Express Lane. Project also references RTP ID 240466.

Air Quality Exempt Code: NON-EXEMPT

Route: 101 Post Mile From: 0 Post Mile To: 20.8 Toll Credits:

| Phase | All funding in thousands of do Fund Source | ollars Prior Years | FY 2016/17 | FY 2017/18 | FY 2018/19 | FY 2019/20 | Future Years | Total Programmed |
|---------------------------|--|-----------------------|------------|------------|------------|------------|--------------|------------------|
| ENV | RIP | | | | | | \$ 3,000 | \$ 3,000 |
| ENV | SALESTAX-MEASURE | | \$ 8,500 | | | | | \$ 8,500 |
| PSE | RIP | | | | | | \$ 6,399 | \$ 6,399 |
| PSE | RTP-LRP | | | | | | \$ 21,000 | \$ 21,000 |
| CON | RTP-LRP | | | | | | \$ 129,000 | \$ 129,000 |
| Total Programmed Funding: | | \$ 8,500 | | | | \$ 159,399 | \$ 167,899 | |



Draft 2017 TIP S4 -154 June 17,2016

San Mateo County

Local Road Projects

TIP ID: **SM-150004** County: San Mateo System: Local Road RTP ID: 21011 CTIPS ID: 20600005874

Sponsor: Belmont Implementing Agency: Belmont

Project Name: Belmont Village Specific/Implementation Plan

Description: Belmont: Belmont Village PDA: Development of an Implementation Plan
Air Quality Exempt Code: 4.01 - EXEMPT (40 CFR 93.126) - Planning and technical studies

Route: 82 Post Mile From: 7.372 Post Mile To: 7.862 Toll Credits:

| | All funding in thousan | ds of dollars | | | | | | |
|----------|---------------------------------|---------------|------------|------------|------------|------------|--------------|------------------|
| Phase | Fund Source | Prior Years | FY 2016/17 | FY 2017/18 | FY 2018/19 | FY 2019/20 | Future Years | Total Programmed |
| PE | OTHER LOCAL | \$ 110 | | | | | | \$ 110 |
| PE | STP | \$ 440 | | | | | | \$ 440 |
| Total Pr | Total Programmed Funding: \$550 | | | | | | | \$ 550 |

TIP ID: SM-130021 County: San Mateo System: Local Road RTP ID: 230430 CTIPS ID: 20600005576

Sponsor: Burlingame Implementing Agency: Burlingame

Project Name: Carolan Ave Complete Streets and Road Diet

Description: Burlingame: Carolan Ave between Broadway and Oak Grove Ave: Implement road diet by converting a 4-lane roadway into a

2-lane roadway with a center turn lane, Class II bike lanes, and intersection bulb-outs.

Air Quality Exempt Code: Non-Exempt NRS - NON-EXEMPT - Not Regionally Significant Project

\$ 986

Post Mile To: Route: Post Mile From: Toll Credits: \$ 113,094 All funding in thousands of dollars FY 2016/17 FY 2017/18 FY 2018/19 FY 2019/20 Future Years Total Programmed Phase Fund Source Prior Years PF OTHER LOCAL \$ 174 \$ 174 CON CMAQ \$ 986 \$ 986

TIP ID: **SM-130023** County: San Mateo System: Local Road RTP ID: 22274 CTIPS ID: 20600005703

\$ 1.160

Sponsor: Menlo Park Implementing Agency: Menlo Park

Project Name: Menlo Park - Willow Rd Traffic Signal Modification

\$ 174

Total Programmed Funding

Description: In Menlo Park: On Willow Road between Middlefield Road and Hamilton Avenue, modification of 9 traffic signals.

Air Quality Exempt Code: 5.07 - EXEMPT (40 CFR 93.128) - Traffic signal synchronization projects

Route: 114 Post Mile From: Post Mile To: Toll Credits:

All funding in thousands of dollars FY 2016/17 FY 2017/18 FY 2018/19 FY 2019/20 Total Programmed Phase Prior Years Future Years Fund Source OTHER LOCAL PE \$ 25 \$ 25 CON EARMARK \$ 216 \$ 216 CON OTHER LOCAL \$ 60 \$ 60 \$ 301 Total Programmed Funding: \$ 301

TIP ID: SM-170002 County: San Mateo System: Local Road RTP ID: 22425 CTIPS ID: null

Sponsor: Metropolitan Transportation Commission (MTC) Implementing Agency: San Mateo CCAG

Project Name: Regional Planning Activities and PPM - San Mateo

Description: San Mateo: Regional Planning Activities and Planning, Programming and Monitoring (PPM)

Air Quality Exempt Code: 4.03 - EXEMPT (40 CFR 93.126) - Planning activities conducted pursuant to titles 23 and 49 U.S.C

Route: Post Mile From: Post Mile To: Toll Credits:

All funding in thousands of dollars FY 2016/17 FY 2017/18 FY 2018/19 FY 2019/20 Phase Fund Source Future Years Total Programmed ENV \$ 338 RIP \$ 462 \$ 338 \$1,138 \$ 495 PE OTHER LOCAL \$ 495 PE STP \$ 3.822 \$ 3.822 Total Programmed Funding: \$ 462 \$ 338 \$ 5.455 \$ 4.655

TIP ID: **SM-130009** County: San Mateo System: Local Road RTP ID: 230697 CTIPS ID: 20600005570

Sponsor: Millbrae Implementing Agency: Millbrae

Project Name: Millbrae Various Streets and Roads Preservation

Description: Millbrae: Various Locations: Rehabilitate and replace pavement and miscellaneous concrete improvements including installing

wheel chair curb ramps.

Air Quality Exempt Code: 1.10 - EXEMPT (40 CFR 93.126) - Pavement resurfacing and/or rehabilitation

Route: Post Mile From: Post Mile To: Toll Credits: \$51,042

All funding in thousands of dollars FY 2016/17 FY 2017/18 FY 2018/19 FY 2019/20 Fund Source Future Years Total Programmed Phase Prior Years PE OTHER LOCAL \$ 60 \$60 CON STP \$ 445 \$ 445 Total Programmed Funding \$ 505 \$ 505



Draft 2017 TIP S4 -155 June 17,2016

San Mateo County

Local Road Projects

TIP ID: **SM-150001** County: San Mateo System: Local Road RTP ID: 21011 CTIPS ID: 20600005862

Sponsor: Millbrae Implementing Agency: Millbrae

Project Name: Millbrae Priority Development Area Specific Plan

Description: Millbrae: PDAs Citywide: Update the current Millbrae Transit Station Area PDA and expand PDA to also include El Camino

Real Corridor.

Air Quality Exempt Code: 4.01 - EXEMPT (40 CFR 93.126) - Planning and technical studies

Route: 82 Post Mile From: 15.9 Post Mile To: 17.5 Toll Credits:

| | All funding in thousar | nds of dollars | | | | | | |
|----------|------------------------|----------------|------------|------------|------------|------------|--------------|------------------|
| Phase | Fund Source | Prior Years | FY 2016/17 | FY 2017/18 | FY 2018/19 | FY 2019/20 | Future Years | Total Programmed |
| PE | OTHER LOCAL | \$ 150 | | | | | | \$ 150 |
| PE | STP | \$ 500 | | | | | | \$ 500 |
| Total Pr | ogrammed Funding: | \$ 650 | | | | | | \$ 650 |

TIP ID: SM-130002 County: San Mateo System: Local Road RTP ID: 230697 CTIPS ID: 20600005563

Sponsor: Redwood City Implementing Agency: Redwood City

Project Name: Redwood City Various Streets Overlay

Description: Redwood City: On Whipple Ave from Upland Rd to El Camino Real, Whipple Ave from US101 to Veterans Blvd, and Veterans

Blvd from US101 to Whipple Ave: Rehabilitate the roadway, add new striping, and add new bike lanes

Air Quality Exempt Code: 1.10 - EXEMPT (40 CFR 93.126) - Pavement resurfacing and/or rehabilitation

Route: Post Mile From: Post Mile To: Toll Credits:

| | All funding in thousar | ids of dollars | | | | | | |
|----------|----------------------------------|----------------|------------|------------|------------|------------|--------------|------------------|
| Phase | Fund Source | Prior Years | FY 2016/17 | FY 2017/18 | FY 2018/19 | FY 2019/20 | Future Years | Total Programmed |
| PE | OTHER LOCAL | \$ 20 | | | | | | \$ 20 |
| CON | OTHER LOCAL | \$ 80 | | | | | | \$ 80 |
| CON | STP | \$ 548 | | | | | | \$ 548 |
| Total Pr | Total Programmed Funding: \$ 648 | | | | | | | \$ 648 |

TIP ID: **SM-150003** County: San Mateo System: Local Road RTP ID: 21011 CTIPS ID: 20600005873

Sponsor: Redwood City Implementing Agency: Redwood City

Project Name: Redwood City Dwntwn Transit Area Impvmts-Streetcar

Description: In Redwood City: Downtown: Planning study of Sequoia Station and streetcar feasibility

Air Quality Exempt Code: 4.01 - EXEMPT (40 CFR 93.126) - Planning and technical studies

Route: Post Mile From: Post Mile To: Toll Credits:

| | All funding in thousand | s of dollars | | | | | | |
|---------------------------------|-------------------------|--------------|------------|------------|------------|------------|--------------|------------------|
| Phase | Fund Source | Prior Years | FY 2016/17 | FY 2017/18 | FY 2018/19 | FY 2019/20 | Future Years | Total Programmed |
| PE | OTHER LOCAL | \$ 100 | | | | | | \$ 100 |
| PE | STP | \$ 450 | | | | | | \$ 450 |
| Total Programmed Funding: \$550 | | | | | | | \$ 550 | |

TIP ID: SM-150006 County: San Mateo System: Local Road RTP ID: 230550 CTIPS ID: 20600005943

Sponsor: San Mateo (City) Implementing Agency: San Mateo (City)

Project Name: City of San Mateo Car Sharing Program

Description: City of San Mateo: Citywide: Expansion of car sharing services in the City of San Mateo

Air Quality Exempt Code: 3.01 - EXEMPT (40 CFR 93.126) - Continuation of ride-sharing and van-pooling promotion activities at current

levels

Route: Post Mile From: Post Mile To: Toll Credits:

| | All funding in thousan | ids of dollars | | | | | | |
|----------------------------------|------------------------|----------------|------------|------------|------------|------------|--------------|------------------|
| Phase | Fund Source | Prior Years | FY 2016/17 | FY 2017/18 | FY 2018/19 | FY 2019/20 | Future Years | Total Programmed |
| CON | CMAQ | \$ 210 | | | | | | \$ 210 |
| CON | OTHER LOCAL | \$ 55 | | | | | | \$ 55 |
| Total Programmed Funding: \$ 265 | | | | | | | \$ 265 | |

TIP ID: SM-150016 County: San Mateo System: Local Road RTP ID: 230550 CTIPS ID: null

Sponsor: San Mateo (City) Implementing Agency: San Mateo (City)

Project Name: San Mateo Downtown Parking Tech Implementation

Description: In San Mateo: Various Locations Downtown: Replace existing parking meters, and pay stations and install parking availability

signs at City facilities.

Air Quality Exempt Code: 4.11 - EXEMPT (40 CFR 93.126) - Directional and informational signs

Route: Post Mile From: Post Mile To: Toll Credits:

| | All funding in thousands of o | dollars | | | | | | |
|----------|-------------------------------|-------------|------------|------------|------------|------------|--------------|------------------|
| Phase | Fund Source | Prior Years | FY 2016/17 | FY 2017/18 | FY 2018/19 | FY 2019/20 | Future Years | Total Programmed |
| PE | CMAQ | | \$ 115 | | | | | \$ 115 |
| PE | OTHER LOCAL | | \$ 35 | | | | | \$ 35 |
| CON | CMAQ | | \$ 1,385 | | | | | \$ 1,385 |
| CON | OTHER LOCAL | | \$ 465 | | | | | \$ 465 |
| Total Pr | Total Programmed Funding: | | \$ 2,000 | | | | | \$ 2,000 |



Draft 2017 TIP S4 -156 June 17,2016

San Mateo County

Local Road Projects

TIP ID: **SM-070002** County: San Mateo System: Local Road RTP ID: 22274 CTIPS ID: 20600003924

Sponsor: San Mateo CCAG Implementing Agency: San Mateo CCAG

Project Name: San Mateo Countywide ITS Improvements

Description: San Mateo County: County-wide; ITS improvements at various locations in San Mateo County.

Air Quality Exempt Code: 1.07 - EXEMPT (40 CFR 93.126) - Traffic control devices and operating assistance other than signalization

projects

Route: Post Mile From: Post Mile To: Toll Credits:

| Phase | All funding in thousands Fund Source | of dollars Prior Years | FY 2016/17 | FY 2017/18 | FY 2018/19 | FY 2019/20 | Future Years | Total Programmed |
|----------|---|---------------------------|------------|------------|------------|------------|--------------|------------------|
| ENV | RIP | | | \$ 300 | | | | \$ 300 |
| PSE | RIP | | | \$ 500 | | | | \$ 500 |
| CON | RIP | | | | \$ 3,498 | | | \$ 3,498 |
| Total Pr | Total Programmed Funding: | | | \$ 800 | \$ 3,498 | | | \$ 4,298 |

TIP ID: **SM-110067** County: San Mateo System: Local Road RTP ID: 21011 CTIPS ID: 20600005516

Sponsor: San Mateo CCAG Implementing Agency: San Mateo CCAG

Project Name: Local PDA Planning - San Mateo

Description: San Mateo County Various Agencies: Planning assistance to local jurisdictions to support transportationinvestments and

improve their performance in Priority Development Areas (PDAs), focused on parking policy technical assistance

Air Quality Exempt Code: 4.01 - EXEMPT (40 CFR 93.126) - Planning and technical studies

Route: Post Mile From: Post Mile To: Toll Credits:

| | All funding in thousands of dollars | | | | | | | |
|----------------------------------|-------------------------------------|-------------|------------|------------|------------|------------|--------------|------------------|
| Phase | Fund Source | Prior Years | FY 2016/17 | FY 2017/18 | FY 2018/19 | FY 2019/20 | Future Years | Total Programmed |
| PE | OTHER LOCAL | \$ 40 | | | | | | \$ 40 |
| PE | STP | \$ 302 | | | | | | \$ 302 |
| Total Programmed Funding: \$ 342 | | | | | | | \$ 342 | |



Draft 2017 TIP S4 -157 June 17,2016

San Mateo County

Local Road Projects

The page left Intentionally blank



San Mateo County

Bike/Pedestrian Projects

TIP ID: SM-170001 County: San Mateo System: State Highway RTP ID: 240114 CTIPS ID: null

Sponsor: San Mateo County Implementing Agency: Caltrans

Project Name: Hwy 1 Congestion throughput and safety improvement

Description: In San Mateo County along 7 miles of Highway 1 between Pacifica in the north and Half Moon Bay in the south; Install raised

medians, left turn lanes, acceleration lanes, and pedestrian crossings.

Air Quality Exempt Code: 5.01 - EXEMPT (40 CFR 93.127) - Intersection channelization projects

Route: 1 Post Mile From: 30 Post Mile To: 38.31 Toll Credits:

| | All funding in thousands of o | dollars | | | | | | |
|----------|-------------------------------|-------------|------------|------------|------------|------------|--------------|------------------|
| Phase | Fund Source | Prior Years | FY 2016/17 | FY 2017/18 | FY 2018/19 | FY 2019/20 | Future Years | Total Programmed |
| ENV | OTHER LOCAL | | \$ 150 | | | | | \$ 150 |
| ENV | SALESTAX-MEASURE | | \$ 1,000 | | | | | \$ 1,000 |
| PE | SALESTAX-MEASURE | | \$ 500 | | | | | \$ 500 |
| CON | RTP-LRP | | | | | | \$ 5,500 | \$ 5,500 |
| Total Pr | Total Programmed Funding: | | \$ 1,650 | | | | \$ 5,500 | \$ 7,150 |

TIP ID: SM-050051 County: San Mateo System: State Highway RTP ID: 240590 CTIPS ID: 20600003920

Sponsor: San Mateo County Transit District (SAMTRANS) Implementing Agency: San Mateo County Transit District

Project Name: SR 82 - El Camino Real Grand Boulevard Initiative

Description: El Camino Real Corridor: Ped. & transit facility enhancements, streetscape improvements including medians, wider sidewalks,

bike routes & improved linkages to transit hubs & downtown.

Air Quality Exempt Code: 4.12 - EXEMPT (40 CFR 93.126) - Transportation enhancement activities (except rehabilitation and operation of

historic transportation buildings, structures, or facilities)

Route: 82 Post Mile From: Post Mile To: Toll Credits:

| | All funding in thousands of o | dollars | | | | | | |
|-----------|-------------------------------|-------------|------------|------------|------------|------------|--------------|------------------|
| Phase | Fund Source | Prior Years | FY 2016/17 | FY 2017/18 | FY 2018/19 | FY 2019/20 | Future Years | Total Programmed |
| PE | EARMARK | \$ 478 | | | | | | \$ 478 |
| PE | OTHER LOCAL | \$ 75 | | | | | | \$ 75 |
| PE | SALESTAX-MEASURE | \$ 145 | | | | | | \$ 145 |
| PSE | SALESTAX-MEASURE | \$ 140 | | | | | | \$ 140 |
| PSE | TCSP | \$ 365 | | | | | | \$ 365 |
| CON | EARMARK | \$ 2,260 | | | | | | \$ 2,260 |
| CON | OTHER LOCAL | \$ 514 | | | | | | \$ 514 |
| CON | SALESTAX-MEASURE | \$ 522 | | | | | | \$ 522 |
| Total Pro | ogrammed Funding: | \$ 4,499 | | | | | | \$ 4,499 |

TIP ID: SM-130012 County: San Mateo System: State Highway RTP ID: 240086 CTIPS ID: 20600005650

Sponsor: San Carlos Implementing Agency: San Carlos

Project Name: San Carlos Streetscape and Ped Improvments

Description: San Carlos: Around the intersection of El Camino Real and Arroyo Ave: Grand Boulevard Initiatives (GBI), implement bike/ped

improvements and bus pad and add pedestrian activation to a mid-block signal

Air Quality Exempt Code: 3.02 - EXEMPT (40 CFR 93.126) - Bicycle and pedestrian facilities

Route: 82 Post Mile From: Post Mile To: Toll Credits:

| | All funding in thousand | ls of dollars | | | | | | |
|----------|-------------------------|---------------|------------|------------|------------|------------|--------------|------------------|
| Phase | Fund Source | Prior Years | FY 2016/17 | FY 2017/18 | FY 2018/19 | FY 2019/20 | Future Years | Total Programmed |
| PE | CMAQ | \$ 125 | | | | | | \$ 125 |
| PE | OTHER LOCAL | \$ 16 | | | | | | \$ 16 |
| CON | CMAQ | \$ 875 | | | | | | \$ 875 |
| CON | OTHER LOCAL | \$ 134 | | | | | | \$ 134 |
| Total Pi | ogrammed Funding: | \$ 1,150 | | | | | | \$ 1,150 |

TIP ID: **SM-130013** County: San Mateo System: State Highway RTP ID: 240086 CTIPS ID: 20600005584

Sponsor: South San Francisco Implementing Agency: South San Francisco

Project Name: SSF Grand Blvd Project: Chestnut to Arroyo

Description: South San Francisco: El Camino Real between Chestnut Ave/Westborough Blvd to Arroyo Ave: Design and construct

improved pedestrian crossings with corner bulbouts, median refuges, expanded bus stop areas and new landscaped

medians.

Air Quality Exempt Code: 3.02 - EXEMPT (40 CFR 93.126) - Bicycle and pedestrian facilities

Route: 82 Post Mile From: Post Mile To: Toll Credits:

| | All funding in thousand | ds of dollars | | | | | | |
|----------|-------------------------|---------------|------------|------------|------------|------------|--------------|------------------|
| Phase | Fund Source | Prior Years | FY 2016/17 | FY 2017/18 | FY 2018/19 | FY 2019/20 | Future Years | Total Programmed |
| PE | CMAQ | \$ 150 | | | | | | \$ 150 |
| PE | OTHER LOCAL | \$ 20 | | | | | | \$ 20 |
| CON | CMAQ | | \$ 850 | | | | | \$ 850 |
| CON | OTHER LOCAL | | \$ 111 | | | | | \$ 111 |
| Total Pr | ogrammed Funding: | \$ 961 | | | | | \$ 1,131 | |



Draft 2017 TIP S4 -159 June 17,2016

San Mateo County

Bike/Pedestrian Projects

TIP ID: SM-130030 County: San Mateo System: State Highway RTP ID: 240590 CTIPS ID: 20600005820

Sponsor: South San Francisco Implementing Agency: South San Francisco

Project Name: SSF Grand Blvd Project: Kaiser Way to McLellan

Description: South San Francisco: Along El Camino Real between Kaiser Way and McLellan Drive: Implement bike and pedestrian

enhancements, street trees, rain gardens and median landscaping as well as sustainable/green streets features.

Air Quality Exempt Code: 4.12 - EXEMPT (40 CFR 93.126) - Transportation enhancement activities (except rehabilitation and operation of

historic transportation buildings, structures, or facilities)

Route: 82 Post Mile From: 20.5 Post Mile To: 21.6 Toll Credits:

| | All funding in thousands of d | dollars | | | | | | |
|---------------------------|-------------------------------|-------------|------------|------------|------------|------------|--------------|------------------|
| Phase | Fund Source | Prior Years | FY 2016/17 | FY 2017/18 | FY 2018/19 | FY 2019/20 | Future Years | Total Programmed |
| CON | OTHER LOCAL | | | \$ 548 | | | | \$ 548 |
| CON | RIP | | | \$ 1,991 | | | | \$ 1,991 |
| Total Programmed Funding: | | | \$ 2,539 | | | | \$ 2,539 | |

TIP ID: **SM-050027** County: San Mateo System: State Highway RTP ID: 21603 CTIPS ID: 20600003487

Sponsor: Redwood City Implementing Agency: Redwood City

Project Name: US 101 / Woodside Interchange Improvement

Description: Redwood City: US101/Woodside; Reconstruct and reconfigure interchange.

Air Quality Exempt Code: NON-EXEMPT

Route: 101 Post Mile From: 5.1 Post Mile To: 6.0 Toll Credits:

| | All funding in thousands of | dollars | | | | | | |
|-----------|------------------------------------|-------------|------------|------------|------------|------------|--------------|------------------|
| Phase | Fund Source | Prior Years | FY 2016/17 | FY 2017/18 | FY 2018/19 | FY 2019/20 | Future Years | Total Programmed |
| ENV | SALESTAX-MEASURE | \$ 2,420 | | | | | | \$ 2,420 |
| PE | SALESTAX-MEASURE | \$ 1,000 | | | | | | \$ 1,000 |
| PSE | SALESTAX-MEASURE | | \$ 5,490 | | | | | \$ 5,490 |
| ROW | OTHER LOCAL | | | \$ 1,900 | | | | \$ 1,900 |
| CON | RTP-LRP | | | | | | \$ 37,300 | \$ 37,300 |
| CON-CE | RTP-LRP | | | | | | \$ 1,000 | \$ 1,000 |
| Total Pro | Total Programmed Funding: \$ 3,420 | | \$ 5,490 | \$ 1,900 | | | \$ 38,300 | \$ 49,110 |

TIP ID: SM-130017 County: San Mateo System: Local Road RTP ID: 240086 CTIPS ID: 20600005586

Sponsor: Belmont Implementing Agency: Belmont

Project Name: Ralston Avenue Pedestrian Route Improvements

Description: Belmont: Ralston Ave. between South Rd. and Chula Vista Ave. (near Notre Dame de Namur University): Install pedestrian

improvements

Air Quality Exempt Code: 3.02 - EXEMPT (40 CFR 93.126) - Bicycle and pedestrian facilities

Route: Post Mile From: Post Mile To: Toll Credits:

| | All funding in thousar | nds of dollars | | | | | | |
|----------|----------------------------------|----------------|------------|------------|------------|------------|--------------|------------------|
| Phase | Fund Source | Prior Years | FY 2016/17 | FY 2017/18 | FY 2018/19 | FY 2019/20 | Future Years | Total Programmed |
| PE | OTHER LOCAL | \$ 30 | | | | | | \$ 30 |
| CON | CMAQ | \$ 250 | | | | | | \$ 250 |
| CON | OTHER LOCAL | \$ 40 | | | | | | \$ 40 |
| Total Pr | Total Programmed Funding: \$ 320 | | | | | | | \$ 320 |

TIP ID: **SM-130018** County: San Mateo System: Local Road RTP ID: 230430 CTIPS ID: 20600005621

Sponsor: Belmont Implementing Agency: Belmont

Project Name: Old County Road Bicycle/Pedestrian Improvements

Description: Belmont: Old County Road from Ralston Ave to the Belmont/San Carlos City Limits: Implement bike and pedestrian route

improvements

Air Quality Exempt Code: 3.02 - EXEMPT (40 CFR 93.126) - Bicycle and pedestrian facilities

Route: Post Mile From: Post Mile To: Toll Credits:

| | All funding in thousands of dollars | | E)/ 00/0/17 | EV 0047/40 | E)/ 0040/40 | E) / 00 / 0 / 00 | | |
|---------------------------------|-------------------------------------|-------------|-------------|------------|-------------|------------------|--------------|------------------|
| Phase | Fund Source | Prior Years | FY 2016/17 | FY 2017/18 | FY 2018/19 | FY 2019/20 | Future Years | Total Programmed |
| PE | OTHER LOCAL | \$ 15 | | | | | | \$ 15 |
| CON | CMAQ | \$ 270 | | | | | | \$ 270 |
| CON | OTHER LOCAL | \$ 65 | | | | | | \$ 65 |
| Total Programmed Funding: \$350 | | \$ 350 | | | | | | \$ 350 |

San Mateo County

Bike/Pedestrian Projects

TIP ID: **SM-130011** County: San Mateo System: Local Road RTP ID: 240086 CTIPS ID: 20600005619

Sponsor: Daly City Implementing Agency: Daly City

Project Name: John Daly Boulevard Bicycle /Ped Improvements

Description: Daly City: On John Daly Blvd between Top of the Hill - Mission Street transit hub and the Daly City BART Station at Delong

Street and Los Banos Ave: Implement bike/ped improvements

Air Quality Exempt Code: 3.02 - EXEMPT (40 CFR 93.126) - Bicycle and pedestrian facilities

Route: Post Mile From: Post Mile To: Toll Credits: \$114,700

| | All funding in thousan | ds of dollars | | | | | | |
|----------|------------------------------------|---------------|------------|------------|------------|------------|--------------|------------------|
| Phase | Fund Source | Prior Years | FY 2016/17 | FY 2017/18 | FY 2018/19 | FY 2019/20 | Future Years | Total Programmed |
| PE | OTHER LOCAL | \$ 250 | | | | | | \$ 250 |
| CON | CMAQ | \$ 1,290 | | | | | | \$ 1,290 |
| Total Pr | Total Programmed Funding: \$ 1,540 | | | | | | | \$ 1,540 |

TIP ID: SM-150012 County: San Mateo System: Local Road RTP ID: 230430 CTIPS ID: null

Sponsor: Daly City Implementing Agency: Daly City

Project Name: Daly City Central Corridor Bike/Ped Safety Imprmnt

Description: In Daly City: On Junipero Serra Blvd and Eastmoor Ave/San Pedro Rd/E Market St/Guad Cyn Pkwy: Install bike and ped

improvements; In Daly City/Uninc San Mateo County: On west side of Mission St/El Camino Real (State Route 82): install new

sidewalk

Air Quality Exempt Code: 3.02 - EXEMPT (40 CFR 93.126) - Bicycle and pedestrian facilities

Route: 82 Post Mile From: 023,78 Post Mile To: 023,509 Toll Credits: \$ 231,579

| Phase | All funding in thousands of do Fund Source | ollars Prior Years | FY 2016/17 | FY 2017/18 | FY 2018/19 | FY 2019/20 | Future Years | Total Programmed |
|----------|---|-----------------------|------------|------------|------------|------------|--------------|------------------|
| PSE | ATP-ST | | \$ 300 | | | | | \$ 300 |
| CON | ATP-ST | | | | \$ 1,719 | | | \$ 1,719 |
| CON | OTHER LOCAL | | | | \$ 103 | | | \$ 103 |
| CON | TDA | | | | \$ 154 | | | \$ 154 |
| Total Pr | ogrammed Funding: | \$ 300 | | \$ 1,976 | | | \$ 2,276 | |

TIP ID: **SM-070004** County: San Mateo System: Local Road RTP ID: 240086 CTIPS ID: 20600003926

Sponsor: East Palo Alto Implementing Agency: East Palo Alto

Project Name: Bay Rd Bicycle/Ped Improvements Phase II & III

Description: E. Palo Alto: On Bay Rd btw Clarke/Illinois & Tara Rd (Ph II) & btw Tara Rd & Bay Trail (Ph. III);Improvements including

resurface, streetscape, bike lanes, & other improvements.HPP #706 (remainder programmed in SM050019)

Air Quality Exempt Code: 1.10 - EXEMPT (40 CFR 93.126) - Pavement resurfacing and/or rehabilitation

Route: Post Mile From: Post Mile To: Toll Credits:

| | All funding in thousands | of dollars | | | | | | |
|-----------|--------------------------|-------------|------------|------------|------------|------------|--------------|------------------|
| Phase | Fund Source | Prior Years | FY 2016/17 | FY 2017/18 | FY 2018/19 | FY 2019/20 | Future Years | Total Programmed |
| ENV | EARMARK | \$ 111 | | | | | | \$ 111 |
| ENV | PROPERTY TAX | \$ 22 | | | | | | \$ 22 |
| PE | EARMARK | \$ 953 | | | | | | \$ 953 |
| PE | PROPERTY TAX | \$ 191 | | | | | | \$ 191 |
| PSE | EARMARK | | \$ 770 | | | | | \$ 770 |
| PSE | PROPERTY TAX | | \$ 192 | | | | | \$ 192 |
| ROW | EARMARK | | \$ 77 | | | | | \$ 77 |
| ROW | PROPERTY TAX | | \$ 19 | | | | | \$ 19 |
| CON | CMAQ | | \$ 1,000 | | | | | \$ 1,000 |
| CON | EARMARK | | \$ 7,592 | | | | | \$ 7,592 |
| CON | OTHER LOCAL | | \$ 1,698 | | | | | \$ 1,698 |
| CON | PROPERTY TAX | | \$ 330 | | | | | \$ 330 |
| Total Pro | ogrammed Funding: | \$ 1,277 | \$ 11,679 | | | | | \$ 12,956 |

San Mateo County

Bike/Pedestrian Projects

TIP ID: **SM-070006** County: San Mateo System: Local Road RTP ID: 21607 CTIPS ID: 20600003928

Sponsor: East Palo Alto Implementing Agency: East Palo Alto

Project Name: US 101 University Ave Interchange Improvements

Description: E. Palo Alto: On University Ave across US 101 btw Woodland Ave and Donahoe St; Construct Bike Lane, modify NB and SB

off-ramps and intersections with overcrossing with no new lanes for off-ramps. HPP #3769. Also references RTP ID 230430

Air Quality Exempt Code: 3.02 - EXEMPT (40 CFR 93.126) - Bicycle and pedestrian facilities

Route: 101 Post Mile From: Post Mile To: Toll Credits:

| | All funding in thousands of o | dollars | | | | | | |
|----------|---------------------------------|-------------|------------|------------|------------|------------|--------------|------------------|
| Phase | Fund Source | Prior Years | FY 2016/17 | FY 2017/18 | FY 2018/19 | FY 2019/20 | Future Years | Total Programmed |
| ENV | EARMARK | \$ 60 | | | | | | \$ 60 |
| PE | EARMARK | \$ 60 | | | | | | \$ 60 |
| PE | OTHER LOCAL | \$ 16 | | | | | | \$ 16 |
| PSE | EARMARK | \$ 640 | | | | | | \$ 640 |
| PSE | OTHER LOCAL | \$ 174 | | | | | | \$ 174 |
| CON | EARMARK | | \$ 1,127 | | | | | \$ 1,127 |
| CON | SALESTAX-MEASURE | | \$ 4,930 | | | | | \$ 4,930 |
| Total Pr | otal Programmed Funding: \$ 950 | | \$ 6,057 | | | | | \$ 7,007 |

TIP ID: **SM-130028** County: San Mateo System: Local Road RTP ID: 230430 CTIPS ID: 20600005813

Sponsor: East Palo Alto Implementing Agency: East Palo Alto

Project Name: US-101 Pedestrian/Bicycle Overcrossing

Description: East Palo Alto: Between Clarke Avenue and Newell Road: Install a Pedestrian/Bicycle Overcrossing of US-101 to connect the

T-11 O---114-.

¢ 000 400

\$ 602

west-side with the east-side of East Palo Alto for safe pedestrian/bicycle access.

Air Quality Exempt Code: 3.02 - EXEMPT (40 CFR 93.126) - Bicycle and pedestrian facilities

| Route: | 101 | Post Mile | From: | Post M | ile Io: | | | Foll Credits: | \$ 986,420 |
|-----------|------------------|---------------|-------------|------------|------------|------------|------------|---------------|------------------|
| | All funding in t | housands of d | ollars | | | | | | |
| Phase | Fund Source | | Prior Years | FY 2016/17 | FY 2017/18 | FY 2018/19 | FY 2019/20 | Future Years | Total Programmed |
| ENV | OTHER LOCA | L. | \$ 50 | | | | | | \$ 50 |
| ENV | SALESTAX-M | EASURE | \$ 50 | | | | | | \$ 50 |
| PE | OTHER LOCA | ıL. | \$ 50 | | | | | | \$ 50 |
| PE | SALESTAX-M | EASURE | \$ 100 | | | | | | \$ 100 |
| PSE | OTHER LOCA | ıL. | \$ 200 | | | | | | \$ 200 |
| PSE | SALESTAX-M | EASURE | \$ 150 | | | | | | \$ 150 |
| CON | ATP-ST | | | \$ 8,600 | | | | | \$ 8,600 |
| Total Pro | grammed Fundi | ng: | \$ 600 | \$ 8,600 | | | | | \$ 9,200 |

TIP ID: **SM-130008** County: San Mateo System: Local Road RTP ID: 230430 CTIPS ID: 20600005631

Sponsor: Menlo Park Implementing Agency: Menlo Park

Project Name: Menlo Park-Various Streets Bike /Ped Improvements

Description: Menlo Park: Various locations: Implement bicycle and pedestrian safety improvements

Air Quality Exempt Code: 3.02 - EXEMPT (40 CFR 93.126) - Bicycle and pedestrian facilities

Route: Post Mile From: 0.00 Post Mile To: Toll Credits: \$ 91,416 All funding in thousands of dollars FY 2016/17 FY 2017/18 FY 2018/19 FY 2019/20 Fund Source Total Programmed Prior Years Future Years PE OTHER LOCAL \$ 103 \$ 103 CON CMAQ \$ 499 \$ 499

TIP ID: **SM-050053** County: San Mateo System: Local Road RTP ID: 240143 CTIPS ID: 20600003922

Sponsor: Millbrae Implementing Agency: Millbrae

Project Name: US 101 Millbrae Ave Bike/Ped Bridge

Total Programmed Funding:

Description: Millbrae: Across US 101 north of and adjacent to the existing Millbrae Avenue bridge; Construct a new 10-ft wide Class 1

mixed-use bike/ped overcrossing.

\$ 602

Air Quality Exempt Code: 3.02 - EXEMPT (40 CFR 93.126) - Bicycle and pedestrian facilities

Route: 101 Post Mile From: 17.9 Post Mile To: Toll Credits:

| | All funding in thousands of dollars | | | | | | | |
|---------------------------|-------------------------------------|-------------|------------|------------|------------|------------|--------------|------------------|
| Phase | Fund Source | Prior Years | FY 2016/17 | FY 2017/18 | FY 2018/19 | FY 2019/20 | Future Years | Total Programmed |
| PE | EARMARK | | \$ 912 | | | | | \$ 912 |
| PE | OTHER LOCAL | | \$ 150 | | | | | \$ 150 |
| CON | RTP-LRP | | | | | | \$ 2,000 | \$ 2,000 |
| Total Programmed Funding: | | | \$ 1,062 | | | | \$ 2,000 | \$ 3,062 |

San Mateo County

Bike/Pedestrian Projects

TIP ID: **SM-130016** County: San Mateo System: Local Road RTP ID: 240086 CTIPS ID: 20600005653

Sponsor: Pacifica Implementing Agency: Pacifica

Project Name: Palmetto Avenue Streetscape

Description: In Pacifica: Palmetto Avenue from Bella Vista Avenue to Clarendon Road: Pavement rehabilitation and pedestrian sidewalk

improvements.

Air Quality Exempt Code: 3.02 - EXEMPT (40 CFR 93.126) - Bicycle and pedestrian facilities

Route: Post Mile From: Post Mile To: Toll Credits:

| | All funding in thousand | s of dollars | | | | | | |
|----------|----------------------------------|--------------|------------|------------|------------|------------|--------------|------------------|
| Phase | Fund Source | Prior Years | FY 2016/17 | FY 2017/18 | FY 2018/19 | FY 2019/20 | Future Years | Total Programmed |
| PE | OTHER LOCAL | \$ 120 | | | | | | \$ 120 |
| CON | CMAQ | | \$ 1,000 | | | | | \$ 1,000 |
| CON | OTHER LOCAL | | \$ 1,330 | | | | | \$ 1,330 |
| Total Pr | Total Programmed Funding: \$ 120 | | \$ 2,330 | | | | | \$ 2,450 |

TIP ID: SM-170004 County: San Mateo System: Local Road RTP ID: 240067 CTIPS ID: null

Sponsor: Pacifica Implementing Agency: Pacifica

Project Name: Manor Drive Overcrossing and Milagra On Ramp

Description: In Pacifica: Hwy 1 and Manor Drive I/C: Widen the existing overcrossing; Hwy 1 and Milagra: Construct a new on-ramp; Both

intersections: install signals

Air Quality Exempt Code: NON-EXEMPT

Route: 1 Post Mile From: Post Mile To: Toll Credits:

| | All funding in thousands of | dollars | | | | | | |
|---------------------------|-----------------------------|-------------|------------|------------|------------|------------|--------------|------------------|
| Phase | Fund Source | Prior Years | FY 2016/17 | FY 2017/18 | FY 2018/19 | FY 2019/20 | Future Years | Total Programmed |
| ENV | OTHER LOCAL | | \$ 1,000 | | | | | \$ 1,000 |
| CON | RTP-LRP | | | | | | \$ 16,000 | \$ 16,000 |
| Total Programmed Funding: | | \$ 1,000 | | | | \$ 16,000 | \$ 17,000 | |

TIP ID: **SM-090007** County: San Mateo System: Local Road RTP ID: 230428 CTIPS ID: 20600004320

Sponsor: Redwood City Implementing Agency: Redwood City

Project Name: Blomquist Street Extension

Description: In Redwood City: On Blomquist Street; extend from Seaport Blvd to Bair Island Road. Project may be phased.

Air Quality Exempt Code: NON-EXEMPT

Route: Post Mile From: Post Mile To: Toll Credits:

| Phase | All funding in thousands of do Fund Source | ollars Prior Years | FY 2016/17 | FY 2017/18 | FY 2018/19 | FY 2019/20 | Future Years | Total Programmed |
|----------|--|-----------------------|------------|------------|------------|------------|--------------|------------------|
| PE | OTHER LOCAL | | \$ 100 | | | | | \$ 100 |
| CON | OTHER LOCAL | | | | | \$ 1,500 | | \$ 1,500 |
| CON | RTP-LRP | | | | | | \$ 16,000 | \$ 16,000 |
| Total Pr | Total Programmed Funding: | | \$ 100 | | | \$ 1,500 | \$ 16,000 | \$ 17,600 |

TIP ID: SM-110065 County: San Mateo System: Local Road RTP ID: 22423 CTIPS ID: 20600005490

Sponsor: Redwood City Implementing Agency: Redwood City

Project Name: Middlefield Rd and Woodside Rd Intersection Improv

Description: In Redwood City: At the intersection of Middlefield Rd and Woodside Rd; modify intersection to provide pedestrian facilities.

Air Quality Exempt Code: 5.01 - EXEMPT (40 CFR 93.127) - Intersection channelization projects

Route: Post Mile From: Post Mile To: Toll Credits:

| | All funding in thousand | ls of dollars | | | | | | |
|----------|--------------------------------|---------------|------------|------------|------------|------------|--------------|------------------|
| Phase | Fund Source | Prior Years | FY 2016/17 | FY 2017/18 | FY 2018/19 | FY 2019/20 | Future Years | Total Programmed |
| PE | OTHER LOCAL | \$ 85 | | | | | | \$ 85 |
| CON | CMAQ | | \$ 340 | | | | | \$ 340 |
| CON | OTHER LOCAL | | \$ 85 | | | | | \$ 85 |
| Total Pr | Total Programmed Funding: \$85 | | \$ 425 | | | | | \$ 510 |

TIP ID: **SM-130022** County: San Mateo System: Local Road RTP ID: 230430 CTIPS ID: 20600005611

Sponsor: Redwood City Implementing Agency: Redwood City

Project Name: Middlefield Road Bicycle / Ped Improvements

Description: In Redwood City: on Middlefield Road between Main Street and MacArthur Avenue; Modify roadway and utilities as needed to

widen sidewalks and improve bike and pedestrian amenities. No vehicle travel lanes will be removed as part of this project.

Air Quality Exempt Code: 3.02 - EXEMPT (40 CFR 93.126) - Bicycle and pedestrian facilities

Route: Post Mile From: Post Mile To: Toll Credits:

| | All funding in thousand | s of dollars | | | | | | |
|---------------------------------|-------------------------|--------------|------------|------------|------------|------------|--------------|------------------|
| Phase | Fund Source | Prior Years | FY 2016/17 | FY 2017/18 | FY 2018/19 | FY 2019/20 | Future Years | Total Programmed |
| PE | OTHER LOCAL | \$ 540 | | | | | | \$ 540 |
| CON | CMAQ | | \$ 1,752 | | | | | \$ 1,752 |
| CON | OTHER LOCAL | | \$ 4,358 | | | | | \$ 4,358 |
| Total Programmed Funding: \$540 | | \$ 6,110 | | | | _ | \$ 6,650 | |



Draft 2017 TIP S4 -163 June 17,2016

San Mateo County

Bike/Pedestrian Projects

TIP ID: **SM-110012** County: San Mateo System: Local Road RTP ID: 240086 CTIPS ID: 20600004987

Sponsor: San Bruno Implementing Agency: San Bruno

Project Name: San Bruno Transit Corridor Pedestrian Imps

Post Mile From:

Route:

Description: San Bruno: El Camino Real from San Bruno Avenue to Sneath Lane, San Bruno Avenue from El Camino Real to Huntington

Avenue and Huntington Avenue from San Bruno Avenue to Sneath Lane. Streetscape improvements. Project is phased

Toll Credits:

June 17,2016

Air Quality Exempt Code: 4.12 - EXEMPT (40 CFR 93.126) - Transportation enhancement activities (except rehabilitation and operation of

historic transportation buildings, structures, or facilities)

Post Mile To:

All funding in thousands of dollars FY 2016/17 FY 2017/18 FY 2018/19 FY 2019/20 Total Programmed Phase Fund Source Prior Years Future Years PE OTHER LOCAL \$ 82 \$ 82 CON CMAO \$ 386 \$ 386 OTHER LOCAL CON \$ 35 \$ 35 \$ 502 Total Programmed Funding \$ 502

TIP ID: **SM-130019** County: San Mateo System: Local Road RTP ID: 240086 CTIPS ID: 20600005662

Sponsor: San Bruno Implementing Agency: San Bruno

Project Name: San Bruno Ave Street Medians Improvements

Description: San Bruno: San Bruno Ave from Elm Ave to I-280: Implement pedestrian improvement including curb ramps, speed radar display signs, demolish existing landscape and replace and replace existing spray irrigation system with a new drip system

Air Quality Exempt Code: 3.02 - EXEMPT (40 CFR 93.126) - Bicycle and pedestrian facilities

Route: Post Mile From: Post Mile To: Toll Credits:

All funding in thousands of dollars FY 2016/17 FY 2017/18 FY 2018/19 FY 2019/20 Total Programmed Phase Fund Source Prior Years Future Years PE OTHER LOCAL \$ 30 \$ 30 CON CMAQ \$ 735 \$ 735 OTHER LOCAL \$ 95 CON \$ 95 \$ 860 \$ 830 Total Programmed Funding: \$ 30

TIP ID: SM-150009 County: San Mateo System: Local Road RTP ID: 230430 CTIPS ID: null

Sponsor: San Carlos Implementing Agency: San Carlos

Project Name: US 101 Holly Pedestrian/Bicycle Overcrossing

Description: San Carlos: At the US-101/Holly St Interchange: Construct a grade-separated multipurpose path that will connect pedestrian

and bicyclist on the west side of Highway 101 to the east side of Highway 101

Air Quality Exempt Code: 3.02 - EXEMPT (40 CFR 93.126) - Bicycle and pedestrian facilities

Route: 101 Post Mile From: Post Mile To: Toll Credits:

All funding in thousands of dollars FY 2019/20 FY 2016/17 FY 2017/18 FY 2018/19 Phase Fund Source Prior Years Future Years Total Programmed ENV OTHER LOCAL \$ 300 PSE OTHER LOCAL \$ 300 \$ 300 PSF TDA \$ 400 \$ 400 CON OTHER LOCAL \$ 200 \$ 200 \$ 4,900 CON RTP-I RP \$4.900 SALESTAX-MEASURE \$ 1,000 CON \$ 1.000 CON-CE OTHER LOCAL \$ 350 \$ 350 \$ 7,450 Total Programmed Funding \$ 1,000 \$ 1,550 \$ 4.900

TIP ID: SM-130031 County: San Mateo System: Public Lands/Trails RTP ID: 240731 CTIPS ID: 20600005837

Sponsor: San Francisco City/County Implementing Agency: San Francisco City/County

Project Name: Southern Skyline Blvd. Ridge Trail Extension

Description: San Mateo County: On the east side of SR-35 "Upper Skyline Blvd" between the intersection of Hwy 92 and Hwy 35

southward approximately 6 miles to the SFPUC Peninsula Watershed: Construct Southern Skyline Blvd. Ridge Trail Extension

Air Quality Exempt Code: 3.02 - EXEMPT (40 CFR 93.126) - Bicycle and pedestrian facilities

Route: Post Mile From: 0 Post Mile To: 0 Toll Credits:

All funding in thousands of dollars FY 2016/17 FY 2017/18 FY 2018/19 FY 2019/20 Phase Fund Source Prior Years Future Years Total Programmed PF OTHER LOCAL \$ 2,800 \$ 2.800 CON OTHER LOCAL \$ 2,000 \$ 2.000 \$ 8,900 CON RTP-LRP \$ 8.900 CON STP \$ 1,000 \$ 1,000 \$ 2 800 \$ 3 000 \$ 8.900 \$ 14,700 Total Programmed Funding:

San Mateo County

Bike/Pedestrian Projects

TIP ID: **SM-110064** County: San Mateo System: Local Road RTP ID: 22423 CTIPS ID: 20600005441

Sponsor: San Mateo (City) Implementing Agency: San Mateo (City)

Project Name: North Central Pedestrian Improvement Program

Description: North Central San Mateo: Various locations south of Cypress Avenue: pedestrian infrastructure improvements including new

curb ramps, crosswalks, curb extensions, lighting, and advanced stop bars
Air Quality Exempt Code: 3.02 - EXEMPT (40 CFR 93.126) - Bicycle and pedestrian facilities

Route: Post Mile From: Post Mile To: Toll Credits:

| | All funding in thousa | nds of dollars | | | | | | |
|----------|-----------------------|----------------|------------|------------|------------|------------|--------------|------------------|
| Phase | Fund Source | Prior Years | FY 2016/17 | FY 2017/18 | FY 2018/19 | FY 2019/20 | Future Years | Total Programmed |
| PE | CMAQ | \$ 117 | | | | | | \$ 117 |
| PE | OTHER LOCAL | \$ 29 | | | | | | \$ 29 |
| CON | CMAQ | \$ 1,223 | | | | | | \$ 1,223 |
| CON | OTHER LOCAL | \$ 185 | | | | | | \$ 185 |
| Total Pr | ogrammed Funding: | \$ 1,554 | | | | | | \$ 1,554 |

TIP ID: SM-130004 County: San Mateo System: Local Road RTP ID: 230697 CTIPS ID: 20600005568

Sponsor: San Mateo (City) Implementing Agency: San Mateo (City)

Project Name: Mount Diablo Ave. Rehabilitation

Description: In the City of San Mateo: Monte Diablo Avenue from N Quebec St to N Kingston St.: Rehabilitation of local streets and roads

and addition of ADA compliant curb ramps, bicycle improvements and pedestrian improvements.

Air Quality Exempt Code: 1.10 - EXEMPT (40 CFR 93.126) - Pavement resurfacing and/or rehabilitation

Route: Post Mile From: Post Mile To: Toll Credits:

| | All funding in thousand | ls of dollars | | | | | | |
|----------|----------------------------------|---------------|------------|------------|------------|------------|--------------|------------------|
| Phase | Fund Source | Prior Years | FY 2016/17 | FY 2017/18 | FY 2018/19 | FY 2019/20 | Future Years | Total Programmed |
| PE | OTHER LOCAL | \$ 15 | | | | | | \$ 15 |
| CON | OTHER LOCAL | \$ 40 | | | | | | \$ 40 |
| CON | STP | \$ 270 | | | | | | \$ 270 |
| Total Pr | Total Programmed Funding: \$ 325 | | | | | | | \$ 325 |

TIP ID: **SM-130020** County: San Mateo System: Local Road RTP ID: 21624 CTIPS ID: 20600005618

Sponsor: San Mateo (City) Implementing Agency: San Mateo (City)

Project Name: San Mateo Citywide Crosswalk Improvements

Description: City of San Mateo: Various locations citywide: Install new high visibility crosswalks or upgrade existing crosswalks

Air Quality Exempt Code: 3.02 - EXEMPT (40 CFR 93.126) - Bicycle and pedestrian facilities

Route: Post Mile From: Post Mile To: Toll Credits: \$42,210

All funding in thousands of dollars

| | All funding in thousand | as of dollars | | | | | | |
|---------------------------------|-------------------------|---------------|------------|------------|------------|------------|--------------|------------------|
| Phase | Fund Source | Prior Years | FY 2016/17 | FY 2017/18 | FY 2018/19 | FY 2019/20 | Future Years | Total Programmed |
| PE | OTHER LOCAL | \$ 65 | | | | | | \$ 65 |
| CON | CMAQ | | \$ 368 | | | | | \$ 368 |
| Total Programmed Funding: \$ 65 | | \$ 368 | | | | | \$ 433 | |

TIP ID: **SM-150002** County: San Mateo System: Local Road RTP ID: 230430 CTIPS ID: 20600005866

Sponsor: San Mateo (City) Implementing Agency: San Mateo (City)

Project Name: City of San Mateo SR2S Program

Description: City of San Mateo: Within a 0.1 to 0.5 mile radius around each of the 15 elementary and middle schools in the City: Develop

and Implement a Safe Routes to School Program

Air Quality Exempt Code: 3.02 - EXEMPT (40 CFR 93.126) - Bicycle and pedestrian facilities

Route: Post Mile From: Post Mile To: Toll Credits: \$197,284

All funding in thousands of dollars FY 2016/17 FY 2017/18 FY 2019/20 Phase Fund Source Prior Years FY 2018/19 Future Years Total Programmed PSE ATP-REG \$ 405 \$ 405 CON ATP-REG \$ 2,110 \$ 2.110 Total Programmed Funding: \$ 2,515 \$ 2.515

TIP ID: SM-110022 County: San Mateo System: Local Road RTP ID: 230550 CTIPS ID: 20600004986

Sponsor: San Mateo CCAG Implementing Agency: San Mateo CCAG

Project Name: San Mateo County SR2S Program

Description: San Mateo County: Countywide: Provide modularized safe routes to school programs and projects that focuses on education,

encouragement, evaluation and enforcement components to all interested schools.

Air Quality Exempt Code: 4.02 - EXEMPT (40 CFR 93.126) - Grants for training and research programs

Route: Post Mile From: Post Mile To: Toll Credits:

| | All funding in thousand | ds of dollars | | | | | | |
|----------|-----------------------------------|---------------|------------|------------|------------|------------|--------------|------------------|
| Phase | Fund Source | Prior Years | FY 2016/17 | FY 2017/18 | FY 2018/19 | FY 2019/20 | Future Years | Total Programmed |
| CON | CMAQ | \$ 3,064 | | | | | | \$ 3,064 |
| CON | OTHER LOCAL | \$ 1,306 | | | | | | \$ 1,306 |
| CON | STP | \$ 522 | | | | | | \$ 522 |
| Total Pr | Total Programmed Funding: \$4,892 | | | | | | | \$ 4,892 |



Draft 2017 TIP S4 -165 June 17,2016

San Mateo County

Bike/Pedestrian Projects

TIP ID: SM-130015 County: San Mateo System: Local Road RTP ID: 230430 CTIPS ID: 20600005699

Sponsor: San Mateo County Implementing Agency: San Mateo County

Project Name: Semicircular Rd Bicycle / Ped Access Improvements

Description: San Mateo County: On Semicircular Road between Middlefield Road and 5th Avenue; Replace existing sidewalk with ADA

compliant sidewalk and install sharrows and school crossing signs; four nearby intersections: install signal loop detectors

Air Quality Exempt Code: 3.02 - EXEMPT (40 CFR 93.126) - Bicycle and pedestrian facilities

Route: 82 Post Mile From: Post Mile To: Toll Credits:

| Phase | All funding in thousand Fund Source | s of dollars Prior Years | FY 2016/17 | FY 2017/18 | FY 2018/19 | FY 2019/20 | Future Years | Total Programmed |
|----------|--|-----------------------------|------------|------------|------------|------------|--------------|------------------|
| PE | OTHER LOCAL | \$ 42 | | | | | | \$ 42 |
| CON | CMAQ | \$ 320 | | | | | | \$ 320 |
| CON | OTHER LOCAL | \$ 41 | | | | | | \$ 41 |
| Total Pr | Total Programmed Funding: \$403 | | | | | | | \$ 403 |

TIP ID: SM-130032 County: San Mateo System: Public Lands/Trails RTP ID: 230430 CTIPS ID: 20600005838

Sponsor: San Mateo County Implementing Agency: San Mateo County

Project Name: Midcoast Multi-Modal Trail

Description: San Mateo County: On Highway 1 from Alto Avenue in Miramar to Coronado Street in El Granada: Construct 3,750 feet of

multi-use trail

Air Quality Exempt Code: 3.02 - EXEMPT (40 CFR 93.126) - Bicycle and pedestrian facilities

Route: 1 Post Mile From: Post Mile To: Toll Credits:

| B: | All funding in thousands of | | FY 2016/17 | FY 2017/18 | FY 2018/19 | FY 2019/20 | 5. V | T. 15 |
|-----------|-----------------------------|-------------|------------|------------|------------|------------|--------------|------------------|
| Phase | Fund Source | Prior Years | F1 2010/17 | F1 2017/10 | F1 2016/19 | FT 2019/20 | Future Years | Total Programmed |
| PE | OTHER LOCAL | | | | \$ 565 | | | \$ 565 |
| CON | RTP-LRP | | | | | | \$ 6,000 | \$ 6,000 |
| Total Pro | Total Programmed Funding: | | | | \$ 565 | \$ 6,000 | \$ 6,565 | |

TIP ID: SM-150013 County: San Mateo System: Local Road RTP ID: 240084 CTIPS ID: null

Sponsor: San Mateo County Implementing Agency: San Mateo County

Project Name: RWC 2020 Sustainable Transportation Encouragement

Description: San Mateo County: In and around Redwood City: Safe Routes to School walk and bike audits, encouragement and education

programs and community-wide transportation mode share change evaluation. Toll credits will be used in lieu of match

Air Quality Exempt Code: 4.02 - EXEMPT (40 CFR 93.126) - Grants for training and research programs

Route: Post Mile From: Post Mile To: Toll Credits: \$110,800

| | All funding in thousands of d | dollars | | | | | | |
|---------------------------|-------------------------------|-------------|------------|------------|------------|------------|--------------|------------------|
| Phase | Fund Source | Prior Years | FY 2016/17 | FY 2017/18 | FY 2018/19 | FY 2019/20 | Future Years | Total Programmed |
| CON | ATP-ST | | \$ 966 | | | | | \$ 966 |
| Total Programmed Funding: | | \$ 966 | | | | | \$ 966 | |

TIP ID: SM-150014 County: San Mateo System: Local Road RTP ID: 240084 CTIPS ID: null

Sponsor: San Mateo County Office of Education Implementing Agency: San Mateo County Office of Education

Project Name: Safe Routes to School for Health and Wellness

Description: San Mateo County: Countywide: Implement a non-infrastructure educational program to increase the number of children who

bike and walk to school with a focus on long term sustainability. Other State funds are Office of Traffic Safety Ped/Bike Safety

grant

Air Quality Exempt Code: 4.02 - EXEMPT (40 CFR 93.126) - Grants for training and research programs

Route: Post Mile From: Post Mile To: Toll Credits:

| Phase | All funding in thousands of dollar Fund Source | rs Prior Years | FY 2016/17 | FY 2017/18 | FY 2018/19 | FY 2019/20 | Future Years | Total Programmed |
|---------------------------|--|-------------------|------------|------------|------------|------------|--------------|------------------|
| CON | ATP-ST | | \$ 900 | | | | | \$ 900 |
| CON | OTHER LOCAL | | \$ 25 | | | | | \$ 25 |
| CON | OTHER STATE | | \$ 120 | | | | | \$ 120 |
| Total Programmed Funding: | | \$ 1,045 | | | | | \$ 1,045 | |

TIP ID: SM-130003 County: San Mateo System: Local Road RTP ID: 230430 CTIPS ID: 20600005566

Sponsor: South San Francisco Implementing Agency: South San Francisco

Project Name: SSF Citywide Sidewalk Gap Closure Project

Description: South San Francisco: Various Streets: closes gaps in the existing pedestrian infrastructure

Air Quality Exempt Code: 3.02 - EXEMPT (40 CFR 93.126) - Bicycle and pedestrian facilities

Route: 82 Post Mile From: Post Mile To: Toll Credits: \$40,948

| | All funding in thousands of dollars | | | | | | | |
|---------------------------------|-------------------------------------|-------------|------------|------------|------------|------------|--------------|------------------|
| Phase | Fund Source | Prior Years | FY 2016/17 | FY 2017/18 | FY 2018/19 | FY 2019/20 | Future Years | Total Programmed |
| PE | OTHER LOCAL | \$ 47 | | | | | | \$ 47 |
| CON | CMAQ | | \$ 357 | | | | | \$ 357 |
| Total Programmed Funding: \$ 47 | | \$ 357 | | | | | \$ 404 | |

June 17,2016



San Mateo County

Bike/Pedestrian Projects

TIP ID: SM-150015 County: San Mateo System: Local Road RTP ID: 230430 CTIPS ID: null

Sponsor: South San Francisco Implementing Agency: South San Francisco

Project Name: SSF Linden/Spruce Ave Traffic Calming Improvements

Description: In South San Francisco: On Linden Avenue from California Ave to Miller Avenue and on Spruce Ave from Maple Ave to Lux

Air Quality Exempt Code: 3.02 - EXEMPT (40 CFR 93.126) - Bicycle and pedestrian facilities

Route: Post Mile From: Post Mile To: Toll Credits:

| | All funding in thousand | ds of dollars | | | | | | |
|----------|--------------------------------|---------------|------------|------------|------------|------------|--------------|------------------|
| Phase | Fund Source | Prior Years | FY 2016/17 | FY 2017/18 | FY 2018/19 | FY 2019/20 | Future Years | Total Programmed |
| ENV | OTHER LOCAL | \$ 45 | | | | | | \$ 45 |
| PSE | ATP-ST | | \$ 155 | | | | | \$ 155 |
| PSE | OTHER LOCAL | | \$ 125 | | | | | \$ 125 |
| CON | ATP-ST | | | | \$ 713 | | | \$ 713 |
| Total Pr | Total Programmed Funding: \$45 | | \$ 280 | | \$ 713 | | | \$ 1,038 |



Draft 2017 TIP S4 -167 June 17,2016

San Mateo County

Bike/Pedestrian Projects

The page left Intentionally blank



Santa Clara County



Santa Clara County

State Highway Projects

TIP ID: SCL090030 County: Santa Clara System: State Highway RTP ID: 240439 CTIPS ID: 20600004296

Sponsor: Santa Clara Valley Transportation Authority (VTA) Implementing Agency: Santa Clara Valley Transportation

Project Name: SR 85 Express Lanes

Description: In Santa Clara County: Implement roadway pricing on SR 85 carpool lane from US 101 in San Jose to US 101 in Mountain

View.

Air Quality Exempt Code: NON-EXEMPT

Route: 85 Post Mile From: 0 Post Mile To: 24.059 Toll Credits:

| | All funding in thousand | s of dollars | | | | | | |
|----------|------------------------------------|--------------|------------|------------|------------|------------|--------------|------------------|
| Phase | Fund Source | Prior Years | FY 2016/17 | FY 2017/18 | FY 2018/19 | FY 2019/20 | Future Years | Total Programmed |
| PE | EARMARK | \$ 1,500 | | | | | | \$ 1,500 |
| PE | OTHER LOCAL | \$ 9,300 | | | \$ 15,200 | | | \$ 24,500 |
| PE | ST-STP | \$ 3,300 | | | | | | \$ 3,300 |
| ROW | RTP-LRP | | | | | | \$ 1,000 | \$ 1,000 |
| CON | RTP-LRP | | | | | | \$ 145,700 | \$ 145,700 |
| Total Pr | Total Programmed Funding: \$14,100 | | | | \$ 15,200 | | \$ 146,700 | \$ 176,000 |

TIP ID: SCL030006 County: Santa Clara System: State Highway RTP ID: 21785 CTIPS ID: 20600002351

Sponsor: San Jose Implementing Agency: San Jose

Project Name: US 101 / Blossom Hill I/C Reconst & Road Widening

Description: San Jose: US-101/Blossom Hill Rd interchange; widen Blossom Hill Road and reconstruct interchange to provide an

additional lane in each direction, including the bridge structure over US-101 plus other improvements.

Air Quality Exempt Code: NON-EXEMPT

Route: 101 Post Mile From: 28.4 Post Mile To: 29.4 Toll Credits:

| | All funding in thousands of dollars | | | | | | | |
|----------|-------------------------------------|-------------|------------|------------|------------|------------|--------------|------------------|
| Phase | Fund Source | Prior Years | FY 2016/17 | FY 2017/18 | FY 2018/19 | FY 2019/20 | Future Years | Total Programmed |
| ENV | OTHER LOCAL | \$ 250 | | | | | | \$ 250 |
| PSE | OTHER LOCAL | | \$ 1,458 | | | | | \$ 1,458 |
| ROW | OTHER LOCAL | | | \$ 125 | | | | \$ 125 |
| CON | RTP-LRP | | | | | | \$ 13,167 | \$ 13,167 |
| Total Pr | Total Programmed Funding: \$ 250 | | \$ 1,458 | \$ 125 | | | \$ 13,167 | \$ 15,000 |

TIP ID: SCL070004 County: Santa Clara System: State Highway RTP ID: 22965 CTIPS ID: 20600003871

Sponsor: San Jose Implementing Agency: San Jose

Project Name: US 101 / Mabury New Interchange

Description: In San Jose: US 101/Mabury interchange; Construct full interchange.

Air Quality Exempt Code: NON-EXEMPT

Route: 101 Post Mile From: 36.9 Post Mile To: Toll Credits:

| | All funding in thousands of dollars | | | | | | | |
|----------|-------------------------------------|-------------|------------|------------|------------|------------|--------------|------------------|
| Phase | Fund Source | Prior Years | FY 2016/17 | FY 2017/18 | FY 2018/19 | FY 2019/20 | Future Years | Total Programmed |
| PE | OTHER LOCAL | \$ 500 | | | | | | \$ 500 |
| ROW | OTHER LOCAL | \$ 1,000 | | | | | | \$ 1,000 |
| CON | RTP-LRP | | | | | | \$ 19,250 | \$ 19,250 |
| Total Pr | Total Programmed Funding: \$1,500 | | | | | | \$ 19,250 | \$ 20,750 |

TIP ID: **SCL110002** County: Santa Clara System: State Highway RTP ID: 240466 CTIPS ID: 20600004760 Sponsor: Santa Clara Valley Transportation Authority (VTA) Implementing Agency: Santa Clara Valley Transportation

Project Name: Santa Clara County - US 101 Express Lanes

Description: In Santa Clara County: From Dunne Avenue in Morgan Hill to San Mateo County line in Palo Alto: Implement roadway pricing

on US 101 carpool lane

Air Quality Exempt Code: NON-EXEMPT

Route: 101 Post Mile From: 52.550 Post Mile To: 16.006 Toll Credits:

| | All funding in thousands | s of dollars | | | | | | |
|----------|------------------------------------|--------------|------------|------------|------------|------------|--------------|------------------|
| Phase | Fund Source | Prior Years | FY 2016/17 | FY 2017/18 | FY 2018/19 | FY 2019/20 | Future Years | Total Programmed |
| ENV | OTHER LOCAL | \$ 8,500 | | | | | | \$ 8,500 |
| PSE | OTHER LOCAL | \$ 4,500 | | | \$ 2,000 | | | \$ 6,500 |
| PSE | RTP-LRP | | | | | | \$ 40,100 | \$ 40,100 |
| ROW | RTP-LRP | | | | | | \$ 6,100 | \$ 6,100 |
| CON | RTP-LRP | | | | | | \$ 369,800 | \$ 369,800 |
| Total Pr | Total Programmed Funding: \$13,000 | | | | \$ 2,000 | | \$ 416,000 | \$ 431,000 |

Santa Clara County

State Highway Projects

TIP ID: SCL090016 County: Santa Clara System: State Highway RTP ID: 230294 CTIPS ID: 20600004270

Sponsor: Santa Clara Valley Transportation Authority (VTA) Implementing Agency: Santa Clara Valley Transportation

Project Name: New SR152 Alignment Study

Description: Santa Clara/ San Benito counties: Complete PA&ED for new alignment of SR152 between US101 and SR156 in Santa Clara

and San Benito counties.

Air Quality Exempt Code: NON-EXEMPT

Route: 152 Post Mile From: Post Mile To: Toll Credits:

| | All funding in thousar | nds of dollars | | | | | | |
|------------------------------------|------------------------|----------------|------------|------------|------------|------------|--------------|------------------|
| Phase | Fund Source | Prior Years | FY 2016/17 | FY 2017/18 | FY 2018/19 | FY 2019/20 | Future Years | Total Programmed |
| ENV | IIP | \$ 5,000 | | | | | | \$ 5,000 |
| PE | OTHER LOCAL | \$ 5,000 | | | | | | \$ 5,000 |
| Total Programmed Funding: \$10,000 | | | | | | | \$ 10,000 | |

TIP ID: SCL110008 County: Santa Clara System: State Highway RTP ID: 240463 CTIPS ID: 20600004613

Sponsor: Santa Clara Valley Transportation Authority (VTA) Implementing Agency: Santa Clara Valley Transportation

Project Name: SR 237 Express Lanes: Zanker Rd to Mathilda Ave

Description: In Santa Clara County: Implement roadway pricing on SR 237 carpool lane.

Air Quality Exempt Code: NON-EXEMPT

Route: 237 Post Mile From: 2.99 Post Mile To: 8.02 Toll Credits:

| | All funding in thousands of dollars | | | | | | | |
|----------|-------------------------------------|-------------|------------|------------|------------|------------|--------------|------------------|
| Phase | Fund Source | Prior Years | FY 2016/17 | FY 2017/18 | FY 2018/19 | FY 2019/20 | Future Years | Total Programmed |
| ENV | OTHER LOCAL | \$ 2,830 | | | | | | \$ 2,830 |
| ENV | VPPP | \$ 1,600 | | | | | | \$ 1,600 |
| PSE | OTHER LOCAL | \$ 7,473 | | | | | | \$ 7,473 |
| CON | RTP-LRP | | | | | | \$ 18,097 | \$ 18,097 |
| Total Pr | Total Programmed Funding: \$11,903 | | | | | | \$ 18,097 | \$ 30,000 |

TIP ID: SCL130002 County: Santa Clara System: State Highway RTP ID: 240477 CTIPS ID: 20600005544

Sponsor: Santa Clara Valley Transportation Authority (VTA) Implementing Agency: Santa Clara Valley Transportation

Project Name: SR 237 Express Lanes : Mathilda Avenue to SR 85

Description: In Santa Clara County: Build new HOV/express lanes on SR 237 between Mathilda Avenue and SR 85.

Air Quality Exempt Code: NON-EXEMPT

Route: 237 Post Mile From: Post Mile To: Toll Credits:

| | All funding in thousands of | dollars | | | | | | |
|-----------|-----------------------------|-------------|------------|------------|------------|------------|--------------|------------------|
| Phase | Fund Source | Prior Years | FY 2016/17 | FY 2017/18 | FY 2018/19 | FY 2019/20 | Future Years | Total Programmed |
| ENV | OTHER LOCAL | | | \$ 2,000 | | | | \$ 2,000 |
| ENV | RTP-LRP | | | | | | \$ 3,200 | \$ 3,200 |
| PSE | OTHER LOCAL | | | | | \$ 2,000 | | \$ 2,000 |
| PSE | RTP-LRP | | | | | | \$ 13,300 | \$ 13,300 |
| ROW | OTHER LOCAL | | | | | \$ 1,200 | | \$ 1,200 |
| ROW | RTP-LRP | | | | | | \$ 2,300 | \$ 2,300 |
| CON | RTP-LRP | | | | | | \$ 59,790 | \$ 59,790 |
| Total Pro | ogrammed Funding: | | | \$ 2,000 | | \$ 3,200 | \$ 78,590 | \$ 83,790 |

TIP ID: SCL150014 County: Santa Clara System: State Highway RTP ID: 230419 CTIPS ID: 20600005942

Sponsor: Santa Clara Valley Transportation Authority (VTA) Implementing Agency: Santa Clara Valley Transportation

Project Name: I-280/Winchester Study

Description: In San Jose: I-280/Winchester Interchange: Conduct planning activities to identify and evaluate improvements in the vicinity of

the I-280/Winchester Boulevard interchange.

Air Quality Exempt Code: 4.01 - EXEMPT (40 CFR 93.126) - Planning and technical studies

Route: 280 Post Mile From: Post Mile To: Toll Credits:

| | All funding in thousands of dollars | | | | | | | |
|-----------------------------------|-------------------------------------|-------------|------------|------------|------------|------------|--------------|------------------|
| Phase | Fund Source | Prior Years | FY 2016/17 | FY 2017/18 | FY 2018/19 | FY 2019/20 | Future Years | Total Programmed |
| PE | OTHER LOCAL | \$ 500 | | | | | | \$ 500 |
| PE | STP | \$ 500 | | | | | | \$ 500 |
| Total Programmed Funding: \$1,000 | | | | | | | \$ 1,000 | |

June 17,2016

Santa Clara County

State Highway Projects

TIP ID: SCL150001 County: Santa Clara System: State Highway RTP ID: 21754 CTIPS ID: 20600005823

Sponsor: Santa Clara Valley Transportation Authority (VTA) Implementing Agency: Santa Clara Valley Transportation

Project Name: I-680 Soundwalls - Capitol Expwy to Mueller Ave

Description: San Jose: on I-680 corridor between Capitol Expressway and Mueller Avenue: Construct soundwalls

Air Quality Exempt Code: 4.06 - EXEMPT (40 CFR 93.126) - Noise attenuation

Route: 680 Post Mile From: Post Mile To: Toll Credits: \$511,105

| | All funding in thousar | nds of dollars | | | | | | |
|-----------|---------------------------------|----------------|------------|------------|------------|------------|--------------|------------------|
| Phase | Fund Source | Prior Years | FY 2016/17 | FY 2017/18 | FY 2018/19 | FY 2019/20 | Future Years | Total Programmed |
| ENV | RIP | \$ 95 | | | | | | \$ 95 |
| PSE | RIP | | | \$ 731 | | | | \$ 731 |
| ROW | RIP | | | | \$ 355 | | | \$ 355 |
| CON | RIP | | | | | \$ 3,275 | | \$ 3,275 |
| Total Pro | Total Programmed Funding: \$ 95 | | | \$ 731 | \$ 355 | \$ 3,275 | | \$ 4,456 |

TIP ID: SCL010019 County: Santa Clara System: State Highway RTP ID: 230201 CTIPS ID: 20600002181

Sponsor: Santa Clara Valley Transportation Authority (VTA) Implementing Agency: Santa Clara Valley Transportation

Project Name: I-880 Coleman Avenue I/C Reconfiguration

Description: In San Jose: I-880@Coleman; Reconst. Coleman Ave. bridge & realign, reconst. all ramps accessing I-880; add new direct

connector ramp to SB I-880 from Airport & Newhall plus landscaping (Garvee SCL030012).

Air Quality Exempt Code: 5.04 - EXEMPT (40 CFR 93.127) - Changes in vertical and horizontal alignment

Route: 880 Post Mile From: 2.4 Post Mile To: 3.2 Toll Credits:

| | All funding in thousands | s of dollars | | | | | | |
|----------|--------------------------|--------------|------------|------------|------------|------------|--------------|------------------|
| Phase | Fund Source | Prior Years | FY 2016/17 | FY 2017/18 | FY 2018/19 | FY 2019/20 | Future Years | Total Programmed |
| ENV | TCRP | \$ 2,000 | | | | | | \$ 2,000 |
| PSE | OTHER LOCAL | \$ 5,000 | | | | | | \$ 5,000 |
| PSE | TCRP | \$ 3,000 | | | | | | \$ 3,000 |
| ROW | NHS-GARVEE | \$ 4,400 | | | | | | \$ 4,400 |
| CON | EARMARK | \$ 1,528 | | | | | | \$ 1,528 |
| CON | NHS-GARVEE | \$ 60,941 | | | | | | \$ 60,941 |
| CON | OTHER LOCAL | \$ 1,175 | | | | | | \$ 1,175 |
| Total Pr | ogrammed Funding: | \$ 78,044 | | | | | | \$ 78,044 |

TIP ID: SCL130044 County: Santa Clara System: State Highway RTP ID: 240745 CTIPS ID: 20600005825

Sponsor: Santa Clara Valley Transportation Authority (VTA) Implementing Agency: Santa Clara Valley Transportation

Project Name: I-880 Stevens Creek Landscaping

Description: In San Jose, at the I-880/Stevens Creek interchange provide landscaping.

Air Quality Exempt Code: 4.09 - EXEMPT (40 CFR 93.126) - Plantings, landscaping, etc

Route: 880 Post Mile From: 0.0 Post Mile To: 0.1 Toll Credits:

| | All funding in thousands | of dollars | | | | | | |
|----------|--------------------------|-------------|------------|------------|------------|------------|--------------|------------------|
| Phase | Fund Source | Prior Years | FY 2016/17 | FY 2017/18 | FY 2018/19 | FY 2019/20 | Future Years | Total Programmed |
| PE | EARMARK | \$ 696 | | | | | | \$ 696 |
| PE | OTHER LOCAL | \$ 175 | | | | | | \$ 175 |
| CON | OTHER LOCAL | | \$ 3,000 | | | | | \$ 3,000 |
| Total Pr | ogrammed Funding: | \$ 871 | \$ 3,000 | | | | | \$ 3,871 |



Draft 2017 TIP S4 -171 June 17.2016

Santa Clara County

State Highway Projects

The page left Intentionally blank



Santa Clara County

Local Road Projects

TIP ID: SCL170001 County: Santa Clara System: Local Road RTP ID: 22425 CTIPS ID: null

Sponsor: Metropolitan Transportation Commission (MTC) Implementing Agency: Santa Clara Valley Transportation

Project Name: Regional Planning Activities and PPM - Santa Clara

Description: Santa Clara: Regional Planning Activities and Planning, Programming and Monitoring (PPM)

Air Quality Exempt Code: 4.03 - EXEMPT (40 CFR 93.126) - Planning activities conducted pursuant to titles 23 and 49 U.S.C

Route: Post Mile From: Post Mile To: Toll Credits:

| | All funding in thousands | of dollars | | | | | | |
|----------|---------------------------|-------------|------------|------------|------------|------------|--------------|------------------|
| Phase | Fund Source | Prior Years | FY 2016/17 | FY 2017/18 | FY 2018/19 | FY 2019/20 | Future Years | Total Programmed |
| ENV | RIP | | \$ 1,053 | \$ 784 | \$ 783 | | | \$ 2,620 |
| PE | OTHER LOCAL | | | \$ 787 | | | | \$ 787 |
| PE | STP | | | \$ 6,078 | | | | \$ 6,078 |
| Total Pr | Total Programmed Funding: | | | \$ 7,649 | \$ 783 | | | \$ 9,485 |

TIP ID: SCL130043 County: Santa Clara System: Local Road RTP ID: 240740 CTIPS ID: 20600005742

Sponsor: Morgan Hill Implementing Agency: Morgan Hill

Project Name: Monterey Road Preservation

Description: In Morgan Hill: On Monterey Road between East Dunne Avenue and East Middle Avenue; resurface roadway.

Air Quality Exempt Code: 1.10 - EXEMPT (40 CFR 93.126) - Pavement resurfacing and/or rehabilitation

Route: Post Mile From: Post Mile To: Toll Credits:

| | All funding in thousan | ids of dollars | | | | | | |
|----------|----------------------------------|----------------|------------|------------|------------|------------|--------------|------------------|
| Phase | Fund Source | Prior Years | FY 2016/17 | FY 2017/18 | FY 2018/19 | FY 2019/20 | Future Years | Total Programmed |
| PE | OTHER LOCAL | \$ 153 | | | | | | \$ 153 |
| CON | OTHER LOCAL | | \$ 179 | | | | | \$ 179 |
| CON | STP | | \$ 1,379 | | | | | \$ 1,379 |
| Total Pr | Total Programmed Funding: \$ 153 | | \$ 1,558 | | | | | \$ 1,711 |

TIP ID: SCL050091 County: Santa Clara System: Local Road RTP ID: 230385 CTIPS ID: 20600003867

Sponsor: Palo Alto Implementing Agency: Palo Alto

Project Name: Palo Alto - Citywide Traffic Signal upgrade

Description: In Palo Alto: Replace the City's existing traffic signal central system and up to 35 traffic signal field controllers with associated

communications gear.

Air Quality Exempt Code: 1.07 - EXEMPT (40 CFR 93.126) - Traffic control devices and operating assistance other than signalization

projects

Route: Post Mile From: Post Mile To: Toll Credits:

| Phase | All funding in thousands | s of dollars Prior Years | FY 2016/17 | FY 2017/18 | FY 2018/19 | FY 2019/20 | Future Years | Total Programmed |
|----------|--------------------------------|-----------------------------|------------|------------|------------|------------|--------------|------------------|
| PE | OTHER LOCAL | \$ 45 | | | | | | \$ 45 |
| CON | EARMARK | | \$ 365 | | | | | \$ 365 |
| CON | OTHER LOCAL | | \$ 93 | | | | | \$ 93 |
| Total Pr | Total Programmed Funding: \$45 | | \$ 458 | | | | | \$ 503 |

TIP ID: SCL090003 County: Santa Clara System: Local Road RTP ID: 230449 CTIPS ID: 20600004290

Sponsor: San Jose Implementing Agency: San Jose

Project Name: San Jose Charcot Avenue Extension Over I-880

\$ 2,200

Description: San Jose: Charcot Avenue Extension over I-880; Extend new 2-lane roadway with bike lanes and sidewalks providing new

multi-modal connection to the North San Jose employment center.

\$ 1,000

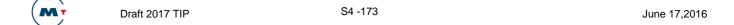
Air Quality Exempt Code: NON-EXEMPT

Total Programmed Funding:

Post Mile From: Post Mile To: Toll Credits: Route: 880 All funding in thousands of dollars FY 2016/17 FY 2017/18 FY 2018/19 FY 2019/20 Phase Fund Source Prior Years Future Years Total Programmed OTHER LOCAL \$1,000 \$1,000 ROW OTHER LOCAL \$ 1,000 \$ 1,000 ROW PRIVATE \$ 200 \$ 200 CON PRIVATE \$ 1,000 \$ 1,000 \$ 27,000 RTP-LRP CON \$ 27,000

\$ 27,000

\$ 30,200



Santa Clara County

Local Road Projects

TIP ID: SCL090004 County: Santa Clara System: Local Road RTP ID: 230452 CTIPS ID: 20600004293

Sponsor: San Jose Implementing Agency: San Jose

Project Name: Downtown San Jose Bike Lanes and De-couplet

Description: In San Jose: Convert one-way couplets to two-way streets; reduce lanes; add bike lanes along each segment: 1) 10th/11th

Streets, 2) Almaden/Vine, and 3) 2nd/3rd Streets. Project is phased.

Air Quality Exempt Code: NON-EXEMPT

Route: Post Mile From: Post Mile To: Toll Credits:

| | All funding in thousands | s of dollars | | | | | | |
|----------|--------------------------|--------------|------------|------------|------------|------------|--------------|------------------|
| Phase | Fund Source | Prior Years | FY 2016/17 | FY 2017/18 | FY 2018/19 | FY 2019/20 | Future Years | Total Programmed |
| PE | CMAQ | \$ 1,500 | | | | | | \$ 1,500 |
| PE | OTHER LOCAL | \$ 315 | | | | | | \$ 315 |
| PE | RTP-LRP | | | | | | \$ 3,000 | \$ 3,000 |
| ROW | PRIVATE | | | \$ 1,000 | | | | \$ 1,000 |
| ROW | RTP-LRP | | | | | | \$ 4,000 | \$ 4,000 |
| CON | RTP-LRP | | | | | | \$ 13,000 | \$ 13,000 |
| Total Pr | ogrammed Funding: | \$ 1,815 | | \$ 1,000 | | | \$ 20,000 | \$ 22,815 |

TIP ID: SCL090005 County: Santa Clara System: Local Road RTP ID: 230201 CTIPS ID: 20600004297

Sponsor: San Jose Implementing Agency: San Jose

Project Name: Coleman Avenue Widening from I-880 to Taylor St.

Description: In San Jose: Coleman Ave from I880 to Taylor St: Widen from 4 to 6 lanes.

Air Quality Exempt Code: NON-EXEMPT

Route: Post Mile From: Post Mile To: Toll Credits:

| | All funding in thousands | of dollars | | | | | | |
|-----------|---------------------------|-------------|------------|------------|------------|------------|--------------|------------------|
| Phase | Fund Source | Prior Years | FY 2016/17 | FY 2017/18 | FY 2018/19 | FY 2019/20 | Future Years | Total Programmed |
| PE | PRIVATE | | \$ 1,000 | | | | | \$ 1,000 |
| ROW | OTHER LOCAL | | | \$ 2,000 | | | | \$ 2,000 |
| CON | RTP-LRP | | | | | | \$ 10,000 | \$ 10,000 |
| Total Pro | Total Programmed Funding: | | \$ 1,000 | \$ 2,000 | | | \$ 10,000 | \$ 13,000 |

TIP ID: **SCL110006** County: Santa Clara System: Local Road RTP ID: 230200 CTIPS ID: 20600004607

Sponsor: San Jose Implementing Agency: San Jose

Project Name: San Jose - Autumn Street Extension

Description: In San Jose: Autumn St between Julian Street and San Carlos Street: Widen, partially realign, and extend Autumn Street to

adequately accommodate projected traffic demand.

Air Quality Exempt Code: NON-EXEMPT

Route: Post Mile From: Post Mile To: Toll Credits:

| | All funding in thousands of dollars | | | | | | | |
|----------|-------------------------------------|-------------|------------|------------|------------|------------|--------------|------------------|
| Phase | Fund Source | Prior Years | FY 2016/17 | FY 2017/18 | FY 2018/19 | FY 2019/20 | Future Years | Total Programmed |
| PE | EARMARK | \$ 974 | | | | | | \$ 974 |
| PE | PRIVATE | \$ 326 | | | | | | \$ 326 |
| PE | RTP-LRP | | | | | | \$ 4,000 | \$ 4,000 |
| CON | PRIVATE | \$ 7,000 | | | | | | \$ 7,000 |
| CON | RTP-LRP | | | | | | \$ 5,000 | \$ 5,000 |
| Total Pr | Total Programmed Funding: \$8,300 | | | | | | \$ 9,000 | \$ 17,300 |

TIP ID: **SCL130004** County: Santa Clara System: Local Road RTP ID: 240509 CTIPS ID: 20600005656

Sponsor: San Jose Implementing Agency: San Jose

Project Name: San Jose - Meridian Bike/Ped Improvements

Description: San Jose: Meridian between Auzerais and Douglas: Install new bicycle lanes and sidewalks; Meridian and Auzerais: Modify

signal; Douglas and Meridian: Install new traffic signal; Both intersections: Install dedicated left turn signal movements for

bicycles

Air Quality Exempt Code: 3.02 - EXEMPT (40 CFR 93.126) - Bicycle and pedestrian facilities

Route: Post Mile From: Post Mile To: Toll Credits:

| | All funding in thousands of dollars | | | | | | | |
|----------------------------------|-------------------------------------|-------------|------------|------------|------------|------------|--------------|------------------|
| Phase | Fund Source | Prior Years | FY 2016/17 | FY 2017/18 | FY 2018/19 | FY 2019/20 | Future Years | Total Programmed |
| PE | OTHER LOCAL | \$ 375 | | | | | | \$ 375 |
| CON | CMAQ | | \$ 1,150 | | | | | \$ 1,150 |
| CON | OTHER LOCAL | | \$ 149 | | | | | \$ 149 |
| Total Programmed Funding: \$ 375 | | \$ 1,299 | | | | | \$ 1,674 | |

Santa Clara County

Local Road Projects

TIP ID: SCL130006 County: Santa Clara System: Local Road RTP ID: 240747 CTIPS ID: 20600005624

Sponsor: San Jose Implementing Agency: San Jose

Project Name: San Jose Citywide SRTS Program

Description: San Jose: Near various schools: Implement bike/ped improvements such as traffic control and guide signs, enhanced

crosswalks and other improvements that encourage bicycling and walking to school. Project is phased

Air Quality Exempt Code: 5.02 - EXEMPT (40 CFR 93.127) - Intersection signalization projects at individual intersections

Route: Post Mile From: Post Mile To: Toll Credits:

| | All funding in thousa | nds of dollars | | | | | | |
|----------|----------------------------------|----------------|------------|------------|------------|------------|--------------|------------------|
| Phase | Fund Source | Prior Years | FY 2016/17 | FY 2017/18 | FY 2018/19 | FY 2019/20 | Future Years | Total Programmed |
| PE | CMAQ | \$ 150 | | | | | | \$ 150 |
| PE | OTHER LOCAL | \$ 24 | | | | | | \$ 24 |
| CON | CMAQ | | \$ 1,000 | | | | | \$ 1,000 |
| CON | OTHER LOCAL | | \$ 133 | | | | | \$ 133 |
| Total Pr | Total Programmed Funding: \$ 174 | | \$ 1,133 | | | | | \$ 1,307 |

TIP ID: SCL150020 County: Santa Clara System: Local Road RTP ID: 240744 CTIPS ID: null

Sponsor: San Jose Implementing Agency: San Jose

Project Name: North 1st Street Urban Village Plan

Description: In the City of San Jose: North 1st Street Urban Village area: Create a land use plan, Implementation guidelines and policies.

Air Quality Exempt Code: 4.01 - EXEMPT (40 CFR 93.126) - Planning and technical studies

Route: Post Mile From: Post Mile To: Toll Credits:

| | All funding in thousands of d | ollars | | | | | | |
|---------------------------|-------------------------------|-------------|------------|------------|------------|------------|--------------|------------------|
| Phase | Fund Source | Prior Years | FY 2016/17 | FY 2017/18 | FY 2018/19 | FY 2019/20 | Future Years | Total Programmed |
| PE | OTHER LOCAL | | \$ 87 | | | | | \$ 87 |
| PE | STP | | \$ 370 | | | | | \$ 370 |
| Total Programmed Funding: | | \$ 457 | | | | | \$ 457 | |

TIP ID: SCL150021 County: Santa Clara System: Local Road RTP ID: 240744 CTIPS ID: null

Sponsor: San Jose Implementing Agency: San Jose

Project Name: Berryessa BART Urban Village Plan

Description: In San Jose: Around the Berryessa BART Station: Create new plans that will facilitate higher density uses and incentivize a

mix of uses around the BART Station currently under construction.

Air Quality Exempt Code: 4.01 - EXEMPT (40 CFR 93.126) - Planning and technical studies

Route: Post Mile From: Post Mile To: Toll Credits:

| | All funding in thousands of dollars | | | | | | | |
|---------------------------|-------------------------------------|-------------|------------|------------|------------|------------|--------------|------------------|
| Phase | Fund Source | Prior Years | FY 2016/17 | FY 2017/18 | FY 2018/19 | FY 2019/20 | Future Years | Total Programmed |
| PE | OTHER LOCAL | | \$ 78 | | | | | \$ 78 |
| PE | STP | | \$ 332 | | | | | \$ 332 |
| Total Programmed Funding: | | \$ 409 | | | | | \$ 409 | |

TIP ID: SCL090002 County: Santa Clara System: Local Road RTP ID: 230210 CTIPS ID: 20600004287

Sponsor: Santa Clara County Implementing Agency: Santa Clara County

Project Name: San Tomas Expressway Box Culvert Rehabilitation

Description: In Santa Clara: Design, environmental clearance, and construction for rehabilitating the box culvert under San Tomas

Expressway.

Air Quality Exempt Code: 1.19 - EXEMPT (40 CFR 93.126) - Widening narrow pavements or reconstructing bridges (no additional travel

lanes)

Post Mile To: Toll Credits: Route: Post Mile From: All funding in thousands of dollars FY 2017/18 FY 2018/19 FY 2019/20 Total Programmed Future Years Phase Fund Source Prior Years EARMARK ENV \$ 20 \$ 20 OTHER LOCAL ENV \$5 \$5 EARMARK PE \$ 470 \$ 470 PF OTHER LOCAL \$ 255 \$ 255 CON OTHER LOCAL \$ 1,109 \$1,109 CON STP \$ 8,557 \$ 8.557 \$ 10,416 Total Programmed Funding: \$ 10,416



Santa Clara County

Local Road Projects

TIP ID: SCL090017 County: Santa Clara System: Local Road RTP ID: 230273 CTIPS ID: 20600004292

Sponsor: Santa Clara County Implementing Agency: Santa Clara County

Project Name: Montague Expwy Widening - Trade Zone-I-680

Description: In Santa Clara County: Widen Montague Expressway between Trade Zone and I-680.

Air Quality Exempt Code: NON-EXEMPT

Route: 680 Post Mile From: Post Mile To: Toll Credits:

| | All funding in thousar | nds of dollars | | | | | | |
|----------|------------------------------------|----------------|------------|------------|------------|------------|--------------|------------------|
| Phase | Fund Source | Prior Years | FY 2016/17 | FY 2017/18 | FY 2018/19 | FY 2019/20 | Future Years | Total Programmed |
| PE | PRIVATE | \$ 1,000 | | | | | | \$ 1,000 |
| ROW | PRIVATE | | \$ 1,000 | | | | | \$ 1,000 |
| CON | PRIVATE | | | | | \$ 2,000 | \$ 7,000 | \$ 9,000 |
| CON | RTP-LRP | | | | | | \$ 4,540 | \$ 4,540 |
| Total Pr | Total Programmed Funding: \$ 1,000 | | \$ 1,000 | | | \$ 2,000 | \$ 11,540 | \$ 15,540 |

TIP ID: **SCL110007** County: Santa Clara System: Local Road RTP ID: 22186 CTIPS ID: 20600004609

Sponsor: Santa Clara County Implementing Agency: Santa Clara County

Project Name: San Tomas Expressway Widening

Description: In Santa Clara County: Widen San Tomas Expressway between El Camino Real and Williams Road including adding

sidewalks. Project is phased.
Air Quality Exempt Code: NON-EXEMPT

Route: Post Mile From: Post Mile To: Toll Credits:

| | All funding in thousands | s of dollars | | | | | | |
|-----------|------------------------------------|--------------|------------|------------|------------|------------|--------------|------------------|
| Phase | Fund Source | Prior Years | FY 2016/17 | FY 2017/18 | FY 2018/19 | FY 2019/20 | Future Years | Total Programmed |
| PE | PRIVATE | \$ 1,100 | | | | | | \$ 1,100 |
| PE | RTP-LRP | | | | | | \$ 7,640 | \$ 7,640 |
| ROW | PRIVATE | \$ 1,700 | | | | | | \$ 1,700 |
| CON | OTHER LOCAL | | | | | \$ 2,000 | | \$ 2,000 |
| CON | RTP-LRP | | | | | | \$ 43,660 | \$ 43,660 |
| Total Pro | Total Programmed Funding: \$ 2,800 | | | | | \$ 2,000 | \$ 51,300 | \$ 56,100 |

TIP ID: SCL110108 County: Santa Clara System: Local Road RTP ID: 240748 CTIPS ID: 20600005239

Sponsor: Santa Clara County Implementing Agency: Santa Clara County

Project Name: Isabel Bridge Replacement (37C0089)

Description: In Santa Clara County: Isabel Bridge (Bridge No. 37C0089) on San Antonio Valley Road, 8.3 miles east of Kincaid Rd:

Replace existing one lane bridge with a two-lane bridge

Air Quality Exempt Code: 1.02 - EXEMPT (40 CFR 93.126) - Projects that correct, improve, or eliminate a hazardous location or feature Route: Post Mile From: Post Mile To: 5680,171

| | All funding in thousan | ds of dollars | | | | | | |
|----------|-----------------------------------|---------------|------------|------------|------------|------------|--------------|------------------|
| Phase | Fund Source | Prior Years | FY 2016/17 | FY 2017/18 | FY 2018/19 | FY 2019/20 | Future Years | Total Programmed |
| PE | HBP | \$ 1,100 | | | | | | \$ 1,100 |
| ROW | HBP | \$ 30 | | | | | | \$ 30 |
| CON | HBP | | \$ 4,800 | | | | | \$ 4,800 |
| Total Pr | Total Programmed Funding: \$1,130 | | \$ 4,800 | | | | | \$ 5,930 |

TIP ID: SCL110125 County: Santa Clara System: Local Road RTP ID: 240744 CTIPS ID: 20600005514

Sponsor: Santa Clara Valley Transportation Authority (VTA) Implementing Agency: Metropolitan Transportation

Project Name: Local PDA Planning - Santa Clara

Description: Santa Clara County Various Agencies: Planning assistance pass through to local jurisdictions to support

transportationinvestments and improve their performance in Priority Development Areas (PDAs).

Air Quality Exempt Code: 4.03 - EXEMPT (40 CFR 93.126) - Planning activities conducted pursuant to titles 23 and 49 U.S.C

Route: Post Mile From: Post Mile To: Toll Credits:

| | All funding in thousar | nds of dollars | | | | | | |
|----------|------------------------------------|----------------|------------|------------|------------|------------|--------------|------------------|
| Phase | Fund Source | Prior Years | FY 2016/17 | FY 2017/18 | FY 2018/19 | FY 2019/20 | Future Years | Total Programmed |
| PE | OTHER LOCAL | \$ 212 | \$ 322 | | | | | \$ 534 |
| PE | STP | \$ 1,639 | \$ 2,483 | | | | | \$ 4,122 |
| Total Pr | Total Programmed Funding: \$ 1,852 | | \$ 2,805 | | | | | \$ 4,657 |

Santa Clara County

Local Road Projects

TIP ID: **SCL130001** County: Santa Clara System: Local Road RTP ID: 240443 CTIPS ID: 20600005524

Sponsor: Santa Clara Valley Transportation Authority (VTA) Implementing Agency: Santa Clara Valley Transportation

Project Name: SR 237/US 101/Mathilda Interchange Modifications

Description: In Sunnyvale: Modify US 101/Mathilda and SR 237/Mathilda interchanges to relieve congestion and improve local circulation.

Air Quality Exempt Code: NON-EXEMPT

Route: Post Mile From: Post Mile To: Toll Credits:

| | All funding in thousands of | dollars | | | | | | |
|-----------|-----------------------------|-------------|------------|------------|------------|------------|--------------|------------------|
| Phase | Fund Source | Prior Years | FY 2016/17 | FY 2017/18 | FY 2018/19 | FY 2019/20 | Future Years | Total Programmed |
| PE | OTHER LOCAL | | \$ 2,000 | | | | | \$ 2,000 |
| PE | RTP-LRP | | | | | | \$ 7,000 | \$ 7,000 |
| ROW | SALESTAX-MEASURE | | \$ 2,000 | | | | | \$ 2,000 |
| CON | RTP-LRP | | | | | | \$ 29,000 | \$ 29,000 |
| Total Pro | Total Programmed Funding: | | \$ 4,000 | | | | \$ 36,000 | \$ 40,000 |

TIP ID: SCL130029 County: Santa Clara System: Local Road RTP ID: 240744 CTIPS ID: 20600005577

Sponsor: Sunnyvale Implementing Agency: Sunnyvale

Project Name: Fair Oaks Avenue Bikeway and Street Enhancements

Description: In Sunnyvale: Various Locations on Fair Oaks Avenue: Construct bike lanes and complete sidewalk enhancements and

rehabilitation to improve pedestrian safety.

Air Quality Exempt Code: 3.02 - EXEMPT (40 CFR 93.126) - Bicycle and pedestrian facilities

Route: Post Mile From: Post Mile To: Toll Credits:

| | All funding in thousands of dollars | | | | | | | |
|----------|-------------------------------------|-------------|------------|------------|------------|------------|--------------|------------------|
| Phase | Fund Source | Prior Years | FY 2016/17 | FY 2017/18 | FY 2018/19 | FY 2019/20 | Future Years | Total Programmed |
| PE | CMAQ | \$ 144 | | | | | | \$ 144 |
| PE | OTHER LOCAL | \$ 30 | | | | | | \$ 30 |
| CON | CMAQ | | | \$ 571 | | | | \$ 571 |
| CON | OTHER LOCAL | | | \$ 224 | | | | \$ 224 |
| CON | STP | | | \$ 241 | | | | \$ 241 |
| Total Pr | Total Programmed Funding: \$ 174 | | | \$ 1,036 | | | | \$ 1,210 |

TIP ID: **SCL130030** County: Santa Clara System: Local Road RTP ID: 240744 CTIPS ID: 20600005697

Sponsor: Sunnyvale Implementing Agency: Sunnyvale

Project Name: Maude Avenue Bikeway and Streetscape

Description: Sunnyvale: On Maude Avenue between Mathilda Avenue and Fair Oaks Avenue: Install medians, modify roadway geometry

and stripe bike lanes.

Air Quality Exempt Code: 5.01 - EXEMPT (40 CFR 93.127) - Intersection channelization projects

Route: Post Mile From: Post Mile To: Toll Credits: \$79,717

| | All funding in thousan | ds of dollars | | | | | | |
|----------|----------------------------------|---------------|------------|------------|------------|------------|--------------|------------------|
| Phase | Fund Source | Prior Years | FY 2016/17 | FY 2017/18 | FY 2018/19 | FY 2019/20 | Future Years | Total Programmed |
| PE | OTHER LOCAL | \$ 135 | | | | | | \$ 135 |
| CON | CMAQ | | | \$ 695 | | | | \$ 695 |
| Total Pr | Total Programmed Funding: \$ 135 | | | \$ 695 | | | | \$ 830 |



Draft 2017 TIP S4 -177 June 17,2016

Santa Clara County

Local Road Projects

The page left Intentionally blank



Santa Clara County

Bike/Pedestrian Projects

TIP ID: SCL130027 County: Santa Clara System: State Highway RTP ID: 240740 CTIPS ID: 20600005574

Sponsor: Saratoga Implementing Agency: Saratoga

Project Name: Saratoga Village Sidewalk Rehabilitation

Description: In Saratoga: Along Big Basin Way between 6th street and Hwy 9: Rehabilitate sidewalk.

Air Quality Exempt Code: 3.02 - EXEMPT (40 CFR 93.126) - Bicycle and pedestrian facilities

Route: 9 Post Mile From: 7.1 Post Mile To: 7.4 Toll Credits:

| | All funding in thousand | | | | | | | |
|----------|--------------------------------|-------------|------------|------------|------------|------------|--------------|------------------|
| Phase | Fund Source | Prior Years | FY 2016/17 | FY 2017/18 | FY 2018/19 | FY 2019/20 | Future Years | Total Programmed |
| PE | OTHER LOCAL | \$ 19 | | | | | | \$ 19 |
| CON | OTHER LOCAL | | \$ 21 | | | | | \$ 21 |
| CON | STP | | \$ 162 | | | | | \$ 162 |
| Total Pr | Total Programmed Funding: \$19 | | \$ 183 | | | | | \$ 202 |

TIP ID: SCL150017 County: Santa Clara System: State Highway RTP ID: 21011 CTIPS ID: 20600006030

Sponsor: Mountain View Implementing Agency: Mountain View

Project Name: Mountain View El Camino Real Streetscape Study

Description: In Mountain View: On El Camino Real within the City Limits; Develop detailed designs for sidewalks, crosswalks, lighting,

landscaping, bicycle facilities and bus stops. Project will not lead directly to construction.

Air Quality Exempt Code: 4.01 - EXEMPT (40 CFR 93.126) - Planning and technical studies

Route: 82 Post Mile From: Post Mile To: Toll Credits:

| | All funding in thousands of do | llars | | | | | | |
|----------|--------------------------------|-------------|------------|------------|------------|------------|--------------|------------------|
| Phase | Fund Source | Prior Years | FY 2016/17 | FY 2017/18 | FY 2018/19 | FY 2019/20 | Future Years | Total Programmed |
| PE | OTHER LOCAL | | \$ 40 | | | | | \$ 40 |
| PE | STP | | \$ 260 | | | | | \$ 260 |
| Total Pr | Total Programmed Funding: | | \$ 300 | | | | | \$ 300 |

TIP ID: SCL130041 County: Santa Clara System: State Highway RTP ID: 240509 CTIPS ID: 20600005717

Sponsor: Palo Alto Implementing Agency: Palo Alto

Project Name: Adobe Creek/ Highway 101 Bicycle Pedestrian Bridge

Description: Palo Alto: Where US 101 crosses Adobe Creek: Construct Bike/Ped Bridge. Project is phased

Air Quality Exempt Code: 3.02 - EXEMPT (40 CFR 93.126) - Bicycle and pedestrian facilities

Route: 101 Post Mile From: Post Mile To: Toll Credits: \$498,945

| | All funding in thousand | ds of dollars | | | | | | |
|----------|-----------------------------------|---------------|------------|------------|------------|------------|--------------|------------------|
| Phase | Fund Source | Prior Years | FY 2016/17 | FY 2017/18 | FY 2018/19 | FY 2019/20 | Future Years | Total Programmed |
| PE | OTHER LOCAL | \$ 1,500 | | | | | | \$ 1,500 |
| CON | OTHER LOCAL | | \$ 4,000 | | | | | \$ 4,000 |
| CON | RIP | | | | | | \$ 4,350 | \$ 4,350 |
| CON | RTP-LRP | | | | | | \$ 3,150 | \$ 3,150 |
| Total Pr | Total Programmed Funding: \$1,500 | | \$ 4,000 | | | | \$ 7,500 | \$ 13,000 |

TIP ID: **SCL110032** County: Santa Clara System: Local Road RTP ID: 240508 CTIPS ID: 20600004942

Sponsor: Gilroy Implementing Agency: Gilroy

Project Name: Gilroy New Ronan Channel and Lions Creek Trails

Description: In City of Gilroy: On Ronan channel levee from Sixth St to Leavesley Rd and Lions Creek levee from Kern to Tapestry Dr.

build bicycle pedestrian trails.

Air Quality Exempt Code: 3.02 - EXEMPT (40 CFR 93.126) - Bicycle and pedestrian facilities

Route: Post Mile From: Post Mile To: Toll Credits:

| | All funding in thousan | ids of dollars | | | | | | |
|----------|---------------------------------|----------------|------------|------------|------------|------------|-----------------|-----------------|
| Phase | Fund Source | Prior Years | FY 2016/17 | FY 2017/18 | FY 2018/19 | FY 2019/20 | Future Years To | otal Programmed |
| PE | CMAQ | \$ 672 | | | | | | \$ 672 |
| PE | OTHER LOCAL | \$ 88 | | | | | | \$ 88 |
| CON | CMAQ | | \$ 1,034 | | | | | \$ 1,034 |
| CON | OTHER LOCAL | | \$ 135 | | | | | \$ 135 |
| Total Pr | otal Programmed Funding: \$ 760 | | \$ 1,169 | | | | | \$ 1,929 |

Santa Clara County

Bike/Pedestrian Projects

TIP ID: SCL130034 County: Santa Clara System: Local Road RTP ID: 240747 CTIPS ID: 20600005693

Sponsor: Palo Alto Implementing Agency: Palo Alto

Project Name: Arastradero Road Schoolscape/Multiuse Trail

Description: In Palo Alto: Along the south side of Arastradero Road between the Hetch Hetchy Los Altos Pathway and Miranda Avenue:

Reconstruct the sidewalk to a multi-use trail to support Safe Routes to School activities.

Air Quality Exempt Code: 3.02 - EXEMPT (40 CFR 93.126) - Bicycle and pedestrian facilities

Route: Post Mile From: Post Mile To: Toll Credits:

| | All funding in thousands of dollars | | | | | | | |
|----------|-------------------------------------|-------------|------------|------------|------------|------------|--------------|------------------|
| Phase | Fund Source | Prior Years | FY 2016/17 | FY 2017/18 | FY 2018/19 | FY 2019/20 | Future Years | Total Programmed |
| PE | OTHER LOCAL | \$ 196 | | | | | | \$ 196 |
| CON | CMAQ | | | \$ 1,000 | | | | \$ 1,000 |
| CON | OTHER LOCAL | | | \$ 306 | | | | \$ 306 |
| Total Pr | Total Programmed Funding: \$ 196 | | | \$ 1,306 | | | | \$ 1,502 |

TIP ID: SCL050082 County: Santa Clara System: Local Road RTP ID: 240508 CTIPS ID: 20600003861

Sponsor: San Jose Implementing Agency: San Jose

Project Name: Bay Trail Reach 9 & 9B

Description: In San Jose: Near Gold Street to the existing San Tomas Aquino Creek Trail; Design and construct 1.2 miles of

commuter/transportation trail, pedestrian bridge, and underpasses with safety and enhancement improvements. HPP # 2084

Air Quality Exempt Code: 3.02 - EXEMPT (40 CFR 93.126) - Bicycle and pedestrian facilities

Route: Post Mile From: Post Mile To: Toll Credits:

| | All funding in thousand | | E)/ 0040/47 | E)/ 0047/40 | E)/ 00/0//0 | F)/ 00/0/00 | | |
|----------|---------------------------------|-------------|-------------|-------------|-------------|-------------|--------------|------------------|
| Phase | Fund Source | Prior Years | FY 2016/17 | FY 2017/18 | FY 2018/19 | FY 2019/20 | Future Years | Total Programmed |
| PE | EARMARK | \$ 545 | | | | | | \$ 545 |
| PE | OTHER LOCAL | \$ 270 | | | | | | \$ 270 |
| ROW | EARMARK | | | | \$ 50 | | | \$ 50 |
| ROW | OTHER LOCAL | | | | \$ 13 | | | \$ 13 |
| CON | EARMARK | | | | | \$ 80 | | \$ 80 |
| CON | OTHER LOCAL | | | | | \$ 20 | | \$ 20 |
| CON | RTP-LRP | | | | | | \$ 7,560 | \$ 7,560 |
| Total Pr | Total Programmed Funding: \$815 | | | | \$ 63 | \$ 100 | \$ 7,560 | \$ 8,538 |

TIP ID: SCL050083 County: Santa Clara System: Public Lands/Trails RTP ID: 240508 CTIPS ID: 20600003862

Sponsor: San Jose Implementing Agency: San Jose

Project Name: Coyote Creek Trail (Hwy 237-Story Rd)

Description: In San Jose: from Highway 237 to Story Road; Master plan entire system, design and construction of the trail.

Air Quality Exempt Code: 3.02 - EXEMPT (40 CFR 93.126) - Bicycle and pedestrian facilities

Route: Post Mile From: Post Mile To: Toll Credits:

| | All funding in thousands | of dollars | | | | | | |
|-----------|--------------------------|-------------|------------|------------|------------|------------|--------------|------------------|
| Phase | Fund Source | Prior Years | FY 2016/17 | FY 2017/18 | FY 2018/19 | FY 2019/20 | Future Years | Total Programmed |
| ENV | EARMARK | \$ 457 | | | | | | \$ 457 |
| ENV | OTHER LOCAL | \$ 115 | | | | | | \$ 115 |
| PE | OTHER LOCAL | \$ 92 | | | | | | \$ 92 |
| PE | STP | \$ 713 | | | | | | \$ 713 |
| PSE | ATP-REG | | \$ 1,210 | | | | | \$ 1,210 |
| PSE | EARMARK | \$ 861 | | | | | | \$ 861 |
| PSE | OTHER LOCAL | \$ 216 | \$ 214 | | | | | \$ 430 |
| CON | ATP-REG | | | | \$ 4,046 | | | \$ 4,046 |
| CON | EARMARK | \$ 2,356 | | | | | | \$ 2,356 |
| CON | OTHER LOCAL | \$ 475 | | | \$ 714 | | | \$ 1,189 |
| CON | RTP-LRP | | | | | | \$ 30,000 | \$ 30,000 |
| Total Pro | ogrammed Funding: | \$ 5,285 | \$ 1,424 | | \$ 4,760 | | \$ 30,000 | \$ 41,469 |

TIP ID: SCL110029 County: Santa Clara System: Local Road RTP ID: 240508 CTIPS ID: 20600004956

Sponsor: San Jose Implementing Agency: San Jose

Description: In San Jose: Los Gatos Creek Trail between Auzerais Ave and Montgomery/Bird Ave. Construct Los Gatos Creek Trail

(Reach 5b/c).

Air Quality Exempt Code: 3.02 - EXEMPT (40 CFR 93.126) - Bicycle and pedestrian facilities

San Jose: Los Gatos Creek Reach 5 Underpass

Route: Post Mile From: Post Mile To: Toll Credits:

| | All funding in thousands | s of dollars | | | | | | |
|----------|--------------------------|--------------|------------|------------|------------|------------|--------------|------------------|
| Phase | Fund Source | Prior Years | FY 2016/17 | FY 2017/18 | FY 2018/19 | FY 2019/20 | Future Years | Total Programmed |
| PE | CMAQ | \$ 1,200 | | | | | | \$ 1,200 |
| PE | OTHER LOCAL | \$ 250 | | | | | | \$ 250 |
| ROW | OTHER LOCAL | \$ 100 | | | | | | \$ 100 |
| CON | OTHER LOCAL | | \$ 1,000 | | | | | \$ 1,000 |
| CON | RTP-LRP | | | | | | \$ 2,500 | \$ 2,500 |
| Total Pr | ogrammed Funding: | \$ 1,550 | \$ 1,000 | | | | \$ 2,500 | \$ 5,050 |



Project Name:

Draft 2017 TIP S4 -180 June 17,2016

Santa Clara County

Bike/Pedestrian Projects

TIP ID: SCL130007 County: Santa Clara System: Local Road RTP ID: 21011 CTIPS ID: 20600005627

Sponsor: San Jose Implementing Agency: San Jose

Project Name: Jackson Ave Bicycle and Pedestrian Improvements

Description: In San Jose: Jackson Ave between McKee Rd and Alum Rock Ave: Construct pedestrian safety and transit access

enhancements including two new traffic signals and the modification of one existing signal.

Air Quality Exempt Code: 5.02 - EXEMPT (40 CFR 93.127) - Intersection signalization projects at individual intersections Route: Post Mile From: Post Mile To: Toll Credits:

| | All funding in thousa | nds of dollars | | | | | | |
|----------|-----------------------|----------------|------------|------------|------------|------------|--------------|------------------|
| Phase | Fund Source | Prior Years | FY 2016/17 | FY 2017/18 | FY 2018/19 | FY 2019/20 | Future Years | Total Programmed |
| PE | CMAQ | \$ 525 | | | | | | \$ 525 |
| PE | OTHER LOCAL | \$ 140 | | | | | | \$ 140 |
| CON | CMAQ | \$ 975 | | | | | | \$ 975 |
| CON | OTHER LOCAL | \$ 259 | | | | | | \$ 259 |
| Total Pr | ogrammed Funding: | \$ 1,899 | | | | | | \$ 1,899 |

TIP ID: SCL130010 County: Santa Clara System: Local Road RTP ID: 21011 CTIPS ID: 20600005594

Sponsor: San Jose Implementing Agency: San Jose

Project Name: San Jose Pedestrian Oriented Traffic Signals

Description: In San Jose: At various key intersections: implement traffic signal controlled crossings. This project is phased.

Air Quality Exempt Code: 5.02 - EXEMPT (40 CFR 93.127) - Intersection signalization projects at individual intersections

Route: Post Mile From: Post Mile To: Toll Credits:

| | All funding in thousan | ds of dollars | | | | | | |
|----------|------------------------|---------------|------------|------------|------------|------------|--------------|------------------|
| Phase | Fund Source | Prior Years | FY 2016/17 | FY 2017/18 | FY 2018/19 | FY 2019/20 | Future Years | Total Programmed |
| PE | CMAQ | \$ 500 | | | | | | \$ 500 |
| PE | OTHER LOCAL | \$ 133 | | | | | | \$ 133 |
| CON | CMAQ | \$ 1,700 | \$ 800 | | | | | \$ 2,500 |
| CON | OTHER LOCAL | \$ 452 | \$ 213 | | | | | \$ 665 |
| Total Pr | ogrammed Funding: | \$ 2,785 | \$ 1,013 | | | | | \$ 3,798 |

TIP ID: **SCL130011** County: Santa Clara System: Local Road RTP ID: 21011 CTIPS ID: 20600005637

Sponsor: San Jose Implementing Agency: San Jose

Project Name: St. Johns Bikeway and Pedestrian Improvements

Description: In San Jose: On St. John St from N. Montgomery St to N. First St and along N. Almaden Blvd between W. Julian St and

Carlysle St: Improve bicycle and pedestrian facilities including gap filling and signal modification

Air Quality Exempt Code: 3.02 - EXEMPT (40 CFR 93.126) - Bicycle and pedestrian facilities

Route: Post Mile From: Post Mile To: Toll Credits: \$307,970

| Phase | All funding in thousand Fund Source | ds of dollars Prior Years | FY 2016/17 | FY 2017/18 | FY 2018/19 | FY 2019/20 | Future Years | Total Programmed |
|----------|--|---------------------------|------------|------------|------------|------------|--------------|------------------|
| | | | = | | | | Tuture rears | |
| PE | OTHER LOCAL | \$ 478 | | | | | | \$ 478 |
| CON | CMAQ | \$ 1,185 | | | | | | \$ 1,185 |
| CON | OTHER LOCAL | \$ 213 | | | | | | \$ 213 |
| CON | RIP | \$ 1,500 | | | | | | \$ 1,500 |
| Total Pr | ogrammed Funding: | \$ 3,376 | | | | | | \$ 3,376 |

TIP ID: SCL130016 County: Santa Clara System: Local Road RTP ID: 240509 CTIPS ID: 20600005583

Sponsor: San Jose Implementing Agency: San Jose

Project Name: East San Jose Bikeways

Description: East San Jose: Various locations: make improvements to the bikeway network including the installation of new bikeways,

traffic calming features, public bike racks, bike-friendly signal detection and pavement markings.

Air Quality Exempt Code: 3.02 - EXEMPT (40 CFR 93.126) - Bicycle and pedestrian facilities

Route: Post Mile From: Post Mile To: Toll Credits: \$229,400

| | All funding in thousand | ls of dollars | | | | | |
|---------------------------------|-------------------------|---------------|------------|------------|------------|------------|-------------------------------|
| Phase | Fund Source | Prior Years | FY 2016/17 | FY 2017/18 | FY 2018/19 | FY 2019/20 | Future Years Total Programmed |
| PE | OTHER LOCAL | \$ 457 | | | | | \$ 457 |
| ROW | OTHER LOCAL | \$ 75 | | | | | \$ 75 |
| CON | CMAQ | | \$ 2,000 | | | | \$ 2,000 |
| Total Programmed Funding: \$532 | | \$ 2,000 | | | | \$ 2,532 | |



Draft 2017 TIP S4 -181 June 17,2016

Santa Clara County

Bike/Pedestrian Projects

TIP ID: SCL110121 County: Santa Clara System: Local Road RTP ID: 22423 CTIPS ID: 20600005494

Sponsor: Santa Clara County Implementing Agency: Santa Clara County

Project Name: East San Jose Pedestrian Improvements

Description: East San Jose: Various Roads: Fill in sidewalk gaps and provide ADA enhancements within existing rights-of-way

Air Quality Exempt Code: 3.02 - EXEMPT (40 CFR 93.126) - Bicycle and pedestrian facilities

Route: Post Mile From: Post Mile To: Toll Credits:

| | All funding in thousan | ds of dollars | | | | | | |
|-----------|------------------------|---------------|------------|------------|------------|------------|--------------|------------------|
| Phase | Fund Source | Prior Years | FY 2016/17 | FY 2017/18 | FY 2018/19 | FY 2019/20 | Future Years | Total Programmed |
| PE | CMAQ | \$ 256 | | | | | | \$ 256 |
| PE | OTHER LOCAL | \$ 64 | | | | | | \$ 64 |
| CON | CMAQ | \$ 1,872 | | | | | | \$ 1,872 |
| CON | OTHER LOCAL | \$ 468 | | | | | | \$ 468 |
| CON | TDA | \$ 68 | | | | | | \$ 68 |
| Total Pro | ogrammed Funding: | \$ 2,728 | | | | | | \$ 2,728 |

TIP ID: SCL130022 County: Santa Clara System: Local Road RTP ID: 240509 CTIPS ID: 20600005602

Sponsor: Santa Clara County Implementing Agency: Santa Clara County

Project Name: San Tomas Aquino Spur Multi-Use Trail Phase 2

Description: In Santa Clara: From El Camino Real/SR 82 to Homestead Road: Construct San Tomas Aquino Spur Trail Phase 2

Air Quality Exempt Code: 3.02 - EXEMPT (40 CFR 93.126) - Bicycle and pedestrian facilities

Post Mile To: Route: Post Mile From: Toll Credits: All funding in thousands of dollars FY 2016/17 FY 2017/18 FY 2018/19 FY 2019/20 Phase Fund Source Prior Years Future Years Total Programmed PE OTHER LOCAL \$ 400 \$ 400 CON CMAQ \$ 3,234 \$ 3.234 OTHER LOCAL CON \$ 1,360 \$ 1,360 Total Programmed Funding: \$ 4.994 \$ 4,994

TIP ID: SCL130037 County: Santa Clara System: Local Road RTP ID: 230242 CTIPS ID: 20600005638

Sponsor: Santa Clara County Implementing Agency: Santa Clara County

Project Name: Capitol Expressway ITS and Bike/Ped Improvements

Description: In San Jose: Capitol Expressway: Upgrade traffic signals and ITS infrastructure and install pedestrian sensors and bike

detection at all intersections to allow traffic responsive and adaptive signal timing and fill in sidewalk gaps.

Air Quality Exempt Code: 1.07 - EXEMPT (40 CFR 93.126) - Traffic control devices and operating assistance other than signalization

projects

Route: Post Mile From: Post Mile To: Toll Credits:

| | All funding in thousar | nds of dollars | | | | | | |
|-----------|------------------------|----------------|------------|------------|------------|------------|--------------|------------------|
| Phase | Fund Source | Prior Years | FY 2016/17 | FY 2017/18 | FY 2018/19 | FY 2019/20 | Future Years | Total Programmed |
| PE | CMAQ | \$ 1,269 | | | | | | \$ 1,269 |
| PE | OTHER LOCAL | \$ 165 | | | | | | \$ 165 |
| CON | CMAQ | | \$ 4,816 | | | | | \$ 4,816 |
| CON | OTHER LOCAL | | \$ 1,734 | | | | | \$ 1,734 |
| CON | STP | | \$ 1,443 | | | | | \$ 1,443 |
| Total Pro | ogrammed Funding: | \$ 1,434 | \$ 7,993 | | | | | \$ 9,427 |

TIP ID: SCL150015 County: Santa Clara System: Local Road RTP ID: 240747 CTIPS ID: 20600005946

Sponsor: Santa Clara County Implementing Agency: Santa Clara County

Project Name: Gilroy Moves!

Description: Santa Clara County: Gilroy: Non-infrastructure education and encouragement services to promote walking and biking in

Gilroy.

Air Quality Exempt Code: 4.02 - EXEMPT (40 CFR 93.126) - Grants for training and research programs

Route: Post Mile From: Post Mile To: Toll Credits: \$215,177

All funding in thousands of dollars Prior Years FY 2016/17 FY 2017/18 FY 2018/19 FY 2019/20 Total Programmed Phase Fund Source **Future Years** ATP-REG CON \$ 1.876 \$ 1.876 \$ 1,876 Total Programmed Funding: \$ 1,876



Draft 2017 TIP \$4 -182 June 17,2016

Santa Clara County

Bike/Pedestrian Projects

TIP ID: SCL090031 County: Santa Clara System: Local Road RTP ID: 240744 CTIPS ID: 20600004332

Santa Clara Valley Transportation

Sponsor: Santa Clara Valley Transportation Authority (VTA) Implementing Agency:

Project Name: Santa Clara Caltrain Station Bike/Ped Tunnel

Description: In Santa Clara: extend a grade-separated pedestrian tunnel at the Santa Clara Caltrain station.

Air Quality Exempt Code: 3.02 - EXEMPT (40 CFR 93.126) - Bicycle and pedestrian facilities

Route: Post Mile From: Post Mile To: Toll Credits:

| | All funding in thousands of o | dollars | | | | | | |
|----------|-------------------------------|-------------|------------|------------|------------|------------|--------------|------------------|
| Phase | Fund Source | Prior Years | FY 2016/17 | FY 2017/18 | FY 2018/19 | FY 2019/20 | Future Years | Total Programmed |
| ENV | SALESTAX-MEASURE | \$ 177 | | | | | | \$ 177 |
| PSE | CMAQ | \$ 1,468 | | | | | | \$ 1,468 |
| PSE | SALESTAX-MEASURE | \$ 506 | | | | | | \$ 506 |
| CON | BT | \$ 675 | | | | | | \$ 675 |
| CON | CMAQ | \$ 1,251 | | | | | | \$ 1,251 |
| CON | PRIVATE | \$ 5,973 | | | | | | \$ 5,973 |
| CON | SALESTAX-MEASURE | \$ 4,231 | | | | | | \$ 4,231 |
| CON | TFCA | \$ 117 | | | | | | \$ 117 |
| Total Pr | ogrammed Funding: | \$ 14,398 | | | | | | \$ 14,398 |

TIP ID: SCL130026 County: Santa Clara System: Local Road RTP ID: 21011 CTIPS ID: 20600005573

Sponsor: Saratoga Implementing Agency: Saratoga

Project Name: Prospect Rd Complete Streets

Description: Saratoga: Prospect Road between Saratoga/Sunnyvale Rd and Lawrence Expressway and on Saratoga Ave between

Highway 85 to the City Limits to the north (Lawrence Expressway): Reduce roads width to calm traffic and install bike/ped

enhancement.

Air Quality Exempt Code: 3.02 - EXEMPT (40 CFR 93.126) - Bicycle and pedestrian facilities

Route: Post Mile From: Post Mile To: Toll Credits: \$482,314

| | All funding in thousan | ids of dollars | | | | | | |
|----------|------------------------|----------------|------------|------------|------------|------------|--------------|------------------|
| Phase | Fund Source | Prior Years | FY 2016/17 | FY 2017/18 | FY 2018/19 | FY 2019/20 | Future Years | Total Programmed |
| PE | OTHER LOCAL | \$ 260 | | | | | | \$ 260 |
| ROW | OTHER LOCAL | \$ 5 | | | | | | \$ 5 |
| CON | CMAQ | | \$ 4,205 | | | | | \$ 4,205 |
| CON | OTHER LOCAL | | \$ 295 | | | | | \$ 295 |
| Total Pr | ogrammed Funding: | \$ 265 | \$ 4,500 | | | | | \$ 4,765 |

TIP ID: SCL130028 County: Santa Clara System: Local Road RTP ID: 240509 CTIPS ID: 20600005647

Sponsor: Sunnyvale Implementing Agency: Sunnyvale

Project Name: Sunnyvale/Saratoga Traffic Signal, Bike/Ped Safety

Description: In Sunnyvale: On Sunnyvale-Saratoga Road at Mathilda: Upgrade the existing traffic signal and install new ramps, bike

detection and ped signals.

Air Quality Exempt Code: 3.02 - EXEMPT (40 CFR 93.126) - Bicycle and pedestrian facilities

Route: 82 Post Mile From: Post Mile To: Toll Credits: \$60,103

| | All funding in thousan | ds of dollars | | | | | | |
|----------|------------------------|---------------|------------|------------|------------|------------|--------------|------------------|
| Phase | Fund Source | Prior Years | FY 2016/17 | FY 2017/18 | FY 2018/19 | FY 2019/20 | Future Years | Total Programmed |
| PE | OTHER LOCAL | \$ 90 | | | | | | \$ 90 |
| CON | CMAQ | | | \$ 524 | | | | \$ 524 |
| Total Pr | ogrammed Funding: | \$ 90 | | \$ 524 | | | | \$ 614 |

TIP ID: SCL130031 County: Santa Clara System: Public Lands/Trails RTP ID: 240509 CTIPS ID: 20600005578

Sponsor: Sunnyvale Implementing Agency: Sunnyvale

Project Name: Sunnyvale East and West Channel Multi-UseTrails

Description: In Sunnyvale: Various locations on the Sunnyvale East Channel: construct multi-use paved trails.

Air Quality Exempt Code: 3.02 - EXEMPT (40 CFR 93.126) - Bicycle and pedestrian facilities

Route: Post Mile From: Post Mile To: Toll Credits:

| | All funding in thousan | ds of dollars | | | | | | |
|----------|------------------------|---------------|------------|------------|------------|------------|--------------|------------------|
| Phase | Fund Source | Prior Years | FY 2016/17 | FY 2017/18 | FY 2018/19 | FY 2019/20 | Future Years | Total Programmed |
| PE | OTHER LOCAL | \$ 400 | | | | | | \$ 400 |
| CON | CMAQ | | | \$ 3,440 | | | | \$ 3,440 |
| CON | OTHER LOCAL | | | \$ 905 | | | | \$ 905 |
| Total Pr | ogrammed Funding: | \$ 400 | | \$ 4,345 | | | | \$ 4,745 |

Santa Clara County

Bike/Pedestrian Projects

TIP ID: SCL130032 County: Santa Clara System: Local Road RTP ID: 240747 CTIPS ID: 20600005648

Sponsor: Sunnyvale Implementing Agency: Sunnyvale

Project Name: Sunnyvale SRTS Ped Infrastructure Improvements

Description: In Sunnyvale: At 17 school sites: Install pedestrian enhancements for school route intersections

Air Quality Exempt Code: 3.02 - EXEMPT (40 CFR 93.126) - Bicycle and pedestrian facilities

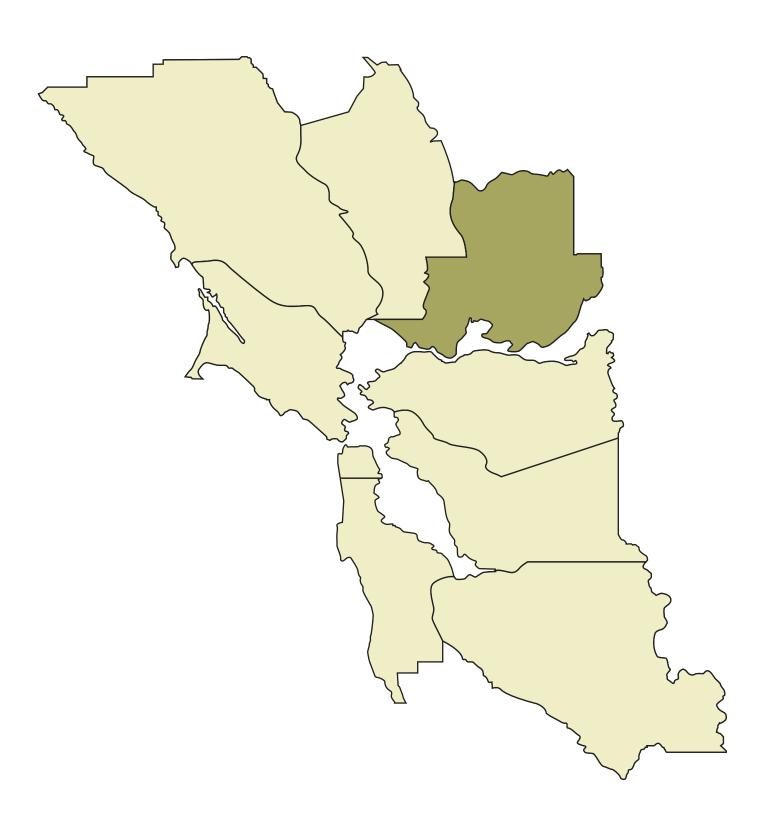
Route: Post Mile From: Post Mile To: Toll Credits: \$179,964

| All funding in thousands of dollars | | | | | | | | |
|-------------------------------------|-------------|-------------|------------|------------|------------|------------|--------------|------------------|
| Phase | Fund Source | Prior Years | FY 2016/17 | FY 2017/18 | FY 2018/19 | FY 2019/20 | Future Years | Total Programmed |
| PE | OTHER LOCAL | \$ 331 | | | | | | \$ 331 |
| CON | CMAQ | | \$ 1,569 | | | | | \$ 1,569 |
| Total Programmed Funding: \$ 331 | | \$ 1,569 | | | | | \$ 1,900 | |



Draft 2017 TIP S4 -184 June 17,2016

Solano County



Solano County

State Highway Projects

TIP ID: SOL110037 County: Solano System: State Highway RTP ID: 240746 CTIPS ID: 20600005472

Sponsor: Vallejo Implementing Agency: Vallejo

Project Name: Sonoma Boulevard Improvements HSIP5-04-031

Description: Vallejo: Sonoma Blvd between Georgia St and Florida St: Implement road diet - reduce travel lanes from 4 to 3, add a two-

way left-turn lane or median, and add bike lanes

Air Quality Exempt Code: Non-Exempt NRS - NON-EXEMPT - Not Regionally Significant Project

Route: 29 Post Mile From: Post Mile To: Toll Credits:

| | All funding in thousand | ds of dollars | | | | | | |
|---------|-------------------------|---------------|------------|------------|------------|------------|--------------|------------------|
| Phase | Fund Source | Prior Years | FY 2016/17 | FY 2017/18 | FY 2018/19 | FY 2019/20 | Future Years | Total Programmed |
| PE | HSIP | \$ 105 | | | | | | \$ 105 |
| PE | OTHER LOCAL | \$ 14 | | | | | | \$ 14 |
| CON | HSIP | \$ 260 | | | | | | \$ 260 |
| CON | OTHER LOCAL | \$ 34 | | | | | | \$ 34 |
| Total P | rogrammed Funding: | \$ 412 | | | | | | \$ 412 |

TIP ID: SOL070020 County: Solano System: State Highway RTP ID: 230687 CTIPS ID: 20600004066

Sponsor: Solano Transportation Authority (STA) Implementing Agency: Solano Transportation Authority (STA)

Project Name: I-80/I-680/SR 12 Interchange Project

Description: Fairfield: Improve I-80/I-680/Route 12 I/C(Ph 1), including connecting I-80 to SR 12 W, I-680 NB to SR 12W (Jameson

Canyon), I-80 to I-680 (+ Express Lane Direct connectors), build local I/C and build new connecting local roads to SR 12/Red

Top I/C.Phased

Air Quality Exempt Code: NON-EXEMPT

Route: 80 Post Mile From: Post Mile To: Toll Credits: \$114,700

| | All funding in thousands | of dollars | | | | | | |
|----------|--------------------------|-------------|------------|------------|------------|------------|--------------|------------------|
| Phase | Fund Source | Prior Years | FY 2016/17 | FY 2017/18 | FY 2018/19 | FY 2019/20 | Future Years | Total Programmed |
| ENV | AB1171-AB144 | \$ 15,500 | | | | | | \$ 15,500 |
| ENV | BT | \$ 13,500 | | | | | | \$ 13,500 |
| ENV | TCRP | \$ 9,000 | | | | | | \$ 9,000 |
| PSE | AB1171-AB144 | \$ 6,335 | | | | | | \$ 6,335 |
| PSE | BT | \$ 78 | | | | | | \$ 78 |
| ROW | AB1171-AB144 | \$ 26,134 | | | | | | \$ 26,134 |
| ROW | BT | \$ 15,100 | | | | | | \$ 15,100 |
| CON | AB1171-AB144 | \$ 28,448 | | | | | | \$ 28,448 |
| CON | AC | \$ 8,500 | | | | | | \$ 8,500 |
| CON | PROP | \$ 15,500 | | | | | | \$ 15,500 |
| CON | RIP | \$ 11,412 | | | | | | \$ 11,412 |
| CON | RTP-LRP | | | | | | \$ 567,413 | \$ 567,413 |
| CON | STP | \$ 1,000 | | | | | | \$ 1,000 |
| Total Pr | ogrammed Funding: | \$ 150,507 | | | | | \$ 567,413 | \$ 717,920 |

TIP ID: SOL090015 County: Solano System: State Highway RTP ID: 230313 CTIPS ID: 20600004556

Sponsor: Solano County Implementing Agency: Solano Transportation Authority (STA)

Project Name: Redwood-Fairgrounds Dr Interchange Imps

Description: Solano County: I-80/Redwood St. I/C and SR 37/Fairgrounds Dr. I/C: Implement I/C and safety improvements; Fairgrounds

Dr. between Redwood St. and SR 37 (2.1 lane miles). Remove left turn lane and widen to add one lane in each direction.

Project is phased

Air Quality Exempt Code: NON-EXEMPT

Route: 80 Post Mile From: 4.0 Post Mile To: 4.9 Toll Credits:

| | All funding in thousand | ls of dollars | | | | | | |
|-----------|-------------------------|---------------|------------|------------|------------|------------|--------------|------------------|
| Phase | Fund Source | Prior Years | FY 2016/17 | FY 2017/18 | FY 2018/19 | FY 2019/20 | Future Years | Total Programmed |
| PE | EARMARK | \$ 842 | \$ 422 | | | | | \$ 1,264 |
| PE | OTHER LOCAL | \$ 322 | \$ 105 | | | | | \$ 427 |
| PSE | RTP-LRP | | | | | | \$ 5,000 | \$ 5,000 |
| ROW | RTP-LRP | | | | | | \$ 26,000 | \$ 26,000 |
| CON | OTHER LOCAL | | \$ 397 | | | | | \$ 397 |
| CON | RTP-LRP | | | | | | \$ 63,282 | \$ 63,282 |
| Total Pro | ogrammed Funding: | \$ 1,164 | \$ 924 | | | | \$ 94,282 | \$ 96,370 |

Solano County

State Highway Projects

TIP ID: **SOL110001** County: Solano System: State Highway RTP ID: 240581 CTIPS ID: 20600004647

Sponsor: Metropolitan Transportation Commission (MTC) Implementing Agency: Solano Transportation Authority (STA)

Project Name: I-80 Express Lanes - Fairfield & Vacaville Ph I&II

Description: I-80 in Solano County from Red Top Rd to I-505: Convert existing HOV to HOT & Construct new HOT lanes from Air Base

Parkway to I-505. Project also references RTP ID 230660

Air Quality Exempt Code: NON-EXEMPT

Route: 80 Post Mile From: Post Mile To: Toll Credits:

| | All funding in thousand | ds of dollars | | | | | | |
|----------|-------------------------|---------------|------------|------------|------------|------------|--------------|------------------|
| Phase | Fund Source | Prior Years | FY 2016/17 | FY 2017/18 | FY 2018/19 | FY 2019/20 | Future Years | Total Programmed |
| PE | BT | \$ 15,200 | | | | | | \$ 15,200 |
| PE | RTP-LRP | | | | | | \$ 15,600 | \$ 15,600 |
| ROW | RTP-LRP | | | | | | \$ 4,000 | \$ 4,000 |
| CON | OTHER LOCAL | | | | | \$ 2,000 | | \$ 2,000 |
| CON | RTP-LRP | | | | | | \$ 200,000 | \$ 200,000 |
| Total Pr | rogrammed Funding: | \$ 15.200 | | | | \$ 2.000 | \$ 219,600 | \$ 236,800 |

TIP ID: **SOL990018** County: Solano System: State Highway RTP ID: 22632 CTIPS ID: 20600001639

Sponsor: Vallejo Implementing Agency: Vallejo

Project Name: I-80 / American Canyon Rd overpass Improvements

Description: Vallejo: American Canyon Road overpass at Hwy. 80; capacity and safety improvements.

Air Quality Exempt Code: NON-EXEMPT

Route: 80 Post Mile From: Post Mile To: Toll Credits:

| | All funding in thousands of do | ollars | | | | | | |
|----------|--------------------------------|-------------|------------|------------|------------|------------|--------------|------------------|
| Phase | Fund Source | Prior Years | FY 2016/17 | FY 2017/18 | FY 2018/19 | FY 2019/20 | Future Years | Total Programmed |
| PE | OTHER LOCAL | | | | \$ 200 | | | \$ 200 |
| CON | RTP-LRP | | | | | | \$ 5,030 | \$ 5,030 |
| Total Pr | Total Programmed Funding: | | | | \$ 200 | | \$ 5,030 | \$ 5,230 |

TIP ID: **SOL090001** County: Solano System: State Highway RTP ID: 240210 CTIPS ID: 20600004205

Sponsor: Vacaville Implementing Agency: Vacaville

Project Name: I-505/Vaca Valley Off-Ramp and Intersection Imprv.

Description: Vacaville: I-505 at Vaca Valley Pkwy: Widen the southbound I-505 off-ramp at Vaca Valley Parkway to provide left turn

storage and signalize the southbound ramps at the intersection of Vaca Valley Parkway

Air Quality Exempt Code: NON-EXEMPT

Route: 505 Post Mile From: Post Mile To: Toll Credits:

| | All funding in thousa | nds of dollars | | | | | | |
|----------|-----------------------|----------------|------------|------------|------------|------------|--------------|------------------|
| Phase | Fund Source | Prior Years | FY 2016/17 | FY 2017/18 | FY 2018/19 | FY 2019/20 | Future Years | Total Programmed |
| PE | OTHER LOCAL | \$ 240 | | | | | | \$ 240 |
| CON | OTHER LOCAL | \$ 1,300 | | | | | | \$ 1,300 |
| Total Pr | ogrammed Funding: | \$ 1 540 | | | | | | \$ 1.540 |

TIP ID: SOL150003 County: Solano System: State Highway RTP ID: 240745 CTIPS ID: null

Sponsor: Solano Transportation Authority (STA) Implementing Agency: Solano Transportation Authority (STA)

Project Name: SR12/Church Rd Intersection Improvements

Description: Rio Vista: At SR12/Church Rd. Intersection: Add Standard Shoulders, EB Left Turn Lane, WB Acceleration Lane (720 ft) and

Deceleration Lane (300 ft), Remove Trees in Clear Recovery Zone

Air Quality Exempt Code: 5.01 - EXEMPT (40 CFR 93.127) - Intersection channelization projects

Route: Post Mile From: Post Mile To:

| rtouto. | 1 000 1 | ville i form. | 1 001 101 | 10. | | | Ton Orcans. | |
|-----------|--------------------------|---------------|------------|------------|------------|------------|--------------|------------------|
| | All funding in thousands | s of dollars | | | | | | |
| Phase | Fund Source | Prior Years | FY 2016/17 | FY 2017/18 | FY 2018/19 | FY 2019/20 | Future Years | Total Programmed |
| PE | OTHER LOCAL | \$ 600 | \$ 510 | | | | | \$ 1,110 |
| ROW | RTP-LRP | | | | | | \$ 70 | \$ 70 |
| CON | RTP-LRP | | | | | | \$ 3,620 | \$ 3,620 |
| Total Pro | grammed Funding: | \$ 600 | \$ 510 | | | | \$ 3.690 | \$ 4.800 |

Tall Cradite



Draft 2017 TIP S4 -186 June 17,2016

Solano County

Local Road Projects

TIP ID: SOL170001 County: Solano System: Local Road RTP ID: 22425 CTIPS ID: null

Sponsor: Metropolitan Transportation Commission (MTC) Implementing Agency: Solano Transportation Authority (STA)

Project Name: Regional Planning Activities and PPM - Solano

Description: Solano: Regional Planning Activities and Planning, Programming and Monitoring (PPM)

Air Quality Exempt Code: 4.03 - EXEMPT (40 CFR 93.126) - Planning activities conducted pursuant to titles 23 and 49 U.S.C

Route: Post Mile From: Post Mile To: Toll Credits:

| | All funding in thousands of do | llars | | | | | | |
|----------|--------------------------------|-------------|------------|------------|------------|------------|--------------|------------------|
| Phase | Fund Source | Prior Years | FY 2016/17 | FY 2017/18 | FY 2018/19 | FY 2019/20 | Future Years | Total Programmed |
| ENV | RIP | | \$ 274 | \$ 203 | \$ 204 | | | \$ 681 |
| PE | OTHER LOCAL | | | \$ 495 | | | | \$ 495 |
| PE | STP | | | \$ 3,822 | | | | \$ 3,822 |
| Total Pr | Total Programmed Funding: | | \$ 274 | \$ 4,520 | \$ 204 | | | \$ 4,998 |

TIP ID: **SOL130007** County: Solano System: Local Road RTP ID: 240731 CTIPS ID: 20600005696

Sponsor: Solano County Implementing Agency: Solano County

Project Name: Suisun Vallley Bicycle and Pedestrian Imps

Description: Solano County: At Mankas Corner: Construct staging area with bicycle and pedestrian improvements; At Various Locations in

Solano County: Add a Class II bike lane to enhance bike access to areas identified for agri-tourism in the Suisun Valley area

Air Quality Exempt Code: 3.02 - EXEMPT (40 CFR 93.126) - Bicycle and pedestrian facilities

Route: Post Mile From: Post Mile To: Toll Credits:

| | All funding in thousand | ls of dollars | | | | | | |
|----------|----------------------------------|---------------|------------|------------|------------|------------|--------------|------------------|
| Phase | Fund Source | Prior Years | FY 2016/17 | FY 2017/18 | FY 2018/19 | FY 2019/20 | Future Years | Total Programmed |
| PE | OTHER LOCAL | \$ 32 | | | \$ 250 | | | \$ 282 |
| PE | STP | \$ 248 | | | | | | \$ 248 |
| CON | OTHER LOCAL | | \$ 120 | | | | | \$ 120 |
| CON | RTP-LRP | | | | | | \$ 6,000 | \$ 6,000 |
| CON | STP | | \$ 927 | | | | | \$ 927 |
| Total Pr | Total Programmed Funding: \$ 280 | | \$ 1,047 | | \$ 250 | | \$ 6,000 | \$ 7,577 |

TIP ID: **SOL110003** County: Solano System: Local Road RTP ID: 94151 CTIPS ID: 20600004761

Sponsor: Solano Transportation Authority (STA) Implementing Agency: Fairfield

Project Name: Jepson: Vanden Road from Peabody to Leisure Town

Description: Jepson Parkway segment: Vanden Road project from Peabody Road to Leisure Town Road.

Air Quality Exempt Code: NON-EXEMPT

Route: Post Mile From: Post Mile To: Toll Credits: \$ 2,658,287

| | All funding in thousands | of dollars | | | | | | |
|----------|--------------------------|-------------|------------|------------|------------|------------|--------------|------------------|
| Phase | Fund Source | Prior Years | FY 2016/17 | FY 2017/18 | FY 2018/19 | FY 2019/20 | Future Years | Total Programmed |
| PE | EARMARK | \$ 530 | | | | | | \$ 530 |
| PE | OTHER LOCAL | \$ 133 | | | | | | \$ 133 |
| PE | PROP | \$ 1,837 | | | | | | \$ 1,837 |
| PSE | RIP | \$ 2,400 | | | | | | \$ 2,400 |
| ROW | RIP | \$ 3,800 | | | | | | \$ 3,800 |
| CON | OTHER LOCAL | \$ 2,380 | | | | | | \$ 2,380 |
| CON | RIP | | \$ 19,376 | | | | | \$ 19,376 |
| Total Pr | ogrammed Funding: | \$ 11.080 | \$ 19.376 | | | | | \$ 30,456 |

TIP ID: **SOL110004** County: Solano System: Local Road RTP ID: 94151 CTIPS ID: 20600004762 Sponsor: Solano Transportation Authority (STA)

Project Name: Jepson: Walters Rd Ext - Peabody Rd Widening

Description: Jepson Parkway segment: Walters Road Extension - Peabody Widening.

Air Quality Exempt Code: NON-EXEMPT

Route: Post Mile From: Post Mile To: Toll Credits:

| Phase | All funding in thousands Fund Source | of dollars Prior Years | FY 2016/17 | FY 2017/18 | FY 2018/19 | FY 2019/20 | Future Years | Total Programmed |
|----------|---|---------------------------|------------|------------|------------|------------|--------------|------------------|
| ENV | RIP | \$ 630 | | | | | | \$ 630 |
| PE | OTHER LOCAL | \$ 824 | | | | | | \$ 824 |
| ROW | RTP-LRP | | | | | | \$ 1,304 | \$ 1,304 |
| CON | RTP-LRP | | | | | | \$ 10,673 | \$ 10,673 |
| Total Pr | Total Programmed Funding: \$ 1,454 | | | | | | \$ 11,977 | \$ 13,431 |

Solano County

Local Road Projects

TIP ID: **SOL110005** County: Solano System: Local Road RTP ID: 94151 CTIPS ID: 20600004763

Sponsor: Solano Transportation Authority (STA) Implementing Agency: Vacaville

Project Name: Jepson: Leisure Town Road from Vanden to Commerce

Description: Jepson Parkway segment: Leisure Town Road from Vanden Road to Commerce. Project is phased

Air Quality Exempt Code: NON-EXEMPT

Route: Post Mile From: Post Mile To: Toll Credits: \$2,064,600

| | All funding in thousands | of dollars | | | | | | |
|----------|--------------------------|-------------|------------|------------|------------|------------|--------------|------------------|
| Phase | Fund Source | Prior Years | FY 2016/17 | FY 2017/18 | FY 2018/19 | FY 2019/20 | Future Years | Total Programmed |
| PE | EARMARK | \$ 793 | | | | | | \$ 793 |
| PE | OTHER LOCAL | \$ 103 | | | | | | \$ 103 |
| PE | RIP | \$ 491 | | | | | | \$ 491 |
| PSE | OTHER LOCAL | \$ 539 | | | | | | \$ 539 |
| ROW | OTHER LOCAL | \$ 1,016 | | | | | | \$ 1,016 |
| CON | HBP | | \$ 3,262 | | | | | \$ 3,262 |
| CON | OTHER LOCAL | \$ 2,065 | \$ 423 | | | | | \$ 2,487 |
| CON | RIP | | \$ 19,377 | | | | | \$ 19,377 |
| Total Pr | ogrammed Funding: | \$ 5,007 | \$ 23,062 | | | | | \$ 28,068 |

TIP ID: **SOL110006** County: Solano System: Local Road RTP ID: 94151 CTIPS ID: 20600004764

Sponsor: Solano Transportation Authority (STA) Implementing Agency: Vacaville

Project Name: Jepson: Leisure Town Road (Commerce to New Ulatis)

Description: Reconstruct and widen Leisure, from 900 feet South of Commerce Place to South of New Ulatis Creek

Air Quality Exempt Code: NON-EXEMPT

Route: Post Mile From: Post Mile To: Toll Credits: \$1,073,592

| | All funding in thousands | of dollars | | | | | | |
|----------|--------------------------|-------------|------------|------------|------------|------------|--------------|------------------|
| Phase | Fund Source | Prior Years | FY 2016/17 | FY 2017/18 | FY 2018/19 | FY 2019/20 | Future Years | Total Programmed |
| PE | EARMARK | \$ 185 | | | | | | \$ 185 |
| PE | OTHER LOCAL | \$ 46 | | | | | | \$ 46 |
| PE | RIP | \$ 200 | | | | | | \$ 200 |
| PSE | OTHER LOCAL | \$ 564 | | | | | | \$ 564 |
| ROW | OTHER LOCAL | \$ 893 | | | | | | \$ 893 |
| CON | OTHER LOCAL | \$ 1,074 | | | | | | \$ 1,074 |
| CON | RIP | | | | \$ 3,296 | | \$ 6,064 | \$ 9,360 |
| Total Pr | ogrammed Funding: | \$ 2,962 | | | \$ 3,296 | | \$ 6,064 | \$ 12,322 |

End of section

Solano County

Bike/Pedestrian Projects

TIP ID: SOL130014 County: Solano System: State Highway RTP ID: 240556 CTIPS ID: 20600005739

Sponsor: Rio Vista Rio Vista Implementing Agency:

Project Name: SR 12 crossing with updated lighting

In Rio Vista: At SR12 crossing: Install new updated lighted crosswalk Description:

Air Quality Exempt Code: 3.02 - EXEMPT (40 CFR 93.126) - Bicycle and pedestrian facilities

Route: 12 Post Mile From: 25.579 Post Mile To: 26.276 Toll Credits:

| | All funding in thousand | ds of dollars | | | | | | |
|-----------|----------------------------------|---------------|------------|------------|------------|------------|--------------|------------------|
| Phase | Fund Source | Prior Years | FY 2016/17 | FY 2017/18 | FY 2018/19 | FY 2019/20 | Future Years | Total Programmed |
| PE | OTHER LOCAL | \$ 15 | | | | | | \$ 15 |
| CON | CMAQ | \$ 100 | | | | | | \$ 100 |
| CON | OTHER LOCAL | \$ 15 | | | | | | \$ 15 |
| CON | TDA | \$ 30 | | | | | | \$ 30 |
| CON | TFCA | \$ 70 | | | | | | \$ 70 |
| Total Pro | Total Programmed Funding: \$ 230 | | | | | | | \$ 230 |

TIP ID: SOL130012 RTP ID: 240556 CTIPS ID: 20600005737 County: Solano System: Local Road

Sponsor: Dixon Implementing Agency: Dixon

Post Mile To:

Project Name: Dixon SR2S Infrastructure Improvements

Dixon: Various locations along safe routes to schools: Implement pedestrian and bicycle improvements Description:

Air Quality Exempt Code: 3.02 - EXEMPT (40 CFR 93.126) - Bicycle and pedestrian facilities

Route: Post Mile From: Toll Credits: All funding in thousands of dollars FY 2016/17 FY 2017/18 FY 2018/19 FY 2019/20 Phase Fund Source Prior Years Future Years Total Programmed PE OTHER LOCAL \$ 12 \$12 CON OTHER LOCAL \$ 13 \$ 13 CON STP \$ 100 \$ 100 Total Programmed Funding: \$ 125 \$ 12 \$ 113

TIP ID: SOL070012 County: Solano System: Local Road RTP ID: 240600 CTIPS ID: 20600003959

Sponsor: Solano County Implementing Agency: Solano County

Cordelia Hills Sky Valley Project Name:

Cordelia Hill: Transportation enhancements including upgrade of pedestrian and bicycle corridors including open space Description:

acquisition along Cordelia Hill Sky Valley and McGary Road. Project is predominantly ROW acquisition

3.02 - EXEMPT (40 CFR 93.126) - Bicycle and pedestrian facilities Air Quality Exempt Code:

Route: 80 Post Mile From: Post Mile To: Toll Credits:

| | All funding in thousands | s of dollars | | | | | | |
|----------|--------------------------|--------------|------------|------------|------------|------------|--------------|------------------|
| Phase | Fund Source | Prior Years | FY 2016/17 | FY 2017/18 | FY 2018/19 | FY 2019/20 | Future Years | Total Programmed |
| PE | EARMARK | \$ 140 | | | | | | \$ 140 |
| PE | OTHER LOCAL | \$ 35 | | | | | | \$ 35 |
| ROW | EARMARK | \$ 2,020 | | | | | | \$ 2,020 |
| ROW | OTHER LOCAL | \$ 505 | | | | | | \$ 505 |
| CON | OTHER LOCAL | \$ 50 | | | | | | \$ 50 |
| Total Pr | ogrammed Funding: | \$ 2,750 | | | | | | \$ 2,750 |

TIP ID: SOL110019 County: Solano System: Local Road RTP ID: 240605 CTIPS ID: 20600004970

Sponsor: Solano Transportation Authority (STA) Implementing Agency: Solano County

Project Name: Solano Safe Routes to School Program

Description: In Solano County, Countywide: Implement Countywide Solano Safe Routes to School Program, including Planning,

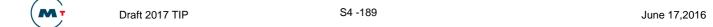
Education, and Encouragement events and materials.

Air Quality Exempt Code: 4.12 - EXEMPT (40 CFR 93.126) - Transportation enhancement activities (except rehabilitation and operation of

historic transportation buildings, structures, or facilities)

Post Mile From: Post Mile To: Toll Credits: Route: \$ 144,063

All funding in thousands of dollars FY 2016/17 FY 2017/18 FY 2018/19 FY 2019/20 Total Programmed Phase Fund Source Prior Years **Future Years** \$ 2,232 CON CMAQ \$ 2 232 CON OTHER LOCAL \$ 41 \$ 61 \$ 20 CON STP \$ 35 \$ 35 \$ 2,287 \$ 41 \$ 2.328 Total Programmed Funding:



Solano County

Bike/Pedestrian Projects

TIP ID: SOL150001 County: Solano System: Local Road RTP ID: 240605 CTIPS ID: 20600005878

Sponsor: Solano Transportation Authority (STA) Solano Transportation Authority (STA) Implementing Agency:

Ingraining Walking & Rolling into School Culture

Solano County: Countywide: Implement a two pronged approach to ingrain a culture of walking & rolling within 15 selected Description:

schools. The project is a collaboration between STA and Solano County Dept. of Public Health.

Air Quality Exempt Code: 4.12 - EXEMPT (40 CFR 93.126) - Transportation enhancement activities (except rehabilitation and operation of

Toll Credits:

historic transportation buildings, structures, or facilities) Post Mile To:

Post Mile From: Route: \$ 44,504 All funding in thousands of dollars FY 2016/17 FY 2017/18 FY 2018/19 FY 2019/20 Total Programmed Phase Fund Source Prior Years Future Years CON ATP-ST \$ 388 \$ 388 Total Programmed Funding \$ 388 \$ 388

TIP ID: SOL150004 County: Solano System: Local Road RTP ID: 98212 CTIPS ID: null

Sponsor: Solano Transportation Authority (STA) Implementing Agency: Solano Transportation Authority (STA)

STA SR2S Infrastructure & Non-infrastructure

Description: Solano County: At 7 schools: Implement pedestrian infrastructure improvements; At 26 schools throughout the Cities of

Benicia, Rio Vista & Vallejo: Providing education outreach

Air Quality Exempt Code: 3.02 - EXEMPT (40 CFR 93.126) - Bicycle and pedestrian facilities

Route: Post Mile From: Post Mile To: Toll Credits: \$ 291.567

All funding in thousands of dollars FY 2016/17 FY 2017/18 FY 2018/19 FY 2019/20 Phase Fund Source Total Programmed Future Years PSE ATP-REG \$ 125 \$ 125 PSE OTHER LOCAL \$ 297 \$ 297 ROW OTHER LOCAL \$ 18 \$ 18 \$ 2,942 ATP-REG CON \$ 2.942 \$ 85 CON TDA \$ 85 \$ 3,467 \$ 440 \$ 3,027 Total Programmed Funding:

TIP ID: County: Solano System: Local Road RTP ID: 240605 CTIPS ID: 20600005833 SOL130020

Sponsor: Suisun City Implementing Agency: Suisun City

Project Name: Driftwood Drive Path

Description: Suisun City: Along S. Driftwood Dr from Marina Blvd to Josiah Cir, along E. Josiah Cir between Driftwood Dr and Whispering

Bay Ln, and along E. Whispering Bay Ln from Josiah Cir to approx 200 ft south of Josiah Circ: Construct Class I bike/ped trail

3.02 - EXEMPT (40 CFR 93.126) - Bicycle and pedestrian facilities Air Quality Exempt Code:

Route: Post Mile From: Post Mile To: Toll Credits:

All funding in thousands of dollars FY 2016/17 FY 2017/18 FY 2018/19 FY 2019/20 Total Programmed Phase Fund Source Prior Years Future Years OTHER LOCAL \$ 50 CON CMAQ \$ 439 \$ 439 CON TDA \$ 39 \$ 39 CON TFCA \$ 108 \$ 108 \$ 636 Total Programmed Funding

RTP ID: 240556 SOL130005 County: Solano System: Local Road CTIPS ID: 20600005596

Sponsor: Vacaville Implementing Agency: Vacaville

Project Name: Allison Bicycle / Ped Improvements

Vacaville: On Allison Drive from Nut Tree Parkway to Ulatis Creek: Install bike/ped infrastructure improvements, landscaping Description:

and a marquee sign

Air Quality Exempt Code: 3.02 - EXEMPT (40 CFR 93.126) - Bicycle and pedestrian facilities

Toll Credits: Route: Post Mile From: Post Mile To:

All funding in thousands of dollars FY 2016/17 FY 2017/18 FY 2018/19 FY 2019/20 Phase Prior Years Future Years Total Programmed Fund Source CMAQ PE \$ 66 \$ 66 PE OTHER LOCAL \$ 10 \$10 CON CMAQ \$ 384 \$ 384 CON OTHER LOCAL \$51 \$ 51 Total Programmed Funding: \$ 76 \$ 435 \$ 511

Solano County

Bike/Pedestrian Projects

TIP ID: **SOL110035** County: Solano System: Local Road RTP ID: 240600 CTIPS ID: 20600005459

Sponsor: Vallejo Implementing Agency: Vallejo

Project Name: Vallejo Downtown Streetscape

Route:

Description: Vallejo: Various streets in the downtown area. Pedestrian enhancements including traffic calming, restriping, parking, signs,

brick pavers, street furniture and art. Project is phased

Air Quality Exempt Code: 4.12 - EXEMPT (40 CFR 93.126) - Transportation enhancement activities (except rehabilitation and operation of

Toll Credits:

historic transportation buildings, structures, or facilities)
Post Mile From: Post Mile To:

All funding in thousands of dollars FY 2016/17 FY 2017/18 FY 2018/19 FY 2019/20 Phase Fund Source Prior Years Future Years Total Programmed PE OTHER LOCAL \$ 233 \$ 233 CON CMAQ \$ 784 \$ 784 CON FED-DISC \$ 1,150 \$ 1,150 CON OTHER LOCAL \$ 122 \$ 466 \$ 344 CON STP \$ 939 \$ 1,656 \$ 1,061 \$ 4,289 Total Programmed Funding: \$ 3 228

TIP ID: **SOL130015** County: Solano System: Local Road RTP ID: 240605 CTIPS ID: 20600005743

Sponsor: Vallejo Implementing Agency: Vallejo

Project Name: Vallejo SRTS Infrastructure Improvements

Description: In Vallejo: In the vicinity of Wardlaw Elementary School: Implement safety improvements including striping and signage

improvements

Air Quality Exempt Code: 5.01 - EXEMPT (40 CFR 93.127) - Intersection channelization projects

Route: Post Mile From: Post Mile To: Toll Credits:

| | All funding in thousands of dollars | | | | | | | |
|----------|-------------------------------------|-------------|------------|------------|------------|------------|--------------|------------------|
| Phase | Fund Source | Prior Years | FY 2016/17 | FY 2017/18 | FY 2018/19 | FY 2019/20 | Future Years | Total Programmed |
| PE | CMAQ | \$ 18 | | | | | | \$ 18 |
| PE | OTHER LOCAL | \$2 | | | | | | \$ 2 |
| ROW | OTHER LOCAL | \$2 | | | | | | \$ 2 |
| CON | CMAQ | \$ 230 | | | | | | \$ 230 |
| CON | OTHER LOCAL | \$ 30 | | | | | | \$ 30 |
| Total Pr | ogrammed Funding: | \$ 282 | | | | | | \$ 282 |

TIP ID: **SOL150002** County: Solano System: Local Road RTP ID: 98212 CTIPS ID: 20600005945

Sponsor: Vallejo Implementing Agency: Vallejo

Project Name: SR2T - Curtola Bike Path

Description: Vallejo: On Curtola Pkwy between Lemon Street and Solano Avenue: Improve bike path

Air Quality Exempt Code: 3.02 - EXEMPT (40 CFR 93.126) - Bicycle and pedestrian facilities

Route: Post Mile From: Post Mile To: Toll Credits:

| | All funding in thousand | ds of dollars | | | | | | |
|----------|-------------------------|---------------|------------|------------|------------|------------|--------------|------------------|
| Phase | Fund Source | Prior Years | FY 2016/17 | FY 2017/18 | FY 2018/19 | FY 2019/20 | Future Years | Total Programmed |
| ENV | OTHER LOCAL | \$ 5 | | | | | | \$ 5 |
| PE | OTHER LOCAL | \$ 80 | | | | | | \$ 80 |
| CON | BT | \$ 750 | | | | | | \$ 750 |
| CON | OTHER LOCAL | \$ 12 | | | | | | \$ 12 |
| Total Pr | ogrammed Funding: | \$ 847 | | | | | | \$ 847 |



Draft 2017 TIP S4 -191 June 17,2016

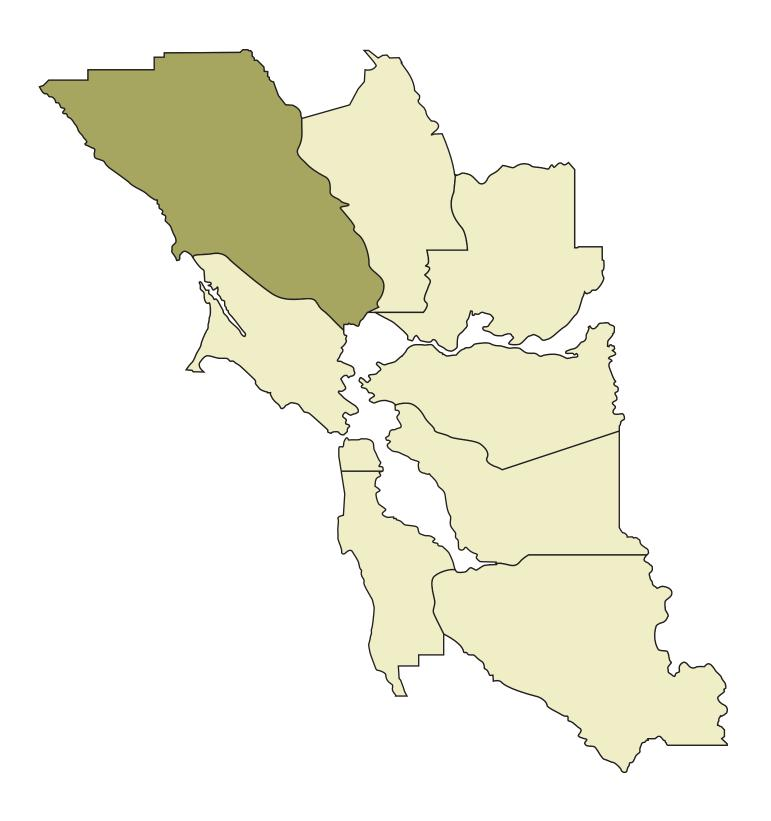
Solano County

Bike/Pedestrian Projects

The page left Intentionally blank



Sonoma County



Sonoma County

State Highway Projects

TIP ID: **SON010001** County: Sonoma System: State Highway RTP ID: 240745 CTIPS ID: 10600000673

Sponsor: Caltrans Implementing Agency: Caltrans

Project Name: Son 101 HOV - SR 12 to Steele & Steele Lane I/C

Description: In Santa Rosa: On 6th St. between Morgan St and Davis St: the construction of 280 feet of roadway with two new travel lanes

and a westbound left turn lane; from SR 12 to Steele Lane: follow-up landscaping

Air Quality Exempt Code: NON-EXEMPT

Route: 101 Post Mile From: 21.7 Post Mile To: 22.2 Toll Credits:

| | All funding in thousand | ls of dollars | | | | | | |
|-----------|-------------------------|---------------|------------|------------|------------|------------|--------------|------------------|
| Phase | Fund Source | Prior Years | FY 2016/17 | FY 2017/18 | FY 2018/19 | FY 2019/20 | Future Years | Total Programmed |
| ENV | RIP | \$ 595 | | | | | | \$ 595 |
| PSE | RIP | \$ 2,328 | | | | | | \$ 2,328 |
| ROW-C | ΓRIP | \$ 118 | | | | | | \$ 118 |
| ROW | RIP | \$ 55 | | | | | | \$ 55 |
| CON | RIP | \$ 2,452 | | | | | | \$ 2,452 |
| CON-CE | RIP | \$ 515 | | | | | | \$ 515 |
| Total Pro | ogrammed Funding: | \$ 6,063 | | | | | | \$ 6,063 |

TIP ID: SON010019 County: Sonoma System: State Highway RTP ID: 98183 CTIPS ID: 20600002180

Sponsor: Sonoma County Transportation Authority (SCTA) Implementing Agency: Caltrans

Project Name: Son 101 HOV - Steele Lane to Windsor (North)

Description: Santa Rosa-Windsor: US 101 btw Steele Lane in Santa Rosa and Windsor River Road in Windsor; Widen from 4 to 6 lanes

for High Occupancy Vehicle (HOV) lanes and implement landscaping.

Air Quality Exempt Code: NON-EXEMPT

Route: 101 Post Mile From: 22.2 Post Mile To: 29.4 Toll Credits:

| | All funding in thousand | is of dollars | | | | | | |
|-----------|-------------------------|---------------|------------|------------|------------|------------|--------------|------------------|
| Phase | Fund Source | Prior Years | FY 2016/17 | FY 2017/18 | FY 2018/19 | FY 2019/20 | Future Years | Total Programmed |
| ENV | RIP | \$ 3,000 | | | | | | \$ 3,000 |
| ENV | XGEN | \$ 500 | | | | | | \$ 500 |
| PSE | XGEN | \$ 6,000 | | | | | | \$ 6,000 |
| ROW-CT | XGEN | \$ 500 | | | | | | \$ 500 |
| ROW | XGEN | \$ 7,060 | | | | | | \$ 7,060 |
| CON-CT | PROP | \$ 8,500 | | | | | | \$ 8,500 |
| CON-CT | RIP | \$ 3,500 | | | | | | \$ 3,500 |
| CON | EARMARK | \$ 5,039 | | | | | | \$ 5,039 |
| CON | PROP | \$ 61,360 | | | | | | \$ 61,360 |
| CON | RTP-LRP | | | | | | \$ 2,600 | \$ 2,600 |
| CON | ST-CASH | \$ 14,900 | | | | | | \$ 14,900 |
| CON | XGEN | \$ 9,340 | | | | | | \$ 9,340 |
| Total Pro | grammed Funding: | \$ 119,699 | | | | | \$ 2,600 | \$ 122,299 |

TIP ID: **SON010024** County: Sonoma System: State Highway RTP ID: 21902 CTIPS ID: 20600002280

Sponsor: Sonoma County Transportation Authority (SCTA) Implementing Agency: Caltrans

Project Name: Son 101 HOV - Redwood Hwy to Rohnert Park Expwy

Description: Petaluma-Rohnert Park: US 101 Btw Old Redwood Hwy in Petaluma & Rohnert Park Expwy: widening roadway from 4 to 6

lanes for HOV and implement landscaping

Air Quality Exempt Code: NON-EXEMPT

Route: 101 Post Mile From: 7.5 Post Mile To: 13.9 Toll Credits:

All funding in thousands of dollars

| | All funding in thousands of | dollars | | | | | | |
|-----------|-----------------------------|-------------|------------|------------|------------|------------|--------------|------------------|
| Phase | Fund Source | Prior Years | FY 2016/17 | FY 2017/18 | FY 2018/19 | FY 2019/20 | Future Years | Total Programmed |
| ENV | RIP | \$ 3,000 | | | | | | \$ 3,000 |
| ENV | SALESTAX-MEASURE | \$ 798 | | | | | | \$ 798 |
| PSE | SALESTAX-MEASURE | \$ 9,609 | | | | | | \$ 9,609 |
| ROW-CT | SALESTAX-MEASURE | \$ 1,440 | | | | | | \$ 1,440 |
| ROW | RIP | \$3 | | | | | | \$3 |
| ROW | SALESTAX-MEASURE | \$ 6,890 | | | | | | \$ 6,890 |
| CON-CT | PROP | \$ 7,300 | | | | | | \$ 7,300 |
| CON-CT | RIP | \$ 6,200 | | | | | | \$ 6,200 |
| CON | PROP | \$ 51,860 | | | | | | \$ 51,860 |
| CON | RIP | \$ 40,199 | | | | | | \$ 40,199 |
| CON | RTP-LRP | | | | | | \$ 2,600 | \$ 2,600 |
| CON | SALESTAX-MEASURE | \$ 5,053 | | | | | | \$ 5,053 |
| Total Pro | grammed Funding: | \$ 132,352 | | | | | \$ 2,600 | \$ 134,952 |

Sonoma County

State Highway Projects

TIP ID: **SON070004** County: Sonoma System: State Highway RTP ID: 98147 CTIPS ID: 20600003977

Sponsor: Sonoma County Transportation Authority (SCTA)

Implementing Agency: Sonoma County Transportation US 101 Marin/Sonoma Narrows (Sonoma)

Marin and Sonoma Counties: From SR37 in Novato to Old Redwood Highway in Petaluma, convert expressway to freeway, Description: construct NB auxillary lane between Lakeville Highway and East Washigton Street, and widen to 6 lanes for HOV lanes.

NON-EXEMPT Air Quality Exempt Code:

Route: 101 Post Mile From: Post Mile To: Toll Credits: \$ 628,501

| | All funding in thousands of | dollars | | | | | | |
|--------|-----------------------------|----------------|------------|------------|------------|------------|--------------|------------------|
| Phase | Fund Source | Prior Years | FY 2016/17 | FY 2017/18 | FY 2018/19 | FY 2019/20 | Future Years | Total Programmed |
| ENV | EARMARK | \$ 3,024 | | | | | | \$ 3,024 |
| ENV | IIP | \$ 4,500 | | | | | | \$ 4,500 |
| PSE | EARMARK | \$ 2,642 | | | | | | \$ 2,642 |
| PSE | OTHER LOCAL | \$ 110 | | | | | | \$ 110 |
| PSE | SALESTAX-MEASURE | \$ 16,167 | | | | | | \$ 16,167 |
| PSE | TCRP | \$ 1,220 | | | | | | \$ 1,220 |
| ROW-CT | EARMARK | \$ 20 | | | | | | \$ 20 |
| ROW-CT | SALESTAX-MEASURE | \$ 2,850 | | | | | | \$ 2,850 |
| ROW | RIP | \$ 15,463 | | | | | | \$ 15,463 |
| ROW | SALESTAX-MEASURE | \$ 2,191 | | | | | | \$ 2,191 |
| CON-CT | OTHER LOCAL | \$ 4,200 | | | | | | \$ 4,200 |
| CON-CT | PROP | \$ 11,042 | | | | | | \$ 11,042 |
| CON-CT | SALESTAX-MEASURE | \$ 1,148 | | | | | | \$ 1,148 |
| CON | EARMARK | \$ 481 | | \$ 827 | | | | \$ 1,308 |
| CON | OTHER LOCAL | \$ 26,699 | | | | | | \$ 26,699 |
| CON | PROP | \$ 63,540 | | | | | | \$ 63,540 |
| CON | RIP | \$ 7,395 | | | | | | \$ 7,395 |
| CON | RTP-LRP | V 1,000 | | | | | \$ 203,828 | \$ 203,828 |
| CON | SALESTAX-MEASURE | \$ 6,065 | | | | | | \$ 6,065 |
| | OTHER LOCAL | \$ 115 | | | | | | \$ 115 |
| | grammed Funding: | \$ 168,872 | | \$ 827 | | | \$ 203,828 | \$ 373,527 |

TIP ID: **SON090005** CTIPS ID: 20600004383 County: Sonoma System: State Highway RTP ID: 22191

Sponsor: Sonoma County Transportation Authority (SCTA) Implementing Agency: Caltrans

Project Name: US 101 Airport I/C (North B)

Description: In Sonoma County: Replace Airport Blvd overcrossing and reconstruct interchange with US 101. Improve operations

between Airport and Fulton. Construct soundwalls. (Project is the second phase of the (SON010019).

NON-EXEMPT Air Quality Exempt Code:

Route: 101 Post Mile From: Post Mile To: Toll Credits:

| • | All funding in thousands of | dollars | | | | | | |
|------------|-----------------------------|-------------|------------|------------|------------|------------|--------------|------------------|
| Phase | Fund Source | Prior Years | FY 2016/17 | FY 2017/18 | FY 2018/19 | FY 2019/20 | Future Years | Total Programmed |
| ENV | OTHER LOCAL | \$ 790 | | | | | | \$ 790 |
| PSE | OTHER LOCAL | \$ 1,216 | | | | | | \$ 1,216 |
| PSE | SALESTAX-MEASURE | \$ 2,914 | | | | | | \$ 2,914 |
| ROW-CT | OTHER LOCAL | \$ 235 | | | | | | \$ 235 |
| ROW-CT | SALESTAX-MEASURE | \$ 515 | | | | | | \$ 515 |
| ROW | SALESTAX-MEASURE | \$ 5,638 | | | | | | \$ 5,638 |
| CON-CT | PROP | \$ 4,500 | | | | | | \$ 4,500 |
| CON | OTHER LOCAL | \$ 4,792 | | | | | | \$ 4,792 |
| CON | PROP | \$ 19,608 | | | | | | \$ 19,608 |
| CON | SALESTAX-MEASURE | \$ 2,600 | | | | | | \$ 2,600 |
| Total Prog | grammed Funding: | \$ 42,808 | | | | | | \$ 42,808 |

S4 -194 Draft 2017 TIP June 17,2016

Sonoma County

Local Road Projects

TIP ID: **SON130008** County: Sonoma System: Local Road RTP ID: 230700 CTIPS ID: 20600005613

Sponsor: Cotati Implementing Agency: Cotati

Project Name: Cotati - Old Redwood Highway S. Preservation

Description: In Cotati: On Old Redwood Highway, between East Cotati and Myrtle Avenue; rehabilitate roadway and add pedestrian

features.

Air Quality Exempt Code: 1.10 - EXEMPT (40 CFR 93.126) - Pavement resurfacing and/or rehabilitation

Route: Post Mile From: Post Mile To: Toll Credits: \$28,675

| | All funding in thousar | nds of dollars | | | | | | |
|----------|----------------------------------|----------------|------------|------------|------------|------------|--------------|------------------|
| Phase | Fund Source | Prior Years | FY 2016/17 | FY 2017/18 | FY 2018/19 | FY 2019/20 | Future Years | Total Programmed |
| PE | OTHER LOCAL | \$ 50 | | | | | | \$ 50 |
| CON | STP | \$ 250 | | | | | | \$ 250 |
| Total Pr | Total Programmed Funding: \$ 300 | | | | | | | \$ 300 |

TIP ID: SON170002 County: Sonoma System: Local Road RTP ID: 22425 CTIPS ID: null

Sponsor: Metropolitan Transportation Commission (MTC) Implementing Agency: Sonoma County Transportation

Project Name: Regional Planning Activities and PPM - Sonoma

Description: Sonoma County: Regional Planning Activities and Planning, Programming and Monitoring (PPM)

Air Quality Exempt Code: 4.03 - EXEMPT (40 CFR 93.126) - Planning activities conducted pursuant to titles 23 and 49 U.S.C

Route: Post Mile From: Post Mile To: Toll Credits:

| | All funding in thousand | s of dollars | | | | | | |
|----------|---------------------------|--------------|------------|------------|------------|------------|--------------|------------------|
| Phase | Fund Source | Prior Years | FY 2016/17 | FY 2017/18 | FY 2018/19 | FY 2019/20 | Future Years | Total Programmed |
| ENV | RIP | | \$ 343 | \$ 504 | | | | \$ 847 |
| PE | OTHER LOCAL | | | \$ 495 | | | | \$ 495 |
| PE | STP | | | \$ 3,822 | | | | \$ 3,822 |
| Total Pr | Total Programmed Funding: | | | \$ 4,821 | | | | \$ 5,164 |

TIP ID: **SON130002** County: Sonoma System: Local Road RTP ID: 230700 CTIPS ID: 20600005649

Sponsor: Petaluma Implementing Agency: Petaluma

Project Name: Petaluma Complete Streets

Description: In Petaluma: On Lakeville St from E. Washington St to Caulfield Ln and on East D St from the D St Bridge to Lakeville St:

Rehabilitate the roadway, including striping for Class 2 Bike Lanes and adding ADA compliant curb ramps.

Air Quality Exempt Code: 1.10 - EXEMPT (40 CFR 93.126) - Pavement resurfacing and/or rehabilitation

Route: Post Mile From: Post Mile To: Toll Credits:

| | All funding in thousand | s of dollars | | | | | | |
|----------|-------------------------|--------------|------------|------------|------------|------------|--------------|------------------|
| Phase | Fund Source | Prior Years | FY 2016/17 | FY 2017/18 | FY 2018/19 | FY 2019/20 | Future Years | Total Programmed |
| PE | OTHER LOCAL | \$ 31 | | | | | | \$ 31 |
| PE | STP | \$ 239 | | | | | | \$ 239 |
| CON | OTHER LOCAL | \$ 209 | | | | | | \$ 209 |
| CON | STP | \$ 1,609 | | | | | | \$ 1,609 |
| Total Pr | ogrammed Funding: | \$ 2 088 | | | | | | \$ 2.088 |

TIP ID: **SON130009** County: Sonoma System: Local Road RTP ID: 230700 CTIPS ID: 20600005614

Sponsor: Rohnert Park Implementing Agency: Rohnert Park

Project Name: Rohnert Park Various Streets Preservation

Description: In Rohnert Park: On Rohnert Park Expressway from State Farm Drive to Snyder Lane: Rehabilitation of roadway including

digouts and overlay. Existing lane configuration and existing Class 2 bike lanes will be maintained.

Air Quality Exempt Code: 1.10 - EXEMPT (40 CFR 93.126) - Pavement resurfacing and/or rehabilitation

| Route: | Post I | Mile From: | Post M | ile To: | | | Toll Credits: | \$ 126,514 |
|-----------|-------------------------|-------------|-------------|------------|------------|------------------|---------------|------------------|
| | All funding in thousand | | E)/ 0040/47 | EV 0047/40 | EV 0040/40 | F) / 00 / 0 / 00 | | |
| Phase | Fund Source | Prior Years | FY 2016/17 | FY 2017/18 | FY 2018/19 | FY 2019/20 | Future Years | Total Programmed |
| PE | OTHER LOCAL | \$ 351 | | | | | | \$ 351 |
| CON | STP | \$ 1,103 | | | | | | \$ 1,103 |
| Total Pro | grammed Funding: | \$ 1,454 | | | | | | \$ 1,454 |

June 17,2016



Sonoma County

Local Road Projects

TIP ID: **SON130017** County: Sonoma System: Local Road RTP ID: 230700 CTIPS ID: 20600005735

Sponsor: Santa Rosa Implementing Agency: Santa Rosa

Project Name: Santa Rosa Cmplt Sts Road Diet on Transit Corridor

Description: Santa Rosa: On transit corridors within two Priority Development Areas (Mendocino Ave/Santa Rosa Ave Corridor and

Downtown Station Area) and in Communities of Concern: Rehabilitate roadway and implement road diet, bike lanes and

other improvements

Air Quality Exempt Code: Non-Exempt NRS - NON-EXEMPT - Not Regionally Significant Project

Route: Post Mile From: Post Mile To: Toll Credits: \$282,162

| Phase | All funding in thousand | ds of dollars Prior Years | FY 2016/17 | FY 2017/18 | FY 2018/19 | FY 2019/20 | Future Years | Total Programmed |
|----------|-------------------------|---------------------------|------------|------------|------------|------------|--------------|------------------|
| PE | OTHER LOCAL | \$ 400 | | | | | | \$ 400 |
| ROW | STP | | \$ 100 | | | | | \$ 100 |
| CON | STP | | \$ 2,360 | | | | | \$ 2,360 |
| Total Pr | ogrammed Funding: | \$ 400 | \$ 2,460 | | | | | \$ 2,860 |

TIP ID: **SON050001** County: Sonoma System: Local Road RTP ID: 240668 CTIPS ID: 20600002956

Sponsor: Sonoma County Implementing Agency: Sonoma County

Project Name: Laughlin Bridge over Mark West Crk 20C0246

Description: Mark West Creek Bridge: Laughlin Rd/Brickway Blvd Extension; Construct new 2 lane bridge.

Air Quality Exempt Code: NON-EXEMPT

Route: Post Mile From: Post Mile To: Toll Credits: \$1,534,686

| | All funding in thousand | ls of dollars | | | | | | |
|----------|-------------------------|---------------|------------|------------|------------|------------|--------------|------------------|
| Phase | Fund Source | Prior Years | FY 2016/17 | FY 2017/18 | FY 2018/19 | FY 2019/20 | Future Years | Total Programmed |
| PE | HBP | \$ 560 | | | \$ 560 | | | \$ 1,120 |
| PE | HBRR | \$ 100 | | | | | | \$ 100 |
| PE | OTHER LOCAL | \$ 165 | | | \$ 140 | | | \$ 305 |
| ROW | HBP | | | | \$ 100 | | | \$ 100 |
| CON | HBP | | | | | | \$ 12,620 | \$ 12,620 |
| Total Pr | ogrammed Funding: | \$ 825 | | | \$ 800 | | \$ 12,620 | \$ 14,245 |

TIP ID: **SON070026** County: Sonoma System: Local Road RTP ID: 22490 CTIPS ID: 20600004234

Sponsor: Sonoma County Implementing Agency: Sonoma County

Project Name: Rehab King Ridge Bridge over Austin Crk 20C0433

Description: In Sonoma County: On King Ridge Road, 2.3mi North of Fort Ross Road; rehabilitate one-lane bridge to 2 lanes and scour

countermeasure

Air Quality Exempt Code: 1.02 - EXEMPT (40 CFR 93.126) - Projects that correct, improve, or eliminate a hazardous location or feature Route: Post Mile From: Post Mile To: Toll Credits: \$490,389

| Dhasa | All funding in thousan | ds of dollars Prior Years | FY 2016/17 | FY 2017/18 | FY 2018/19 | FY 2019/20 | Future Veers | Total Drawsommad |
|----------|---------------------------------|---------------------------|-------------|-------------|-------------|-------------|--------------|------------------|
| Phase | Fund Source | Prior rears | 1 1 2010/17 | 1 1 2017/10 | 1 1 2010/13 | 1 1 2013/20 | Future Years | Total Programmed |
| PE | HBP | \$ 878 | | | | | | \$ 878 |
| ROW | HBP | | | \$ 85 | | | | \$ 85 |
| CON | HBP | | | | | | \$ 3,312 | \$ 3,312 |
| Total Pr | Total Programmed Funding: \$878 | | | \$ 85 | | | \$ 3,312 | \$ 4,275 |

TIP ID: **SON090001** County: Sonoma System: Local Road RTP ID: 22490 CTIPS ID: 20600004334

Sponsor: Sonoma County Implementing Agency: Sonoma County

Project Name: Replace Geysers Bridge over Sulpher Crk 20C0005

Description: In Sonoma County: Bridge replacement: single lane bridges in Sonoma County with two lane bridge (Geysers Road Bridge

20C0005)

Air Quality Exempt Code: 1.02 - EXEMPT (40 CFR 93.126) - Projects that correct, improve, or eliminate a hazardous location or feature

Route: Post Mile From: Post Mile To: Toll Credits: \$ 910.345

| | All funding in thousand | s of dollars | | | | | | |
|----------|------------------------------------|--------------|------------|------------|------------|------------|--------------|------------------|
| Phase | Fund Source | Prior Years | FY 2016/17 | FY 2017/18 | FY 2018/19 | FY 2019/20 | Future Years | Total Programmed |
| PE | HBP | \$ 1,070 | | | | | | \$ 1,070 |
| PE | OTHER LOCAL | \$ 139 | | | | | | \$ 139 |
| ROW | HBP | | | \$ 100 | | | | \$ 100 |
| CON | HBP | | | | | \$ 6,767 | | \$ 6,767 |
| Total Pr | Total Programmed Funding: \$ 1,208 | | | \$ 100 | | \$ 6,767 | | \$ 8,075 |

Sonoma County

Local Road Projects

TIP ID: **SON090025** County: Sonoma System: Local Road RTP ID: 240748 CTIPS ID: 20600004565

Sponsor: Sonoma County Implementing Agency: Sonoma County

Project Name: Replace Chalk Hill Bridge over Maacama Crk 20C0242

Description: In Sonoma County - Replace existing bridge no. 20C0242, on Chalk Hill Rd, Over Maacama Creek, 1 Mi S of HWY (spandrel

arch bridge with approach spans with new bridge)

Air Quality Exempt Code: 1.02 - EXEMPT (40 CFR 93.126) - Projects that correct, improve, or eliminate a hazardous location or feature

Route: Post Mile From: Post Mile To: Toll Credits: \$772,066

| | All funding in thousa | nds of dollars | | | | | | |
|----------|-----------------------|----------------|------------|------------|------------|------------|--------------|------------------|
| Phase | Fund Source | Prior Years | FY 2016/17 | FY 2017/18 | FY 2018/19 | FY 2019/20 | Future Years | Total Programmed |
| PE | HBP | \$ 531 | | | | | | \$ 531 |
| PE | HBRR | \$ 42 | | | | | | \$ 42 |
| ROW | HBP | | | \$ 200 | | | | \$ 200 |
| CON | HBP | | | | | | \$ 6,000 | \$ 6,000 |
| Total Pr | ogrammed Funding: | \$ 573 | | \$ 200 | | | \$ 6,000 | \$ 6,773 |

TIP ID: **SON090026** County: Sonoma System: Local Road RTP ID: 22490 CTIPS ID: 20600004563

Sponsor: Sonoma County Implementing Agency: Sonoma County

Project Name: Replace Lambert Bridge over Dry Creek 20C0248

Description: HBP: In Sonoma: Replace existing through truss bridge (Bridge No. 20C0248, Lambert Bridge Road, Over Dry Creek, 0.4 Mi

W of Dry Creek Rd.), that is in poor condition and has sesimic deficiencies with new bridge.

Air Quality Exempt Code: 1.02 - EXEMPT (40 CFR 93.126) - Projects that correct, improve, or eliminate a hazardous location or feature Route: Post Mile From: Post Mile To: \$816.522

| | All funding in thousar | nds of dollars | | | | | | |
|----------|-----------------------------------|----------------|------------|------------|------------|------------|--------------|------------------|
| Phase | Fund Source | Prior Years | FY 2016/17 | FY 2017/18 | FY 2018/19 | FY 2019/20 | Future Years | Total Programmed |
| PE | HBP | \$ 1,069 | | | | | | \$ 1,069 |
| PE | HBRR | \$ 100 | | | | | | \$ 100 |
| ROW | HBP | | | \$ 65 | | | | \$ 65 |
| CON | HBP | | | | | \$ 5,985 | | \$ 5,985 |
| Total Pr | Total Programmed Funding: \$1,169 | | | \$ 65 | | \$ 5,985 | | \$ 7,219 |

TIP ID: **SON090027** County: Sonoma System: Local Road RTP ID: 22490 CTIPS ID: 20600004564

Sponsor: Sonoma County Implementing Agency: Sonoma County

Project Name: Replace West Dry Creek Bridge over Pena Ck 20C0407

Description: In Sonoma: Replace existing four span T-beam concrete bridge (Bridge No. 20C0407, West Dry Creek Rd, Over Pena Creek,

0.7 Mi NW Yoakim Br Rd.) that is one-lane, seismically deficient and in poor condition with new multi-span flat slab concrete bridge.

Air Quality Exempt Code: 1.02 - EXEMPT (40 CFR 93.126) - Projects that correct, improve, or eliminate a hazardous location or feature Route: Post Mile From: Post Mile To: Toll Credits: \$ 579,235

All funding in thousands of dollars FY 2016/17 FY 2017/18 FY 2018/19 FY 2019/20 Phase Fund Source Prior Years Future Years Total Programmed PE HBP \$ 800 \$ 800 ROW HBP \$ 250 \$ 250 \$ 4,000 \$ 4,000 CON HBP \$ 5.050 Total Programmed Funding: \$ 800 \$ 250 \$ 4 000

TIP ID: **SON110024** County: Sonoma System: Local Road RTP ID: 240748 CTIPS ID: 20600005084

Sponsor: Sonoma County Implementing Agency: Sonoma County

Project Name: Replace Bohan Dillon Bridge over Gualala 20C0435

Description: In Sonoma: Bridge No.20C0435, Bohan Dillon Road over South Fork Gualala River, 0.1 Mi N Fort Ross Road. Replace

existing one-lane bridge with a new two-lane bridge

Air Quality Exempt Code: 1.02 - EXEMPT (40 CFR 93.126) - Projects that correct, improve, or eliminate a hazardous location or feature Route: Post Mile From: Post Mile To: Toll Credits: \$233,185

All funding in thousands of dollars FY 2016/17 FY 2017/18 FY 2018/19 FY 2019/20 Total Programmed Phase Fund Source Future Years PE \$ 540 \$ 540 ROW HBP \$30 \$ 30 \$ 1.500 CON HBP \$ 1.500 \$ 1.500 \$ 2 070 \$ 540 Total Programmed Funding \$ 30



Sonoma County

Local Road Projects

TIP ID: **SON110025** County: Sonoma System: Local Road RTP ID: 22490 CTIPS ID: 20600005086

Sponsor: Sonoma County Implementing Agency: Sonoma County

Project Name: Replace Hauser Bridge over Gualala River 20C0240

Description: In Sonoma: Bridge No.20C0240, Hauser Road Bridge over over South Fork Gualala River, 5 Mi east of Seaview Road.

Replace existing one-lane bridge with a new two-lane bridge

Air Quality Exempt Code: 1.02 - EXEMPT (40 CFR 93.126) - Projects that correct, improve, or eliminate a hazardous location or feature

Route: Post Mile From: Post Mile To: Toll Credits: \$755,185

| Phase | All funding in thousand Fund Source | s of dollars Prior Years | FY 2016/17 | FY 2017/18 | FY 2018/19 | FY 2019/20 | Future Years | Total Programmed |
|----------|--|-----------------------------|------------|------------|------------|------------|--------------|------------------|
| PE | HBP | \$ 990 | | | | | | \$ 990 |
| ROW | HBP | \$ 50 | | | | | | \$ 50 |
| CON | HBP | | | \$ 5,544 | | | | \$ 5,544 |
| Total Pr | Total Programmed Funding: \$ 1,040 | | | \$ 5,544 | | | | \$ 6,584 |

TIP ID: **SON110026** County: Sonoma System: Local Road RTP ID: 240748 CTIPS ID: 20600005085

Sponsor: Sonoma County Implementing Agency: Sonoma County

Project Name: Replace Freestone Flat Bridge over Salmon 20C0440

Description: In Sonoma: Bridge No.20C0440,Freestone Flat Road Bridge over Salmon Creek, 0.2 Mi E. Bohemian Way. Replace existing

one-lane bridge with a new two-lane bridge

Air Quality Exempt Code: 1.02 - EXEMPT (40 CFR 93.126) - Projects that correct, improve, or eliminate a hazardous location or feature Route: Post Mile From: Post Mile To: \$461.381

All funding in thousands of dollars

Phase Fund Source Prior Years FY 2016/17 FY 2017/18 FY 2018/19 FY 2019/20 Future Years Total Programmed

PE HBP \$722

POWN HBP \$722

 PE
 HBP
 \$ 722

 ROW
 HBP
 \$ 150

 CON
 HBP
 \$ 3,150

 Total Programmed Funding:
 \$ 722
 \$ 150

 \$ 3,150
 \$ 3,150

 \$ 3,150
 \$ 3,150

 \$ 3,150
 \$ 4,022

TIP ID: **SON130010** County: Sonoma System: Local Road RTP ID: 230700 CTIPS ID: 20600005673

Sponsor: Sonoma County Implementing Agency: Sonoma County

Project Name: Sonoma County Various Streets & Roads Preservation

Description: Sonoma County: Various locations: Rehabilitate pavement

Air Quality Exempt Code: 1.10 - EXEMPT (40 CFR 93.126) - Pavement resurfacing and/or rehabilitation

Route: Post Mile From: Post Mile To: Toll Credits: \$387,342

All funding in thousands of dollars FY 2016/17 FY 2017/18 FY 2018/19 FY 2019/20 Phase Prior Years Future Years Total Programmed Fund Source OTHER LOCAL \$ 438 \$ 438 CON STP \$ 3,377 \$ 3,377 \$ 438 \$ 3.815 Total Programmed Funding: \$ 3.377

TIP ID: **SON130015** County: Sonoma System: Local Road RTP ID: 230700 CTIPS ID: 20600005665

Sponsor: Sonoma County Implementing Agency: Sonoma County

Project Name: Bodega Highway Pavement Rehabilitation

Description: Bodega Hwy, beginning at the intersection of Sexton Lane and ending at the Sebastopol City Limits. The Project length is

approximately 2 miles. The scope of work will includes pavement rehabilitation, replacement of traffic markings

Air Quality Exempt Code: 1.10 - EXEMPT (40 CFR 93.126) - Pavement resurfacing and/or rehabilitation

Route: Post Mile From: 17.2 Post Mile To: 20.0 Toll Credits:

All funding in thousands of dollars FY 2016/17 Phase FY 2017/18 FY 2018/19 FY 2019/20 Total Programmed Fund Source Prior Years Future Years OTHER LOCAL PE \$ 60 \$ 60 CON OTHER LOCAL \$ 130 \$ 130 CON STP \$ 1,000 \$ 1,000 \$ 60 \$ 1.190 Total Programmed Funding: \$ 1,130

TIP ID: **SON150001** County: Sonoma System: Local Road RTP ID: 21011 CTIPS ID: 20600005843

Sponsor: Sonoma County Implementing Agency: Sonoma County

Project Name: PDA Planning - Springs Area Plan

Description: Sonoma Valley Springs Area: Planning to revitalize the area into a pedestrian and transit oriented mixed use corridor.

Air Quality Exempt Code: 4.03 - EXEMPT (40 CFR 93.126) - Planning activities conducted pursuant to titles 23 and 49 U.S.C

Route: 12 Post Mile From: Post Mile To: Toll Credits:

| | All funding in thousand | s of dollars | | | | | | |
|----------|-------------------------|--------------|------------|------------|------------|------------|--------------|------------------|
| Phase | Fund Source | Prior Years | FY 2016/17 | FY 2017/18 | FY 2018/19 | FY 2019/20 | Future Years | Total Programmed |
| PE | OTHER LOCAL | \$ 58 | | | | | | \$ 58 |
| PE | STP | \$ 450 | | | | | | \$ 450 |
| Total Pr | ogrammed Funding: | \$ 508 | | | | | | \$ 508 |



Sonoma County

Local Road Projects

TIP ID: **SON150002** County: Sonoma System: Local Road RTP ID: 21011 CTIPS ID: 20600005844

Sponsor: Sonoma County Implementing Agency: Sonoma County

Project Name: PDA Planning - Airport Station/Specific Plan Amend

Description: Sonoma County: Near the proposed Sonoma Marin Area Rail Transit Airport station: Develop a new station area plan and

update of the 1984 Airport Industrial Area Specific Plan in order to transform the area into a transit oriented employment

center

Air Quality Exempt Code: 4.03 - EXEMPT (40 CFR 93.126) - Planning activities conducted pursuant to titles 23 and 49 U.S.C

Route: Post Mile From: Post Mile To: Toll Credits:

| | All funding in thousand | ds of dollars | | | | | | |
|----------|----------------------------------|---------------|------------|------------|------------|------------|--------------|------------------|
| Phase | Fund Source | Prior Years | FY 2016/17 | FY 2017/18 | FY 2018/19 | FY 2019/20 | Future Years | Total Programmed |
| PE | OTHER LOCAL | \$ 45 | | | | | | \$ 45 |
| PE | STP | \$ 350 | | | | | | \$ 350 |
| Total Pr | Total Programmed Funding: \$ 395 | | | | | | | \$ 395 |

TIP ID: **SON150010** County: Sonoma System: Local Road RTP ID: 230550 CTIPS ID: 20600005929

Sponsor: Sonoma County Transportation Authority (SCTA) Implementing Agency: Sonoma County Transportation

Project Name: Santa Rosa Car Share

Description: Santa Rosa: Various locations: Establish nine car share vehicles at four pods.

Air Quality Exempt Code: Non-Exempt NRS - NON-EXEMPT - Not Regionally Significant Project

Route: Post Mile From: Post Mile To: Toll Credits:

| Phase | All funding in thousands of dolla Fund Source | ars Prior Years | FY 2016/17 | FY 2017/18 | FY 2018/19 | FY 2019/20 | Future Years | Total Programmed |
|-----------|--|--------------------|------------|------------|------------|------------|--------------|------------------|
| CON | CMAQ | | \$ 170 | | | | | \$ 170 |
| CON | OTHER STATE | | \$ 220 | | | | | \$ 220 |
| Total Pro | Total Programmed Funding: | | | | | | | \$ 390 |



Draft 2017 TIP S4 -199 June 17,2016

Sonoma County

Local Road Projects

The page left Intentionally blank



Sonoma County

Bike/Pedestrian Projects

TIP ID: SON150006 County: Sonoma System: State Highway RTP ID: 240529 CTIPS ID: 20600005906

Sponsor: Santa Rosa Implementing Agency: Santa Rosa

Project Name: US 101 Hearn Ave Interchange

Description: Santa Rosa: US 101/Hearn Avenue over-crossing/interchange: Replace the US 101/Hearn Avenue over-crossing/interchange

with a new over crossing/interchange including bike lanes, sidewalks, and re-aligned ramps to US 101.

Air Quality Exempt Code: NON-EXEMPT

Route: 101 Post Mile From: 17.9 Post Mile To: 18.6 Toll Credits:

| | All funding in thousands of o | dollars | | | | | | |
|-----------|-------------------------------|-------------|------------|------------|------------|------------|--------------|------------------|
| Phase | Fund Source | Prior Years | FY 2016/17 | FY 2017/18 | FY 2018/19 | FY 2019/20 | Future Years | Total Programmed |
| ENV | OTHER LOCAL | \$ 1,150 | | | | | | \$ 1,150 |
| ENV | SALESTAX-MEASURE | \$ 1,150 | | | | | | \$ 1,150 |
| PSE | SALESTAX-MEASURE | | | \$ 1,800 | | | | \$ 1,800 |
| ROW | OTHER LOCAL | | | \$ 800 | | | | \$ 800 |
| ROW | SALESTAX-MEASURE | | | \$ 800 | | | | \$ 800 |
| CON | RTP-LRP | | | | | | \$ 25,500 | \$ 25,500 |
| CON | SALESTAX-MEASURE | | | | | \$ 3,450 | | \$ 3,450 |
| Total Pro | ogrammed Funding: | \$ 2,300 | | \$ 3,400 | | \$ 3,450 | \$ 25,500 | \$ 34,650 |

TIP ID: SON150009 County: Sonoma System: State Highway RTP ID: 22190 CTIPS ID: 20600005920

Sponsor: Sonoma County Transportation Authority (SCTA) Implementing Agency: Sonoma County Transportation

Project Name: Highway 116/121 Intersection Improvement Project

Description: In Sonoma County: At the intersection of State Routes 116 and 121, and Bonneau Road: Improve intersection Air Quality Exempt Code: 5.02 - EXEMPT (40 CFR 93.127) - Intersection signalization projects at individual intersections Route: 116 Post Mile From: 46.0 Post Mile To: 46.7 Toll Credits:

| | All funding in thousands of | dollars | | | | | | |
|----------|----------------------------------|-------------|------------|------------|------------|------------|--------------|------------------|
| Phase | Fund Source | Prior Years | FY 2016/17 | FY 2017/18 | FY 2018/19 | FY 2019/20 | Future Years | Total Programmed |
| ENV | OTHER LOCAL | \$ 150 | | | | | | \$ 150 |
| ENV | SALESTAX-MEASURE | \$ 1,950 | | | | | | \$ 1,950 |
| PSE | OTHER LOCAL | | | | \$ 2,000 | | | \$ 2,000 |
| CON | RTP-LRP | | | | | | \$ 22,000 | \$ 22,000 |
| Total Pr | otal Programmed Funding: \$2,100 | | | | \$ 2,000 | | \$ 22,000 | \$ 26,100 |

TIP ID: **SON130016** County: Sonoma System: Local Road RTP ID: 240651 CTIPS ID: 20600005676

Sponsor: Cloverdale Implementing Agency: Cloverdale

Project Name: Cloverdale - Safe Routes to School Phase 2

Description: Cloverdale: Various Locations: Construct sidewalks and add Class II bike lanes
Air Quality Exempt Code: 3.02 - EXEMPT (40 CFR 93.126) - Bicycle and pedestrian facilities

Route: Post Mile From: Post Mile To: Toll Credits: \$25,578

| | All funding in thousands of | dollars | | | | | | |
|----------|-----------------------------|-------------|------------|------------|------------|------------|--------------|------------------|
| Phase | Fund Source | Prior Years | FY 2016/17 | FY 2017/18 | FY 2018/19 | FY 2019/20 | Future Years | Total Programmed |
| PE | SALESTAX-MEASURE | \$ 66 | | | | | | \$ 66 |
| ROW | SALESTAX-MEASURE | \$ 101 | | | | | | \$ 101 |
| CON | CMAQ | | \$ 250 | | | | | \$ 250 |
| Total Pr | ogrammed Funding: | \$ 167 | \$ 250 | | | | | \$ 417 |

TIP ID: **SON110054** County: Sonoma System: Local Road RTP ID: 22423 CTIPS ID: 20600005530

Sponsor: Healdsburg Implementing Agency: Healdsburg

Project Name: Healdsburg Pedestrian Safety and Access Improvmnts

Description: In Healdsburg: Install pedestrian safety crossing improvements adjacent to high school on Powell Ave. Install ADA

improvements connecting high school and junior high school to library (Powell Ave, Prince St, Piper St).

Air Quality Exempt Code: 3.02 - EXEMPT (40 CFR 93.126) - Bicycle and pedestrian facilities

Route: Post Mile From: Post Mile To: Toll Credits:

| | All funding in thousands of dollars | | | | | | | |
|--------------------------------|-------------------------------------|-------------|------------|------------|------------|------------|--------------|------------------|
| Phase | Fund Source | Prior Years | FY 2016/17 | FY 2017/18 | FY 2018/19 | FY 2019/20 | Future Years | Total Programmed |
| PE | OTHER LOCAL | \$ 65 | | | | | | \$ 65 |
| ROW | OTHER LOCAL | \$ 20 | | | | | | \$ 20 |
| CON | CMAQ | | \$ 203 | | | | | \$ 203 |
| CON | OTHER LOCAL | | \$ 51 | | | | | \$ 51 |
| Total Programmed Funding: \$85 | | \$ 254 | | | | | \$ 339 | |

Sonoma County

Bike/Pedestrian Projects

TIP ID: **SON130007** County: Sonoma System: Local Road RTP ID: 240651 CTIPS ID: 20600005679

Sponsor: Rohnert Park Implementing Agency: Rohnert Park

Project Name: Rohnert Park Streetscape and Pedestrian Imps

Description: Rohnert Park: At Various locations in the Central Rohnert Park PDA: Install pedestrian and bike facility improvements

Air Quality Exempt Code: 3.02 - EXEMPT (40 CFR 93.126) - Bicycle and pedestrian facilities

Route: Post Mile From: Post Mile To: Toll Credits: \$57,350

| | All funding in thousands of | dollars | | | | | | |
|----------|-----------------------------|-------------|------------|------------|------------|------------|--------------|------------------|
| Phase | Fund Source | Prior Years | FY 2016/17 | FY 2017/18 | FY 2018/19 | FY 2019/20 | Future Years | Total Programmed |
| PE | SALESTAX-MEASURE | \$ 120 | | | | | | \$ 120 |
| CON | CMAQ | | \$ 500 | | | | | \$ 500 |
| Total Pr | ogrammed Funding: | \$ 120 | \$ 500 | | | | | \$ 620 |

TIP ID: **SON130006** County: Sonoma System: Local Road RTP ID: 240651 CTIPS ID: 20600005588

Sponsor: Santa Rosa Implementing Agency: Santa Rosa

Project Name: Downtown Santa Rosa Streetscape

Description: Santa Rosa: Third St between Morgan and B St: Implement pedestrian improvements to channelize pedestrians to use the

north side of Thrid Street at Morgan STreet and at B Street; On Santa Rosa Avenue at Mill Street: install traffic signal

Air Quality Exempt Code: 5.02 - EXEMPT (40 CFR 93.127) - Intersection signalization projects at individual intersections Route: Post Mile From: Post Mile To: Toll Credits:

All funding in thousands of dollars Prior Years FY 2016/17 FY 2017/18 FY 2018/19 FY 2019/20 Future Years Total Programmed Phase Fund Source PF CMAO \$ 126 \$ 126 PE OTHER LOCAL \$ 17 \$ 17 CON CMAQ \$ 234 \$ 234 OTHER LOCAL CON \$ 77 \$ 77 CON RIP \$ 353 \$ 353 Total Programmed Funding: \$ 807 \$ 807

TIP ID: **SON150003** County: Sonoma System: Local Road RTP ID: 240651 CTIPS ID: 20600005869

Sponsor: Santa Rosa Implementing Agency: Santa Rosa

Project Name: Jennings Ave Bike & Ped RR Crossing Corridor

Description: In Santa Rosa: At Jennings Ave and SMART railroad tracks: Construct a bicycle and pedestrian crossing and develop a Safe

Routes to School service program focusing on education and awareness for the Helen Lehman Elementary School

Air Quality Exempt Code: 3.02 - EXEMPT (40 CFR 93.126) - Bicycle and pedestrian facilities

Route: Post Mile From: Post Mile To: Toll Credits:

| Phase | All funding in thousand Fund Source | ds of dollars Prior Years | FY 2016/17 | FY 2017/18 | FY 2018/19 | FY 2019/20 | Future Years | Total Programmed |
|----------|--|----------------------------|------------|------------|------------|------------|--------------|------------------|
| PE | OTHER LOCAL | \$ 183 | | | | | | \$ 183 |
| CON | OTHER LOCAL | | \$ 1,578 | | | | | \$ 1,578 |
| Total Pr | ogrammed Funding: | \$ 183 | \$ 1,578 | | | | | \$ 1,761 |

TIP ID: **SON130014** County: Sonoma System: Local Road RTP ID: 240561 CTIPS ID: 20600005590

Sponsor: Sonoma County Implementing Agency: Sonoma County

Project Name: Sonoma County - Safe Routes to School Program

Description: Sonoma County: Countywide: Comprehensive safe routes to school program to shift mode away from single family vehicular

trips to bicycle/pedestrian/carpooling.

Air Quality Exempt Code: 4.02 - EXEMPT (40 CFR 93.126) - Grants for training and research programs

Route: Post Mile From: Post Mile To: Toll Credits:

| | All funding in thousan | ids of dollars | | | | | | |
|----------|------------------------|----------------|------------|------------|------------|------------|--------------|------------------|
| Phase | Fund Source | Prior Years | FY 2016/17 | FY 2017/18 | FY 2018/19 | FY 2019/20 | Future Years | Total Programmed |
| CON | OTHER LOCAL | \$ 179 | | | | | | \$ 179 |
| CON | STP | \$ 1,379 | | | | | | \$ 1,379 |
| Total Pr | ogrammed Funding: | \$ 1,558 | | | | | | \$ 1,558 |

TIP ID: **SON150011** County: Sonoma System: Local Road RTP ID: 240561 CTIPS ID: 20600005953

Sponsor: Sonoma County Implementing Agency: Sonoma County

Project Name: Sonoma SRTS High School Pilot

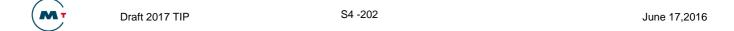
Description: In Sonoma County: Countywide: Safe routes to school high school pilot program to shift mode away from single family

vehicular trips to bicycle/pedestrian/carpooling/bussing.

Air Quality Exempt Code: 4.02 - EXEMPT (40 CFR 93.126) - Grants for training and research programs

Route: Post Mile From: Post Mile To: Toll Credits: \$100,018

| | All funding in thousand | ds of dollars | | | | | | |
|---------------------------------|-------------------------|---------------|------------|------------|------------|------------|--------------|------------------|
| Phase | Fund Source | Prior Years | FY 2016/17 | FY 2017/18 | FY 2018/19 | FY 2019/20 | Future Years | Total Programmed |
| CON | ATP-REG | \$ 872 | | | | | | \$ 872 |
| Total Programmed Funding: \$872 | | | | | | | \$ 872 | |



Sonoma County

Bike/Pedestrian Projects

TIP ID: **SON070008** County: Sonoma System: Local Road RTP ID: 240651 CTIPS ID: 20600003981

Sponsor: Sonoma County Regional Parks Implementing Agency: Sonoma County Regional Parks

Project Name: Bodega Bay Trail Segments 1B and 1C

Description: Bodega Bay: Segments 1B and 1C parallel to Highway 1 from Salmon Creek Village to the southwest boundary; Construct

bicycle and Pedestrian Trail (TLC Project).

Air Quality Exempt Code: 3.02 - EXEMPT (40 CFR 93.126) - Bicycle and pedestrian facilities

Route: 1 Post Mile From: Post Mile To: Toll Credits:

| | All funding in thousand | ds of dollars | | | | | | |
|----------|-------------------------|---------------|------------|------------|------------|------------|--------------|------------------|
| Phase | Fund Source | Prior Years | FY 2016/17 | FY 2017/18 | FY 2018/19 | FY 2019/20 | Future Years | Total Programmed |
| ENV | OTHER LOCAL | \$ 19 | | | | | | \$ 19 |
| PSE | OTHER LOCAL | \$ 100 | | | | | | \$ 100 |
| CON | OTHER LOCAL | \$ 698 | | | | | | \$ 698 |
| Total Pr | ogrammed Funding: | \$ 817 | | | | | | \$ 817 |

TIP ID: **SON110050** County: Sonoma System: Local Road RTP ID: 22423 CTIPS ID: 20600005467

Sponsor: Sonoma County Regional Parks Implementing Agency: Sonoma County Regional Parks

Project Name: Central Sonoma Valley Trail

Air Quality Exempt Code:

Description: In the unincorporated area of Sonoma County, construct 0.42 miles of a Class I bike trail. 1)Larson Park to Flowery

Elementary School and 2) along Verano Avenue from Sonoma Creek to Main Street. at Code: 3.02 - EXEMPT (40 CFR 93.126) - Bicycle and pedestrian facilities

Route: Post Mile From: Post Mile To: Toll Credits:

| | All funding in thousar | nds of dollars | | | | | | |
|----------|------------------------|----------------|------------|------------|------------|------------|----------------------------|--------|
| Phase | Fund Source | Prior Years | FY 2016/17 | FY 2017/18 | FY 2018/19 | FY 2019/20 | Future Years Total Program | nmed |
| PE | CMAQ | \$ 160 | | | | | | \$ 160 |
| PE | OTHER LOCAL | \$ 40 | | | | | | \$ 40 |
| CON | CMAQ | | \$ 340 | | | | | \$ 340 |
| CON | OTHER LOCAL | | \$ 85 | | | | | \$ 85 |
| Total Pr | ogrammed Funding: | \$ 200 | \$ 425 | | | | | \$ 625 |

TIP ID: **SON130003** County: Sonoma System: Local Road RTP ID: 240651 CTIPS ID: 20600005634

Sponsor: Windsor Implementing Agency: Windsor

Project Name: Jaguar Way/Windsor Road Bicycle /Ped Improvements

Description: In Windsor: Around the intersection of Jaguar Way and Windsor Road, the entrance to Windsor High School: Install a traffic

signal and construct approximately 300 feet of Class II bicycle lanes and sidewalk.

Air Quality Exempt Code: 5.02 - EXEMPT (40 CFR 93.127) - Intersection signalization projects at individual intersections Route: Post Mile From: Post Mile To: Toll Credits:

| | All funding in thousand | ds of dollars | | | | | | |
|----------|-------------------------|---------------|------------|------------|------------|------------|--------------|------------------|
| Phase | Fund Source | Prior Years | FY 2016/17 | FY 2017/18 | FY 2018/19 | FY 2019/20 | Future Years | Total Programmed |
| PE | CMAQ | \$ 108 | | | | | | \$ 108 |
| PE | OTHER LOCAL | \$ 80 | | | | | | \$ 80 |
| CON | CMAQ | \$ 522 | | | | | | \$ 522 |
| CON | OTHER LOCAL | \$ 688 | | | | | | \$ 688 |
| Total Pr | rogrammed Funding: | \$ 1,398 | | | | | | \$ 1,398 |

TIP ID: **SON130012** County: Sonoma System: Local Road RTP ID: 240651 CTIPS ID: 20600005617

Sponsor: Windsor Implementing Agency: Windsor

Project Name: Conde Ln/Johnson St Pedestrian Improvements

Description: In Town of Windsor: At the intersection of Conde Lane and Johnson Street: Realign intersection to eliminate stop signs on

Conde Lane. Johnson Street becomes right in and right out only. Add RRFB crossing on Conde Lane to improve pedestrian

safety.

Air Quality Exempt Code: 5.02 - EXEMPT (40 CFR 93.127) - Intersection signalization projects at individual intersections Route: Post Mile From: Post Mile To: Toll Credits:

| Phase | All funding in thousand Fund Source | s of dollars Prior Years | FY 2016/17 | FY 2017/18 | FY 2018/19 | FY 2019/20 | Future Years | Total Programmed |
|----------|--|-----------------------------|------------|------------|------------|------------|--------------|------------------|
| PE | OTHER LOCAL | \$ 83 | | | | | | \$ 83 |
| CON | CMAQ | | \$ 432 | | | | | \$ 432 |
| CON | OTHER LOCAL | | \$ 90 | | | | | \$ 90 |
| Total Pr | ogrammed Funding: | \$ 83 | \$ 522 | | | | | \$ 605 |

Sonoma County

Bike/Pedestrian Projects

TIP ID: **SON130013** County: Sonoma System: Local Road RTP ID: 240651 CTIPS ID: 20600005655

Sponsor: Windsor Implementing Agency: Windsor

Project Name: Bell Rd/Market St/Windsor River Rd Ped Improvement

Description: In Windsor: At the intersection of Bell Road-Market Street and Windsor River Road: Install a traffic signal and install

pedestrian and bicycle signal equipment.

Air Quality Exempt Code: 5.02 - EXEMPT (40 CFR 93.127) - Intersection signalization projects at individual intersections Route: Post Mile From: Post Mile To: Toll Credits:

| Phase | All funding in thousand Fund Source | ls of dollars Prior Years | FY 2016/17 | FY 2017/18 | FY 2018/19 | FY 2019/20 | Future Years | Total Programmed |
|----------|-------------------------------------|------------------------------|------------|------------|------------|------------|--------------|------------------|
| PE | OTHER LOCAL | \$ 83 | | | | | | \$ 83 |
| CON | CMAQ | | \$ 410 | | | | | \$ 410 |
| CON | OTHER LOCAL | | \$ 222 | | | | | \$ 222 |
| Total Pr | ogrammed Funding: | \$ 83 | \$ 632 | | | | | \$ 716 |

TIP ID: SON170001 County: Sonoma System: Local Road RTP ID: 240667 CTIPS ID: null

Sponsor: Windsor Implementing Agency: Windsor

Project Name: Windsor River Road/Windsor Road/NWPRR Intersection

Description: In Windsor: Windsor River Road/Windsor Road/SMART intersection: Rail crossing safety improvements, multi-use path,

pedestrian and vehicle traffic improvements.

Air Quality Exempt Code: 1.01 - EXEMPT (40 CFR 93.126) - Railroad/highway crossing

Route: Post Mile From: Post Mile To: Toll Credits:

| | All funding in thousand | ds of dollars | | | | | | |
|----------|---------------------------------|---------------|------------|------------|------------|------------|--------------|------------------|
| Phase | Fund Source | Prior Years | FY 2016/17 | FY 2017/18 | FY 2018/19 | FY 2019/20 | Future Years | Total Programmed |
| PSE | OTHER LOCAL | \$ 200 | | | | | | \$ 200 |
| CON | OTHER LOCAL | | | | \$ 2,000 | | | \$ 2,000 |
| CON | RTP-LRP | | | | | | \$ 6,600 | \$ 6,600 |
| Total Pr | Total Programmed Funding: \$200 | | | | \$ 2,000 | \$ 6,600 | \$ 8,800 | |



Draft 2017 TIP S4 -204 June 17,2016

Various County



Various County

State Highway Projects

TIP ID: VAR170002 County: Various System: State Highway RTP ID: 240746 CTIPS ID: null

Sponsor: Caltrans Implementing Agency: Caltrans

Project Name: GL: Highway Safety Improvement Program

Description: GL: Safety Imprv - Highway Safety Improvement Program. Projects are consistent with 40 CFR Part 93.126 Exempt Tables 2

and Table 3 categories.

Air Quality Exempt Code: 1.06 - EXEMPT (40 CFR 93.126) - Highway Safety Improvement Program implementation

Route: Post Mile From: Post Mile To: Toll Credits: \$492,292

| | All funding in thousands of | of dollars | | | | | | |
|----------|-----------------------------|-------------|------------|------------|------------|------------|--------------|------------------|
| Phase | Fund Source | Prior Years | FY 2016/17 | FY 2017/18 | FY 2018/19 | FY 2019/20 | Future Years | Total Programmed |
| CON | HSIP | | \$ 11,468 | \$ 11,319 | | | | \$ 22,787 |
| CON | OTHER LOCAL | | \$ 810 | \$ 934 | | | | \$ 1,743 |
| Total Pr | ogrammed Funding: | | \$ 12,278 | \$ 12,253 | | | | \$ 24,530 |

TIP ID: VAR170004 County: Various System: State Highway RTP ID: 240745 CTIPS ID: null

Sponsor: Caltrans Implementing Agency: Caltrans

Project Name: GL: Pavement Resurfacing/Rehab SHS - Highway Maint

Description: GL: Pavement Resurf/Rehab State Highway System - Highway Maintenance. Projects are consistent with 40 CFR Part

93.126 Exempt Tables 2 and Table 3 categories - Pavement resurfacing and/or rehabilitation.

Air Quality Exempt Code: 1.10 - EXEMPT (40 CFR 93.126) - Pavement resurfacing and/or rehabilitation

Route: Post Mile From: Post Mile To: Toll Credits: \$1,818,454

| | All funding in thousands of | dollars | | | | | | |
|---------------------------|-----------------------------|-------------|------------|------------|------------|------------|--------------|------------------|
| Phase | Fund Source | Prior Years | FY 2016/17 | FY 2017/18 | FY 2018/19 | FY 2019/20 | Future Years | Total Programmed |
| CON | SHA | | \$ 15,854 | | | | | \$ 15,854 |
| Total Programmed Funding: | | \$ 15,854 | | | | | \$ 15,854 | |

TIP ID: VAR170005 County: Various System: State Highway RTP ID: 240745 CTIPS ID: null

Sponsor: Caltrans Implementing Agency: Caltrans

Project Name: GL: Safety Improvements - SHOPP Mobility Program

Description: Regionwide: Various Locations: Projects are consistent with 40 CFR Part 93.126 Exempt Tables 2 and Table 3 categories

Air Quality Exempt Code: 1.07 - EXEMPT (40 CFR 93.126) - Traffic control devices and operating assistance other than signalization

projects

Route: Post Mile From: Post Mile To: Toll Credits: \$7,680,885

| | All funding in thousands of o | dollars | | | | | | |
|----------|-------------------------------|-------------|------------|------------|------------|------------|--------------|------------------|
| Phase | Fund Source | Prior Years | FY 2016/17 | FY 2017/18 | FY 2018/19 | FY 2019/20 | Future Years | Total Programmed |
| CON | AC | | | \$ 27,383 | \$ 1,189 | \$ 38,393 | | \$ 66,965 |
| Total Pr | Total Programmed Funding: | | | \$ 27,383 | \$ 1,189 | \$ 38,393 | | \$ 66,965 |

TIP ID: VAR170006 County: Various System: State Highway RTP ID: 240745 CTIPS ID: null Sponsor: Caltrans

Project Name: GL: Pavement Resurf./Rehab - SHOPP Roadway Presv.

Description: Regionwide: Various Locations: Projects consistent with 40CFR93.126 Exempt Tables 2 categories - Pavement resurfacing

and/or rehabilitation, Emergency relief (23 U.S.C. 125), Widening narrow pavements or reconstructing bridges (no additional

Toll Credits:

\$ 39,223,501

June 17,2016

travel lanes)

Air Quality Exempt Code: 1.10 - EXEMPT (40 CFR 93.126) - Pavement resurfacing and/or rehabilitation

Route: Post Mile From: Post Mile To: Toll Credits: \$58,490,232

| | All funding in thousand | s of dollars | | | | | | |
|---------------------------|-------------------------|--------------|------------|------------|------------|------------|--------------|------------------|
| Phase | Fund Source | Prior Years | FY 2016/17 | FY 2017/18 | FY 2018/19 | FY 2019/20 | Future Years | Total Programmed |
| CON | AC | | \$ 98,766 | \$ 23,082 | \$ 162,537 | \$ 225,556 | | \$ 509,941 |
| Total Programmed Funding: | | | \$ 98,766 | \$ 23,082 | \$ 162,537 | \$ 225,556 | | \$ 509,941 |

TIP ID: VAR170007 County: Various System: State Highway RTP ID: 240745 CTIPS ID: null

Sponsor: Caltrans Implementing Agency: Caltrans

Project Name: GL: Safety Imprv. - SHOPP Collision Reduction

Description: Regionwide: Various Locations: Projects are consistent with 40 CFR Part 93.126 Exempt Tables 2 and Table 3 categories

Air Quality Exempt Code: 1.09 - EXEMPT (40 CFR 93.126) - Guardrails, median barriers, crash cushions Route: Post Mile From: Post Mile To:

All funding in thousands of dollars FY 2016/17 FY 2017/18 FY 2018/19 FY 2019/20 Phase Fund Source Future Years Total Programmed CON \$ 95,568 \$ 128,781 \$ 97,716 \$ 19,901 \$ 341.966 AC Total Programmed Funding: \$ 95,568 \$ 128,781 \$ 97,716 \$ 19,901 \$ 341 966



Various County

State Highway Projects

TIP ID: VAR170008 County: Various System: State Highway RTP ID: 240745 CTIPS ID: null

Sponsor: Caltrans Caltrans Implementing Agency:

Project Name: GL: Emergency Repair - SHOPP Emergency Response

Regionwide: Various Locations: Projects are consistent with 40 CFR Part 93.126 Exempt Tables 2 categories Description:

4.13 - EXEMPT (40 CFR 93.126) - Repair of damage caused by natural disasters, civil unrest, or terrorist acts, Air Quality Exempt Code:

except projects involving substantial functional, locational or capacity changes

Post Mile To: Toll Credits: \$13,769,735 Route: Post Mile From:

All funding in thousands of dollars FY 2016/17 FY 2017/18 FY 2018/19 FY 2019/20 Future Years Total Programmed Phase Fund Source CON \$ 34,319 \$ 85,731 \$ 120,050 AC \$ 120 050 Total Programmed Funding: \$ 34,319 \$ 85,731

TIP ID: VAR170009 County: Various System: State Highway RTP ID: 240745 CTIPS ID: null

Sponsor: Caltrans Implementing Agency: Caltrans

Post Mile To:

Project Name: GL: Safety Improvements - SHOPP Mandates

Post Mile From:

Description: Regionwide: Various Locations: Projects are consistent with 40 CFR Part 93.126 Exempt Tables 2 and Table 3 categories

Air Quality Exempt Code: 3.02 - EXEMPT (40 CFR 93.126) - Bicycle and pedestrian facilities

\$ 9,978

All funding in thousands of dollars Phase FY 2016/17 FY 2017/18 FY 2018/19 FY 2019/20 Future Years Total Programmed Fund Source CON \$ 9,978 \$ 11,676 \$11,340 \$ 16,890 \$ 49,884 AC \$ 16,890 \$49.884

Toll Credits:

Toll Credits:

\$5,721,695

\$31,669,129

TIP ID: VAR170010 County: System: State Highway RTP ID: 240745 CTIPS ID: null

\$11,340

Implementing Agency: Sponsor: Caltrans Caltrans

\$11,676

Project Name: GL: Bridge Rehab and Reconstruction - SHOPP

Regionwide: Various Locations: Projects are consistent with 40 CFR Part 93.126 Exempt Tables 2 categories - Widening Description:

narrow pavements orreconstructing bridges (no additional travel lanes).

Post Mile To:

Air Quality Exempt Code: 1.19 - EXEMPT (40 CFR 93.126) - Widening narrow pavements or reconstructing bridges (no additional travel lanes)

Post Mile From:

All funding in thousands of dollars Prior Years FY 2016/17 FY 2017/18 FY 2018/19 FY 2019/20 Phase Future Years Total Programmed Fund Source \$ 42,839 \$ 109,808 \$ 73,749 CON AC \$ 49.708 \$ 276.104 \$ 276,104 Total Programmed Funding: \$ 42.839 \$ 109.808 \$ 49.708 \$ 73,749

TIP ID: VAR170011 System: State Highway RTP ID: 240745 CTIPS ID: County: null

Implementing Agency: Sponsor: Caltrans Caltrans

Project Name: GL: Shoulder Imprv - SHOPP Roadside Preservation

Description: Regionwide: Various Locations: Projects are consistent with 40 CFR Part 93.126 Exempt Tables 2 categories -

Fencing, Safety roadside rest areas

4.09 - EXEMPT (40 CFR 93.126) - Plantings, landscaping, etc. Air Quality Exempt Code:

Route: Post Mile From: Post Mile To: Toll Credits: \$ 642,320

All funding in thousands of dollars FY 2016/17 FY 2017/18 Total Programmed Phase FY 2018/19 FY 2019/20 Future Years Fund Source Prior Years CON \$ 5.600 \$ 5.600 \$ 5 600 Total Programmed Funding: \$ 5,600

Route:

Route:

Total Programmed Funding:

S4 -206 Draft 2017 TIP June 17,2016

Various County

Local Road Projects

TIP ID: VAR170012 County: Various System: Local Road RTP ID: 240748 CTIPS ID: null

Sponsor: Caltrans Implementing Agency: Caltrans

Project Name: GL: Bridge Rehab/Recon. - Local Hwy Bridge Program

Description: GL: Local Bridge Rehab/Recon. - Local Highway Bridge Program(HBP) or Highway Bridge Replacement and Rehabilitation

(HBRR). Projects are consistent with 40 CFR Part 93.126 Exempt Tables 2 categories.

Air Quality Exempt Code: 1.19 - EXEMPT (40 CFR 93.126) - Widening narrow pavements or reconstructing bridges (no additional travel

lanes)

Route: Post Mile From: Post Mile To: Toll Credits: \$10,573,849 All funding in thousands of dollars FY 2016/17 FY 2018/19 FY 2019/20 Phase FY 2017/18 Future Years Fund Source Total Programmed CON AC \$ 14,579 \$ 14,579 \$ 598 BR-SEISMIC CON \$ 51 \$ 4,232 \$ 4,948 \$ 67 \$ 227,486 CON HBP \$ 16,592 \$ 33,303 \$ 26,973 \$ 67,874 \$ 372,228 \$ 21,001 CON OTHER LOCAL \$ 1,310 \$ 5,664 \$ 687 \$ 2,507 \$ 31,168 Total Programmed Funding: \$ 17,902 \$ 53,613 \$ 27,711 \$ 74,613 \$ 249,085 \$ 422,923



Draft 2017 TIP S4 -207 June 17,2016

Various County Local Road Projects

The page left Intentionally blank



Various County

Bike/Pedestrian Projects

TIP ID: VAR150003 County: Various System: Public Lands/Trails RTP ID: 240727 CTIPS ID: 2060000660

Sponsor: Caltrans Implementing Agency: Caltrans

Project Name: GL: Bike and Ped Facilities - Fed Discretionary

Description: Regionwide: Projects are consistent with 40 CFR Part 93.126 Exempt Tables 2 categories - Bicycle and pedestrian facilities

(both motorized and Non-motorized)

Air Quality Exempt Code: 3.02 - EXEMPT (40 CFR 93.126) - Bicycle and pedestrian facilities

Route: Post Mile From: Post Mile To: Toll Credits:

| | All funding in thousands of | dollars | | | | | | |
|----------|-----------------------------|-------------|------------|------------|------------|------------|--------------|------------------|
| Phase | Fund Source | Prior Years | FY 2016/17 | FY 2017/18 | FY 2018/19 | FY 2019/20 | Future Years | Total Programmed |
| CON | OTHER FEDERAL | | | \$ 1,771 | | | | \$ 1,771 |
| CON | OTHER LOCAL | | | \$ 229 | | | | \$ 229 |
| Total Pr | ogrammed Funding: | | | \$ 2.000 | | | | \$ 2,000 |

TIP ID: VAR170001 County: Various System: Local Road RTP ID: 240747 CTIPS ID: 20600006062

Sponsor: Caltrans Implementing Agency: Caltrans

Project Name: GL: Safety Improvements - SRTS

Description: GL: Projects are consistent with 40 CFR Part 93.126 Exempt Tables 2 and Table 3 categories - Shoulder imprvmts,

increasing sight dist, traffic control devices, signals, Pavement marking, Lighting imprvmts, bicycle and pedestrian imprvmts

Air Quality Exempt Code: 3.02 - EXEMPT (40 CFR 93.126) - Bicycle and pedestrian facilities

Route: Post Mile From: Post Mile To: Toll Credits:

| | All funding in thousand | s of dollars | | | | | | |
|--------------------------------|-------------------------|--------------|------------|------------|------------|------------|--------------|------------------|
| Phase | Fund Source | Prior Years | FY 2016/17 | FY 2017/18 | FY 2018/19 | FY 2019/20 | Future Years | Total Programmed |
| CON | SRTS | \$ 42 | \$ 538 | | | | | \$ 580 |
| Total Programmed Funding: \$42 | | \$ 538 | | | | | \$ 580 | |



Draft 2017 TIP S4 -209 June 17,2016

Various County

Bike/Pedestrian Projects

The page left Intentionally blank



Various County

Public Land and Trail Projects

TIP ID: VAR150002 County: Various System: Public Lands/Trails RTP ID: 240727 CTIPS ID: 20600006059

Sponsor: Caltrans Implementing Agency: Caltrans

Project Name: GL: Pavement Resurf and/or Rehab-Fed Discretionary

Description: Regionwide: Projects are consistent with 40 CFR Part 93.126 Exempt Tables 2 categories - Pavement resurfacing and/or

rehabilitation

Air Quality Exempt Code: 1.10 - EXEMPT (40 CFR 93.126) - Pavement resurfacing and/or rehabilitation

Route: Post Mile From: Post Mile To: Toll Credits:

| | All funding in thousands | of dollars | | | | | | |
|-----------------------------------|--------------------------|-------------|------------|------------|------------|------------|--------------|------------------|
| Phase | Fund Source | Prior Years | FY 2016/17 | FY 2017/18 | FY 2018/19 | FY 2019/20 | Future Years | Total Programmed |
| CON | OTHER FEDERAL | \$ 6,600 | | \$ 4,426 | | | | \$ 11,026 |
| CON | OTHER LOCAL | | | \$ 574 | | | | \$ 574 |
| Total Programmed Funding: \$6,600 | | | \$ 5,000 | | | | \$ 11,600 | |



Draft 2017 TIP S4 -211 June 17,2016

Various County

Public Land and Trail Projects

The page left Intentionally blank



Multiple Counties



Multiple Counties

State Highway Projects

TIP ID: REG090003 County: Regional System: State Highway RTP ID: 230419 CTIPS ID: 20600004328

Sponsor: Metropolitan Transportation Commission (MTC)

Implementing Agency: Caltrans

\$ 7,164

\$ 3,300

\$ 332 826

\$1,273,170

\$ 51 586

Toll Credits:

Project Name: Freeway Performance Initiative (FPI)

Description: Regionwide: Design, implement and maintain ramp metering, Traffic Operation Systems (TOS), and other Freeway

Performance Initiative (FPI) projects on major congested freeways throughout the region.

Air Quality Exempt Code: NON-EXEMPT

Post Mile From: Post Mile To: Toll Credits: Route: \$ 15,595,876 All funding in thousands of dollars FY 2016/17 FY 2017/18 FY 2018/19 FY 2019/20 Future Years Total Programmed Phase Fund Source Prior Years PE \$ 2.650 \$2,650 PE CMAO \$ 2,705 \$ 50,903 \$ 53 608 PE OTHER LOCAL \$ 5,963 \$5,963 PE \$ 3,480 STP \$ 12.087 \$ 8.607 ROW-CT OTHER LOCAL \$ 130 \$ 130 ROW \$ 380 AC \$ 380 CMAO \$ 100 ROW \$ 360 \$ 460 OTHER LOCAL ROW \$ 38 \$ 38 CON-CT OTHER LOCAL \$ 5.746 \$5,746 CON-CT PROP \$ 8.957 \$ 8,957 CON-CT STP \$ 2,263 \$ 2.263 AB1171-AB144 CON \$ 1.000 \$1,000 CON AC \$ 57,745 \$ 57,745 CMAQ \$ 9.834 CON \$ 27,005 \$ 36.839 CON FED-DISC \$ 2.000 \$ 2,000 CON OTHER LOCAL \$ 11,366 \$11.366 CON PROP \$ 56,000 \$ 56,000 CON RIP \$ 700 \$ 700 CON RTP-LRP \$ 51,586 \$ 51 586 CON ST-CASH \$ 4,913 \$4,913 CON STP \$ 7,930 \$ 7 930

TIP ID: REG090044 County: Regional System: State Highway RTP ID: 230419 CTIPS ID: 20600004478

Sponsor: Metropolitan Transportation Commission (MTC) Implementing Agency: Metropolitan Transportation

Project Name: Incident Management Program

CON-CE CMAQ

Total Programmed Funding

CON-CE RIP

Route:

Description: Regionwide: Manage congestion by implementing strategies to enhance mobility and safety, and reduce the impacts of traffic

incidents, including advanced transportation management technologies and systems.

Post Mile To:

Air Quality Exempt Code: 1.07 - EXEMPT (40 CFR 93.126) - Traffic control devices and operating assistance other than signalization

projects
Post Mile From:

\$7,164

\$ 261,121

\$ 3,300

\$ 20,119

All funding in thousands of dollars Phase Prior Years FY 2016/17 FY 2017/18 FY 2018/19 FY 2019/20 Future Years Total Programmed Fund Source CMAQ PE \$7,300 \$ 7.300 OTHER LOCAL PE \$ 947 \$ 947 PE STP \$ 10,100 \$ 10,100 CMAQ \$ 10.840 CON \$ 10.840 CON OTHER LOCAL \$ 200 \$ 1,405 \$ 1,605 \$ 1,400 CON STF \$ 1 000 \$ 2,400 Total Programmed Funding: \$ 19.347 \$ 1.600 \$ 12,245 \$ 33,192

TIP ID: REG130003 County: Regional System: State Highway RTP ID: 230419 CTIPS ID: 20600005554

Sponsor: Metropolitan Transportation Commission - SAFE Implementing Agency: Metropolitan Transportation

Project Name: FSP and Call Box Program

Description: Regionwide: Manage congestion by preventing and/or addressing minor & major highway incidents/events including FSP and

Call Box.

Air Quality Exempt Code: 1.07 - EXEMPT (40 CFR 93.126) - Traffic control devices and operating assistance other than signalization

projects

Route: Post Mile From: Post Mile To: Toll Credits:

| | All funding in thousand | s of dollars | | | | | | |
|------------------------------------|-------------------------|--------------|------------|------------|------------|------------|--------------|------------------|
| Phase | Fund Source | Prior Years | FY 2016/17 | FY 2017/18 | FY 2018/19 | FY 2019/20 | Future Years | Total Programmed |
| CON | OTHER LOCAL | \$ 4,500 | \$ 2,000 | | | | | \$ 6,500 |
| CON | STP | \$ 14,462 | | | | | | \$ 14,462 |
| Total Programmed Funding: \$18,962 | | \$ 2,000 | | | | | \$ 20,962 | |



Multiple Counties

State Highway Projects

TIP ID: REG170002 County: Regional System: State Highway RTP ID: 230419 CTIPS ID: null

Sponsor: Metropolitan Transportation Commission (MTC) Implementing Agency: Metropolitan Transportation

Project Name: Transportation Management Systems

Description: Regionwide: Implement a collective approach to freeway operations and management, including field devices that monitor

travel conditions and disseminate information; response to freeway incidents; and central traffic management systems and

software

Air Quality Exempt Code: 1.07 - EXEMPT (40 CFR 93.126) - Traffic control devices and operating assistance other than signalization

rojects

Route: Post Mile From: Post Mile To: Toll Credits:

| | All funding in thousan | ds of dollars | | | | | | | |
|---------------------------|------------------------|---------------|------------|------------|------------|------------|----|-------------|------------------|
| Phase | Fund Source | Prior Years | FY 2016/17 | FY 2017/18 | FY 2018/19 | FY 2019/20 | Fu | uture Years | Total Programmed |
| CON | OTHER LOCAL | | \$ 3,000 | | | | | | \$ 3,000 |
| Total Programmed Funding: | | \$ 3,000 | | | | | | \$ 3,000 | |

TIP ID: REG170003 County: Regional System: State Highway RTP ID: 230550 CTIPS ID: null

Sponsor: Metropolitan Transportation Commission (MTC) Implementing Agency: Metropolitan Transportation

Project Name: 511 Carpool and Vanpool Programs

Description: Regional: Operate Carpool and Vanpool Programs

Air Quality Exempt Code: 3.01 - EXEMPT (40 CFR 93.126) - Continuation of ride-sharing and van-pooling promotion activities at current

levels

Route: Post Mile From: Post Mile To: Toll Credits:

| | All funding in thousands | of dollars | | | | | | |
|----------|---------------------------|-------------|------------|------------|------------|------------|--------------|------------------|
| Phase | Fund Source | Prior Years | FY 2016/17 | FY 2017/18 | FY 2018/19 | FY 2019/20 | Future Years | Total Programmed |
| CON | OTHER LOCAL | | | | \$ 2,900 | | | \$ 2,900 |
| CON | RTP-LRP | | | | | | \$ 16,400 | \$ 16,400 |
| Total Pr | Total Programmed Funding: | | | | \$ 2,900 | | \$ 16,400 | \$ 19,300 |



Draft 2017 TIP S4 -214 June 17,2016

Multiple Counties

Local Road Projects

TIP ID: REG090039 County: Regional System: Local Road RTP ID: 240740 CTIPS ID: 20600004462

Sponsor: Metropolitan Transportation Commission (MTC)

Implementing Agency: Metropolitan Transportation

June 17,2016

Project Name: Regional Streets and Roads Program

Description: Regionwide: Regional Streets and Roads Program including providing assistance to Bay Area agencies to implement &

maintain computerized pavement management system (PMS), implementing PTAP (Pavement Technical assistance

program), updating regional Needs

Air Quality Exempt Code: 4.03 - EXEMPT (40 CFR 93.126) - Planning activities conducted pursuant to titles 23 and 49 U.S.C

Route: Post Mile From: Post Mile To: Toll Credits:

| | All funding in thousands of dollars | | | | | | | |
|------------------------------------|-------------------------------------|-------------|------------|------------|------------|------------|--------------|------------------|
| Phase | Fund Source | Prior Years | FY 2016/17 | FY 2017/18 | FY 2018/19 | FY 2019/20 | Future Years | Total Programmed |
| CON | OTHER LOCAL | \$ 1,712 | \$ 247 | | | | | \$ 1,959 |
| CON | STP | \$ 13,200 | \$ 1,900 | | | | | \$ 15,100 |
| Total Programmed Funding: \$14,912 | | \$ 2,147 | | | | | \$ 17,059 | |

TIP ID: **REG090046** County: Regional System: Local Road RTP ID: 230419 CTIPS ID: 20600004498

Sponsor: Metropolitan Transportation Commission (MTC) Implementing Agency: Metropolitan Transportation

Project Name: Regional Arterial Operations & Signal Timing Prog

Description: Regional: Develop plans to guide arterial investments, and provide project management and traffic engineering/tech

assistance (including procuring traffic signal & comm. equipment and hardware/firmware for active traffic management

systems for arterials)

Air Quality Exempt Code: 1.07 - EXEMPT (40 CFR 93.126) - Traffic control devices and operating assistance other than signalization

projects

Post Mile From: Post Mile To: Toll Credits: Route: \$ 1,806,525 All funding in thousands of dollars FY 2016/17 FY 2017/18 FY 2018/19 FY 2019/20 Future Years Phase Prior Years Total Programmed Fund Source PE STP \$ 2.500 \$ 2.500 CON CMAQ \$ 10,750 \$ 10,750 CON OTHER LOCAL \$ 500 \$ 1,000 \$ 1 910 \$ 3.410 CON STP \$ 500 \$ 500 \$ 15,160 \$ 1.000 \$ 1.000 \$ 17,160 Total Programmed Funding:

TIP ID: **REG110010** County: Regional System: Local Road RTP ID: 230550 CTIPS ID: 20600004871

Sponsor: Metropolitan Transportation Commission (MTC) Implementing Agency: Bay Area Air Quality Management

Project Name: Regional Bicycle Sharing Program

Description: Regionwide: various locations: Implement a bikesharing program

Air Quality Exempt Code: 3.02 - EXEMPT (40 CFR 93.126) - Bicycle and pedestrian facilities

Route: Post Mile From: Post Mile To: Toll Credits: \$197,858

| | All funding in thousand | s of dollars | | | | | | |
|------------------------------------|-------------------------|--------------|------------|------------|------------|------------|--------------|------------------|
| Phase | Fund Source | Prior Years | FY 2016/17 | FY 2017/18 | FY 2018/19 | FY 2019/20 | Future Years | Total Programmed |
| PE | CMAQ | \$ 45 | | | | | | \$ 45 |
| PE | TFCA | \$ 155 | | | | | | \$ 155 |
| ROW | OTHER LOCAL | \$ 5 | | | | | | \$ 5 |
| ROW | TFCA | \$ 15 | | | | | | \$ 15 |
| CON | CMAQ | \$ 8,771 | | | | | | \$ 8,771 |
| CON | OTHER LOCAL | \$ 16,657 | | | | | | \$ 16,657 |
| CON | TFCA | \$ 1,493 | | | | | | \$ 1,493 |
| Total Programmed Funding: \$27,141 | | | | | | | \$ 27,141 | |

TIP ID: REG130005 County: Regional System: Local Road RTP ID: 21011 CTIPS ID: 20600005759

Sponsor: Metropolitan Transportation Commission (MTC) Implementing Agency: Metropolitan Transportation

Project Name: Transit Oriented Affordable Housing

Description: Bay Area Region: Establish a land acquisition and land banking financing fund to maximize the production of affordable

housing near transit stations

Air Quality Exempt Code: 4.02 - EXEMPT (40 CFR 93.126) - Grants for training and research programs

Route: Post Mile From: Post Mile To: Toll Credits:

All funding in thousands of dollars FY 2016/17 FY 2017/18 FY 2018/19 FY 2019/20 Fund Source Total Programmed Phase Prior Years **Future Years** CON MTC \$ 20.000 \$ 20,000 Total Programmed Funding: \$ 20,000 \$ 20,000



Multiple Counties

Local Road Projects

TIP ID: REG170001 County: Regional System: Local Road RTP ID: 22425 CTIPS ID: null

Sponsor: Metropolitan Transportation Commission (MTC) Implementing Agency: Metropolitan Transportation

Project Name: Regional Planning Activities and PPM - MTC

Description: Regional: Regional Planning Activities and Planning, Programming and Monitoring (PPM)

Air Quality Exempt Code: 4.03 - EXEMPT (40 CFR 93.126) - Planning activities conducted pursuant to titles 23 and 49 U.S.C

Route: Post Mile From: Post Mile To: Toll Credits:

| | All funding in thousands | of dollars | | | | | | |
|---------------------------|--------------------------|-------------|------------|------------|------------|------------|--------------|------------------|
| Phase | Fund Source | Prior Years | FY 2016/17 | FY 2017/18 | FY 2018/19 | FY 2019/20 | Future Years | Total Programmed |
| ENV | RIP | | \$ 632 | \$ 653 | \$ 676 | | | \$ 1,961 |
| PE | OTHER LOCAL | | | \$ 1,238 | | | | \$ 1,238 |
| PE | STP | | | \$ 9,555 | | | | \$ 9,555 |
| Total Programmed Funding: | | | \$ 632 | \$ 11,446 | \$ 676 | | | \$ 12,754 |



Draft 2017 TIP S4 -216 June 17,2016

Regional Project Listings

Regional Transportation Network Projects

Contra Costa County

TIP ID: CC-150013 County: Contra Costa System: Regional RTP ID: 94046 CTIPS ID: 20600005963

Sponsor: Contra Costa Transportation Authority (CCTA) Implementing Agency: Contra Costa Transportation Authority

Sponsor: Contra Costa Transportation Authority (CCTA)
Project Name: SR 4 Integrated Corridor Management

Description: Contra Costa County: Along SR 4 between I-80 in Hercules to the SR 4/SR 160 Interchange in the City of Antioch: Implement

Integrated Corridor Management along corridor.

Air Quality Exempt Code: NON-EXEMPT

Route: 4 Post Mile From: 0 Post Mile To: 31.0 Toll Credits:

| | All funding in thousands of o | dollars | | | | | | |
|----------|---------------------------------|-------------|------------|------------|------------|------------|--------------|------------------|
| Phase | Fund Source | Prior Years | FY 2016/17 | FY 2017/18 | FY 2018/19 | FY 2019/20 | Future Years | Total Programmed |
| PE | OTHER FEDERAL | \$ 200 | | | | | | \$ 200 |
| PE | SALESTAX-MEASURE | \$ 200 | | | | | | \$ 200 |
| PSE | SALESTAX-MEASURE | | \$ 200 | | | | | \$ 200 |
| CON | RTP-LRP | | | | | | \$ 14,750 | \$ 14,750 |
| Total Pr | Total Programmed Funding: \$400 | | \$ 200 | | | | \$ 14,750 | \$ 15,350 |



Draft 2017 TIP S4 -217 June 17,2016

Contra Costa County

The page left Intentionally blank



Regional Transportation Network Projects

Multiple Counties

TIP ID: REG090042 County: Regional System: Regional RTP ID: 230419 CTIPS ID: 20600004494

Sponsor: Metropolitan Transportation Commission (MTC) Implementing Agency: Metropolitan Transportation

Project Name: 511 Traveler Information

Description: Provides multimodal, accurate, reliable, and accessible traveler information on multiple dissemination platforms; serves as the

go-to source during major disruptions and emergencies; and supports MTC and partner initiatives.

Air Quality Exempt Code: 4.11 - EXEMPT (40 CFR 93.126) - Directional and informational signs

Route: Post Mile From: Post Mile To: Toll Credits: \$ 1,003,625

| | All funding in thousand | s of dollars | | | | | | |
|----------|------------------------------------|--------------|------------|------------|------------|------------|--------------|------------------|
| Phase | Fund Source | Prior Years | FY 2016/17 | FY 2017/18 | FY 2018/19 | FY 2019/20 | Future Years | Total Programmed |
| CON | CMAQ | \$ 24,070 | \$ 8,750 | | | | | \$ 32,820 |
| CON | OTHER LOCAL | \$ 10,790 | \$ 1,210 | | | | | \$ 12,000 |
| CON | STP | \$ 59,200 | | | | | | \$ 59,200 |
| Total Pr | Total Programmed Funding: \$94,060 | | \$ 9,960 | | | | | \$ 104,020 |

TIP ID: **REG090065** County: Regional System: Regional RTP ID: 230550 CTIPS ID: 20600004581 Sponsor: Metropolitan Transportation Commission (MTC) Implementing Agency: Bay Area Air Quality Management

Project Name: Climate Initiatives Program Public Education

Description: Climate Initiatives Program: Regionwide, community-based social marketing campaign & support for programs to encourage

sustainable transportation behavioral changes to reduce criteria pollutants and greenhouse gases including those relating to

SCS

Air Quality Exempt Code: 4.02 - EXEMPT (40 CFR 93.126) - Grants for training and research programs

Route: Post Mile From: Post Mile To: Toll Credits: \$149,110

| | All funding in thousands of dollars | | | | | | | |
|----------|-------------------------------------|-------------|------------|------------|------------|------------|--------------|------------------|
| Phase | Fund Source | Prior Years | FY 2016/17 | FY 2017/18 | FY 2018/19 | FY 2019/20 | Future Years | Total Programmed |
| PE | CMAQ | \$ 7,393 | | | | | | \$ 7,393 |
| PE | OTHER LOCAL | \$ 3,250 | | | | | | \$ 3,250 |
| CON | CMAQ | \$ 1,300 | \$ 400 | | | | | \$ 1,700 |
| CON | OTHER LOCAL | | \$ 52 | | | | | \$ 52 |
| Total Pr | Total Programmed Funding: \$11,943 | | \$ 452 | | | | | \$ 12,395 |

TIP ID: **REG110011** County: Regional System: Regional RTP ID: 230550 CTIPS ID: 20600004868

Sponsor: Metropolitan Transportation Commission (MTC) Implementing Agency: Metropolitan Transportation

Project Name: Electric Vehicle Funding Strategies

Description: Region-wide: Support the deployment of electric vehicles in the Bay Area including approaches such as infrastructure,

outreach, and other supportive strategies.

Air Quality Exempt Code: 2.06 - EXEMPT (40 CFR 93.126) - Construction or renovation of power, signal, and communications systems

Route: Post Mile From: Post Mile To: Toll Credits:

| | All funding in thousand | s of dollars | | | | | | |
|----------|------------------------------------|--------------|------------|------------|------------|------------|--------------|------------------|
| Phase | Fund Source | Prior Years | FY 2016/17 | FY 2017/18 | FY 2018/19 | FY 2019/20 | Future Years | Total Programmed |
| PE | OTHER LOCAL | \$ 25 | | | | | | \$ 25 |
| CON | OTHER LOCAL | \$ 308 | | | | | | \$ 308 |
| CON | TFCA | \$ 2,000 | | | | | | \$ 2,000 |
| Total Pr | Total Programmed Funding: \$ 2,333 | | | | | | | \$ 2,333 |



Draft 2017 TIP S4 -219 June 17,2016

The page left Intentionally blank



Bay Area State-Owned Toll Bridges

TIP ID: **REG130001** County: Regional System: Tollway RTP ID: 21013 CTIPS ID: 20600005360

Sponsor: Metropolitan Transportation Commission (MTC) Implementing Agency: Metropolitan Transportation

Project Name: Toll Bridge Maintenance

Description: Region-wide: Seven state-owned toll bridges: routine maintenance of bridge facilities

Air Quality Exempt Code: 1.19 - EXEMPT (40 CFR 93.126) - Widening narrow pavements or reconstructing bridges (no additional travel

lanes)

Route: Post Mile From: Post Mile To: Toll Credits:

| | All funding in thousands | of dollars | | | | | | |
|------------------------------------|--------------------------|-------------|------------|------------|------------|------------|--------------|------------------|
| Phase | Fund Source | Prior Years | FY 2016/17 | FY 2017/18 | FY 2018/19 | FY 2019/20 | Future Years | Total Programmed |
| CON | BT | \$ 48,000 | \$ 12,000 | \$ 12,000 | \$ 12,000 | \$ 12,000 | | \$ 96,000 |
| Total Programmed Funding: \$48,000 | | \$ 12,000 | \$ 12,000 | \$ 12,000 | \$ 12,000 | | \$ 96,000 | |

TIP ID: **REG130002** County: Regional System: Tollway RTP ID: 21013 CTIPS ID: 20600005317

Sponsor: Metropolitan Transportation Commission (MTC) Implementing Agency: Metropolitan Transportation

Project Name: Toll Bridge Rehabilitation Program

Description: Bay Area: On 7 state-owned toll bridges: Rehabilitation program

Air Quality Exempt Code: 1.19 - EXEMPT (40 CFR 93.126) - Widening narrow pavements or reconstructing bridges (no additional travel

anes)

Route: Post Mile From: Post Mile To: Toll Credits:

| | All funding in thousands | of dollars | | | | | | |
|-------------------------------------|--------------------------|-------------|------------|------------|------------|------------|--------------|------------------|
| Phase | Fund Source | Prior Years | FY 2016/17 | FY 2017/18 | FY 2018/19 | FY 2019/20 | Future Years | Total Programmed |
| CON | BT | \$ 632,092 | \$ 113,000 | \$ 60,000 | \$ 55,000 | \$ 32,000 | | \$ 892,092 |
| Total Programmed Funding: \$632,092 | | \$ 113,000 | \$ 60,000 | \$ 55,000 | \$ 32,000 | | \$ 892,092 | |



Draft 2017 TIP S4 -221 June 17,2016

Bay Area State-Owned Toll Bridges

The page left Intentionally blank



Golden Gate Bridge

TIP ID: MRN050018 County: Marin System: Tollway RTP ID: 21012 CTIPS ID: 20600003406

Sponsor: Golden Gate Bridge, Highway and Transit District Implementing Agency: Golden Gate Bridge, Highway and

Project Name: Golden Gate Bridge Seismic Retrofit, Phase 3B

Description: SF/Marin County: Golden Gate Bridge; Seismic retrofit of the Golden Gate Bridge - construction of suspension span, south

pier and fender.

Post Mile From:

Route:

Total Programmed Funding:

Air Quality Exempt Code: 1.19 - EXEMPT (40 CFR 93.126) - Widening narrow pavements or reconstructing bridges (no additional travel

lanes)

All funding in thousands of dollars FY 2016/17 FY 2017/18 FY 2018/19 FY 2019/20 Total Programmed Phase Prior Years Future Years Fund Source CON \$ 41,561 AC \$ 41.561 EARMARK CON \$ 37,500 \$1,948 \$39,448 CON HBP \$ 9,500 \$ 20,000 \$ 21,561 \$ 51,061 CON OTHER LOCAL \$5,182 \$ 5,182

Toll Credits:

Toll Credits:

\$ 137,252

TIP ID: MRN050019 County: Marin System: Tollway RTP ID: 240748 CTIPS ID: 20600003535

\$ 20,000

\$ 21,561

Sponsor: Golden Gate Bridge, Highway and Transit District Implementing Agency: Golden Gate Bridge, Highway and

\$51,061

Project Name: Golden Gate Bridge-Suicide Deterrent SafetyBarrier

\$ 37.500

Description: Golden Gate Bridge: Build suicide deterrent system. Including design & Environmental analysis, plus analysis of alternatives &

wind tunnel tests to ensure the feasibility of designs and build deterrent system. Project will be constructed in phases.

Air Quality Exempt Code: 1.03 - EXEMPT (40 CFR 93.126) - Safer non-Federal-aid system roads

\$7,130

Post Mile To:

Post Mile From: Post Mile To: Toll Credits: Route: All funding in thousands of dollars FY 2016/17 FY 2017/18 FY 2018/19 FY 2019/20 Phase Prior Years **Future Years** Total Programmed Fund Source ENV MTC \$ 1,850 \$1,850 OTHER LOCAL \$ 150 ENV \$ 150 OTHER LOCAL PSE \$ 5 000 \$ 5.000 CON \$ 57,000 \$ 57,000 \$ 20,000 CON HBP \$ 10,000 \$ 30,000 CON OTHER LOCAL \$5,000 \$5,000 OTHER STATE CON \$ 7,000 \$7,000 CON STP \$ 27,000 \$ 27,000 CON TOLLS \$ 20,000 \$ 20,000 \$ 153,000 \$ 20,000 \$ 27.000 Total Programmed Funding: \$ 106,000

TIP ID: MRN970016 County: Marin System: Tollway RTP ID: 21012 CTIPS ID: 20600000347 Sponsor: Golden Gate Bridge, Highway and Transit District Implementing Agency: Golden Gate Bridge, Highway and

Project Name: Golden Gate Bridge Seismic Retrofit, Ph: 1-3A

Description: San Francisco /Marin Counties: Golden Gate Bridge; Seismic retrofit of the Golden Gate Bridge - construction on north and

south approach viaducts, and Ft. Point Arch.

Post Mile To:

Air Quality Exempt Code: 1.19 - EXEMPT (40 CFR 93.126) - Widening narrow pavements or reconstructing bridges (no additional travel

lanes)
Post Mile From:

All funding in thousands of dollars FY 2016/17 FY 2017/18 FY 2018/19 FY 2019/20 Total Programmed Phase Fund Source Prior Years Future Years CON DBR \$79,269 \$79.269 CON EARMARK \$ 2,992 \$ 43,993 \$ 41.001 CON HBRR \$ 46,909 \$ 46.909 CON OTHER LOCAL \$ 748 \$ 71,986 \$71,238 CON RIP \$ 26,000 \$ 26,000 CON TCRF \$ 5,000 \$ 5.000 \$ 273.157 \$ 3.740 Total Programmed Funding \$ 269,417



Route:

Draft 2017 TIP S4 -223 June 17,2016

Golden Gate Bridge

The page left Intentionally blank



Regional Express Lane Network

TIP ID: ALA170006 County: Alameda System: Tollway RTP ID: 230668 CTIPS ID: null

Sponsor: Bay Area Infrastructure Financing Authority(BAIFA) Implementing Agency: Bay Area Infrastructure Financing

Project Name: ALA-880 Express Lanes

Description: In Alameda/Santa Clara Counties: On I-880 from Hegenberger to Dixon Landing (Southbound) and Dixon Landing to

Lewelling (Northbound); Convert HOV lanes to express lanes. Project also references RTP ID 240741

Air Quality Exempt Code: NON-EXEMPT

Route: 880 Post Mile From: Post Mile To: Toll Credits:

| | All funding in thousar | nds of dollars | | | | | | |
|----------|------------------------------------|----------------|------------|------------|------------|------------|--------------|------------------|
| Phase | Fund Source | Prior Years | FY 2016/17 | FY 2017/18 | FY 2018/19 | FY 2019/20 | Future Years | Total Programmed |
| ENV | TOLLS | \$ 6,900 | | | | | | \$ 6,900 |
| PE | TOLLS | \$ 12,500 | | | | | | \$ 12,500 |
| ROW | TOLLS | | \$ 1,500 | | | | | \$ 1,500 |
| CON | TOLLS | | \$ 57,000 | | | | | \$ 57,000 |
| Total Pr | Total Programmed Funding: \$19,400 | | \$ 58,500 | | | | | \$ 77,900 |

TIP ID: CC-130043 County: Contra Costa System: Tollway RTP ID: 230685 CTIPS ID: 20600005766

Sponsor: Bay Area Infrastructure Financing Authority(BAIFA) Implementing Agency: Bay Area Infrastructure Financing

Project Name: CC I-680 Southern Segment Express Lanes

Description: In Contra Costa County: On I-680 between Alcosta Boulevard and Livorna Road (northbound) and between Alcosta

Boulevard and Rudgear Road (southbound); Convert existing HOV lanes to express lanes.Multi-phased.

Air Quality Exempt Code: NON-EXEMPT

Route: 680 Post Mile From: Post Mile To: Toll Credits:

| | All funding in thousan | ds of dollars | | | | | | |
|----------|------------------------------------|---------------|------------|------------|------------|------------|--------------|------------------|
| Phase | Fund Source | Prior Years | FY 2016/17 | FY 2017/18 | FY 2018/19 | FY 2019/20 | Future Years | Total Programmed |
| ENV | TOLLS | \$ 3,369 | | | | | | \$ 3,369 |
| PE | TOLLS | \$ 6,472 | | | | | | \$ 6,472 |
| ROW | TOLLS | \$ 383 | | | | | | \$ 383 |
| CON | TOLLS | \$ 45,425 | | | | | | \$ 45,425 |
| Total Pr | Total Programmed Funding: \$55,649 | | | | | | | \$ 55,649 |

TIP ID: CC-170002 County: Contra Costa System: Tollway RTP ID: 240588 CTIPS ID: null

Sponsor: Bay Area Infrastructure Financing Authority(BAIFA) Implementing Agency: Contra Costa Transportation Authority

Project Name: CC-680 Northern Segment Express Lane - Southbound

Description: In Contra Costa County: On I-680 Southbound from Benicia-Martinez Toll Plaza to El Cerro; convert HOV to express lanes

and add/modify express lane elements. Project also references RTP ID 230685

Air Quality Exempt Code: NON-EXEMPT

Route: 680 Post Mile From: 25.0 Post Mile To: 8.0 Toll Credits:

| | All funding in thousand | ds of dollars | | | | | | |
|----------|-------------------------|---------------|------------|------------|------------|------------|--------------|------------------|
| Phase | Fund Source | Prior Years | FY 2016/17 | FY 2017/18 | FY 2018/19 | FY 2019/20 | Future Years | Total Programmed |
| ENV | BT | \$ 3,812 | | | | | | \$ 3,812 |
| PE | TOLLS | \$ 3,560 | | | | | | \$ 3,560 |
| ROW | TOLLS | | | \$ 1,004 | | | | \$ 1,004 |
| CON | RTP-LRP | | | | | | \$ 25,724 | \$ 25,724 |
| CON | TOLLS | | | \$ 2,000 | | | | \$ 2,000 |
| Total Pr | ogrammed Funding: | \$ 7,372 | | \$ 3,004 | | | \$ 25,724 | \$ 36,100 |

TIP ID: CC-170003 County: Contra Costa System: Tollway RTP ID: 240587 CTIPS ID: null

Sponsor: Bay Area Infrastructure Financing Authority(BAIFA) Implementing Agency: Contra Costa Transportation Authority

Project Name: CC-680 Northern Segment Express Lane - Northbound

Description: In Contra Costa County: On I-680 Northbound from Rudgear to Benicia-Martinez Bridge; convert HOV to express lanes, add

express lane elements and provide operational improvements. Project also references RTP ID 230685

Air Quality Exempt Code: NON-EXEMPT

Route: 680 Post Mile From: 25.0 Post Mile To: 8.0 Toll Credits:

| | All funding in thousands | of dollars | | | | | | |
|----------|--------------------------|-------------|------------|------------|------------|------------|--------------|------------------|
| Phase | Fund Source | Prior Years | FY 2016/17 | FY 2017/18 | FY 2018/19 | FY 2019/20 | Future Years | Total Programmed |
| ENV | OTHER LOCAL | | \$ 2,000 | | | | | \$ 2,000 |
| ENV | RTP-LRP | | | | | | \$ 1,100 | \$ 1,100 |
| PE | RTP-LRP | | | | | | \$ 3,100 | \$ 3,100 |
| ROW | RTP-LRP | | | | | | \$ 900 | \$ 900 |
| CON | RTP-LRP | | | | | | \$ 24,800 | \$ 24,800 |
| Total Pr | ogrammed Funding: | | \$ 2,000 | | | | \$ 29,900 | \$ 31,900 |



Draft 2017 TIP S4 -225 June 17,2016

Regional Express Lane Network

TIP ID: **REG130004** County: Regional System: Tollway RTP ID: 240741 CTIPS ID: 20600005723

Sponsor: Bay Area Infrastructure Financing Authority(BAIFA) Implementing Agency: Bay Area Infrastructure Financing

Project Name: Regional Express Lane Network

Description: Region-wide: Program-level project costs to support the Regional Express Lane Network deployment including: Program

costs (planning, coordination, & management); Centralized toll system costs; Capitalized start-up operations & maintenance

costs.

Air Quality Exempt Code: NON-EXEMPT

Route: Post Mile From: Post Mile To: Toll Credits:

| | All funding in thousan | ds of dollars | | | | | | |
|----------|------------------------------------|---------------|------------|------------|------------|------------|--------------|------------------|
| Phase | Fund Source | Prior Years | FY 2016/17 | FY 2017/18 | FY 2018/19 | FY 2019/20 | Future Years | Total Programmed |
| PE | TOLLS | \$ 28,437 | | | | | | \$ 28,437 |
| CON | TOLLS | \$ 33,574 | \$ 16,000 | | | | | \$ 49,574 |
| Total Pr | Total Programmed Funding: \$62,011 | | \$ 16,000 | | | | | \$ 78,011 |

TIP ID: VAR170003 County: Various System: Tollway RTP ID: 230656 CTIPS ID: null

Sponsor: Bay Area Infrastructure Financing Authority(BAIFA) Implementing Agency: Bay Area Infrastructure Financing

Project Name: ALA/CC-80 and Bay Bridge Approach Express Lanes

Description: In Alameda/Contra Costa counties; On I-80 from the Carquinez Bridge to Powell and the Bay Bridge Approaches; Convert

HOV lanes to express lanes. Project also references RTP IDs 230657 and 240741

Air Quality Exempt Code: NON-EXEMPT

Route: 80 Post Mile From: Post Mile To: Toll Credits:

| | All funding in thousan | ds of dollars | | | | | | |
|-----------|----------------------------------|---------------|------------|------------|------------|------------|--------------|------------------|
| Phase | Fund Source | Prior Years | FY 2016/17 | FY 2017/18 | FY 2018/19 | FY 2019/20 | Future Years | Total Programmed |
| ENV | BT | \$ 5,000 | | | | | | \$ 5,000 |
| ENV | RTP-LRP | | | | | | \$ 4,800 | \$ 4,800 |
| PE | RTP-LRP | | | | | | \$ 9,800 | \$ 9,800 |
| ROW | RTP-LRP | | | | | | \$ 3,000 | \$ 3,000 |
| CON | RTP-LRP | | | | | | \$ 75,700 | \$ 75,700 |
| Total Pro | otal Programmed Funding: \$5,000 | | | | | \$ 93,300 | \$ 98,300 | |



Draft 2017 TIP S4 -226 June 17,2016

Richmond-San Rafael Bridge

TIP ID: MRN150009 County: Marin System: Tollway RTP ID: 240758 CTIPS ID: 20600005965

Sponsor: Metropolitan Transportation Commission (MTC) Implementing Agency: Metropolitan Transportation

Richmond-San Rafael Bridge Access Improvements

In Contra Costa and Marin Counties: On I-580/Richmond-San Rafael Bridge: Convert existing shoulders to an automobile Description:

travel lane (EB) and a bike/ped path, construct bike/ped path in Contra Costa County and constructed bike/ped path

connections to bridge NON-EXEMPT

Air Quality Exempt Code: Post Mile From: Route: Post Mile To: Toll Credits:

| | All funding in thousand | s of dollars | | | | | | |
|-----------|-------------------------|--------------|------------|------------|------------|------------|--------------|------------------|
| Phase | Fund Source | Prior Years | FY 2016/17 | FY 2017/18 | FY 2018/19 | FY 2019/20 | Future Years | Total Programmed |
| PE | BT | \$ 8,740 | | | | | | \$ 8,740 |
| ROW | BT | \$ 1,344 | | | | | | \$ 1,344 |
| CON | BT | \$ 57,410 | \$ 5,000 | | | | | \$ 62,410 |
| CON-CE | BT | \$ 1,090 | | | | | | \$ 1,090 |
| Total Pro | grammed Funding: | \$ 68,584 | \$ 5,000 | | | | | \$ 73,584 |



S4 -227 Draft 2017 TIP June 17,2016

Richmond-San Rafael Bridge

The page left Intentionally blank



San Francisco-Oakland Bay Bridge

TIP ID: **ALA150021** County: Alameda System: Tollway RTP ID: 240745 CTIPS ID: 20600005925

Sponsor: Caltrans Implementing Agency: Caltrans

Project Name: SFOBB Maintenance Complex Ph 3 Training Facility

Description: Near Oakland, at the San Francisco Oakland Bay Bridge Toll Plaza Building. Reconstruct maintenance complex training

facilities.

Air Quality Exempt Code: 2.08 - EXEMPT (40 CFR 93.126) - Reconstruction or renovation of transit buildings and structures (e.g., rail or

bus buildings, storage and maintenance facilities, stations, terminals, and ancillary structures)

Route: 80 Post Mile From: 7.7 Post Mile To: 8.9 Toll Credits: \$2,226,442

| | All funding in thousan | ds of dollars | | | | | | |
|-----------|------------------------|---------------|------------|------------|------------|------------|--------------|------------------|
| Phase | Fund Source | Prior Years | FY 2016/17 | FY 2017/18 | FY 2018/19 | FY 2019/20 | Future Years | Total Programmed |
| PE | AC | \$ 4,036 | | | | | | \$ 4,036 |
| ROW | AC | \$ 20 | | | | | | \$ 20 |
| CON | AC | \$ 12,455 | | | | | | \$ 12,455 |
| CON-CE | AC . | \$ 2,900 | | | | | | \$ 2,900 |
| Total Pro | ogrammed Funding: | \$ 19,411 | | | | | | \$ 19,411 |



Draft 2017 TIP S4 -229 June 17,2016

San Francisco-Oakland Bay Bridge

The page left Intentionally blank



Indexes of Transit and Roadway Project Listings by Page Number — sorted by Project Name, TIP ID, and Project Sponsor

Index - by Project Name

Symbols

19th Ave. & Parkmerced M-Line Realignment, 24 19th St BART to Lake Merritt Urban Greenway, 96

37th Street Bicycle & Pedestrian Improvements, 119

42nd Ave. & High St. I-880 Access Improv., 96

511 Carpool and Vanpool Programs, 214

511 Traveler Information, 219

7th Street West Oakland Transit Village, Phase II, 93

9th St Bicycle Blvd Extension Pathway Ph II, 90

Α

AC Transit State of Good Repair Program, 1

AC Transit: East Bay Bus Rapid Transit, 2

AC Transit: Facilities Upgrade, 1

AC Transit: Paratransit Van Replacement, 3 AC Transit: PM - Exchange for 40ft Fuel Cell ZEB, 3

AC Transit: Procure (27) 60' Artic Hybrid Buses, 1

AC Transit: Purchase (10) 40' Buses-Fuel Cell ZEB, 3

AC Transit: Purchase (10) Double-Deck Diesel Buses, 2

AC Transit: Replace (10) 40ft Urban Buses-Diesels, 3

AC Transit: Replace (29) 60' Artic Buses - Diesels, 3

AC Transit: Richmond Prkwy Transit Center, 4

AC Transit: South County Corridors, 2

ACE Positive Train Control, 39

ACE Preventative Maintenance, 39

ACE Track Improvements., 39

ACIS Radio Communications System, 15

ADA Paratransit Capital Accessibility Improve, 7

Additional Light Rail Vehicles to Expand Muni Rail, 21

Adobe Creek/ Highway 101 Bicycle Pedestrian Bridge, 179

Airport Boulevard Rehabilitation, 136

ALA-880 Express Lanes, 225

ALA/CC-80 and Bay Bridge Approach Express Lanes, 226

Alameda City Complete Streets, 79 Alameda Co-Various Streets and Roads Preservation, 80

Alameda County Safe Routes to School, 88 Alameda: Vasco Road Safety Improvements, 79 Allison Bicycle / Ped Improvements, 190 Arastradero Road Schoolscape/Multiuse Trail, 180

Ashland Avenue Bicycle/Ped Improvements, 88 Atlas Road - New Bridge and Roadway Extension, 109

В

Bailey Road Bike and Pedestrian Improvements, 115

Bailey Road-State Route 4 Interchange, 114

BART - Berryessa to San Jose Extension, 33

BART - Warm Springs to Berryessa Extension, 35

BART Car Exchange (Preventive Maintenance), 9

BART Metro Priority Track Elements, 6

BART Station Modernization Program, 8

BART to Livermore Extension - Develop EIR/EIS, 6

BART Train Control Renovation, 7

BART/MUNI Direct Connection Platform, 10

BART: Fare Collection Equipment, 5

BART: Preventive Maintenance, 9-10

BART: Rail, Way and Structures Program, 7

BART: Railcar Procurement Program, 9

BART: Traction Power System Renovation, 7

Bay Bridge Park, 92 Caltrain: Signal/Communication Rehab. & Bay Rd Bicycle/Ped Improvements Phase II & Upgrades, 13 III, 161 Caltrain: Systemwide Track Rehab & Related Bay Trail Reach 9 & 9B, 180 Struct., 12 Bay Trail Shoreline Access Staging Area Project, Canal Road Bicycle and Pedestrian Facilites, 114 90 Capitol Expressway ITS and Bike/Ped Bayfront Park Recretional Bay Access Pier Improvements, 182 Rehab, 128 Capitol Expressway LRT Extension- Phase II, 33 Carolan Ave Complete Streets and Road Diet, Bayview Transportation Improvements, 147 155 Be Oakland, Be Active, 88 Bell Rd/Market St/Windsor River Rd Ped CC County - Rio Vista Elementary Ped Improvement, 204 Connection, 115 Belmont Village Specific/Implementation Plan, CC I-680 Southern Segment Express Lanes, 225 CC-680 Northern Segment Express Lane -Berryessa BART Urban Village Plan, 175 Northbound, 225 Bicycle Lockers at Capitol Corridor Stations, 6 CC-680 Northern Segment Express Lane -Blomquist Street Extension, 163 Southbound, 225 Bodega Bay Trail Segments 1B and 1C, 203 CCCTA - Replace 15 40' Buses, 41 Bodega Highway Pavement Rehabilitation, 198 CCCTA - Replace 18 40' Buses, 41 Bolinas Avenue and Sir Francis Drake CCCTA: Access Improvements Implementation, Intersection, 124 CCCTA: ADA Paratransit Assistance, 42 Bollinger Canyon Road Widening (Alcosta to SRVB), 111 CCCTA: Replace 3 Paratransit Vans, 42 Boyd Road/Elinora Drive SRTS Sidewalk CCCTA: Replace 13 35' Buses, 41 Installation, 118 CCCTA: Replace 18 30' Buses, 41 Breuner Marsh Restoration and Public Access, CCTA - Carshare 4 All, 108 Central Avenue Railroad Overpass at UPRR, 83 Bus Replacement (Alternative Fuel), 61 Central Bay Operations and Maintenance Bus Replacement (Commuter), 62 Facility, 66 Central Marin Ferry Access Improvements, 130 Byron Highway - Vasco Road Connection, 107 Central Sonoma Valley Trail, 203 Cherryland/Ashland/CastroValley/Fairview C SidwlkImp, 87 Cable Car Traction Power & Guideway Rehab, 28 City of Hayward Car Sharing Services, 82 California Boulevard Roundabouts, 133 City of San Mateo Car Sharing Program, 156 California Inter-regional Rail Intermodal Study, City of San Mateo SR2S Program, 165 99 Clayton Various Streets Preservation, 106 Caltrain Control Point Installation, 13 Climate Initiatives Program Public Education, Caltrain Electrification, 12 219 Caltrain Off-peak Marketing Campaign, 14 Clipper Fare Collection System, 50 Caltrain Positive Train Control System, 11 Cloverdale - Safe Routes to School Phase 2, 201 Caltrain South Terminal Phase II and III, 13 Coleman Avenue Widening from I-880 to Taylor Caltrain Station Management Toolbox, 11 St., 174 Caltrain: ADA Operating Set-aside, 13 Commerce Avenue Extension, 106 Caltrain: Revenue Vehicle Rehab Program, 11 Complete Streets for San Pablo Ave/Buchanan

St., 89

Concord BART Station Bike/Ped Access Improvements, 113

Concord Clayton Road/Treat Blvd Intersection Imps., 106

Concord New and Upgraded Signals at Various Loc, 114

Concord Various Street Preservation, 113

Concord Yard Wheel Truing Facility, 9

Conde Ln/Johnson St Pedestrian Improvements, 203

Construct Treasure Island Bus Terminal Facility, 58

Conta Costa Parks Bike/Ped Trail Improvements, 116

Contra Costa Blvd. Improvement (Beth to Harriet), 118

Contra Costa County Various Streets & Road Preserv, 108

Cordelia Hills Sky Valley, 189

Corridor Mobility Program & Adaptive Ramp Metering, 72

Cotati - Old Redwood Highway S. Preservation, 195

Coyote Creek Trail (Hwy 237-Story Rd), 180 Cross Alameda Trail (includes SRTS component), 87

Crow Canyon Safety Improvements, 79 Crow Canyon/Camino Tassajara Intersection Imps, 108

D

Daly City BART Station Intermodal Improvements, 10

Daly City Central Corridor Bike/Ped Safety Imprmnt, 161

Danville Various Streets and Roads Preservation, 109

Del Norte Area TOD Complete Street Imps, 113 DeLong Avenue and Ignacio Boulevard Resurfacing, 129

Detroit Avenue Bicycle and Pedestrian Improvements, 113

Devlin Road and Vine Trail Extension, 135 Dixon SR2S Infrastructure Improvements, 189 Donahue Street Road Rehabilitation Project, 128 Dougherty Road widening, 90

Downtown Berkeley BART Plaza/Transit Area Imps., 5

Downtown San Jose Bike Lanes and De-couplet, 174

Downtown Santa Rosa Streetscape, 202

Driftwood Drive Path, 190

Dublin Blvd Transit Performance Initiative, 46

Dublin Blvd. - North Canyons Pkwy Extension, 91

Dublin Boulevard Preservation, 81

Dublin Boulevard widening, 91

Dumbarton Bridge to US101 Connection Study, 151

E

E-BART - East Contra Costa Rail Extension, 8

East Bay Greenway, 89

East San Jose Bikeways, 181

East San Jose Pedestrian Improvements, 182

East-West Connector in Fremont & Union City, 72

eBART Railroad Avenue Station, 8

ECCTA: Non-ADA Paratransit to FR Incentive Program, 43

ECCTA: Transit Bus Replacements, 42

Eddy and Ellis Traffic Calming Improvement Project, 149

El Camino Real Bus Rapid Transit, 35

Electric Vehicle Funding Strategies, 219

Embarcadero Corridor Transportation Improvements, 57

Emeryville - Hollis Street Preservation, 81

Enterprise Drive Complete Streets and Road Diet, 92

Estuary Bridges Seismic Retrofit and Repairs, 80 Eucalyptus Drive Realignment Complete Streets, 135

Extended Trolleybus Service into Hunters Point, 22

F

Facility/Equipment Rehabilitation/Replacement, 29

Fair Oaks Avenue Bikeway and Street Enhancements, 177

Fairfield Transit: 2 Gillig Bus Replacements, 44
Fairfield Transportation Center - Phase 3, 43
Fairfield-Suisun Transit: Operating Assistance,
44

Fairfield/Vacaville Intermodal Rail Station, 43
Ferry channel & berth dredging, 17, 67
Ferry Service - Berkeley/Albany, 66
Ferry Service to Port Sonoma, 54
Freeway Performance Initiative (FPI), 213
Fremont City Center Multi-Modal Improvements, 82

Fruitvale Ave Roadway Bridge Retrofit, 80 FSP and Call Box Program, 213

G

Garnett Bridge Greenwood Ave, 134
Geary Bus Rapid Transit, 57
Geneva Harney BRT Infrastructure: Central
Segment, 22

GGBHTD - Transit Systems Enhancements, 16 GGBHTD Ferry Major Components Rehab, 17 GGBHTD Ferry Propulsion Systems Replacement, 17

GGBHTD: Bldg Ridership to Meet Capacity Campaign, 16

GGBHTD: Facilities Rehabilitation, 15

GGBHTD: Fixed Guideway Connectors, 15

GGBHTD: On-Board Bus and Ferry Surveys, 16

GGBHTD: Replace 7 - 40' Diesel Buses, 15 Gilroy Moves!, 182

Gilroy New Ronan Channel and Lions Creek Trails, 179

GL: 5307 JARC Set-aside FY13-FY14 Large UA, 51

GL: Bridge Rehab and Reconstruction - SHOPP, 206

GL: Bridge Rehab/Recon. - Local Hwy Bridge Program, 207

GL: Elderly & Persons with Disability Program, 40

GL: Elderly&Persons with Disability Prog FY13-FY14, 40

GL: Emergency Repair - SHOPP Emergency Response, 206

GL: FTA 5311 Rural Area FY15, 40

GL: FTA 5311 Rural Area FY16, 52

GL: FTA Non-Urbanized Formula Program, 39

GL: FY10 JARC Mobility Management, 51

GL: Highway Safety Improvement Program, 205

GL: JARC FY11-FY12 Large UA, 51

GL: JARC FY12 Small UA & Rural, 51

GL: JARC FY 09 - FY 10 - Large UA, 50

GL: Lifeline Cycle 4 5307 JARC, 51

GL: New Freedom FY12 Large UA, 52

GL: New Freedom FY12 Small UA & Rural, 52

GL: Pavement Resurf./Rehab - SHOPP Roadway Presv., 205

GL: Pavement Resurfacing/Rehab SHS - Highway Maint, 205

GL: Safety Improvements - SHOPP Mandates, 206

GL: Safety Improvements - SHOPP Mobility Program, 205

GL: Safety Improvements - SRTS, 209

GL: Safety Imprv. - SHOPP Collision Reduction, 205

GL: Shoulder Imprv - SHOPP Roadside Preservation, 206

Global Positioning System, 27

goBerkeley Residential Shared Parking Pilot, 81 Golden Gate Bridge Seismic Retrofit, Ph: 1-3A, 223

Golden Gate Bridge Seismic Retrofit, Phase 3B, 223

Golden Gate Bridge-Suicide Deterrent SafetyBarrier, 223

Golf Club Rd Roundabout and Bike/Ped Improvements, 110

Grand Avenue Bicycle Pedestrian Improvements, 130

Great Highway Restoration, 142

Н

Hardin Rd Bridge Replacement - 21C0058, 133 Harney Way Roadway Widening, 142 Hayward - Industrial Boulevard Preservation, 82 Hayward Shop and Yard Expansion, 5 Healdsburg Pedestrian Safety and Access Improvmnts, 201

Hearst Avenue Complete Streets, 89

Hercules Intercity Rail Station, 44

Hercules-Refugio Valley Road Pavement Preservation, 109

Highway 29/Napa Creek Bicycle Path Upgrade, 136

Highway 101 Landscaping for Gap Closure Project, 121

Highway 116/121 Intersection Improvement Project, 201

Historic Streetcar Extension to Fort Mason, 20 HOPE SF Street Grid Phase 1, 147

Hopper Creek Pedestrian Bridge and Path Project, 137

HOV Lanes on US 101 in SF - Project Development, 139

Hunters Pt Shipyard and Candlestick Pt Local Roads, 147

Hwy 1 Congestion throughput and safety improvement, 159

Hwy 29 Grayson Ave. Signal Construction, 135

Ι

I-80 / American Canyon Rd overpass Improvements, 186

I-80 Express Lanes - Fairfield & Vacaville Ph I&II, 186

I-80 Gilman Interchange Reconfiguration, 71

I-80/Ashby Avenue Interchange Improvements, 87

I-80/Central Avenue Interchange Modification, 101

I-80/I-680/SR 12 Interchange Project, 185

I-505/Vaca Valley Off-Ramp and Intersection Imprv., 186

I-580/680 Interchange HOV/HOT Widening, 73

I-680 / SR 4 Interchange Reconstruction - Phase 3, 101

I-680 NB HOV Lane Extension, 103

I-680 NB HOV/HOT Lane, 73

I-680 SB HOV Lane Completion, 103

I-680 Soundwalls - Capitol Expwy to Mueller Ave, 171

I-680/SR 4 I/C Reconstruction - Phases1, 2, 4 & 5, 102

I-880 Auxiliary lanes at Industrial Parkway, 74

I-880 Coleman Avenue I/C Reconfiguration, 171

I-880 NB and SB Auxiliary lanes, 74

I-880 NB HOV/HOT: North of Hacienda to Hegenberger, 75

I-880 North Safety Improvements, 76

I-880 SB HOV Lanes - Marina Blvd to Hegenberger, 74

I-880 Stevens Creek Landscaping, 171

I-880/Industrial Parkway West Interchange, 75

I-880/Marina Blvd Interchange and Overcrossing Rep, 74

I-880/SR 112 Overcrossing Replacement, 76

I-880/SR 262 I/C and HOV lanes, 76

I-880/West Winton Avenue Interchange, 75

I-880/Whipple Road Interchange Improvements, 87

Implement Parkmerced Street Network, 143 Implementation of Reimagining CityBus, 60

Improve US 101 operations near Rte 92, 153

Improved Bike/Ped Access to East Span of SFOBB, 92

Incident Management Program, 213

Ingraining Walking & Rolling into School Culture, 190

Integrated Public-Private Partnership TDM Program, 141

International Boulevard Improvement Project, 94

Isabel Bridge Replacement (37C0089), 176 Islais Creek Motor Coach Facility, 27

J

Jackson Ave Bicycle and Pedestrian Improvements, 181

Jaguar Way/Windsor Road Bicycle /Ped Improvements, 203

Jennings Ave Bike & Ped RR Crossing Corridor, 202

Jepson: Leisure Town Road (Commerce to New Ulatis), 188

Jepson: Leisure Town Road from Vanden to Commerce, 188

Jepson: Vanden Road from Peabody to Leisure Town, 187 Jepson: Walters Rd Ext - Peabody Rd Widening, 187 John Daly Boulevard Bicycle /Ped Improvements, 161 John Muir Parkway Extension: Ph. II, 106 John Yehall Chin Safe Routes to School, 148 K Kirker Pass Road NB Truck Climbing Lanes, 107 L Ladders of Opportunity - Careers in Transit, 6 Lake Merritt BART Bikeways, 83 Lake Merritt Improvement Project, 93 Lake Merritt to Bay Trail Bike/Ped Bridge, 93 Lakeside Complete Streets and Road Diet, 94 Larkspur Ferry Terminal Parking Garage, 16 Laughlin Bridge over Mark West Crk 20C0246, 196 Laurel Access to Mills, Maxwell Park and Seminary, 94 Laurel Road Extension, 105 LAVTA: 5 40' Hybrbrids, 45 LAVTA: ADA Paratransit Operating Subsidy, 47 LAVTA: Bus Purchase-7 Hybrids, 45 LAVTA: Bus Purchase-Low Floor, 45 LAVTA: Bus Purchase-Over the Road, 45 LAVTA: Farebox Replacement, 47 LAVTA: Preventive Maintenance, 45 LAVTA: Replacement (10) 30' Hybrid Buses, 46 LAVTA: Replacement (10) 40' Hybrid Buses, 46 LAVTA: Service Vehicles (2) Trucks, 46 LAVTA: Service Vehicles (3) Road Supervisor, 47 LAVTA: Service Vehicles (4) shift trade, 47 LAVTA: Trapeze Upgrade, 46 LeConte Elementary Safe Routes to School Imps, 90 Light Rail Vehicle Overhaul Program, 20 Linked Priced Electric Bikesharing, 143 Livermore Marylin Avenue Safe Routes to School, 91

Livermore Relocation and Restoration of R/R

Depot, 44

Livermore TOD Study at I-580/SR84, 91 Local PDA Planning - San Mateo, 157 Local PDA Planning - Santa Clara, 176 Loma Vista Dr Bridge Replacement - 21C0080, Lombard Street Vision Zero Project, 145 Lone Tree Way Undercrossing, 105 LRT Extension to Vasona Junction, 34 М MacArthur BART Plaza Remodel, 5 Main Street (Previously SR4) Realignment in Oakley, 118 Manor Drive Overcrossing and Milagra On Ramp, Mansell Corridor Complete Streets, 148 Map Based Real-Time Train Display for Caltrain.com, 14 Marin Transit Low Income Youth Pass Program, Martinez Intermodal Station Parking Expansion,

49
Martinez Various Streets and Roads
Preservation, 117
Maude Avenue Bikeway and Streetscape, 177

MCTD - Emergency Radio System, 49 MCTD - Relocate Transit Maint. Facility - PE only, 48

MCTD - Replace 13 -40ft Buses, 49
MCTD Preventive Maintenance, 47
MCTD- Replace 2 Shuttle Vehicles, 48
MCTD: ADA Paratransit Assistance, 48
MCTD: On Board Vehicle Equipment, 48
Menlo Park - Willow Rd Traffic Signal
Modification, 155
Menlo Park-Various Streets Bike /Ped

Menlo Park-Various Streets Bike /Ped Improvements, 162

Midcoast Multi-Modal Trail, 166

Middlefield Rd and Woodside Rd Intersection Improv, 163

Middlefield Road Bicycle / Ped Improvements, 163

Mill Valley - Miller Avenue Rehabilitation, 128 Mill Valley-Sausalito Pathway Preservation, 128 Millbrae Priority Development Area Specific Plan, 156

Millbrae Various Streets and Roads Preservation, 155

Miller Creek Road Bike Lanes and Ped Improvements, 123

Mission Bay Ferry Terminal, 57

Mission Bay/UCSF Multi-Modal Transportation Imps., 143

Mokelumne Trail Bike/Ped Overcrossing, 115 Montague Expwy Widening - Trade Zone-I-680, 176

Montague Expy Ped Bridge at Milpitas BART, 36 Monterey Road Preservation, 173

Moraga Rd SRTS Bicycle and Ped Improvements, 117

Moraga Various Streets and Roads Preservation, 110

Mount Diablo Ave. Rehabilitation, 165 Mountain View El Camino Real Streetscape Study, 179

Mountain View Rd Bridge Replacement - 27C0154, 123

MS Sonoma Ferry Boat Refurbishment, 16

N

Napa Valley Vine Trail Calistoga-St. Helena Seg., 136

Napa Valley Vine Trail Design and Construction, 136

Napa Vine Operating Assistance, 53

Napa: Bus Stop Improvements, 52

New SR152 Alignment Study, 170

Niles Canyon Rd (SR 84)/Pleas-Sunol Rd Inter. Imps, 80

Non-motorized Transp. Pilot Program - Marin County, 127

Non-motorized Transp. Projects - Marin County, 127

North 1st Street Urban Village Plan, 175

North Central Pedestrian Improvement Program, 165

North Civic Center Drive Improvements, 123 Novato Boulevard Widening, Diablo to Grant, 124 NVTA Equipment Replacement and Upgrades, 53

NVTA: Replace Rolling Stock, 53

0

Oakdale Caltrain Station, 57

Oakdale-Palou Interim High-Capacity Bus Corridor, 21

Oakland - Peralta and MLK Blvd Streetscape Phase I, 94

Oakland Army Base Infrastructure Improvements, 99

Oakland Car Share and Outreach Program, 83 Oakland Complete Streets, 93

Oakland Parking and Mobility Management Project, 84

Oakland Safe Routes to Schools Various Locations, 95

Oakland to San Jose Double Track (Segment 2A), 40

Oakland Waterfront Bay Trail, 92

Oakland/Alameda Freeway Access Project, 73

Oakland: High/Ygnacio/Courtland Bike/Ped Imprvmnts, 95

Oakland: Shattuck and Claremont Bike/Ped Imps, 95

Oakland: Telegraph Ave Bike/Ped Imps and Road Diet, 95

Oakland: Telegraph Avenue Complete Streets, 96

Oakley Various Streets and Roads Preservation, 110

Ohlone Greenway Station Area Bike/Ped Improvements, 117

Old County Road Bicycle/Pedestrian Improvements, 160

Outer Harbor Intermodal Terminals (OHIT), 99

P

Palmetto Avenue Streetscape, 163
Palo Alto - Citywide Traffic Signal upgrade, 173
Park & Ride Lots in Napa County, 53
Parkade Circulation and Safety Improvements, 127

PDA Planning - Airport Station/Specific Plan Amend, 199

PDA Planning - Springs Area Plan, 198

Peery Park Rides, 37

Petaluma Complete Streets, 195

Petaluma Transit: (3) Digital Two-Way Radios, 55

Petaluma Transit: ADA Set-Aside, 55 Petaluma Transit: AVL System, 54

Petaluma Transit: Purchase (1) Fixed Route Bus, 55

Petaluma Transit: Purchase (2) Fixed Route Buses, 56

Petaluma Transit: Transit Signal Priority System, 55

Petaluma: Purchase 2 Paratransit Cutaways FY13, 54

Petaluma: Replace 2 Paratransit Cutaways FY14, 54

PetalumaTransit:Clipper Equip for FixedRoute Buses, 56

PetalumaTransit:Comm Equip for 3 Fixed Route Buses, 56

Piedmont Complete Streets (CS), 84

Pier 70 19th Street & Illinois Street Sidewalk, 145

Pinole - San Pablo Avenue Preservation, 110 Pittsburg Multimodal Transit Station Access Imps., 56

Pleasanton Complete Streets, 84

Port of Oakland: Roads, Rails and Tech (GoPort!), 96

Prospect Rd Complete Streets, 183

Q

Quint-Jerrold Connector Road, 145

R

Ralston Avenue Pedestrian Route Improvements, 160 Real-time Transit Information Program, 50 Reconfiguration of San Carlos Transit Center, 29 Reconstruct I-80/San Pablo Dam Rd Interchange, 102 Redwood City Dwntwn Transit Area Impvmts-Streetcar, 156

Redwood City Various Streets Overlay, 156

Redwood-Fairgrounds Dr Interchange Imps, 185 Regional Arterial Operations & Signal Timing

Prog, 215

Regional Bicycle Sharing Program, 215

Regional Express Lane Network, 225-226

Regional Planning Activities and PPM - Alameda, 83

Regional Planning Activities and PPM - CC County, 109

Regional Planning Activities and PPM - Marin, 124

Regional Planning Activities and PPM - MTC, 216 Regional Planning Activities and PPM - Napa, 133

Regional Planning Activities and PPM - San Mateo, 155

Regional Planning Activities and PPM - Santa Clara, 173

Regional Planning Activities and PPM - SF County, 141

Regional Planning Activities and PPM - Solano, 187

Regional Planning Activities and PPM - Sonoma, 195

Regional Real-Time Transit Information at BART, 10

Regional Streets and Roads Program, 215 Rehab King Ridge Bridge over Austin Crk 20C0433, 196

REMIX Software Implementation Project, 42 Replace Bohan Dillon Bridge over Gualala 20C0435, 197

Replace Chalk Hill Bridge over Maacama Crk 20C0242, 197

Replace Diesel Trolleys with Electric TrolleyBuses, 40

Replace Freestone Flat Bridge over Salmon 20C0440, 198

Replace Geysers Bridge over Sulpher Crk 20C0005, 196

Replace Hauser Bridge over Gualala River 20C0240, 198

Replace Lambert Bridge over Dry Creek 20C0248, 197

Replace West Dry Creek Bridge over Pena Ck 20C0407, 197

Richmond Ferry Service, 66

Richmond Local Streets and Roads Preservation, 111

Richmond Transit Village: Nevin Imps BART-19th, 118

Richmond-San Rafael Bridge Access Improvements, 227

Rohnert Park Streetscape and Pedestrian Imps, 202

Rohnert Park Various Streets Preservation, 195
Route 1 improvements in Half Moon Bay, 151
Route 84 widening, Pigeon Pass to I-680, 71
Rt 92/Clawiter/Whitesell Interchange
Improvements, 72

Rumrill Blvd Complete Streets Improvements, 119

RWC 2020 Sustainable Transportation Encouragement, 166

S

Safe Routes to School for Health and Wellness, 166

Safe Routes to School, Unincorporated Alameda Co., 88

Safe Routes to Transit, 50

SamTrans - Purchase of Replacement Minivans, 31

Samtrans - Replace 62 1998 Gillig Buses, 29

SamTrans - Replacement of Cutaway Buses, 30

SamTrans - Replacement of Non-Rev Vehicles, 30

SamTrans Service Plan (SSP), 30

SAMTRANS: ADA Paratransit Operating Subsidy, 31

SAMTRANS: Preventive Maintenance, 29

SAMTRANS: Replacement of 2003 Gillig Buses, 30

SAMTRANS: Replacement of Articulated Bus Fleet, 30

San Anselmo - Center Blvd Bridge Replace (27C0079), 124

San Bruno Ave Street Medians Improvements, 164

San Bruno Transit Corridor Pedestrian Imps, 164 San Carlos Streetscape and Ped Improvments, 159

San Francisco Citywide Bicycle Wayfinding, 143

San Francisco Safe Routes to School (ATP), 146

San Francisco Safer Streets Campaign, 149

San Francisco Travel Smart Rewards Pilot Program, 58

San Francisco Vision Zero Safety Investment, 150

San Jose - Autumn Street Extension, 174

San Jose - Meridian Bike/Ped Improvements, 174

San Jose Charcot Avenue Extension Over I-880, 173

San Jose Citywide SRTS Program, 175

San Jose International Airport People Mover, 58

San Jose Pedestrian Oriented Traffic Signals, 181

San Jose: Los Gatos Creek Reach 5 Underpass, 180

San Leandro Boulevard Preservation, 97

San Mateo Bridges Replacement, 12

San Mateo Citywide Crosswalk Improvements, 165

San Mateo County SR2S Program, 165

San Mateo Countywide ITS Improvements, 157

San Mateo Downtown Parking Tech Implementation, 156

San Pablo Avenue Bicycle and Ped Improvements, 119

San Rafael - Non-motorized Transport Pilot Program, 129

San Rafael Transit Center Pedestrian Access Imps., 129

San Rafael Various Streets and Roads Preservation, 125

San Ramon Valley Blvd Lane Addition and Overlay, 116

San Tomas Aquino Spur Multi-Use Trail Phase 2, 182

San Tomas Expressway Box Culvert Rehabilitation, 175

San Tomas Expressway Widening, 176

Santa Clara Caltrain Station Bike/Ped Tunnel, 183

Santa Clara County - US 101 Express Lanes, 169 Santa Rosa Car Share, 199

Santa Rosa City Bus Replacement Bus Purchase, 59

Santa Rosa CityBus: Operating Assistance, 59 Santa Rosa CityBus: Preventative Maintenance, 59

Santa Rosa Cmplt Sts Road Diet on Transit Corridor, 196

SantaRosa Bus: Bus Replacement Purchase, 60 Saratoga Village Sidewalk Rehabilitation, 179 Sausalito - Bridgeway/US 101 Off Ramp Bicycle Imps, 125

SB I-280 Off-Ramp at Ocean Ave Realignment,

Semicircular Rd Bicycle / Ped Access Improvements, 166

SF Bay Trail, Pinole Shores to Bay Front Park, 117

SF Downtown Congestion Pricing (NE Cordon), 142

SF Ferry Terminal/Berthing Facilities, 66

SF Muni Rail Replacement Program, 26

SF Muni Third St LRT Phase 2 - New Central Subway, 19

SF Safe Routes to School 2017-2019, 146

SF SRTS Non-Infrastructure Program, 146

SF- Better Market Street Transportation Elements, 147

SF- Broadway Chinatown Complete Streets, 148

SF- Second Street Complete Streets and Road Diet, 148

SFGO-Corridor Management, 139

SFMTA 30' Motor Coach Mid-Life Overhaul, 25

SFMTA - Replacement of 40' Motor Coaches, 24

SFMTA Farebox Replacement, 25

SFMTA Replacement of 60' Motor Coaches, 25 SFMTA Station-Area Ped and Bicycle Access Imp., 149

SFMTA Transportation Asset Management System, 23

SFMTA: ADA Paratransit operating support, 27 SFMTA: Cable Car Vehicle Renovation Program, 26

SFMTA: Muni Forward Capital Implementation Program, 23

SFMTA: Paratransit Vehicle Replacements, 23

SFMTA: Purchase 60 foot expansion motor coaches, 24

SFMTA: Replace 58 40' Neoplan Buses, 24

SFMTA: Replacement of 40' Trolley Coaches, 25

SFMTA: Trolley Coach Replacement, 21

SFMTA: Trolley Overhead Recon. Program, 26 SFMTA: Wayside Fare Collection Equipment, 19

SFMTA:Train Control & Trolley Signal Rehab/Replace, 19

SFOBB Maintenance Complex Ph 3 Training Facility, 229

Shattuck Complete Streets and De-couplet, 89

Silverado Trail Phase G Rehab, 134

Silverado Trail Phase H Rehab, 133

Silverado Trail Yountville-Napa Safety Improvement, 134

Slatten Ranch Road Extension, 105

Solano Safe Routes to School Program, 189

SolTrans: ADA Paratransit Operating Subsidy, 61 SolTrans: Bus Maintenance Facility Renovation, 61

SolTrans: Operating Assistance, 61

SolTrans: Preventive Maintenance, 60

Son 101 HOV - Redwood Hwy to Rohnert Park Expwy, 193

Son 101 HOV - SR 12 to Steele & Steele Lane I/C, 193

Sonoma Boulevard Improvements HSIP5-04-031, 185

Sonoma Co Transit: Preventive Maintenance Program, 62

Sonoma County - Safe Routes to School Program, 202

Sonoma County Transit: Bus Stop Improvement, 62

Sonoma County Transit: Replace 2006 CNG Buses, 63

Sonoma County Transit: Replacement Bus Purchase, 62

Sonoma County Transit: Replacement CNG Buses, 63

Sonoma County Various Streets & Roads Preservation, 198 Sonoma Marin Area Rail Corridor, 63 Sonoma SRTS High School Pilot, 202

Southeast Waterfront Transportation Improvements, 142

Southern Skyline Blvd. Ridge Trail Extension, 164

SR City Bus: Garage Hoist for Bus Repairs, 60 SR2T - Curtola Bike Path, 191

SR4/Brentwood Boulevard Widening - North (Phase I), 105

SR4: Balfour Road Interchange, 101

SR12/Church Rd Intersection Improvements, 186

SR92/El Camino Real (SR82) Ramp Modifications, 152

SR 1 - Fassler to Westport Drive Widening, 151

SR 4 Integrated Corridor Management, 217

SR 12 (Jamieson Canyon Road) Widening, 131

SR 12 crossing with updated lighting, 189

SR 12/29/221 Soscol Junction Interchange Study, 131

SR 82 - El Camino Real Grand Boulevard Initiative, 159

SR 84 Expressway Widening, 71

SR 85 Express Lanes, 169

SR 92 Shoulder Widening & Curve Correction, 152

SR 128 and Petrified Forest Intersection Imp, 135

SR 185- E. 14th St/ Hesperian Blvd/150th Ave, 84

SR 237 Express Lanes : Mathilda Avenue to SR 85, 170

SR 237 Express Lanes: Zanker Rd to Mathilda Ave, 170

SR 237/US 101/Mathilda Interchange Modifications, 177

SR 239 - New State Highway Study, 102

SR-35 (Skyline Blvd) Widening from I-280 to Sneath, 151

SRCityBus Non-Revenue Vehicle and Capital Equipmnt, 60

SSF Citywide Sidewalk Gap Closure Project, 166

SSF Grand Blvd Project: Chestnut to Arroyo, 159

SSF Grand Blvd Project: Kaiser Way to McLellan, 160

SSF Linden/Spruce Ave Traffic Calming Improvements, 167

St. Johns Bikeway and Pedestrian Improvements, 181

STA SR2S Infrastructure & Non-infrastructure, 190

State Route 262 (Mission Blvd) Improvements, 72

Suisun Vallley Bicycle and Pedestrian Imps, 187 Sunny Hill Ridge and Red Hill Trails, 129 Sunnyvale East and West Channel Multi-UseTrails, 183

Sunnyvale SRTS Ped Infrastructure Improvements, 184

Sunnyvale/Saratoga Traffic Signal, Bike/Ped Safety, 183

Т

TAM - Car Share Canal, 125

TAM - Non-motorized Transportation Pilot Program, 125

The Yellow Brick Road in Richmond's Iron Triangle, 119

Toll Bridge Maintenance, 221

Toll Bridge Rehabilitation Program, 221

Transbay Term/Caltrain Downtown Ext - Ph.1, 64

Transbay Terminal/Caltrain Downtown Ext: Ph. 2, 64

Transbay Transit Center - TIFIA Loan Debt Service, 64

Transit Center in Hunters Point, 21

Transit Commute Benefits Promotion, 49

Transit Marketing and Public Outreach, 65

Transit Oriented Affordable Housing, 215

Transit-Oriented Development Pilot Planning Progra, 9

Transportation Management Systems, 214

Treasure Is/Yerba Buena Is Street Improvements, 141

Treasure Island Congestion Pricing Program, 141

Treasure Island Ferry Service, 67

Treasure Island Pricing Mobility Improvements, 58

Tri-Delta: ADA Operating Assistance, 42
Truck Parking Facilities in North County (Phase I), 77

Twin Peaks Connectivity Planning, 149

U

UC Berkeley Parking Price Auction Study, 85 Union City Transit Rehab Two (2) Transit Buses, 65

Union City Transit: Single Point Login Terminals, 65

US101/Holly Interchange modification, 153 US 101 / Blossom Hill I/C Reconst & Road Widening, 169

US 101 / Greenbrae Interchange Corridor Impts., 127

US 101 / Mabury New Interchange, 169

US 101 / Woodside Interchange Improvement, 160

US 101 Airport I/C (North B), 194

US 101 Aux lanes from Sierra Point to SF Cnty Line, 153

US 101 Doyle Drive Replacement, 140

US 101 Hearn Ave Interchange, 201

US 101 Holly Pedestrian/Bicycle Overcrossing, 164

US 101 HOV Lanes - Marin-Sonoma Narrows (Marin), 121

US 101 HOV/ HOT from Santa Clara to I-380, 154

US 101 Marin/Sonoma Narrows (Sonoma), 194

US 101 Millbrae Ave Bike/Ped Bridge, 162

US 101 University Ave Interchange Improvements, 162

US 101/Candlestick Interchange, 152

US 101/Produce Avenue Interchange, 153

US-101 Pedestrian/Bicycle Overcrossing, 162

V

Vacaville Intermodal Station - Phase 2, 65 Vacaville Transit: Operating Assistance, 65 Vallejo Downtown Streetscape, 191 Vallejo SRTS Infrastructure Improvements, 191 Van Ness Avenue Bus Rapid Transit, 20 Vasco Road Safety Improvements, 79, 107 Vineyard Road Improvements, 129 Vista Grande Street Pedestrian Improvements/SR2S, 116

VTA Track Intrusion Abatement, 37

VTA Train to Wayside Communication System Upgrade, 37

VTA: ADA Operating Set Aside, 34

VTA: Back-up Power for Elevated Stations, 37

VTA: Kinkisharyo LRV Overhaul Program, 36

VTA: Light Rail Bridge and Structure - SG Repair, 36

VTA: Light Rail Track Crossovers and Switches, 36

VTA: N 1st Street LR Speed Improvements, 37

VTA: Photovoltaic Solar Panel Alternative Energy, 34

VTA: Preventive Maintenance, 38

VTA: Rail Replacement Program, 33

VTA: Rail Substation Rehab/Replacement, 34

VTA: Standard & Small Bus Replacement, 33

VTA: Stevens Creek Bus Rapid Transit, 35

VTA: TP OCS Rehab & Replacement, 35

W

Walnut Creek - North Main Street Preservation, 111

Walnut Creek BART TOD Access Improvements, 8

Walnut Creek-Parking Guidance System Pilot, 111

WCCTA: Preventive Maintenance Program, 69

WestCAT - AVL System with APC Element., 70

WestCat: ADA Paratransit Operating Subsidy, 70 WestCAT: Purchase (1) Fast Fare Electronic

Farebox, 70

WestCAT: Purchase of (2) Electronic Fareboxes, 69

WestCAT: Purchase of (10) Radio systems, 69

WestCAT: Replace (1) 40ft Rev. Vehicle with 45ft, 70

WestCAT: Replace (1) 1998 40 ft Vehicle, 70

WestCAT: Replace (1) 2003 40ft Revenue

Vehicle, 69

WestCAT: Replacement of (10) Paratransit Cut-Aways, 69

WETA: Ferry Channel & Berth Dredging, 67

WETA: Ferry Major Component Rehab/Replacement, 67

WETA: Ferry Propulsion System Replacement,

67

WETA: Fixed Guideway Connectors, 68 WETA: Redwood City Ferry Service, 68

WETA: Replace Ferry Vessels, 68

Wheels Individualized Marketing Program, 82 Widen I-680 NB and SB for EL from SR-84 to Alcosta, 77

Widen Kato Rd from Warren Avenue to Milmont Drive, 81

Windsor River Road/Windsor Road/NWPRR Intersection, 204

Y

Yerba Buena Island (YBI) Ramp Improvements, 139

Ygnacio Valley/Kirker Pass Roads Widening, 107

Index - by TIP ID

| A | ALA110115, 6 |
|--------------------------------|---------------|
| ALA010003, 79 | ALA110120, 91 |
| ALA010003, 79 ALA010034, 1 | ALA130001, 81 |
| ALA010054, 1 ALA010052, 83 | ALA130002, 1 |
| ALA010052, 83 ALA010056, 39 | ALA130003, 93 |
| ALA010030, 39 ALA030002, 79 | ALA130005, 90 |
| ALA030002, 79 ALA030030, 45 | ALA130006, 91 |
| ALA050002, 43 ALA050002, 84 | ALA130007, 6 |
| ALA050002, 84 ALA050014, 71 | ALA130008, 97 |
| ALA050014, 71 ALA050019, 76 | ALA130009, 84 |
| ALA050015, 70 ALA050035, 87 | ALA130011, 44 |
| ALA050079, 71 | ALA130012, 81 |
| ALA070009, 73 | ALA130013, 82 |
| ALA070014, 76 | ALA130014, 93 |
| ALA070031, 70 ALA070039, 92 | ALA130015, 83 |
| ALA070042, 74 | ALA130016, 93 |
| ALA070054, 99 | ALA130017, 94 |
| ALA090012, 74 | ALA130018, 80 |
| ALA090016, 72 | ALA130019, 84 |
| ALA090018, 77 | ALA130021, 81 |
| ALA090019, 72 | ALA130022, 79 |
| ALA090020, 74 | ALA130024, 94 |
| ALA090021, 74 | ALA130025, 82 |
| ALA090022, 80 | ALA130026, 89 |
| ALA090023, 80 | ALA130027, 92 |
| ALA090026, 99 | ALA130028, 89 |
| ALA090027, 96 | ALA130030, 92 |
| ALA090065, 5 | ALA130032, 6 |
| ALA090068, 5 | ALA130034, 73 |
| ALA110001, 66 | ALA150001 71 |
| ALA110002, 75 | ALA150001, 71 |
| ALA110003, 5 | ALA150002, 80 |
| ALA110008, 1 | ALA150003, 91 |
| ALA110032, 5 | ALA150004, 2 |
| ALA110033, 88 | ALA150005, 90 |
| ALA110046, 99 | ALA150006, 88 |
| ALA110072, 93 | ALA150007, 87 |
| ALA110099, 39 | ALA150008, 89 |
| ALA110104, 92 | ALA150009, 91 |
| | |

| - | |
|----------------|----------------|
| ALA150010 04 | ALA170009 72 |
| ALA150010, 94 | ALA170008, 73 |
| ALA150011, 89 | ALA170009, 77 |
| ALA150012, 94 | ALA170010, 75 |
| ALA150015, 45 | ALA978004, 72 |
| ALA150015, 45 | ALA978027, 76 |
| ALA150017, 45 | ALA990052, 3 |
| ALA150017, 45 | ALA990076, 4 |
| ALA150019, 46 | ALA990077, 47 |
| ALA150020, 2 | ALA991081, 96 |
| ALA150021, 229 | D |
| ALA150022, 82 | В |
| ALA150023, 83 | BRT99T01B, 7 |
| ALA150024, 95 | BRT97100B, 7 |
| ALA150025, 95 | BRT030001, 33 |
| ALA150026, 88 | BRT030004, 7 |
| ALA150028, 88 | BRT030005, 7 |
| ALA150029, 85 | |
| ALA150030, 6 | C |
| ALA150031, 46 | CC-99T001, 42 |
| ALA150032, 46 | CC-010023, 102 |
| ALA150033, 46 | CC-030001, 4 |
| ALA150034, 46 | CC-030002, 44 |
| ALA150035, 47 | CC-030004, 49 |
| ALA150036, 47 | CC-030025, 69 |
| ALA150037, 47 | CC-030035, 42 |
| ALA150038, 2 | CC-050025, 8 |
| ALA150039, 3 | CC-050028, 103 |
| ALA150040, 3 | CC-050030, 107 |
| ALA150041, 3 | CC-050075, 108 |
| ALA150042, 95 | CC-050076, 101 |
| ALA150043, 95 | CC-070008, 105 |
| ALA150044, 96 | CC-070009, 105 |
| ALA150045, 3 | CC-070011, 105 |
| ALA150046, 65 | CC-070011, 105 |
| ALA150047, 96 | CC-070013, 103 |
| ALA150048, 90 | CC-070026, 106 |
| ALA150049, 81 | CC-070033, 116 |
| ALA150050, 84 | CC-070035, 110 |
| ALA150051, 82 | CC-070035, 102 |
| ALA170001, 72 | CC-070040, 113 |
| ALA170002, 87 | • |
| ALA170003, 65 | CC-070062, 66 |
| ALA170004, 75 | CC-070063, 109 |
| ALA170005, 87 | CC-070065, 118 |
| ALA170006, 225 | CC-070067, 115 |
| ALA170007, 83 | CC-070075, 107 |
| | |

| CC-070078, 106 | CC-150001, 69 |
|----------------------------------|----------------|
| CC-070081, 107 | CC-150002, 69 |
| CC-070092, 42 | CC-150003, 69 |
| CC-090001, 108 | CC-150004, 69 |
| CC-090019, 111 | CC-150005, 70 |
| CC-090023, 106 | CC-150006, 41 |
| CC-090026, 107 | CC-150007, 41 |
| CC-110007, 118 | CC-150007, 11 |
| CC-110066, 102 | CC-150009, 12 |
| CC-110082, 8 | CC-150010, 115 |
| • | • |
| CC-110083, 40 | CC-150011, 118 |
| CC-110084, 114 | CC-150012, 42 |
| CC-110099, 41 | CC-150013, 217 |
| CC-110100, 41 | CC-150014, 70 |
| CC-130001, 114 | CC-150015, 70 |
| CC-130002, 8 | CC-150016, 119 |
| CC-130003, 115 | CC-150017, 119 |
| CC-130004, 108 | CC-150018, 111 |
| CC-130005, 110 | CC-150019, 9 |
| CC-130006, 113 | CC-150020, 43 |
| CC-130011, 113 | CC-150021, 70 |
| CC-130012, 113 | CC-170001, 116 |
| CC-130013, 114 | CC-170002, 225 |
| CC-130015, 110 | CC-170003, 225 |
| CC-130020, 110 | CC-170004, 109 |
| CC-130023, 109 | CC-990045, 70 |
| CC-130024, 117 | CC 3300 13, 70 |
| CC-130025, 117 | M |
| · | M |
| CC-130026, 111 | MRN010035, 15 |
| CC-130027, 115 | MRN030010, 15 |
| CC-130029, 118 | MRN050001, 127 |
| CC-130030, 106 | MRN050014, 130 |
| CC-130031, 110 | MRN050018, 223 |
| CC-130032, 119 | MRN050019, 223 |
| CC-130033, 111 | MRN050025, 15 |
| CC-130037, 117 | MRN050033, 127 |
| CC-130038, 116 | MRN050034, 121 |
| CC-130039, 56 | MRN070002, 128 |
| CC-130040, 109 | MRN070006, 124 |
| CC-130043, 225 | MRN070009, 129 |
| CC-130045, 41 | MRN070003, 123 |
| CC-130046, 101 | MRN070017, 123 |
| CC-130047, 119 | • |
| CC-130048, 8 | MRN090049, 127 |
| CC-130049, 116 | MRN110010, 125 |
| CC-130059, 116 CC-130050, 117 | MRN110032, 124 |
| CC 130030, 117 | |

MRN110033, 123 NAP030005, 52 MRN110034, 121 NAP050009, 53 MRN110035, 123 NAP090003, 131 MRN110040, 47-48 NAP090005, 53 NAP090008, 53 MRN110041, 48 MRN110045, 15 NAP110014, 136 MRN110047, 48 NAP110023, 133 MRN130001, 16 NAP110026, 133 NAP110027, 134 MRN130004, 125 MRN130005, 129 NAP110028, 133 MRN130006, 124 NAP110029, 135 MRN130007, 123 NAP130003, 136 MRN130009, 127 NAP130004, 136 MRN130010, 128 NAP130006, 135 NAP130007, 135 MRN130011, 129 MRN130012, 128 NAP130008, 137 MRN130013, 129 NAP130009, 134 MRN130014, 128 NAP130010, 134 MRN130015, 16 NAP150001, 135 MRN150003, 48 NAP150002, 134 MRN150004, 125 NAP150003, 136 MRN150005, 16 NAP170001, 133 MRN150006, 16 NAP970010, 53 MRN150007, 16 MRN150008, 130 R MRN150009, 227 REG050020, 9 MRN150010, 48 REG070003, 67 MRN150011, 48 REG090002, 50 MRN150012, 49 REG090003, 213 MRN150013, 49 REG090037, 9 MRN150014, 17 REG090039, 215 MRN150015, 17 REG090042, 219 MRN170001, 124 REG090044, 213 MRN170002, 129 REG090045, 50 MRN970016, 223 REG090046, 215 MRN990017, 17 REG090051, 11 MTC050001, 49 REG090054, 67 MTC050020, 50 REG090055, 67 MTC050021, 50 REG090057, 67 MTC050027, 66 REG090065, 219 MTC050029, 66 REG090067, 68 REG110010, 215 Ν REG110011, 219 NAP010008, 131 REG110020, 68 NAP030004, 52 REG110028, 51

| REG110030, 11 | SCL110005, 35 |
|-----------------|---------------------------------------|
| REG110032, 51 | SCL110006, 174 |
| REG110039, 51 | SCL110007, 176 |
| REG110041, 39 | SCL110008, 170 |
| REG110042, 40 | SCL110009, 35 |
| REG110044, 39 | SCL110010, 35 |
| REG130001, 221 | SCL110029, 180 |
| REG130002, 221 | SCL110032, 179 |
| REG130003, 213 | SCL110099, 36 |
| REG130004, 226 | SCL110100, 36 |
| REG130005, 215 | SCL110104, 36 |
| REG150001, 40 | SCL110108, 176 |
| REG150002, 40 | SCL110121, 182 |
| REG150003, 40 | SCL110125, 176 |
| REG150004, 51 | SCL130001, 177 |
| REG150005, 9 | SCL130002, 170 |
| REG150006, 11 | SCL130002, 176 |
| REG170001, 216 | SCL130006, 175 |
| REG170002, 214 | SCL130007, 181 |
| 1120170002, 211 | SCL130010, 181 |
| S | SCL130010, 101 SCL130011, 181 |
| | SCL130011, 101 SCL130016, 181 |
| SCL010019, 171 | SCL130010, 101 SCL130022, 182 |
| SCL030006, 169 | SCL130022, 102 SCL130026, 183 |
| SCL050001, 33 | SCL130027, 179 |
| SCL050002, 33 | SCL130027, 173 |
| SCL050009, 33 | SCL130029, 103 |
| SCL050046, 34 | SCL130029, 177 SCL130030, 177 |
| SCL050049, 34 | SCL130030, 177 SCL130031, 183 |
| SCL050082, 180 | SCL130031, 183 SCL130032, 184 |
| SCL050083, 180 | SCL130032, 184 SCL130034, 180 |
| SCL050091, 173 | · · · · · · · · · · · · · · · · · · · |
| SCL070004, 169 | SCL130037, 182 |
| SCL090002, 175 | SCL130040, 36 |
| SCL090003, 173 | SCL130041, 179 |
| SCL090004, 174 | SCL130043, 173 |
| SCL090005, 174 | SCL130044, 171 |
| SCL090016, 170 | SCL150001, 171 |
| SCL090017, 176 | SCL150005, 37 |
| SCL090019, 58 | SCL150006, 37 |
| SCL090030, 169 | SCL150008, 37 |
| SCL090031, 183 | SCL150011, 37 |
| SCL090040, 34 | SCL150014, 170 |
| SCL090041, 34 | SCL150015, 182 |
| SCL090044, 35 | SCL150017, 179 |
| SCL110002, 169 | SCL150018, 37 |
| , | SCL150010, 37 SCL150020, 175 |

| SCL150021, 175 | SF-130005, 58 |
|---------------------|----------------|
| SCL170001, 173 | SF-130006, 142 |
| SCL990046, 38 | SF-130007, 147 |
| SF-99T002, 28 | SF-130008, 139 |
| SF-95037B, 26 | SF-130010, 58 |
| SF-010028, 12 | SF-130011, 148 |
| SF-010037, 19 | SF-130014, 148 |
| SF-010038, 142, 147 | SF-130015, 148 |
| SF-030013, 19 | SF-130017, 142 |
| SF-050014, 10 | SF-130018, 146 |
| • | · |
| SF-050024, 19 | SF-130019, 149 |
| SF-050034, 20 | SF-130020, 24 |
| SF-070003, 20 | SF-130021, 145 |
| SF-070004, 57 | SF-130022, 149 |
| SF-070005, 20 | SF-150001, 148 |
| SF-070009, 57 | SF-150002, 149 |
| SF-070027, 139 | SF-150003, 146 |
| SF-070029, 64 | SF-150004, 149 |
| SF-070030, 139 | SF-150005, 24 |
| SF-070045, 21 | SF-150006, 25 |
| SF-090004, 142 | SF-150007, 25 |
| SF-090011, 57 | SF-150008, 145 |
| SF-090012, 21 | SF-150009, 143 |
| SF-090016, 21 | SF-150011, 150 |
| SF-090018, 21 | SF-150012, 58 |
| SF-090019, 22 | SF-150013, 146 |
| SF-090020, 22 | SF-150014, 25 |
| SF-090023, 22 | SF-150015, 25 |
| SF-090031, 22 | SF-150016, 145 |
| SF-090032, 23 | SF-150017, 146 |
| SF-090035, 23 | SF-170001, 57 |
| SF-110002, 143 | SF-170002, 141 |
| SF-110005, 142 | SF-970073, 26 |
| SF-110006, 147 | SF-970170, 26 |
| SF-110010, 23 | SF-990003, 27 |
| SF-110011, 141 | SF-990004, 27 |
| SF-110037, 143 | SF-990022, 27 |
| SF-110044, 10 | SF-991030, 140 |
| SF-110045, 23 | SM-03006B, 12 |
| SF-110049, 141 | SM-010002, 152 |
| · | • |
| SF-110050, 24 | SM-010047, 152 |
| SF-110053, 68 | SM-010054, 12 |
| SF-130001, 147 | SM-030023, 29 |
| SF-130002, 143 | SM-050001, 151 |
| SF-130003, 24 | SM-050005, 10 |
| SF-130004, 141 | SM-050027, 160 |

| SM-050040, 13 | SM-130027, 14 |
|----------------------------------|----------------------------------|
| SM-050041, 13 | SM-130028, 162 |
| SM-050051, 159 | SM-130029, 10 |
| SM-050053, 162 | SM-130030, 160 |
| SM-070002, 157 | SM-130031, 164 |
| SM-070004, 161 | SM-130032, 166 |
| SM-070006, 162 | SM-150001, 156 |
| SM-070008, 13 | SM-150002, 165 |
| SM-070029, 151 | SM-150003, 156 |
| SM-070049, 29 | SM-150004, 155 |
| SM-090004, 152 | SM-150005, 30 |
| SM-090007, 163 | SM-150006, 156 |
| SM-090008, 153 | SM-150007, 14 |
| SM-090009, 153 | SM-150008, 30 |
| SM-090014, 153 | SM-150009, 164 |
| SM-090015, 151 | SM-150010, 30 |
| SM-110002, 68 | SM-150011, 31 |
| SM-110003, 153 | SM-150012, 161 |
| SM-110012, 164 | SM-150013, 166 |
| SM-110022, 165 | SM-150014, 166 |
| SM-110047, 152 | SM-150015, 167 |
| SM-110054, 29 | SM-150016, 156 |
| SM-110062, 29 | SM-150017, 154 |
| SM-110064, 165 | SM-170001, 159 |
| SM-110065, 163 | SM-170002, 155 |
| SM-110067, 157 | SM-170003, 151 |
| SM-110068, 30 | SM-170004, 163 |
| SM-130002, 156 | SM-990026, 31 |
| SM-130003, 166 | SOL010006, 44 |
| SM-130004, 165 | SOL010007, 65 |
| SM-130008, 162 | SOL030002, 43 |
| SM-130009, 155 | SOL070012, 189 |
| SM-130011, 161 | SOL070020, 185 |
| SM-130012, 159 | SOL070032, 60 |
| SM-130013, 159 | SOL090001, 186 |
| SM-130015, 166 | SOL090017, 185 |
| SM-130016, 163 | SOL090013, 103 |
| SM-130017, 160 | SOL090033, 61 |
| SM-130018, 160 | SOL110001, 186 |
| SM-130019, 164 | SOL110001, 100 SOL110003, 187 |
| SM-130020, 165 | SOL110003, 187 SOL110004, 187 |
| SM-130021, 155 | SOL110004, 187 SOL110005, 188 |
| SM-130022, 163 | SOL110005, 188 |
| SM-130022, 103 SM-130023, 155 | SOL110000, 188 SOL110007, 43 |
| SM-130025, 133 SM-130025, 30 | SOL110007, 45 SOL110009, 65 |
| SM-130025, 30 SM-130026, 13 | SOL110009, 03 SOL110019, 189 |
| JI'I 130020, 13 | JOLI10013, 103 |

| SOL110025, 61 | SON110052, 54 |
|----------------------------------|----------------------------------|
| SOL110035, 01 SOL110035, 191 | SON110054, 201 |
| SOL110035, 151 SOL110037, 185 | SON110054, 201 SON130002, 195 |
| SOL110037, 103 SOL110040, 61 | SON130002, 193 SON130003, 203 |
| SOL110040, 61 SOL110041, 44 | SON130003, 203 SON130006, 202 |
| • | • |
| SOL130005, 190 | SON130007, 202 |
| SOL130007, 187 | SON130008, 195 |
| SOL130012, 189 | SON130009, 195 |
| SOL130014, 189 | SON130010, 198 |
| SOL130015, 191 | SON130012, 203 |
| SOL130017, 65 | SON130013, 204 |
| SOL130019, 62 | SON130014, 202 |
| SOL130020, 190 | SON130015, 198 |
| SOL150001, 190 | SON130016, 201 |
| SOL150002, 191 | SON130017, 196 |
| SOL150003, 186 | SON130020, 55 |
| SOL150004, 190 | SON150001, 198 |
| SOL170001, 187 | SON150002, 199 |
| SOL990018, 186 | SON150003, 202 |
| SON010001, 193 | SON150004, 55 |
| SON010019, 193-194 | SON150005, 55 |
| SON010024, 193 | SON150006, 201 |
| SON030005, 62 | SON150007, 55 |
| SON030012, 59 | SON150008, 60 |
| SON050001, 196 | SON150009, 201 |
| SON050021, 62 | SON150010, 199 |
| SON070004, 194 | SON150011, 202 |
| SON070008, 203 | SON150012, 63 |
| SON070013, 54 | SON150013, 63 |
| SON070020, 59 | SON150014, 56 |
| SON070026, 196 | SON150011, 56 |
| SON090001, 196 | SON150015, 56 |
| SON090002, 63 | SON150010, 50 SON150017, 60 |
| SON090005, 194 | SON150017, 60 |
| SON090003, 194 SON090023, 59 | SON150019, 60 |
| SON090023, 59 SON090024, 59 | • |
| • | SON170001, 204 SON170002, 195 |
| SON090025, 197 | 30N170002, 193 |
| SON090026, 197 | |
| SON090027, 197 | V |
| SON090030, 54 | VAR130002, 51 |
| SON110024, 197 | VAR130003, 52 |
| SON110025, 198 | VAR130005, 52 |
| SON110026, 198 | VAR150001, 52 |
| SON110049, 62 | VAR170001, 209 |
| SON110050, 203 | VAR170002, 205 |
| SON110051, 54 | |
| | |

VAR170003, 226 VAR170004, 205

Index - by Project Sponsor

Α

ACTC/Oakland/Alameda, 73
Alameda (City), 79, 87
Alameda Contra Costa Transit District (AC Transit), 1-4
Alameda County, 2, 71-100, 231
Alameda County Transportation Commission (ACTC), 71-77, 87-89
Albany, 66, 89, 234
Altamont Commuter Express (ACE), 39
American Canyon, 53, 135, 186, 235
Antioch, 8, 105, 217

B

Bay Area Infrastructure Financing Authority(BAIFA), 225-226 Bay Area Rapid Transit District (BART), 5-10, 58 Belmont, 155, 160, 232 Berkeley, 5, 66, 71, 81, 85, 89-90, 233-234, 242 Brentwood, 101-102, 105-106, 108, 115, 241 Brisbane, 152 Burlingame, 155

C

Calistoga, 53, 134-136, 237
Caltrain, 11-14, 29, 40, 57-58, 64, 145, 183, 232, 236-237, 240-241
Caltrans, 39-40, 74-76, 92, 121, 131, 133, 135, 140, 152, 154, 159, 193-194, 205-207, 209, 211, 213, 229
Central Contra Costa Transit Agency (CCCTA), 40-42
Clayton, 106, 113, 232-233
Cloverdale, 201, 232
Concord, 9, 51, 103, 106-107, 113-114, 233
Contra Costa County, 8, 79, 101-120, 217-218, 225, 227, 233

Contra Costa Transportation Authority (CCTA), 101-103, 108, 115, 217 Cotati, 195, 233

D

Daly City, 10, 22, 161, 233 Danville, 108-109, 116, 233 Dixon, 189, 225, 233 Dublin, 6, 46, 81, 90-91, 148, 233

E

East Bay Regional Park District (EBRPD), 109, 116-117
East Palo Alto, 151, 161-162
Eastern Contra Costa Transit Agency (Tri Delta), 42-43
El Cerrito, 108, 113, 117
Emeryville, 81, 92, 233

F

Fairfax, 127
Fairfield, 43-44, 185-187, 234-235
Fairfield-Suisun Transit, 44, 234
Fremont, 72, 81-82, 233-234

G

Gilroy, 12, 179, 182, 234 Golden Gate Bridge, Highway and Transit District, 15-18, 223

Н

Half Moon Bay, 151-152, 159, 239 Hayward, 5, 72, 74-75, 82, 87, 89, 232, 234 Healdsburg, 201, 235 Hercules, 44, 109, 217, 235

L

Livermore, 6, 44-47, 71, 79, 82, 91, 231, 236 Livermore Amador Valley Transit (LAVTA), 45-47, 82

M

Marin County, 17, 47-49, 121-130, 223, 237
Marin County Transit District, 47-49
Martinez, 49, 117, 225, 236
Menlo Park, 152, 155, 162, 236
Metropolitan Transportation Commission (MTC), 49-52, 83, 92, 109, 124, 133, 141, 155, 173, 186-187, 195, 213-216, 219, 221, 227
Metropolitan Transportation Commission - SAFE, 213
Mill Valley, 128, 236
Millbrae, 6, 155-156, 162, 237, 242
Moraga, 84, 110, 117, 237
Morgan Hill, 169, 173
Mountain View, 123, 169, 179, 237

N

Napa (City), 133, 136 Napa County, 52-53, 131-138, 237 Napa Valley Transportation Authority, 52-53, 131, 133, 136 Napa Vine, 52-53, 237 Newark, 83, 92 North Bay Ferry Service, 54 Novato, 121, 124, 129, 194, 237

0

Oakland, 2, 5, 9-10, 40, 73-74, 76, 80, 83-84, 88, 92-96, 99, 108, 229-232, 237-238 Oakley, 110, 118, 236-237

P

Pacifica, 115, 151, 159, 163
Palo Alto, 151, 161-162, 169, 173, 179-180, 237
Petaluma, 54-56, 121, 193-195, 238
Piedmont, 84, 238
Pinole, 109-110, 116-117, 238, 240
Pittsburg, 8, 56, 238
Pleasant Hill, 103, 108, 110, 118

Pleasanton, 80, 84, 238 Port of Oakland, 96, 99, 238 Port of San Francisco, 57, 145

San Anselmo, 124, 129, 239

San Bruno, 151, 164, 239

R

Redwood City, 68, 156, 160, 163, 166, 238, 243 Richmond, 4, 66, 101, 108-109, 111, 116, 118-119, 227-228, 231, 239, 241 Rio Vista, 115, 186, 189-190, 232 Rohnert Park, 193, 195, 202, 239-240 Ross, 124, 196-197

S

San Carlos, 13, 29, 153, 159-160, 164, 174, 238-239 San Francisco City/County, 164 San Francisco County Transport Authority (SFCTA), 57-58, 139-142, 145-146 San Francisco Depart of Public Health (SFDPH), 146 San Francisco Dept of Public Works (SFDPW), 142, 145, 147-148 San Francisco Municipal Transport Agency (SFMTA), 19-28, 139, 143, 148-150 San Jose, 33, 35, 39-40, 51, 58, 169-171, 173-175, 180-182, 231, 233, 237, 239 San Leandro, 2, 74, 76, 84, 92, 97, 239 San Mateo (City), 152, 156, 165 San Mateo CCAG, 151, 153-155, 157, 165 San Mateo County, 29-32, 151-169, 239 San Mateo County Office of Education, 166 San Mateo County Transit District (SAMTRANS), 29-32, 159 San Mateo County Transportation Authority, 153 San Pablo, 89, 102, 110, 119, 232, 238-239 San Rafael, 123, 125, 129-130, 227-228, 239 San Ramon, 73, 81, 109, 111, 116, 239 Santa Clara County, 35, 154, 169-184, 240 Santa Clara Valley Transportation Authority (VTA), 33-38, 169-171, 176-177, 183 Santa Rosa, 59-60, 193, 196, 199, 201-202, 233, 240 Santa Rosa City Bus, 59-60, 240

Saratoga, 179, 183, 240-241
Sausalito, 125, 128, 236, 240
Solano County, 60-62, 185-192
Solano County Transit (SolTrans), 60-62
Solano Transportation Authority (STA), 185-190
Sonoma County, 54, 62-63, 193-204, 240
Sonoma County Regional Parks, 203
Sonoma County Transit, 62-63, 240
Sonoma County Transportation Authority (SCTA), 193-194, 199, 201
Sonoma Marin Area Rail Transit (SMART), 63
South San Francisco, 153, 159-160, 166-167
Suisun City, 190
Sunnyvale, 37, 177, 183-184, 241

Т

Transbay Joint Powers Authority (TBJPA), 64 Transportation Authority of Marin (TAM), 121, 125, 127, 130

U

Union City Transit, 65, 242 University of California, Berkeley, 85

V

Vacaville, 43, 65, 186, 188, 190, 234-235, 242 Vallejo, 185-186, 190-191, 242

W

Walnut Creek, 8, 103, 111, 242
Water Emergency Transportation Authority
(WETA), 66-68
Western Contra Costa Transit Authority
(WestCAT), 69-70
Windsor, 193, 203-204, 232, 235, 243

Y

Yountville, 53, 134, 137, 240